

Ref: NCL/CS/2019-20/34

Date: November 15, 2019

To,

The Manager

Listing Department

BSE Limited.

Phiroze Jeejeebhoy Towers,

Dalal Street,

Mumbai - 400001

Script Code: 539332

To.

The Manager

Listing Department

National Stock Exchange of India Limited,

Plot No. C-1, G - Block.

Bandra Kurla Complex.

Mumbai - 400051

Script Code: NAVKARCORP

Dear Sirs,

Sub

: Announcement under Regulation 30 of SEBI (Listing Obligations And

Disclosure Requirements) Regulations, 2015

In accordance with Regulation 30 of SEBI (Listing Obligations and Disclosure Requirements) Regulation, 2015, we enclosed herewith investor presentation released by the Company.

Pursuant to Regulation 46 of the Listing Regulations, the aforesaid information is also available on the website of the Company i.e. www.navkarcfs.com

Thanking you,

For Navkar Corporation Limited

Deepa Gehani Company Secretary

Encl: As above



Safe Harbor



This presentation and the accompanying slides (the "Presentation"), which have been prepared by **Navkar Corporation Limited** (the "Company"), have been prepared solely for information purposes and do not constitute any offer, recommendation or invitation to purchase or subscribe for any securities, and shall not form the basis or be relied on in connection with any contract or binding commitment whatsoever. No offering of securities of the Company will be made except by means of a statutory offering document containing detailed information about the Company.

This Presentation has been prepared by the Company based on information and data which the Company considers reliable, but the Company makes no representation or warranty, express or implied, whatsoever, and no reliance shall be placed on, the truth, accuracy, completeness, fairness and reasonableness of the contents of this Presentation. This Presentation may not be all inclusive and may not contain all of the information that you may consider material. Any liability in respect of the contents of, or any omission from, this Presentation is expressly excluded.

This presentation contains certain forward looking statements concerning the Company's future business prospects and business profitability, which are subject to a number of risks and uncertainties and the actual results could materially differ from those in such forward looking statements. The risks and uncertainties relating to these statements include, but are not limited to, risks and uncertainties regarding fluctuations in earnings, our ability to manage growth, competition (both domestic and international), economic growth in India and abroad, ability to attract and retain highly skilled professionals, time and cost over runs on contracts, our ability to manage our international operations, government policies and actions regulations, interest and other fiscal costs generally prevailing in the economy. The Company does not undertake to make any announcement in case any of these forward looking statements become materially incorrect in future or update any forward looking statements made from time to time by or on behalf of the Company.

Financial Highlights

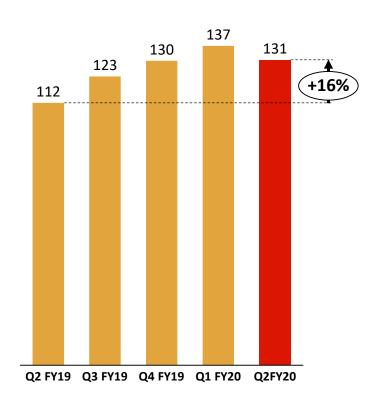


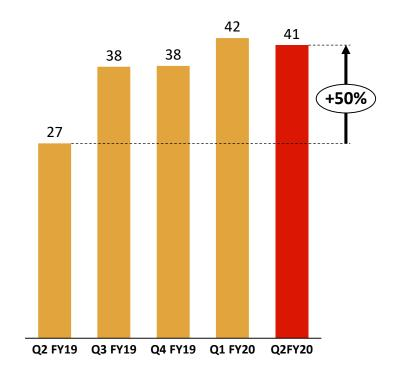
Revenue

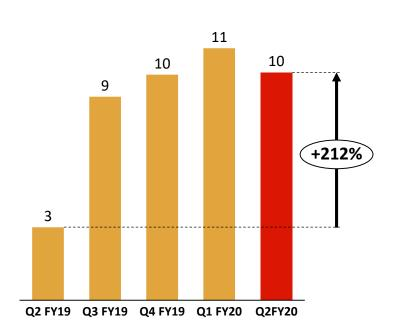
(In Rs. Crs.)

EBITDA

PAT



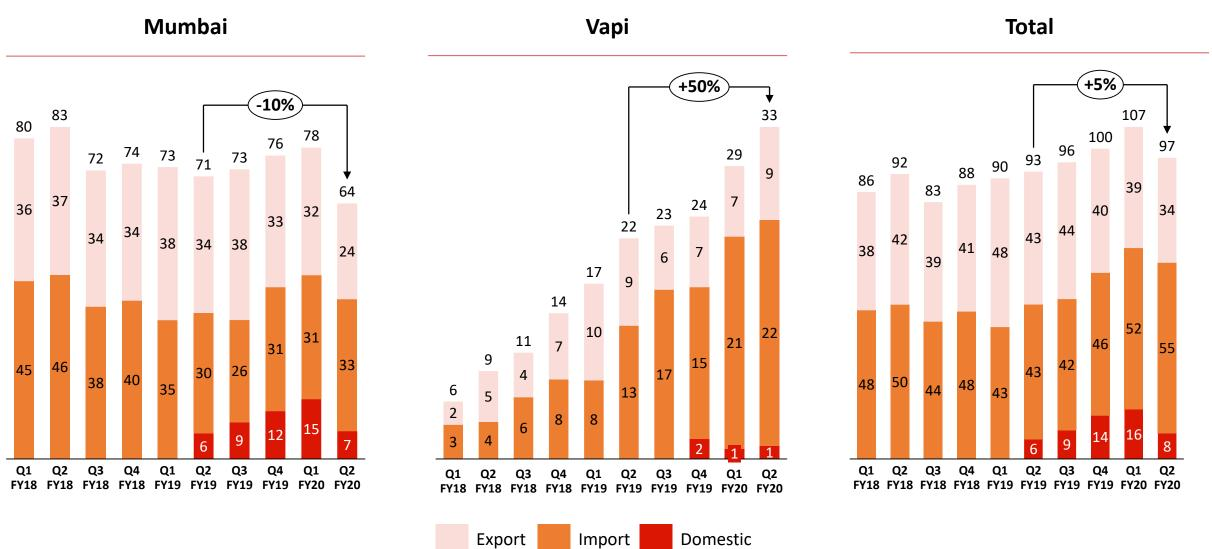




Volumes: STABLE in CFS + INCREASE in ICD Tumb

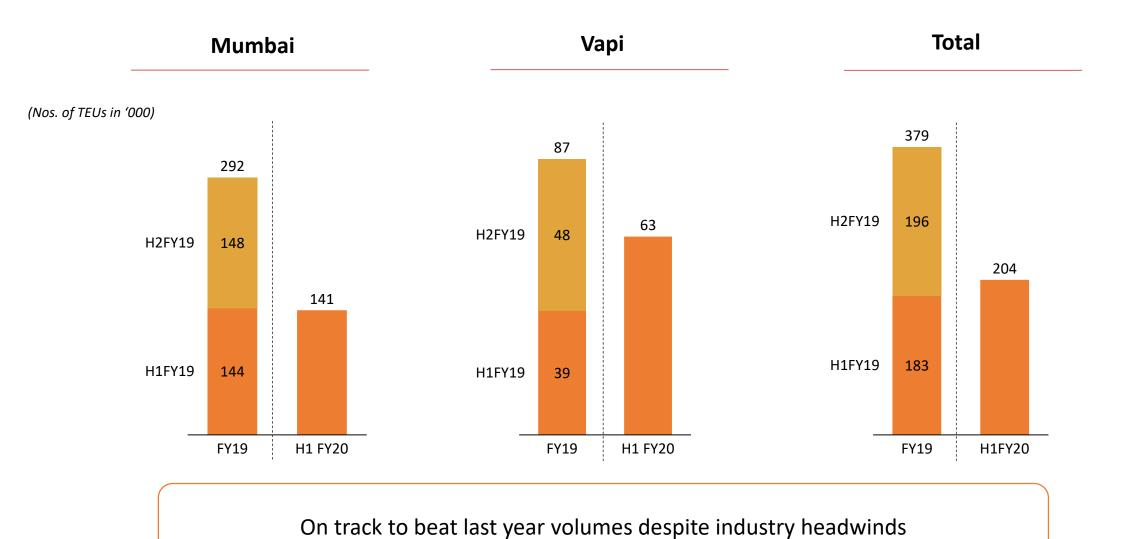


(Nos. of TEUs in '000)



Promising Volumes Run Rate



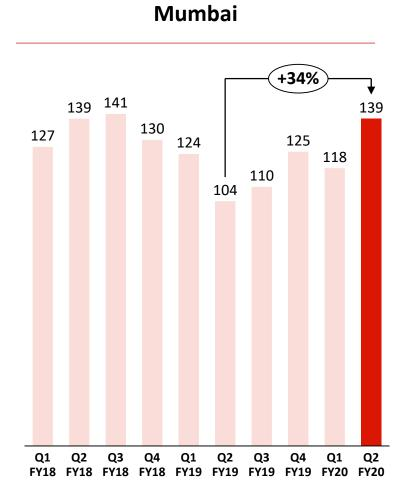


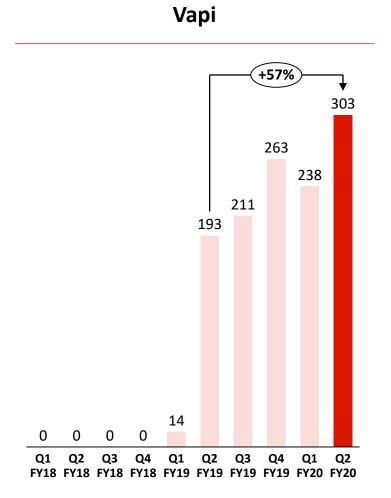
5

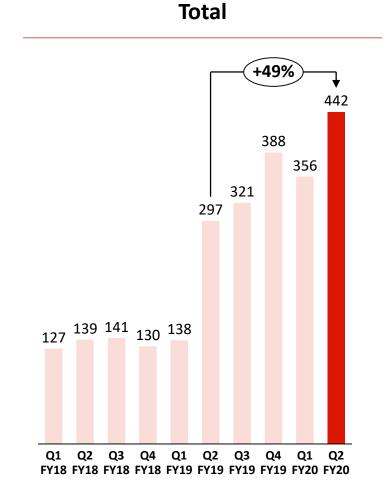
PFT Movement: Led by Vapi



(Nos. of Trains)





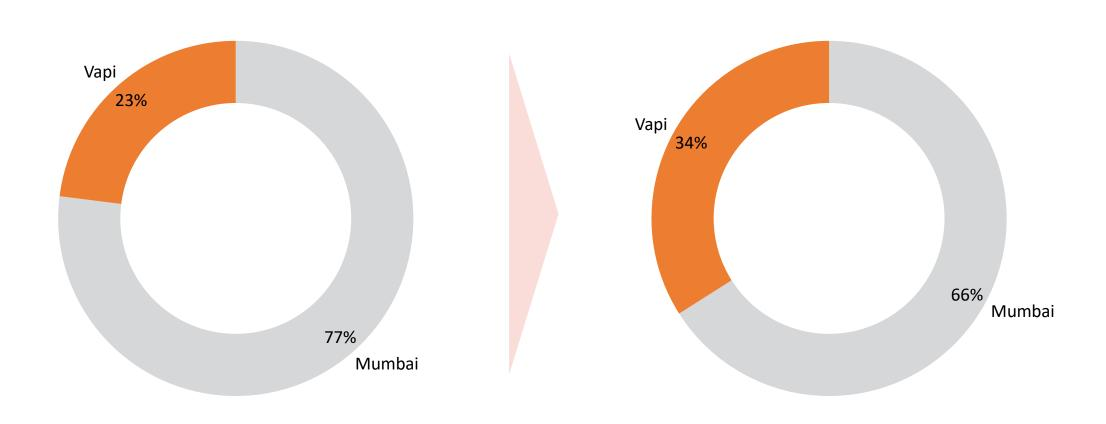


Change in the Volume Mix



FY19 - % TEU's handled

Q2FY20 - % TEU's handled



P&L Statement – Q2FY20



Particulars (Rs. Crs)	Q2 FY20	Q2 FY19	Y-o-Y	Q1 FY20	Q-o-Q	H1FY20	H1FY19	Y-o-Y
Revenue from Operations	130.5	112.1		136.5		267.0	229.1	
Other Operating Income		-		-		-	-	
Revenue from Operations (Net)	130.5	112.1	16%	136.5	-4%	267.0	229.1	17%
Operating Expenses	63.0	55.3		70.2		133.2	103.1	
Employee Expenses	9.6	9.8		9.2		18.8	19.5	
Other Expenses	17.0	19.8		15.2		32.2	29.8	
EBITDA	40.9	27.2	50%	41.9	3%	82.8	76.7	8%
EBITDA Margin	31.3%	24.3%		30.7%		31.0%	33.5%	
Other Income	0.1	0.4		0.2		0.3	0.9	
Depreciation	10.7	10.1		10.6		21.3	20.0	
EBIT	30.3	17.5	73%	31.6	-4%	61.9	57.6	8%
EBIT Margin	23.2%	15.6%		23.2%		23.2%	25.1%	
Finance Cost	12.1	11.0		11.9		24.0	20.4	
Profit before Tax	18.2	6.5	180%	19.7	-7%	37.9	37.2	2%
Tax	8.1	3.2		8.3		16.4	3.7	
Profit after Tax	10.1	3.3	207%	11.4	-9%	21.5	33.4	-35%
PAT Margin	7.8%	2.9%		8.3%		8.1%	14.6%	
Other Comprehensive Income	0.2	0.1		-0.3		-0.1	0.0	
Total Comprehensive Income	10.3	3.3		11.1		21.4	33.5	

Balance Sheet



Particulars (Rs. Crs.)	Sep-19	Mar-19
Assets		
Non-current assets	2,208.7	2,154.5
Property, Plant and Equipment	1,930.0	1,907.0
Capital Work In-Progress	140.6	121.5
Intangible Assets	1.7	2.0
Intangible Assets under development	0.0	0.0
Investment Property	49.2	49.2
Financial Assets		
Others	5.6	6.1
Income Tax Assets (Net)	0.8	2.6
Deferred Tax Assets (Net)	46.9	56.6
Other Non-Current Assets	33.8	9.4
Current assets	143.5	138.8
Financial Assets		
Trade receivables	72.4	69.5
Cash and cash equivalents	2.3	6.2
Loans	0.8	0.7
Other	5.4	4.4
Bank balances other than (iii)	0.0	4.3
Inventories	10.3	9.3
Current tax assets	0.0	0.1
Other Current Assets	52.2	44.3
TOTAL - ASSETS	2,352.2	2,293.3

Particulars (Rs. Crs.)	Sep-19	Mar-19	
Equity & Liabilities			
Equity	1775.5	1754.2	
Equity Share capital	150.5	150.5	
Other equity	1625.0	1,603.6	
LIABILITIES			
Non-current liabilities	367.0	379.9	
Financial Liabilities			
(i) Borrowings	359.8	373.6	
Provisions	7.2	6.4	
Current liabilities	209.7	159.2	
Financial Liabilities			
Borrowings	54.5	43.1	
Trade Payables	24.1	18.6	
Other Financial Liabilities	118.5	90.2	
Other Current Liabilities	11.8	6.8	
Provisions	0.6	0.5	
Current tax liabilities (Net)	0.1	0.0	
TOTAL - EQUITY AND LIABILITIES	2352.2	2,293.3	

Cash Flow Statement



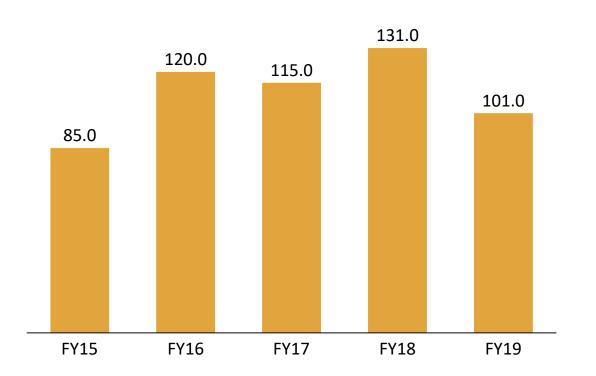
In Rs. Crs	Half Year ended 30-Sep-19	Half Year ended 30-Sep-18	
Profit before tax	37.9	37.2	
Adjustments	48.8	47.2	
Operating Profit Before Working Capital Changes	86.7	84.4	
Change in operating assets and liabilities	-24.0	-45.9	
Cash generated from operations	62.6	38.5	
Income taxes paid	-4.7	-17.0	
Net cash inflow from operating activities (A)	57.9	21.5	
Net cash inflow/(outflow) from investing activities (B)	-58.8	-94.3	
Net cash outflow from financing activities (C)	-3.0	68.9	
Net increase/(decrease) in cash and cash equivalents (A+B+C)	-3.9	-4.0	
Cash and cash equivalents at the beginning of the year	6.2	9.6	
Cash and cash equivalents at the end of the year	2.3	5.6	

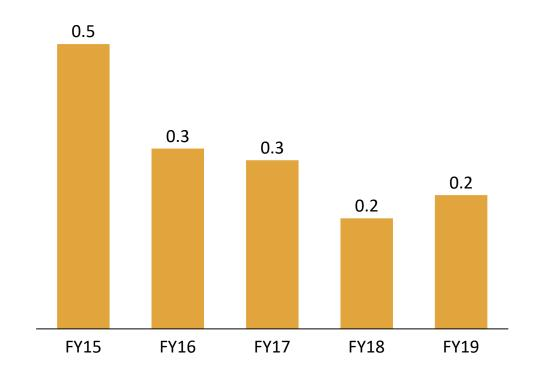
Strong Cash generation in business continues



Cash PAT (Rs. Crores)


Improved Debt to Equity Ratio to **0.2x**





Business Overview





We are the Interchange

 Cargo transit from one mode to another through service offerings across Container Freight Stations, PFT, Inland Container Depots, Multimodal Logistics Parks

We are integrated for Exim & Domestic Movement

- Privilege of a great location that cater to the gateway port of Nhava Sheva (JNPT)
- Own PFT, on-site Customs clearances, Bonded warehouses
- Rail ICD Vapi: Multimodal logistics park along with ICD Rail-PFT, unique combination of services under one roof

Delivering value at every turn

- Enhanced offerings like Multi-Modal Logistics Parks, Warehousing, Empty Container Depots, Cold Storage Chambers
- Consolidation of cargoes (LCL: Less than Container Load)
- Special arrangement for Hazardous Cargo's, inhouse Patho Lab
- Huge Area for parking & other ancillary services

Key Milestones



Start of operations at Ajivali

Establishment of the CFS at Somathane

Approval for opening private siding at Somathane station (PFT)

Obtained approvals for handling, receiving, storing and dispatching hazardous cargo for import and export at Ajivali CFS II and Somathane CFS

- •QIP
- Approval for Rail Private Freight Terminal (PFT)
- Multimodal Rail logistics has started

2006

2009

2011

2014

2017

2008

- •Incorporation of the Company
- Preeti Logistics Limited obtained notification for appointing certain premises within Ajivali CFS II as a public bonded warehouse

2010

- Obtained notification for appointing certain premises at Somathane CFS as a public bonded warehouse
- Amalgamation of Preeti Logistics Limited into Navkar Corporation Ltd.

2012

Commercial
notification of the
private siding at
Somathane as a
brownfield private
freight terminal

2015

2018

•IPO

 Approval for setting up the ICD by NTL at Umergaon, Valsad district (near Vapi) Commencement of
Commercial
operations of PFT at
Vapi

Experienced Board Of Directors





Shantilal Jayavantraj Mehta

Chairman & Managing Director



Nemichand Jayavantraj Mehta

Whole-time Director



Captain Dinesh Gautama

CEO & Whole-time Director



Pooja Hemant Goyal

Non-Executive Independent

Director



Ashok Kumar Thakur

Non-Executive Independent

Director



Sandeep Kumar Singh

Non-Executive Independent

Director

Management Team






Mr. Shantilal J Mehta

Chairman



Mr. Nemichand J Mehta

Whole-time Director



Captain Dinesh Gautama

CEO

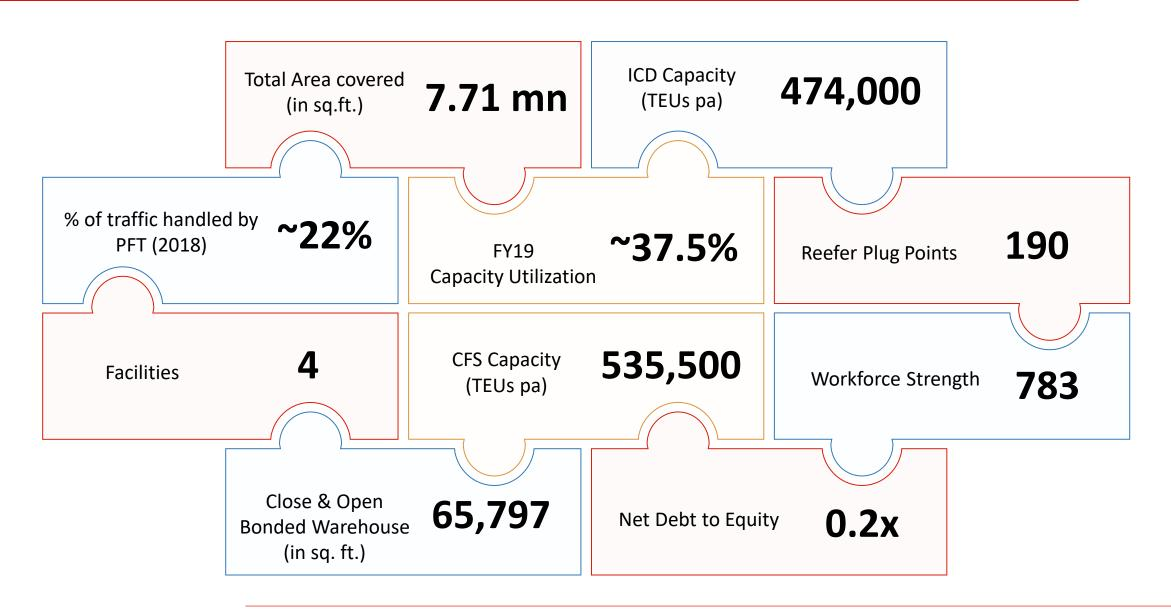


Mr. Anish Maheshwari

Chief Financial Officer

Bigger, Better, Faster.... Navkar





Equipment Bank





Trailers: 843



Kalmar: 23



Forklift: 55



JCB: 3



Hydra: 5



Tractor: 3



Tanker: 2



Hywa: 3



Fire: 1

Total Equipment Bank of 850+ Vehicles

Single Interface for our Clients





Consolidation

Earmarked 1,18,000 sq. ft. area for consolidation of LCL containers



Warehousing

- Requirement for warehousing prior shipment
- Packaging, fumigation, barcoding, packing, labelling are carried out at warehouses



Empty Container Storage

- Ability to store more than ~5,000 TEUs of empty containers
- Coupled with a maintenance & repair setup assists shipping lines for a quick turnaround of containers



Project Cargoes

- Well equipped to manage all over dimensional cargoes and out of gauge cargoes
- Constant cargo monitoring capabilities through surveillance systems to manage hazardous cargoes



Buffer Yard

- 5,000 Sq. ft. area designated as buffer area
- Facility dedicated to factory stuffed containers awaiting customs clearance
- Assists exporters in saving time and transportation cost



Customs & Plant and Quarantine facility

- 1.63mn sq ft. notified as a customs area
- Customs facility for the examination and clearing of cargo
- Units setup for inspection an dapproval of agro cargo at Somathane CFS



Cargo at controlled temperature

- 92 Reefer plug points at the CFSs
- Temperature Controlled chamber at Ajivali CFS II, ~500 m³ capacity

Facilities Strategically Located



Tumb ICD:

Capacity: 474,000 TEU's

Ajivali I CFS:

Capacity: 25,000 TEU's

Ajivali II CFS:

Capacity: 65,000

TEU's

Somathane CFS:

Capacity: 445,500

TEU's

India's major consumption centers and industrial belt of northwest India

✓ Centre of India along with Rail PFT's

CFS with Private Freight Terminal



Particulars

Operational Since

Land Area

Area Custom Notified

Installed Capacity per annum

Bonded Warehouse

Reefer Points

Temperature controlled chambers

Hazardous Cargo

Connectivity

Private Freight Terminal

Somathane

May 11, 2009

61 Acres

1,073, 224.25 sq. ft.

445,500 TEUs

33,141 sq. ft.

52

Rail and Road

Ajivali CFS I

May 12, 2008

24 Acres

135,156 sq. ft.

25,000 TEUs

16

Road

Ajivali CFS II

May 18, 2006

10 Acres

428,400 sq. ft.

65,000 TEUs

27,641 sq. ft.

24

500 m³

Road

Total Capacity

535,500 **TEUs**

Capacity Utilization





Vapi ICD & Private Freight Terminal



Particulars

Operational Since

Land Area

Area Custom Notified

Installed Capacity per annum

Bonded Warehouse

Reefer Points

Temperature controlled chambers

Hazardous Cargo

Connectivity

Vapi ICD

Apr 14, 2016

90 acres

575,283.40 sq. ft.

474,000 TEUs

5,000 Sq. ft.

100

-

✓

Rail and Road

Private Freight Terminal

- Somathane PFT operational since 2012
- Vapi PFT operational since 2018
- Link between Somathane CFS to Somathane Railway Station and Tumb ICD to Sanjan Railway Station
- Provides cargo Transport between JN Port and several inland destinations
- Rail volumes contribution increased to 22% in FY18; further expected to increase to 25-30% in the medium term

Help increase run-rate of CFS by:

5,000
TEUs (per month)

ICD Tumb - Game Changer





Clearance is close to your factories



Reduced lead time for exports/imports



Consolidate and hub your exports or imports



Nhava Port or Hazira Port?

– Choice is yours



20 major shipping Lines already using Tumb



LCLs and FCLs



Ability to handle ODCs and OOGs



Flexibility and Ability – For your benefit

Strategic Location-Access to Hinterlands of Western Belt

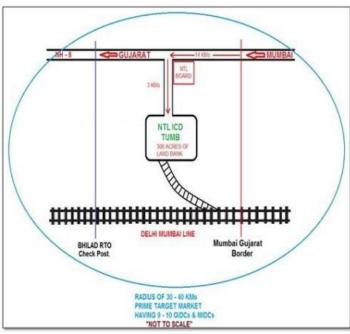


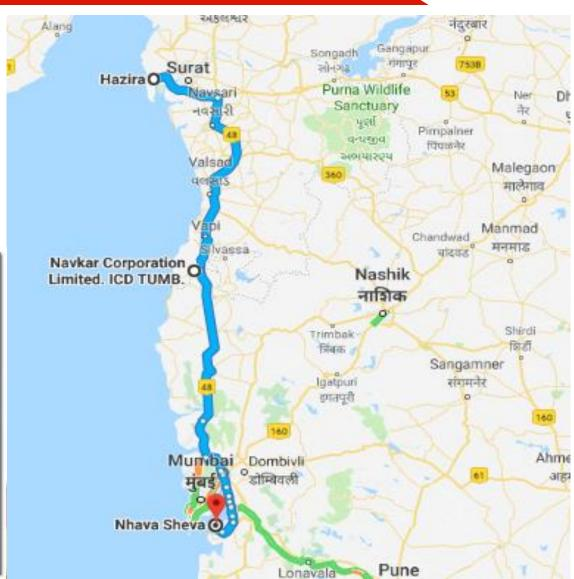
- ✓ Strategically positioned between Hazira Port (166 KMs) and Nhava Sheva Port (186 KMs) & its 236 KMs from Dahej Port
- ✓ NTL ICD TUMB serves both the ports with equal efficiency and effectiveness
- ✓ Surrounded with thousands of industrial units of GIDCs & MIDCs
- ✓ Railways planning double stack container DFCC on this route

Solutions to Complex Logistics Needs

- Congestion
- Empty Yards & M&R

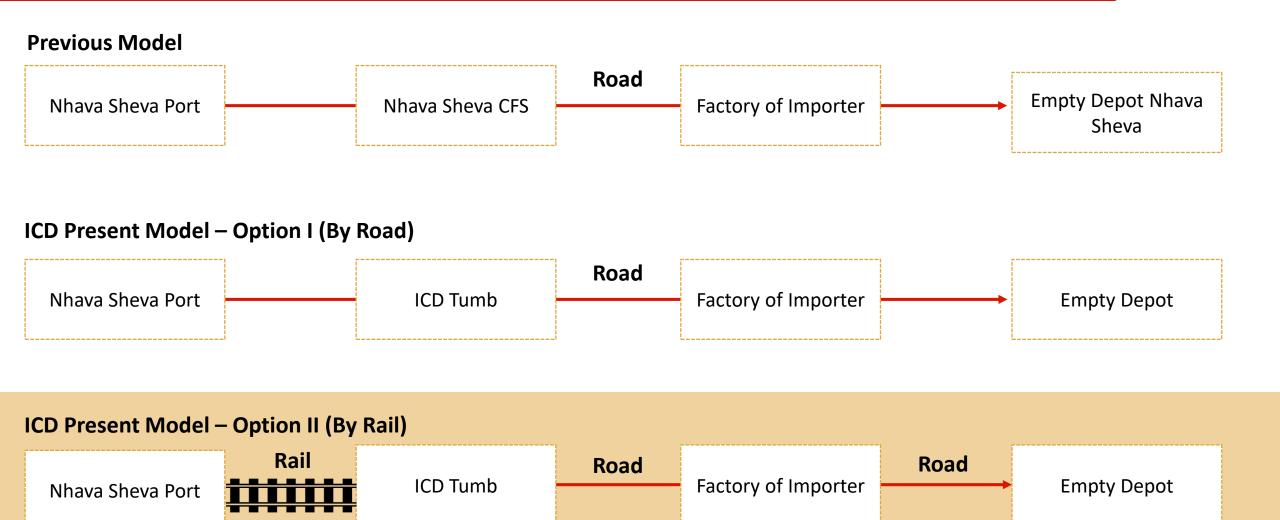
Hub and Spoke





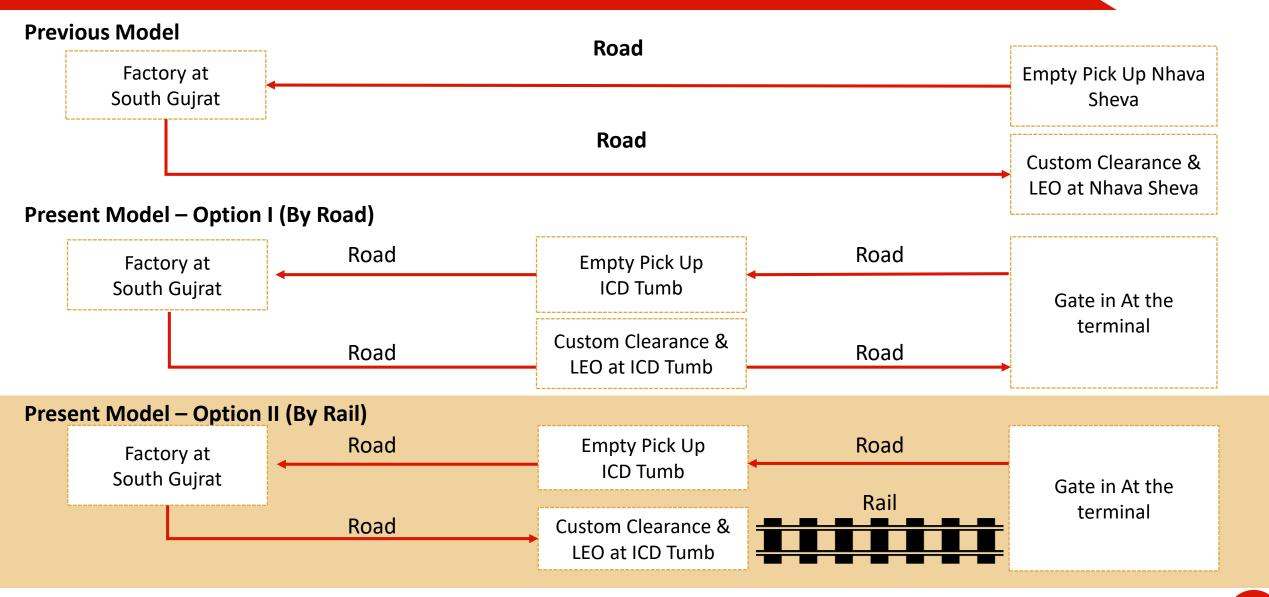
Logistics Solution - Importers





Logistics Solution - Exporters





Changing Business Dynamics

Organised Logistics Sector

• Industry in Consolidation mode

Introduction of Direct Port Delivery (DPD)

- Significant Impact of the CFS Business
- Volumes Drop

Operationalization of ICD Tumb - Vapi

- Vapi Operationalized in FY17
- Increased Volume Pickup

Strengthened Balance sheet

- Fund raise by way of QIP of Rs. 144 Crores to repay debt
- Debt to Equity: 0.2X in FY19
- Cash PAT of Rs. 101 Crs. in FY19
- ROCE to Improve : Operating Leverage to Play Out



Introduction of Direct Port Delivery: Battle for Boxes

Introduction

of DPD



- Delivery of the containers directly from the port terminals
- Containers hauled to factories without taking to the CFS
- Assured clearance of cargo in less than48 hours under DPD
 - ✓ Average time of seven days if routed through a CFS
- Helps to:
 - ✓ Reduce dwell time
 - ✓ transaction cost
 - ✓ Logistic cost
- Containers to be evacuated from the terminal within 48 hours, failing which the container is moved to a designated CFS

- Non-cleared & damaged containers are by default moved to a JNPT-owned CFS
 - ✓ Since April 2018, customs have allowed all CFS to handle these damaged containers which account for 10-20% of all DPD containers



Impact to Navkar

~65% -DPD containers are resent to CFS

- Because non-clearance within 48 hours
- Voluntarily by importers

CFS's handle about **70% imports and 30% exports**, as close to 70% exports
move directly to port

Government is encouraging **private participation in rail freight** among other initiatives to help clear the

DPD cargo within 24 hours which is visible in the

improving PFT operations

Awards & Achievements





2013

Awarded Certificate of Merit by the World Customs Organization, in 2013

2015

Winner of ICC Supply Chain Excellence Award 2015 in the category of CFS Management from the Indian Chamber of Commerce

2017

Awarded for highest import deliveries of containers from JNPT during the year 2017-18 by Jawaharlal Nehru Port Trust

2014

Winner of Container Freight Station Operator of the Year Award 2014 at the 5th All India Maritime and Logistics Awards

2016

Container Freight Station
Operator of the Year (Specific) at
the 7th All India Maritime and
Logistics Awards 2016

2018

CFS of the year 2018, awarded to the CFS based upon its growth, and volume during the financial Year

Key Takeaways





Strategic Location

- CFS' strategically located close to NHs and connected to JNPT through PFT, providing good connectivity to interior parts of the country
- JNPT, Chennai port and the Mundra port handle 75% of India's total container traffic



Leveraging Future Growth Opportunities

- PFT operations resulting in cost reductions and volume Growth
- Focus on domestic container movement post DPD at JNPT to leverage its infrastructure
- Container volume in India is expected to be 2 times by 2020, driven by EXIM trade



Modern Infrastructure

- Total Area: 7.71 mn sq. ft., of which 2.21 mn sq. ft. is notified customs area
- CFSs installed capacity : 535,500 TEUs pa
- Tumb ICD installed capacity : 474,000 TEUs pa
- Strong Equipment Bank of 850 vehicles
- Operates 798 trailers with RFID and GPS tracking systems



Customized Solutions

- Services offered like packing, labelling, bar-coding, palletizing, fumigation etc.
- Provide repair & maintenance services for containers, which results in quick turnaround time for the transportation of containers
- Have more than 10,000 TEUs of empty containers to store



Experienced Management Team

- Team of skilled & qualified professionals enables to identify new opportunities
- Helps in implementing business strategies & to continue to build on track record of handling container freight



Strong Clientele Relationship

- Strong established relationships with shipping lines & customs house
- Diversified portfolio as Export contributed 35%, Import - 57% and domestic 9% of our total cargo volume, respectively

For further information, please contact:

Navkar Corporation Limited
CIN: L63000MH2008PLC187146

Mr. Anish Maheshwari
Chief Financial Officer
anish@navkarcfs.com

Investor Relations Advisors:

Strategic Growth Advisors Pvt. Ltd.
CIN: U74140MH2010PTC204285

Mr. Jigar Kavaiya / Mr. Pratik Tirodkar
+91-7738359389 / +91-9869431195
jigar.kavaiya@sgapl.net / pratik.tirodkar@sgapl.net

