CAN FIN HOMES LTD



Registered Office
No. 29/1, 1st Floor, M N Krishna Rao Road
Basavanagudi, BENGALURU – 560 004
E-mail: compsec@canfinhomes.com
Tel: 080 26564259 Fax: 080 26565746
Web: www.canfinhomes.com

CIN:L85110KA1987PLC008699

CFHRO SE CS LODR 055/2020 16/06/2020

ONLINE SUBMISSION

National Stock Exchange of India Ltd., Exchange Plaza, C-1, Block G, Bandra Kurla Complex, Bandra (E)

Mumbai – 400 051

NSE Symbol: CANFINHOME

BSE Limited

Corporate Relationship Department 25th Floor, P J Towers Dalal Street, Fort, Mumbai – 400 001

BSE Scrip Code: 511196

Dear Sirs,

Sub: Submission of Investor Presentation - Post Q4 FY20 results Ref: Our letter CFHRO SE CS LODR 050/2020 dated 15/06/2020

Pursuant to Regulation 30 of the SEBI (Listing Obligations and Disclosure Requirements) Regulations, 2015, we are attaching the Investor Presentation, post Q4 FY20 results.

The investor presentation is also made available on www.canfinhomes.com the Company's website.

The above document may please be taken on record.

Thanking you,

Yours faithfully,

For Can Fin Homes Ltd.,

Veena G Kamath

AGM & Company Secretary

Encl: As above.

HOMES RO. BASAVANAGUDI *





Can Fin Homes Ltd. at a Glance

years of vision, passion and progress.... offering home loans since 1987..... and the journey continues

Information to Investors

Q4 FY20 ended March 2020

ABOUT US





Legacy

- 32 year old institution registered as a deposit taking HFC with NHB
- Promoted by Canara Bank in the year 1987 with the shareholding of 30%
- Listed in 1991.
 Carries a legacy of an uninterrupted dividend payment since inception
- Dominance in South (70% of business) as at March 2020



Focus

- To promote home ownership across India, with a motto of friendship finance and good service
- To focus on Housing loan to Individuals (March 2020: 90% of loan book for Housing; 10% Non Housing)
- To have strong fundamentals with ethical & transparent practices and prudent underwriting



Reach

- Headquartered in Bangalore
- Pan-India presence with 163 branches, 21 Affordable Housing Loan Centers & 14 Satellite Offices as on date; spread across 21 States / Union Territories
- Added 142 branches/ Satellite Offices in the last Five years. 9 branches added during the FY



Financials

- Last Five Year O/s Growth /CAGR (Mar.15 ~ Mar.20) :20.326%
- Net Interest Income: Rs.675 Cr
- Operating Profit: Rs.518 Cr
- PAT: Rs.376 Cr
- Successfully migrated to IND AS w.e.f. 01.04.2018 as prescribed U/S 133 of the Companies Act 2013



Vision

To continue our journey with high asset quality, transparent & best ethical practices and prudent risk management practices.

BOARD OF DIRECTORS





Smt. Bharati Rao Chairperson (Independent)

Former Dy. Managing
Director State Bank of India



Shri Girish Kousgi Managing Director & CEO

Managing Director & CEO



Shri Debashish Mukherjee

Director (Promoter)

Executive Director Canara Bank



Shri Shreekant M Bhandiwad

Dy. Managing Director

Dy.General Manager Canara Bank (On Deputation to Can Fin Homes)



Shri G Naganathan
Director (Independent)

Practicing Chartered Accountant



Dr. Yeluri Vijayanand

Director (Independent)

Former Dy. Managing Director
State Bank of India



Shri S Subramanian

Director (Promoter)
General Manager

Canara Bank (upto 04.06.2020)

JOURNEY OF CAN FIN HOMES



PERFORMANCE HIGHLIGHTS - Q4 FY20



- Loan Book reached Rs. 20708 Cr (+13%) with a clientele base of 1.70 lakh
- 2. NII: Rs.675 Cr (+24%), PBT: Rs.518 Cr (+10%) and PAT: Rs.376 Cr (+27%)
- 3. NIM: 3.52%, RoAA: 1.93%, RoE: 17.44% and EPS: Rs.28.25
- 4. Cost to Income Ratio: 15.68%, DER: 8.64, CRAR: 22.28 %

- 5. Gross NPA 0.76% & Net NPA 0.68%.
- 90% of fresh loan approvals during were for Housing, 5% for Top up Loans 5% for Loans Against Property (LAP)
- 7. 71 % of the outstanding loan book as Mar'20 comes from Salaried Professionals; 90% from HL
- 8. Average ticket size of the incremental housing and non-housing loans is Rs.18 Lakh and Rs.9 Lakh respectively.





CAN FIN HOMES – FACT SHEET





PERFORMANCE HIGHLIGHTS - Q4 FY20

Amount in Rs. Cr

	Amount in its.					dire in No. ei
SI.	Particulars	Quarter Ended			Year Ended	
No		Mar'20	Dec'19	Mar'19	Mar'20	Mar'19
		(3m)	(3m)	(3m)	(12m)	(12m)
1	New Approvals	1,566	1,617	1,738	5,897	5,952
2	Disbursements	1,394	1,477	1,554	5,481	5,479
3	Outstanding Loan Book Growth	536.90	572.44	812	2327	2638
4	Interest Income	525.06	513.52	455.19	2018.91	1713.41
5	Fees & Other Income	3.80	3.27	7.74	11.54	17.94
6	Total Income	528.86	516.79	462.93	2030.45	1731.35
7	Interest Expenditure	339.80	343.32	317.40	1344.21	1169.27
8	Other Expenditure	29.30	23.35	28.83	107.61	92.57
9	Total Expenditure	369.10	366.67	346.23	1451.82	1261.84
10	Profit Before Tax & Provisions	159.76	150.12	117.58	578.63	470.60
11	Net Interest Income	186.26	170.20	137.79	674.70	544.14
12	Cost to Income Ratio (%) (excluding Bad debts)	15.68%	15.55%	16.30%	15.68%	16.30%

^{*} Financials for Previous Period realigned / restated as per revised Accounting Policy adopted under Ind-AS

(Contd...)



PERFORMANCE HIGHLIGHTS - Q4 FY20

Amount in Rs. Cr

SI.	Particulars	Quarter Ended			Year Ended		
No		Mar'20 (3m)	Dec'19 (3m)	Mar'19 (3m)	Mar'20 (12m)	Mar'19 (12m)	YoY Gr
13	Profit Before Tax & Provisions	159.76	150.12	117.58	578.60	470.60	22.95%
14	Provision for SA & NPA	40.83	4.55	1.09	60.32	1.09	
15	Profit Before Tax	118.93	145.57	116.49	518.29	469.51	10.39%
16	Provision for Taxation & DTL	28.02	38.96	49.47	142.17	172.77	-21.17%
17	Profit After Tax	90.91	106.61	67.02	376.12	296.74	26.75%
18	Other Comprehensive Income (net of tax)	-3.21	0.47	0.78	-1.71	0.03	
19	Total Comprehensive income	94.11	106.14	67.79	374.41	296.77	26.16%
20	Earnings per share*	6.83	8.01	5.09	28.25	22.29	
21	Gross NPA	157.15	160.96	113.51	157.15	113.51	38.45%
22	Gross NPA Ratio (%)	0.76%	0.80%	0.62%	0.76%	0.62%	
23	Net NPA	111.85	118.72	79.47	111.85	79.47	77.80%
24	Net NPA Ratio (%)	0.54%	0.59%	0.43%	0.54%	0.43%	

^{*} Financials for Previous Period realigned / restated as per revised Accounting Policy adopted under Ind-AS



KEY FINANCIAL RATIOS - Q4 FY20

Amount in Rs. Cr

SI.	Particulars	Period Ended			
No		Mar'20	Dec'19	Mar'19	
1	Return on Avg Assets (Annualised)	1.93%	1.98%	1.76%	
2	Return on Avg Equity (Annualised)	17.44%	19.74	18.16%	
3	Earning Per Share (Rs.)	28.25	21.42	22.29	
4	Net Interest Margin (%)	3.52%	3.42%	3.33%	
5	Yield (%)	10.23%	10.20%	10.06%	
6	Cost (%)	7.77%	7.88%	7.90%	
7	Spread (%)	2.46%	2.32%	2.17%	
8	Avg. Business per Branch	114.26	109.70	111.86	
9	Avg. Business per Employee	25.08	23.94	25.99	
10	Cost Income Ratio (%)	15.68%	15.55%	16.30%	
11	DER	8.64	8.68	9.37	
12	Capital Adequacy Ratio (%)	22.28	22.07	**16.44	
13	Of this Tier I Ratio (%)	20.47	20.37	**14.64	

Financials for Previous Period realigned / restated as per revised Accounting Policy adopted under Ind-AS

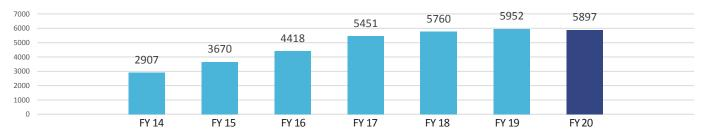
^{**} Term deposit amounting to Rs.257.00 crore(matured on 10/04/2019) held with Canara Bank is reduced in the computation of Net Owned funds. The CAR without considering the aforesaid term deposit would have been 19.24%



FRESH APPROVALS, DISBURSEMENTS AND LOAN BOOK GROWTH

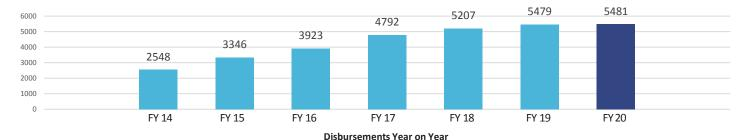
Amount in Rs. Cr

Fresh Approvals Annual Growth... Year on Year



Fresh Approvals Year on Year

Disbursements Annual Growth... Year on Year



Annual Loan Book Growth... Year on Year



Loan Book Growth Year on Year

MOVEMENT OF NPA



Amount in Rs. Cr

Sl. No	Particulars	Previous Year	Current Year
1	Movement of NPAs (Gross)		
	Opening balance	67.49	113.51
	Additions during the year	67.52	75.08
	Reductions during the year	21.50	31.46
	Closing balance	113.51	157.13
2	Movement of provisions for NPAs		
	Opening balance	35.87	34.05
	Provisions made during the year	17.43	21.30
	Write-off/write-back of provisions	19.25	10.04
	Closing balance	34.05	45.31

SARFAESI initiated during the year -402 a/cs - Rs 68.73 Cr. Sold during the year -57 - Rs 11.67 Cr



LENDING BASKET

CATEGORY-WISE PRODUCT-WISE DISTRIBUTION OF LOAN BOOK

Amount in Rs. Cr


SI.	Category/Product	Mar-19	Jun-19	Sep-19	Dec-19	Mar-20
No		O/s Amt.				
1	Salaried & Professionals				'	
	i) Housing Loans	12012	12441	12860	13255	13598
	ii) Top-up Personal Loans	412	425	445	466	486
	iii) Mortgage Loans/ Flexi lap	379	382	381	390	397
	iv) Loans for Sites	234	244	164	171	167
	v) Others	27	28	39	38	39
	Sub Total	13,064	13520	13,889	14,320	14,689
	(As a % to total)	71%	71%	71%	71%	71%
2	Non Salaried Class- Self Employed & No	n				
	Professionals					
	i) Housing Loans	4407	4552	4792	4928	5058
	ii) Top-up Personal Loans	222	231	241	252	256
	iii) Mortgage Loans/Flexi Lap	508	515	524	536	551
	iv) Loans for Sites	96	100	70	70	70
	v) Others	56	57	61	64	61
	Sub Total	5289	5455	5688	5850	5996
	(As a % to total)	29%	29%	29%	29%	29%
3	Builder Loans	11	11	6	7	6
	(As a % to total)	0.06%	0.06%	0.03%	0.03%	
4	Staff Loans	17	17	17	17	17
	Grand Total	18,381	19,003	19,600	20,194	20,708*

^{*} excluding Ind-AS adjustments

LENDING BASKET

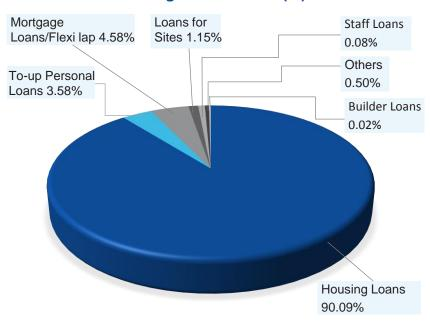


Category wise Lending Mix @ Mar 20(%)



- Salaried & Professionals
- Non Salaried Class- Self Employed & Non Professionals
- Market Borrowings
- Builder Loans

Product wise Lending Mix @ Mar 20(%)



Housing Loans

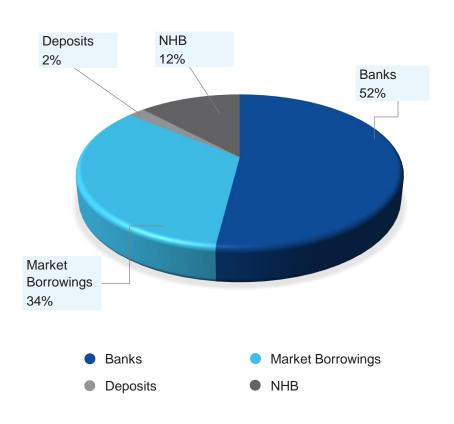
- **Builder Loans**
- To-up Personal Loans
- Staff Loans
- Mortgage Loans / Flexi Lap Others

Loans for Sites

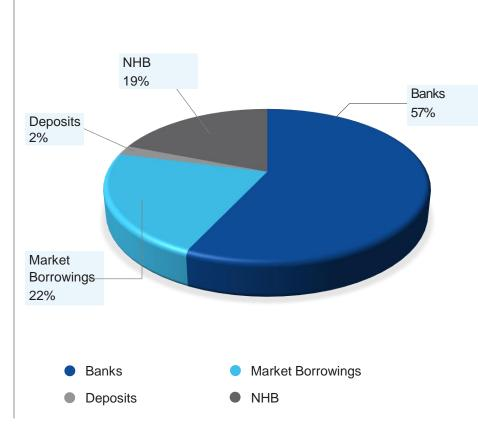


CFHL - FUNDING BASKET FY 2018-19 & 2019-20





CFHL Funding Mix @ Mar 2020 (%)



Cost of borrowings contained at 7.77% (vs 7.88% in Dec'19 and 7.90% in Mar'19)

www.canfinhomes.com _______ 14



BALANCE SHEET STATISTICS

Amount in Rs. Cr

SI. No	Parameters	Year 2018-19	Year 2019-20
1	CAPITAL	26.63	26.63
2	RESERVES	1755.55	2123.43
3	NETWORTH (TIER I)	1782.18	2150.07
4	TIER II	165.15	189.61
5	CAR (%)	16.44%	22.28%





	Product	Rating Institution				
SI. No		M/s. ICRA LTD	M/s. CARE LTD	M/s. INDIA RATINGS (FITCH)		
1	Deposits	MAAA				
2	Term Loans (Long)	(ICRA) AA+				
3	Term Loans (Short)	(ICRA) A1+				
4	Secured NCDs (SRNCD)	(ICRA) AA+	CARE AAA	IND AA/Stable		
5	Unsecured NCDs (Tier II Subordinated Bonds	(ICRA)NCD	CARE AAA	IND AA/Stable		
6	Commercial Paper	(ICRA) A1+	CARE A1+	IND A1+		

www.canfinhomes.com _______ 16



BRANCH NETWORK

(184 BRANCHES + 14 SATELLITE OFFICES)

- Puniab Jalandhar
- Chandigarh
- Rajasthan Alwar, Jaipur, Mansarovar, Kota, Udaipur, Ajmer, Jodhpur, Jhotwara, Jagatpura
- Gujarat Ahmedabad, Vadodara, Surat, Rajkot, Jamnagar, Bhavnagar
- MP Bhopal, Gwalior, Indore, Mandideep, Jobalpur, Pithampur, Sagar Rewa
- Chhattisgarh Raipur, Bilaspur, Bhilai
- Maharashtra Kolhapur, Navi Mumbai, Mumbai, Nagpur, Panvel, Kalyan, Pune, Nashik, Boisar, Chakan, Hinjewadi, Aurangabad, Solapur
- Karnataka Bengaluru (21 branches), Belgaum, Davanagere, Hubli, Mysore, Mangalore, Mandya, Shimaga, Tumkur, Udupi, Hassan, Doddaballapur, Ramanagaram, Attibele, Thanisandra, Whitefield, Dharwad, Ballari, Haveri, Hoskote
- Kerala Calicut, Kochi, Thiruvananthapuram, Thrissur, Shoranur, Neyyattinkara

- Odisha Bhubaneshwar, Berhampur, Jharsuguda
- Bihar Patna
- Tamilnadu Hosur, Chennai (9 branches), Madurai, Namakkal, Trichy, Coimbatore, Salem, Erode, Vellore, Thiruchengode, Dindigul, Karur, Virudhunagar, Tirunelveli, CBE-P N Palyam, Tirupur, Kumbakonam, Thoothkudi, Gobichettipalayam, Thirumangalam, Batlagundu, Theni, Thanjavur, Pollachi
- Goa
- Pondicherry
- West Bengal Durgapur
- Uttar Pradesh Lucknow, Meerut, Noida, Greater Noida, Agra, Varanasi, Allahabad, Kanpur, Ghaziabad, Jhansi
- Uttarakhand Dehradun, Haridwar
- Andhra Pradesh Bhimavaram, Kadapa, Nellore, Ongole, Tirupathi, Guntur, Kakinada, Vizag, Vijaywada, Vizag – Steel Plant, Rajahmundry, Kumool, Vizianagaram, Gollapudi, Tenali, Eluru, Mangalagiri, Srikakulam

- Telangana Hyderabad (8 branches), Siddipet, Warangal, Karimnagar, Khammam, Sangareddy, Ghatkesar, AS Rao Nagar, Mancherial
- Delhi Nehru Place, Pitampura
- Haryana Gurgaon, Manesar, Sonepat, Faridabad, Dharuhera, Rewari, Karnal, Ambala, Rohtak, Palwal



www.canfinhomes.com ______ 17

IMPACT OF COVID-19



Covid-19: The COVID-19 pandemic has spread rapidly throughout the world and has had an impact on almost all entities either directly or indirectly. WHO has declared Covid-19 as a pandemic in March 2020.

On operations: The Company is fully operational from April 20th with necessary precautions for the safety of employees and customers.

On Capital & Financial Resources: The Company is well capitalised and there is no impact on the Company's capital and financial resources.

On Moratorium: Collection of EMIs in about 28% of the accounts have been postponed due to moratorium offered to borrowers as per RBI guidelines.

On Profitability: From 24th March till third week of May, lending was impacted. However, impact on revenues has been minimum.

On Liquidity and debt servicing: The Company has enough liquidity and sufficient unavailed sanctioned limits from banks and financial institutions to meet all obligations and business growth.

CSR activity: The Company has contributed Rs 1.50 cr to Prime Minister's Citizen Assistance & Relief in Emergency Situations Fund (PM – CARES) and Rs 1 cr to Karnataka State Disaster Management Authority – Covid 19.





THANK YOU

The forward looking statements and projections, if any, contained in this presentation are predictions and involve known and unknown risks, uncertainties and other factors including the future changes or developments, the competitive environment, ability to implement the strategies and initiatives, technological changes, political, economic, regulatory and social conditions in India etc. that may cause the actual results, performance and achievements of CFHL to be materially different from any future results, performance or achievements expressed or implied by such forward looking statements or other projections.