

DEPT: SECRETARIAL

REF No. SEC/ST EX.STT/25/2021-22

May 21, 2021

National Stock Exchange of India Ltd.,

Exchange Plaza, 5th Floor,

Plot No.C/1, G Block,

Bandra-Kurla Complex, Bandra (E),

Mumbai - 400 051.

SCRIP CODE: SOUTHBANK

BSE Ltd.

Department of Corporate Services (Listing),

First Floor, New Trading Wing, Rotunda Building, P J Towers,

Dalal Street, Fort, Mumbai - 400 001.

SCRIP CODE: 532218

Dear Sirs,

#### **Sub: Presentation to Investors and Analysts**

Pursuant to Regulation 30 of Securities and Exchange Board of India (Listing Obligations and Disclosure Requirements) Regulations 2015, please find enclosed the Investor Presentation to Investors and Analysts in respect of financial results of The South Indian Bank Limited for the quarter/financial year ended 31<sup>st</sup> March, 2021.

The aforesaid information is also being hosted on the website of the Bank www.southindianbank.com.

Kindly take the same in your records.

Yours faithfully,

(JIMMY MATHEW)

**COMPANY SECRETARY** 

Encl: a.a.







**OPEN YOUR** ACCOUNT DIGITALLY **ANYWHERE** 

SIB introduces Video KYC Account Opening.

Banking Simplified

Aadhaar + PAN Card + Video Call to open your SIB Video KYC Account

1800 102 9408, 1800 425-1800 60063, Email continuence (Substant), DRI (6001014), 1829FL0001017

**Investor Presentation** 

Q4-FY2021



### Safe Harbour



No representation or warranty, express or implied is made as to, and no reliance should be placed on, the fairness, accuracy, completeness or correctness of such information or opinions contained herein. The information contained in this presentation is only current as of its date.

Certain statements made in this presentation may not be based on historical information or facts and may be "forward looking statements", including those relating to the Company's general business plans and strategy, its future financial condition and growth prospects, and future developments in its industry and its competitive and regulatory environment. Actual results may differ materially from these forward-looking statements due to a number of factors, including future changes or developments in the Company's business, its competitive environment and political, economic, legal and social conditions in India. This communication is for general information purpose only, without regard to specific objectives, fin ancial situations and needs of any particular person.

This presentation does not constitute an offer or invitation to purchase or subscribe for any shares in the Company and neither any part of it shall form the basis of or be relied upon in connection with any contract or commitment whatsoever. The Company may alter, modify or otherwise change in any manner the content of this presentation, without obligation to notify any person of such revision or changes. This presentation can not be copied and/or disseminated in any manner.

## **Operating Performance**





## Deposits (excl. CD)

FY21 Rs. 82,711 Cr + 2% FY20: Rs. 80,700 Cr



# Retail Deposits

FY21 Rs. 77,857 Cr + 12% FY20: Rs. 69,826 Cr



### **CASA**

FY21 Rs. 24,590 Cr + 18% FY20: Rs. 20,760 Cr



#### **Advances**

FY21 Rs. 59,418 Cr - 9% FY20: Rs. 65,524 Cr



#### NII

FY21 Rs. 2,407 Cr + 4% FY20: Rs. 2,318 Cr



### **Operating Profit**

FY21 Rs. 1,618 Cr - 2% FY20: Rs. 1,646 Cr



### **Provisions**

FY21 Rs. 1,531 Cr + 2% FY20: Rs. 1,496 Cr



#### **PCR**

FY21 58.7%

FY20: 54.2%

### **Profit & Loss Overview**

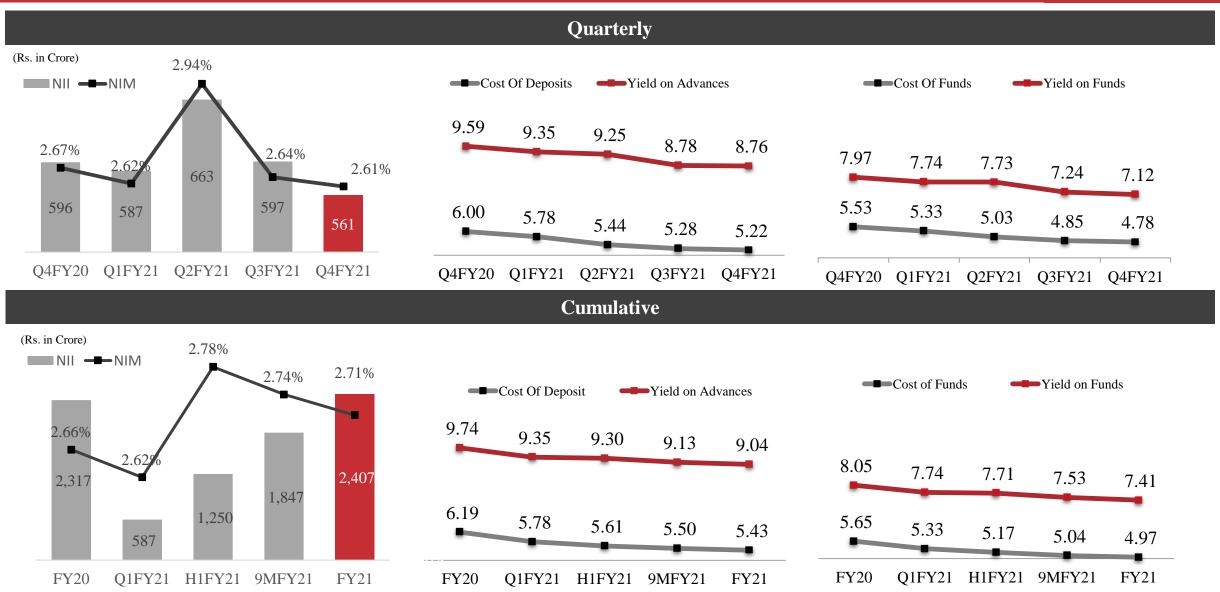


Rs. in Crore	Q4-FY21	Q4-FY20	Y-o-Y (%)	Q3-FY21	Q-o-Q (%)	FY21	FY20	Y-o-Y (%)
Net Interest Income	561	596	-6%	596	-7%	2,407	2,318	4%
Non Interest Income	390	394	-1%	270	44%	1,185	1,046	13%
- Core Fee Income	124	99	25%	104	20%	399	378	6%
- Treasury & Forex	166	238	-30%	109	53%	468	435	8%
- Others	100	57	75%	58	72%	319	233	37%
<b>Total Income</b>	951	990	-4%	867	9%	3,592	3,364	7%
Operating Expenses	528	457	16%	489	7%	1,974	1,718	15%
<b>Operating Profit</b>	423	533	-21%	377	12%	1,618	1,646	-2%
Provisions & Contingencies	412	724	-43%	499	-100%	1531	1,496	2%
Profit Before Tax	11	-191	-	-122	-	87	150	-42%
Provision for Tax	4	-47	-	-30	-	25	45	-45%
Profit After Tax	7	-144	-	-92	-	62	105	-40%

Bank on Us\_\_\_\_

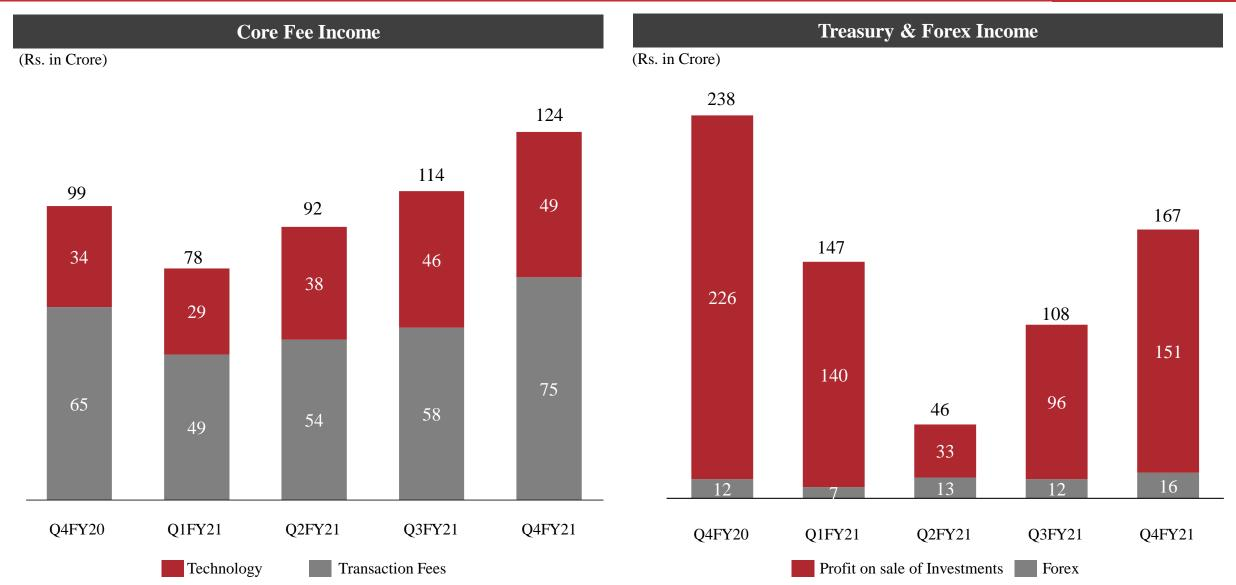
### **Net Interest Income**





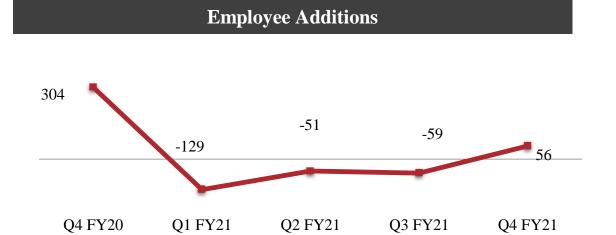
### **Non-Interest Income**

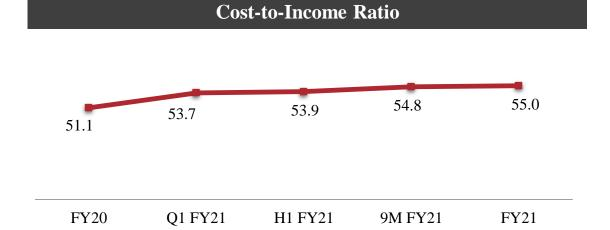


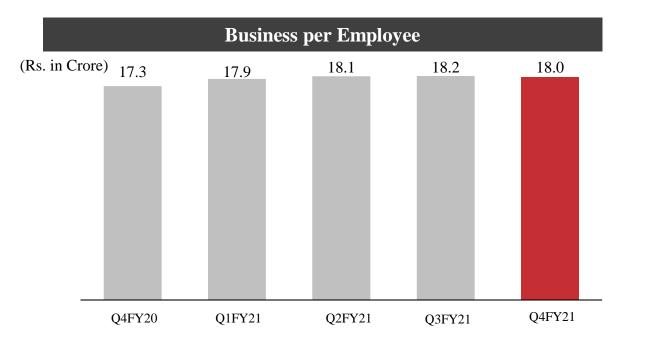


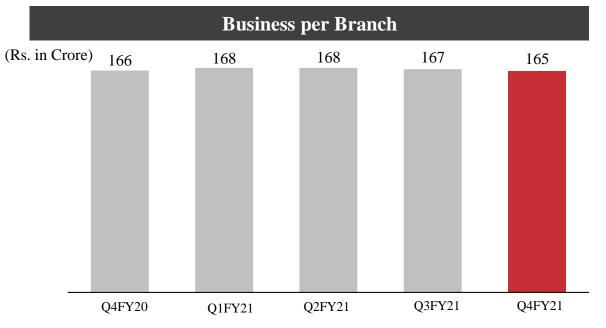
## **Operating Efficiency**











## **Provisions**



(Rs. in Crore)

Particulars	Q4 FY21	Q3 FY21	Q4 FY20
For NPA & NPI	719	284	360
For Depreciation on Investments	-44	45	263
For Standard Assets	-290	155	89
For Restructured Advances/Sacrifices & FITL	31	11	15
For Unhedged Forex Exposure	-4	4	0
Others	1	(1)	(3)
Taxes	4	(30)	(47)
Total Provisions	416	469	677

### **Balance Sheet Overview**



					(Rs in Crore)
Rs Crs	Mar 2021	Mar 2020	Y-0-Y (%)	Dec 2020	Q-o-Q (%)
Capital & Liabilities	94,149	97,032	-3%	95,554	-1%
Capital	209	181	16%	181	16%
Reserves and Surplus	5,598	5,294	6%	5,379	4%
Deposits	82,711	83,034	0%	83,537	-1%
Borrowings	4,108	6,893	-40%	4,438	-7%
Other Liabilities & Provisions	1,523	1,630	-7%	2,019	-25%
Assets	94,149	97,032	-3%	95,554	-1%
Cash & Balances with RBI	3,305	2,806	18%	2,923	13%
Balances with Banks	5,463	1,384	295%	1,770	209%
Investments	20,321	20,625	-1%	22,195	-8%
Advances	58,056	64,439	-10%	61,602	-6%
Fixed Assets	795	800	-1%	787	1%
Other Assets	6,209	6,978	-10%	6,277	0%
<b>Business (Advances + deposits)</b>	1,40,767	1,47,473	-5%	1,45,139	-3%
Current Accounts	4,321	3,208	35%	3,785	14%
Savings Accounts	20,269	17,552	15%	19,547	4%
CASA Ratio	29.73%	25.00%	19%	27.81%	7%

## **Key Metrics – Quarterly**

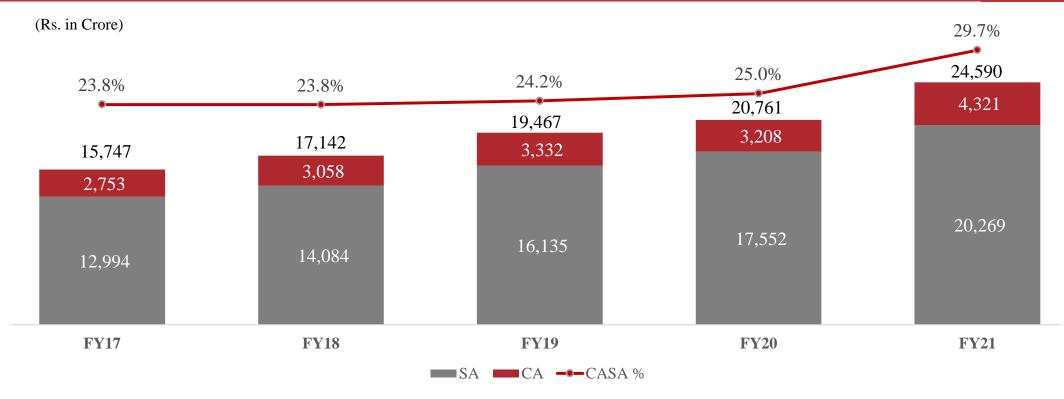


D. 4. L	FY20	FY21				
Particulars	Q4	Q1	Q2	Q3	Q4	
Net Interest Margin (NIM)	2.67%	2.62%	2.94%	2.64%	2.61%	
CRAR Basel III	13.41%	13.49%	13.94%	14.47%	15.42%	
RoAA (Annualized)	(0.59%)	0.33%	0.27%	(0.37%)	0.03%	
Provision Coverage	54.20%	58.76%	65.21%	72.03%	58.73%	
CASA	25.00%	26.89%	27.81%	27.93%	29.70%	
Gross NPA	4.98%	4.93%	4.87%	4.90%	6.97%	
Net NPA	3.34%	3.09%	2.59%	2.12%	4.71%	
Book Value per Share (Rs.)	30.30	30.79	31.23	30.73	27.7	
Earnings per Share (Rs.) (Annualized)	(3.2)	1.8	1.6	(2.0)	0.2	
Customer Touch Points						
Kerala	508	508	505	506	502	
South Ex Kerala	272	272	272	273	276	
Rest of India	149	149	149	149	151	
Total	929	929	926	928	929	

Bank on Us\_\_\_\_

### **Highest CASA** ratio in the history of the Bank

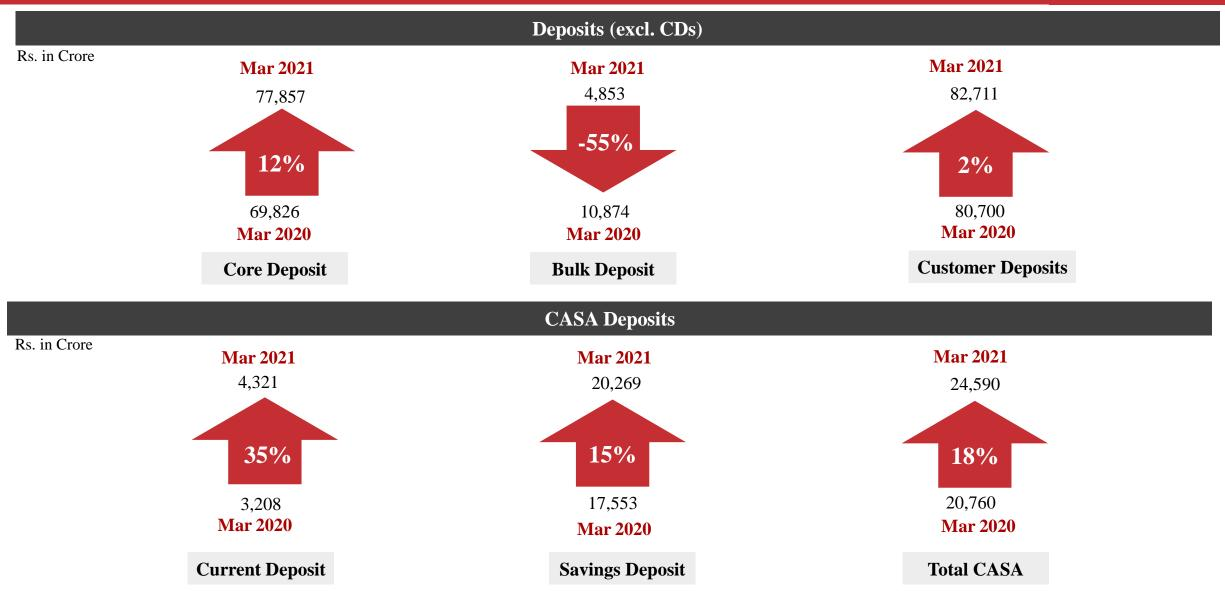




- ✓ CASA amount increased by Rs. 3,830 Crore in FY2021
- ✓ Multiple Campaigns and focussed drive on NR business
- ✓ Robust review leading to efficiency

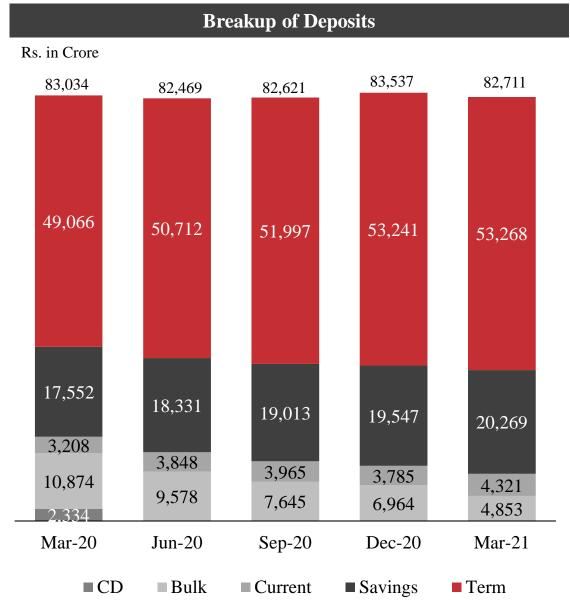
## **Deposits**





### Well Distributed Deposit Base





#### **Break Up of Non-Resident Deposits**

Rs. in Crore

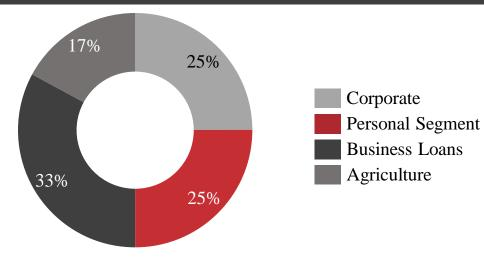
Deposit Type	Mar 2020	Jun 2020	Sep 2020	Dec 2020	Mar 2021
NR SB	5,068	5,609	5,873	6,048	6,065
NR CD	26	30	33	36	38
FCNR (B), RFC & Others	1,907	1,850	1,847	1,819	1,694
Low-Cost NRI Deposit	7,001	7,489	7,753	7,903	7,797
NRE Term Deposit	15,990	16,444	16,808	17,220	17,317
NRO Term Deposit	719	728	726	736	741
Total NRI Deposit	23,710	24,661	25,287	25,859	25,855

Bank on Us\_\_\_\_

## **Composition of Loan Book**



#### **Segment wise Break Up of Total Loan Book**

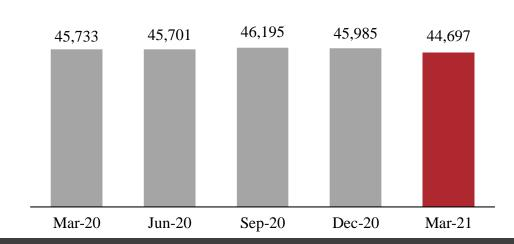


#### Break up of Loan book

<i>p</i> : c	Mar-20		Dec-20		Mar-21	
Rs. in Crore	Number	Value	Number	Value	Number	Value
Less than 5 Cr	374,069	33,462	378,103	32,032	382,050	32,408
5 - 25 Cr	1,239	11,989	1,419	14,661	1,502	12,511
25 - 100 Cr	219	10,295	202	9,375	188	7,179
More than 100 Cr	40	6,516	23	4,182	23	3,177
Total	375,567	62,262	379,747	60,250	383,763	55,275
Gross NPA	8,026	3,262	7,035	3,103	9,073	4,143
Gross Advances	383,593	65,524	386,782	63,353	392,836	59,418

#### **Loan Book (Excluding Corporate)**

Rs. in Crore



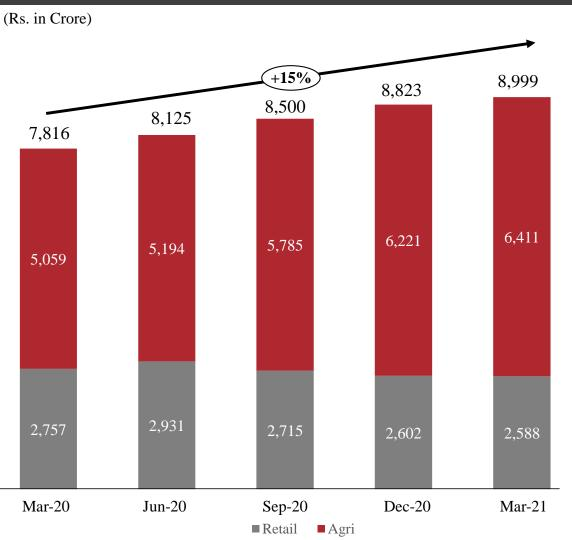
#### **Loan Book Across Regions**

	Mar-20	Dec-20	Mar-21
Kerala	27,832	27,610	26,355
South Ex-Kerala	20,715	20,813	20,239
Rest of India	16,977	14,930	12,824
Total	65,524	63,353	59,418

### **Gold loans**



#### Gaining traction in Gold loans...

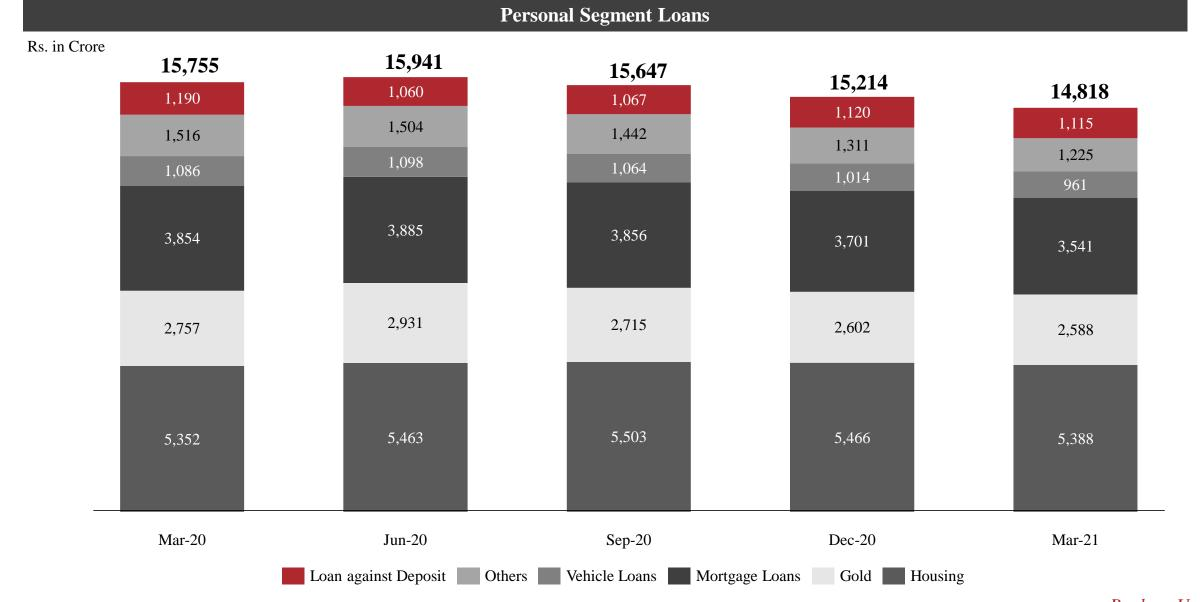


- ✓ Excluding buyout, the YoY growth is 30%
- ✓ Launched two products to suit the market demand with better risk adjusted pricing
- ✓ LTV of 77%
- ✓ Separate Vertical Head for Gold business driven through distribution structure
- ✓ At advance stage of finalizing collaboration with few Fintechs to augment growth

Bank on Us =

### **Personal Segment**





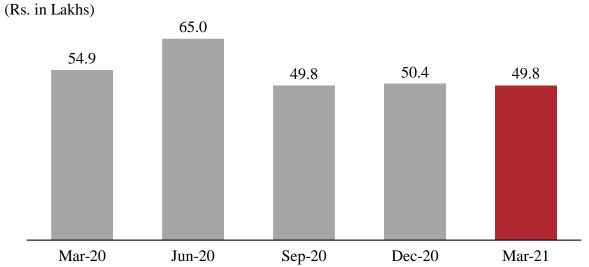
### **Business loans**



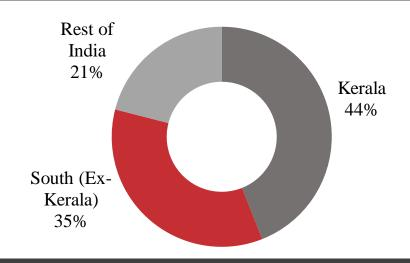
#### **Business Loans (Less than Rs. 25 Crore exposure)**

Rs. in Crore	Mar-20	Jun-20	Sep-20	Dec-20	Mar-21
MSME	15,928	15,889	15,840	15,812	15,084
Non-MSME	5,102	4,526	4,929	4,809	4,372
Total	21,030	20,415	20,769	20,621	19,456

#### **Average MSME Loan / Account**



#### MSME Loan Book by Geography

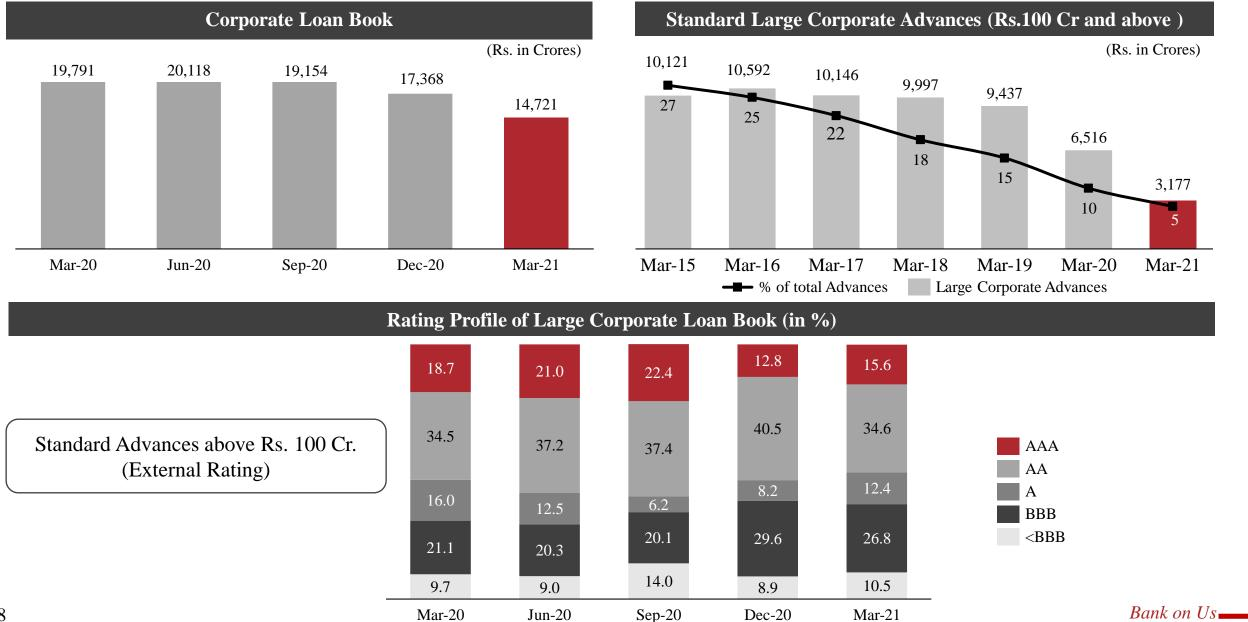


#### **MSME** strategy

- Classified MSME borrowers in two buckets
  - ✓ Micro and Small Enterprises, with a turnover of up to 100 crores with average ticket size of about Rs.1 crore.
  - ✓ Small and medium enterprises with a turnover of more than Rs.100 crores but up to Rs.250 crores with an average ticket size of Rs.8 to Rs.10 crores
- Score card based lending model to supplement the existing credit underwriting process

### **Corporate lending**





### Overall stress within guidance



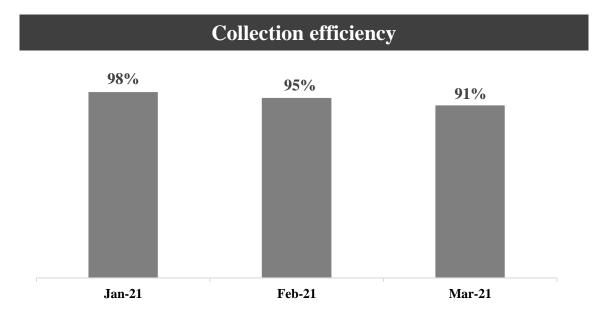
Rs. in Crore	H2-2021 Guidance	Q4-2021
Slippages	1,600	2,1221
Restructuring	900	351
Total	2,500	2,473

1. Includes Rs. 1,507 Cr which was declared as proforma NPA till Dec 2020.

Includes two corporate accounts with exposure of Rs. 205 Crore which were earlier considered under Restructuring, however slipped to NPA as Restructuring process is not completed. Both accounts are expected to be upgraded by Restructuring during Q1-2022

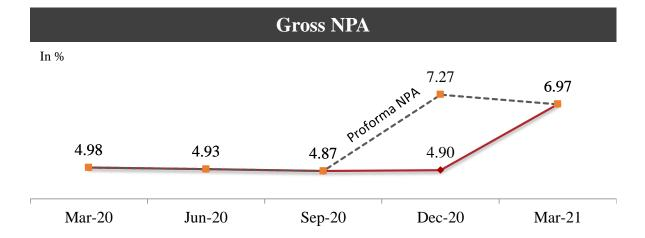
#### Segment wise proforma/reported NPA

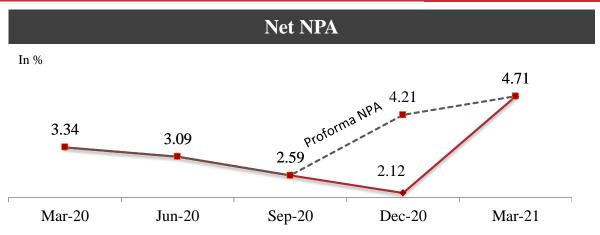
Do in Coons	Profe	Actual	
Rs. in Crore	Q2-2021	Q3-2021	Q4-2021
Agriculture	7	73	188
Business Loans	36	515	912
Personal Segment	11	203	281
Corporate	74	716	741
Total	128	1,379	2,122



## **Non-Performing Assets**







#### **Gross NPA Movement**

Rs. Cr.	Mar-20	Jun-20	Sep-20	Dec-20	Mar-21
Opening	3,244	3,262	3,245	3,182	3,103
Additions	332	161	52	5	2,123
Deductions	314	177	115	83	1,083
Closing	3,262	3,245	3,182	3,103	4,143

#### **Net NPA Movement**

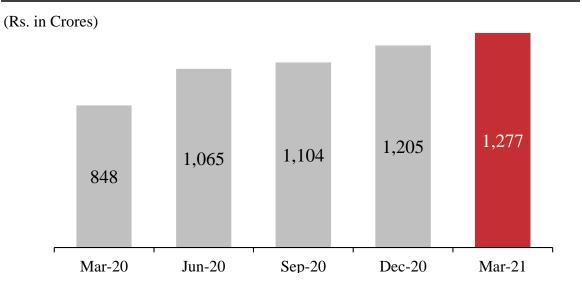
Rs. Cr.	Mar-20	Jun-20	Sep-20	Dec-20	Mar-21
Opening	2,212	2,151	1,993	1,655	1,305
Additions	268	136	43	3	1,721
Deductions	329	294	380	354	292
Closing	2,151	1,993	1,655	1,305	2,735

Bank on Us

### **Stressed Assets**



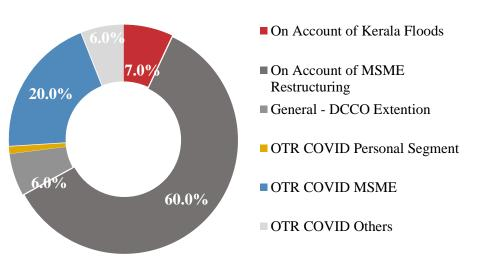
#### **Restructured Standard Advance**



#### **Covid One Time Restructuring (OTR)**

- OTR of Rs. 351 Crore as at March 2021; Business Loans Rs. 256 Cr, Corporate Rs. 77 Cr. & Personal Segment Rs. 18 Cr.
- Better than expected experience in terms of OTR request
- Expect to restructure about Rs. 575 600 Crores under Resolution Framework 2.0

#### Sector Break up



(Rs. in Crores)

Security Receipts Outstanding as on Mar 31, 2021			
Book Value	NAV		
1122.55*	634.09	488.46	

<sup>\*</sup>of which Rs.848 Crore pertains to a single pool and this pool now holds a provision coverage of 70%

Redemption of SRs to the extent of Rs.179 Crore during the quarter

## **Strengthening the Balance Sheet**





Successfully raised Rs. 240 Cr of equity capital in March-2021 through Marquee Investors

S. N.	Shareholders	%
1	HDFC Life Insurance Company Ltd	4.23%
2	Kotak Mahindra Life Insurance Company Ltd	4.23%
3	SBI Life Insurance Company Ltd	4.23%
4	ICICI Lombard General Insurance Company Ltd	0.85%
	Total	13.52%

Endeavour to raise balance Rs. 510 Cr of equity capital by March 2022

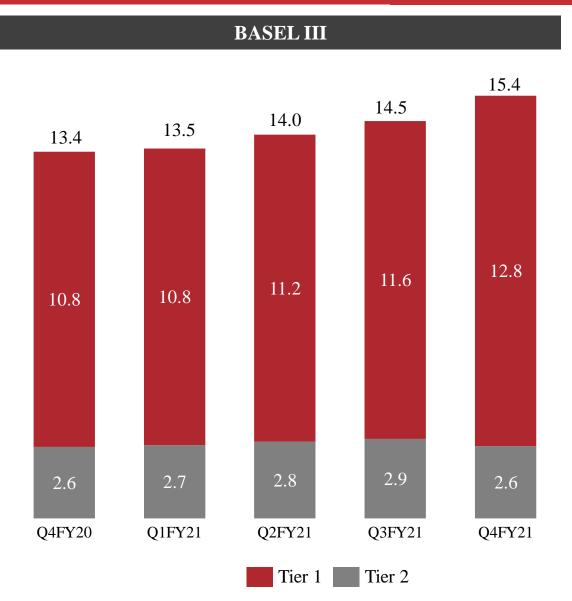
## **Capital Composition**



Risk	Weighted :	Assets
------	------------	--------

Rs. in Crore	Mar 31, 2021		Dec 31, 2020	
Total Capital	7,273.3	15.42%	7,182.7	14.47%
- Tier I	6,030.53	12.79%	5,732.1	11.55%
- Of which CET1	5,530.5	11.73%	5,232.1	10.54%
- Tier II	1,242.8	2.63%	1,450.6	2.92%
Risk Weighted Assets	47,167.5		49,620.5	

Capital adequacy ratios well above the minimum regulatory requirement of CET1 ratio of 7.38%, Tier I ratio of 8.88% and total capital adequacy ratio of 10.88%



Bank on Us

### **Investments**



#### **Investment Book as on Mar-21**

Details	Rs. in Crore	Modified Duration
НТМ	17,792	4.47
AFS	3,373	0.97
HFT	16	-
Total	21,180	4.19

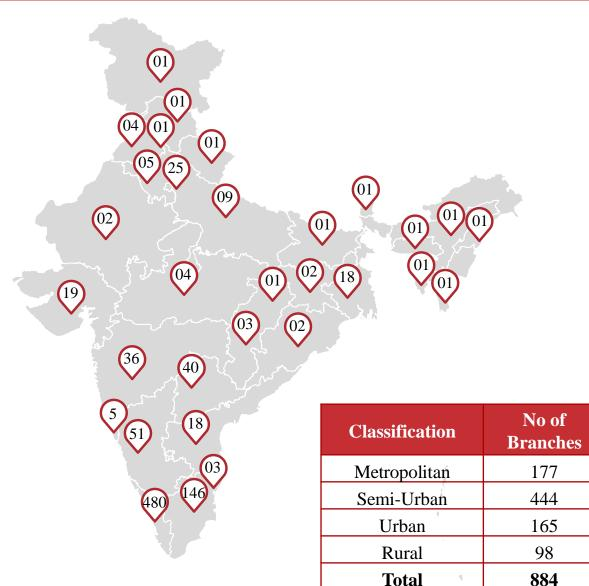
#### SLR NON SLR

Rs. in Crore	Mar-20	Jun-20	Sep-20	Dec-20	Mar-21
SLR	18,956	18,326	19,828	20,821	18,951
NON-SLR	2,431	2,275	2,187	2,146	2,230
Total	21,387	20,601	22,015	22,967	21,180

Bank on Us—

### Wide network and young work force



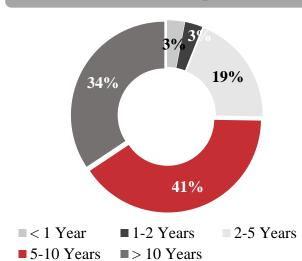




#### **Total Employees**

Q4 FY21: 7,815 Q4 FY20: 7,998

#### **Experienced Work Force**



~55% of workforce are professionals

Average age of employees is ~32 years

#### **Legacy Customer Base of 67 lakhs**



Branches

Q4 FY21: 884 Q3 FY21: 877 ATM

Q4 FY21: 1,315 Q3 FY21: 1,443

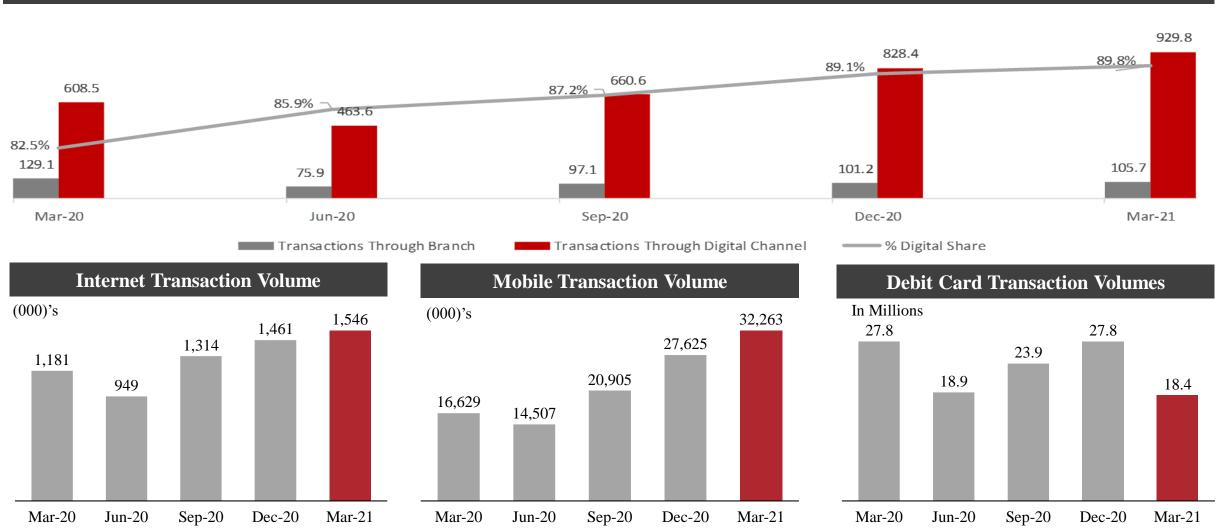
\*Map for illustration purpose only

Bank on Us

## **Digital Banking**







Significant strides in digital banking backed by robust technology infrastructure and innovation

### **Update on 6C Strategy**



### PROFITABILITY through QUALITY CREDIT GROWTH

- ✓ Successfully raised Rs. 240 Cr of equity Capital in Q4-2021
- ✓ CRAR improved from 13.4% in FY20 to 15.4% in FY21

Improved CASA from 25% in FY2020 to 29.7% in FY2021

Calibrated share of bulk deposits from 13% at Mar 2020 to 6% at Mar 2021

- ✓ ATM rationalization initiative
- ✓ War on waste project
- ✓ Set up nonfinancial subsidiary for outsourcing
- ✓ Centralized payment system
- Cost to Income

Head

- ✓ Product and domain experts on boarded including Credit Head, **Operations** Head, HL Head. PL Head & BIU
- Training programs being developed across employee levels
- Competency building

- ✓ Dedicated asset products desk at branches
- ✓ AI-enabled chatbots for customers
- ✓ Video KYC for account opening
- ✓ Digital onboarding and underwriting across all our asset products
  - Justomer focus

- ✓ Compliance culture has been reinforce in all communications with employees
- ✓ Any new product / process changes or sanction needs to go through Compliance for adherence

Compliance

Capital

27

Casa

Bank on Us—

### Strategic initiatives



Data science team set up to strengthen analytics in the area of assets, liability & collection

SME underwriting model being developed in collaboration with foreign consultant

Integrated treasury system with enhanced features

Launching new CRM Next platform with customer 360° view, AI capabilities etc.

Core and skill base training through online and classroom classes

9 core DNA anchors identified and communicated to all employees

## **Strong Management Team (1/2)**



#### Mr. Murali Ramakrishnan, MD & CEO

- · Post Graduate Diploma in Finance and Marketing from IIM Bangalore; Significant experience in Retail & MSME Credit, Risk Management Policy and Business Intelligence Unit
- · Previously, Head SME, Head Credit & Risk and Regional Head International Banking Group of ICICI Bank; over 32 years of experience

#### Mr. Thomas Joseph K, Head Business Group

- Bachelors Degree in Engineering and Diploma in Management & CAIIB. Associated with SIB for 37 years
- · Managed various portfolio including Risk Management, Technology, Marketing, Corporate Financial Management, Regional Head, Human Resource and Inspection & Vigilance

#### Mr. Doraivel Sambandam, Chief Credit Officer

- Over 28 years of experience encompassing credit risk management, corporate credit, SME and MSME credit, business technology & automation, compliance etc.
- · More than 18 years of experience in ICICI Bank in handling various business segments like Corporate, SME and Retail including HL, Auto loans, CV and PL.

#### Mr. Sanchay Kumar Sinha, Country Head - Retail Liability Banking

- More than 20 years of extensive experience in retail distribution and institutional sales in industries like financial services, logistics and office automation
- · Associated with HDFC Bank for 12 years; managed profiles like national sales head-liability acquisition, branch sales, credit card sales and product management of HNW customers

#### Mr. Leelanand Kodoganti, Head Treasury

- Over 30 years of rich experience with consistent achievement in directing diverse areas of Treasury Management, Forex Derivatives and Risk Management responsibilities
- Associated with multiple corporates including ICICI Bank, Global Trust Bank and Andhra Bank

#### Mr. Krishnan RA, Head Operations

- Post-Graduate in Physics (1985) & CAIIB (1991); 35 years of experience in Banking with State Bank Group & ICICI Bank
- · Associated with ICICI Bank for 25 years and had Headed Private Banking operations and International operations

#### Ms. Chithra H, Chief Financial Officer

- Bachelors Degree in Commerce; Fellow member of the Institute of Chartered Accountants of India & Certified Associate of the Indian Institute of Banking & Finance
- · Associated with SIB for over 25 years. Rich experience in the field of Finance, Audit & Treasury Back office

### **Strong Management Team (2/2)**



#### Mr. Thallam Sreekumar, Head Unsecured Products

- More than 25 years of experience spanning across various asset and liability business lines
- · Associated with ICICI Bank for more than 16 years and was Zonal Head of ICICI Bank for South India Region

#### Mr. Nandakumar G, Head SME Business

- · Associated with SIB for more than 25 years
- · Vast experience across business functions like Credit monitoring and Credit sanctions & Branch Banking. Leading one of the profitable region of the Bank.

#### Ms. Biji S S, Head Corporate Business

- · Associated with SIB for more than 25 years
- Managed relationship with mid and large corporate clients in various regions of the Bank. Successfully lead the largest region of the Bank.

#### Mr. Sony A, Head Technology & Digital Banking

• Certified Information Systems Auditor from ISACA, USA. Over 29 years of experience in banking technology. Instrumental in setting up key systems like Business Process Management tools, CRM systems, Treasury & Risk Management. Leads the payment channels such as UPI, IMPS, Bharat QR, Bhim Aadhaar etc in the Bank

#### Mr. Neelakantan Pillai, Head Loan against Securities & IPO Funding

- Over 35 years in sales, operations & service delivery predominantly in the domain of capital market
- Expertise in covering different products such as LAS, IPO funding, Loan against gold, Demat and Salary OD in ICICI Bank. More than 20 years experience with ICICI Bank

#### Mr. Vinod G, Head Data Science

- · More than 22 years of experience in Advanced Analytics, Management Information Systems (MIS), Business Intelligence, Financial Risk, and Enterprise Risk Management
- Associated with Tata Motor Finance for more than 9 years as Head Risk & BIU and ICICI Bank for 6 years as Lead Retail Loan & Analytics, BIU

#### Mr. Harshil Mehta, Head HL & LAP

- Retail Finance professional with deep understanding of home finance business with experience as a founder CEO in Aadhar Housing Finance between 2011 and 2015
- He has also worked with ICICI bank for 8 years handling different areas like Dealer funding, Home loans, head of service quality and various other operations

Bank on Us

## **Digital Awards**





Digital Deposit in Private Sector Bank category.



Best Innovation in Banking Technology Awards





- Best Technology Bank of the Year
- Best Use of Data & Analytics for business outcome
- Best IT Risk Management & Cyber Security Initiatives
- Best Financial Inclusion initiatives



Excellence in Finance and Accounting Automation

### **CSR** activities



The bank spearheaded renovation work of the Vadakkechira Bus Stand at Thrissur and transformed the same to a hub with all modern amenities



Sponsoring Vehicle for the Palliative care unit of Thrikkakara Municipality



Installation of dialysis machine in M/s. Maria Theresa Hospital, Kuzhikkattussery



Assistance to construct a new building for accommodating the children of the mentally challenged inmates, in the newly purchased land of 1.75 acres.





### For further information, please contact:

#### Company

The South Indian Bank Ltd.

CIN - L65191KL1929PLC001017

Ms. Chithra H, CFO

chithra@sib.co.in

Mr. Vijith S, Jt. General Manager

vijiths@sib.co.in

Mr. Chetan Parmar, Head IR

chetanparmar@sib.co.in

www.southindianbank.com

#### **Investor Relations Advisors**

Strategic Growth Advisors Pvt. Ltd.

CIN - U74140MH2010PTC204285

Mr. Shogun Jain / Ms. Akashi Modi

shogun.jain@sgapl.net / akashi.modi@sgapl.net

+91 77383 77756 / +91 96198 96128

www.sgapl.net

Bank on Us



# THANK YOU