

KPL/SEs/EP 30.07.2022

BSE Limited	National Stock Exchange of India Limited
Phiroze Jeejeebhoy Towers	Exchange Plaza
Dalal Street	Plot No. C/1, G Block,
Mumbai 400 001	Bandra-Kurla Complex
Scrip Code: 532937	Bandra (East)
Scrip ID: KUANTUM	Mumbai 400 051
N	Trading Symbol: KUANTUM

Reg: Earnings Presentation – Disclosure under Regulation 30 of Securities and Exchange Board of India (Listing Obligations and Disclosure Requirements) Regulations, 2015

Dear Sir/Madam,

Pursuant to Regulation 30 of Securities and Exchange Board of India (Listing Obligations and Disclosure Requirements) Regulations, 2015, we hereby attach a copy of earnings presentation for the quarter ended 30 June 2022 for your information and record purposes.

The said presentation will be uploaded on the Company's website at <u>www.kuantumpapers.com</u>, thereafter.

antumnanom co

Kindly take the same on record.

For Kuantum Papers Ltd

Thenan

(Vivek Trehan) Company Secretary Encl: a/a



### **Executive Summary**





- Kuantum Papers Ltd., is one of the leading wood and agro based paper manufacturers in India and is committed to manufacturing wood free, high quality maplitho, creamwove, copier and specialty paper.
- The company has an Integrated manufacturing facility of 1,64,250 MTPA with 4 Paper machines, Agro and Wood based pulping, Co-generation Power plant & Chemical Recovery Plant.
- Kuantum's products are extensively used in the printing of books, notebooks, annual reports, directories, envelopes, diaries, calendars, computer and office stationery.
- It has a strong long-lasting pan India dealership network of 100+ dealers from which it undertakes order based manufacturing.
- The company caters to marquee clients like Best Price, McGraw Hill, Kokuyo(Mumbai), Thomson, Lotus Global, Navneet Publications, Oxford University Press, Macmillan amongst others.
- Kuantum maintains a Social Farm forestry programme, thus contributing to future source of wood chips.



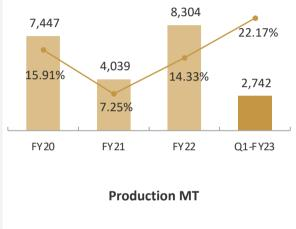
O1 EVOD EINIANICIALC

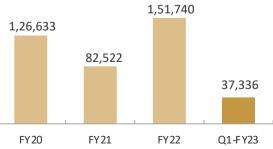
ן כ	Q1-FY23 FINANCIALS
, /	(INR Mn)
	Revenues
	INR 2,742
	EBITDA
	INR 608
	EBITDA Margin
	22.17%
	PAT
	INR 246
	PAT Margin
	8.97%
	EPS
	INR 2.82

# About Kuantum Papers

- Incorporated in 1980, Kuantum Papers Ltd started its commercial operations in an economically backward village of Hoshiarpur, Punjab.
- They started their commercial operations with 30 TPD and are currently operating at 450 TPD, after completion of their backward integration project in March'21.
- Due to its location in the foothills of the Shivalik range, Kuantum Papers has been strategically utilizing agro residues like wheat straw, sarkanda and bagasse along with wood chips, veneer waste & bamboo to make high quality paper.
- The company's fully integrated manufacturing facility spread across 259 acres helps it gain advantage in terms of better operational efficiency and higher product offering.
- Kuantum's product offerings include maplitho, creamwove, copier paper and value-added specialty products like Azurelaid papers, parchment paper, cartridge paper, ledger paper, stiffner paper and coloured paper with a GSM range of 48 180 GSM.
- The company's major area of operations lie within 1,000 kms of the plant in Northern and Eastern India with a strong dealership network, many of whom have been associated with Kuantum since 3 generations.
- The company manufacturers its products on an order-based system from its 100+ dealer network.
- The company's social farm forestry program includes wood plantations of around 3,300 acres. Post their maturity these plantations will be used as wood source for their facility hence contributing to better margin performance.

#### Operational Revenue (INR Mn) & EBITDA Margins (%)







# **Key Strengths**



Pan India presence with an extensive network of 100+ dealers



Long standing relationship with dealers, many associated with the company for over 3 decades



Largest product Portfolio in the Paper Industry covering Maplitho, Creamwove, Copier and Specialty Paper



Successful in creating a branded portfolio of products



Ability to command a price premium in the range of 5-7% over our competitors due to better quality of products and superior market orientation



Market based sales rather than government orders. Customers are delighted to deal with us rather than our competitors due to regular and timely supplies



Cost savings through executed Backward Integration Project will lead to improved EBITDA margins in the range of 28-30%



Improved infrastructure of paper machines in order to be more cost effective



Located near densely populated Northern Region including NCR, a higher paper consumption market



Strategic location in Punjab with abundant availability of raw materials such as Wheat Straw, Sarkanda, Kana Grass & Bagasse, allows us to get steady supplies at stable prices



Raw Materials are perfect substitutes of each other, so we are not dependent on any single one throughout the year



Future source of wood chips: Social farm forestry programme which will serve us for our future source in-house wood pulp requirement

### **Current Manufacturing Facilities**



	Pulping Facilities	Paper Machines	Chemical Recovery Plant	Co-Gen Power Plant
Segme	ent			
Capacity	<ul> <li>Total Capacity: 380 TPD</li> <li>Agro based pulp: 200 TPD</li> <li>Wood pulp: 180 TPD</li> </ul>	<ul> <li>Total capacity: 450 TPD</li> <li>Machine 1 - 30 TPD</li> <li>Machine 2 - 35 TPD</li> <li>Machine 3 - 115 TPD</li> <li>Machine 4 - 270 TPD</li> </ul>	<ul> <li>Total Capacity: 700 Solids TPD</li> <li>New CRP : 500 Solids TPD</li> <li>Existing CRP : 200 Solids TPD</li> </ul>	<ul> <li>Turbines : Total 38 MW</li> <li>New : 20 MW &amp; 8 MW</li> <li>Existing Turbines : 10 MW</li> <li>Boilers : Total 190 TPH</li> <li>New : 130 TPH</li> <li>Existing : 60 TPH</li> </ul>
Description	<ul> <li>Kuantum combines agro pulp along with wood pulp and imported pulp in order to produce better quality fibre for paper production</li> </ul>	<ul> <li>The different configurations of the four paper machines allow Kuantum to manufacture a wide variety of surface-sized, non surface-sized and value- added specialty products</li> </ul>	Recovery Plant of 500 TPD from Andritz for the treatment of Black Liquor produced in the pulping process	<ul> <li>Installed two new turbines of 20 MW and 8 MW from Siemens, thereby taking the total capacity to 38 MW.</li> <li>A new Boiler of 130 TPH from ISGEC has been installed making the total capacity 190 TPH.</li> <li>Power costs are expected to come down substantially in the range of INR 2.3-2.5 per unit</li> </ul>

### Future Growth Strategy





Focusing on cost optimization and quality enhancement

Creating a portfolio of higher proportion of value added specialty products from additional pulping efficiency achieved

Strengthening of Plant Operations post the Project completion





### FINANCIAL & OPERATIONAL HIGHLIGHTS

# Q1-FY23 Financial & Operational Highlights





#### Q1-FY23 Operational Highlights

- Highest ever quarterly revenue of INR 2,742 Mn, a growth of 86% on a Y-o-Y basis on the back of all-time high Net Sales Realizations of 46% and strong sales volume of 27% Y-o-Y.
- The EBIDTA grew by 292% on a Y-o-Y basis to INR 608 Mn with EBITDA Margins growing to 22.17% vs 10.51% in Q1-FY22. The company was able to significantly improve its profitability despite rising production cost due to the cost benefits of the backward integration project being completely realized and adding to the bottom line.
- The company has re-evaluated and decided to opt for the new tax regime w.e.f. April 1, 2021. Consequently, tax expenses for the current quarter have been considered at reduced tax rate. Due to the impact of this change on the tax assets and liabilities as on 31 March 2022, aggregating to INR 634 Mn has been recognised in profit and loss as an Exceptional Item in the current quarter. This has no impact on the operational profits and the company expects that opting for the new tax regime would result in positive cash flows in the future.
- The ban on single use plastic (SUP) w.e.f. July 1, 2022 is one of the major tailwinds for the paper industry as paper is the most viable and sustainable alternative to low utility high littering SUP's. This will strengthen the position of the industry and enable further growth for the company.





### Q1-FY23 FINANCIAL OVERVIEW

# **Quarterly Financial Performance**



Particulars (INR Mn)	Q1-FY23	Q1-FY22	Y-o-Y	Q4-FY22	Q-o-Q
Operational Income	2,742	1,475	85.9%	2,520	8.8%
Total Expenses	2,134	1,320	61.7%	2,189	(2.5)%
EBITDA	608	155	292%	331	83.7%
EBITDA Margins (%)	22.17%	10.51%	1,166 Bps	13.13%	904 Bps
Other Income	13	15	(13.3)%	7	85.7%
Depreciation	113	121	(6.6)%	112	0.9%
Finance Cost	180	170	5.9%	176	2.3%
Exceptional Items	634	-	-	-	-
PBT*	328	(121)	371%	50	556%
Тах	82	(66)	224%	7	1071%
Profit After Tax*	246	(55)	547%	43	472%
PAT Margins (%)	8.97%	NA	-	1.71%	726 Bps
Other Comprehensive Income	-	-	-	(2)	-
Total Comprehensive Income*	246	(55)	NA	41	NA
Diluted EPS (INR)*	2.82	(0.62)	555%	0.50	464%

\* Does not include exceptional items.

# Historical Income Statement



Particulars (INR Mn)	FY20	FY21	FY22	Q1-FY23
Operational Income	7,447	4,039	8,304	2,742
Total Expenses	6,262	3,746	7,114	2,134
EBITDA	1,185	293	1,190	608
EBITDA Margins (%)	15.91%	7.25%	14.33%	22.17%
Other Income	88	100	38	13
Depreciation	317	348	462	113
Finance Cost	304	277	689	180
Exceptional Items	-	86	-	634
PBT*	652	(318)	77	328
Тах	(66)	(191)	(57)	82
Profit After Tax*	718	(127)	134	246
PAT Margins (%)	9.64%	NA	1.61%	8.97%
Other Comprehensive Income	(1)	4	(2)	-
Total Comprehensive Income*	717	(123)	132	246
Diluted EPS (INR)	8.23	(1.46)	1.54	2.82

\* Does not include exceptional items, for Q1-FY23.

# Balance sheet

Kuantum
---------

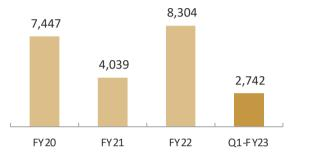
Assets (INR Mn)	FY20	FY21	FY22
Non-Current Assets			
Property, plant and equipment	10,201	14,263	14,006
Capital work-in-progress	3,096	205	289
Investment property	79	78	76
Other intangible assets	55	17	-
Financial assets			
Loans	40	-	-
Other financial assets	52	81	86
Income tax assets (net)	-	3	3
Other Non-current assets	178	7	148
Total Non-Current Assets	13,701	14,654	14,608
Current Assets			
Inventories	924	524	869
Financial assets			
Trade receivable	143	331	606
Cash and Cash equivalents	5	5	36
Other bank balances	190	156	130
Loans	5	-	-
Others financial assets	72	49	27
Other current assets	454	424	485
Total Current Assets	1,793	1,489	2,153
Total Assets	15,494	16,143	16,761

Equity & Liabilities (INR Mn)	FY20	FY21	FY22
Equity			
Equity share capital	87	87	87
Other equity	8,230	8,085	8,218
Total Equity	8,317	8,172	8,305
Liabilities			
Non-Current Liabilities			
Financial liabilities			
Borrowings	4,683	6,137	6,448
<ul> <li>Other financial liabilities</li> </ul>	163	169	181
Provisions	11	12	12
Deferred tax liabilities (net)	272	84	13
Deferred income	55	50	55
<b>Total Non-Current Liabilities</b>	5,184	6,452	6,709
Current Liabilities			
Financial Liabilities			
Borrowings	620	753	1,176
<ul> <li>Trade payables</li> </ul>	279	448	357
<ul> <li>Other financial liabilities</li> </ul>	1,038	275	143
Other current liabilities	39	35	60
Provisions	3	3	2
Deferred income	4	4	5
Current tax liabilities (net)	10	1	5
Total Current Liabilities	1,993	1,519	1,748
Total Liabilities	7,177	7,971	8,456
Total Equity and Liabilities	15,494	16,143	16,761

#### Financial Highlights

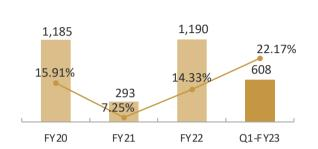




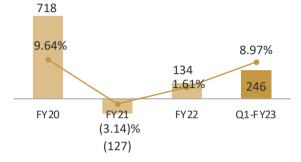


#### EBITDA (INR Mn) & EBITDA Margins (%)

PAT (INR Mn) & PAT Margins (%)

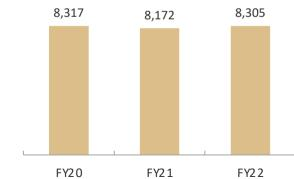


Net Worth (INR Mn)



Net Debt to Equity









#### **Capital Market Data**

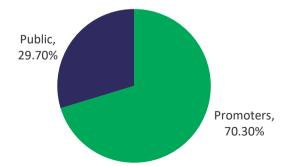




-Kuantum -Sensex

Price Data (30 <sup>th</sup> June, 2022)	INR
Face Value	1.0
Market Price	71.4
52 Week H/L	107.5/ 63.2
Market Cap (Mn)	6,226.3
Equity Shares Outstanding (Mn)	87.3
1 Year Avg Trading Volume ('000)	136.0

Shareholding Pattern as on 30<sup>th</sup> June, 2022



# Disclaimer



No representation or warranty, express or implied, is made as to, and no reliance should be placed on, the fairness, accuracy, completeness or correctness of the information or opinions contained in this presentation. Such information and opinions are in all events not current after the date of this presentation. Certain statements made in this presentation may not be based on historical information or facts and may be "forward looking statements" based on the currently held beliefs and assumptions of the management Kuantum Papers Limited ("Company" or "Kuantum Papers Ltd."), which are expressed in good faith and in their opinion reasonable, including those relating to the Company's general business plans and strategy, its future financial condition and growth prospects and future developments in its industry and its competitive and regulatory environment.

Forward-looking statements involve known and unknown risks, uncertainties and other factors, which may cause the actual results, financial condition, performance or achievements of the Company or industry results to differ materially from the results, financial condition, performance or achievements expressed or implied by such forward-looking statements, including future changes or developments in the Company's business, its competitive environment and political, economic, legal and social conditions. Further, past performance is not necessarily indicative of future results. Given these risks, uncertainties and other factors, viewers of this presentation are cautioned not to place undue reliance on these forward-looking statements. The Company disclaims any obligation to update these forward-looking statements to reflect future events or developments.

This presentation is for general information purposes only, without regard to any specific objectives, financial situations or informational needs of any particular person. This presentation does not constitute an offer or invitation to purchase or subscribe for any securities in any jurisdiction, including the United States. No part of it should form the basis of or be relied upon in connection with any investment decision or any contract or commitment to purchase or subscribe for any securities. None of our securities may be offered or sold in the United States, without registration under the U.S. Securities Act of 1933, as amended, or pursuant to an exemption from registration there from. This presentation is confidential and may not be copied or disseminated, in whole or in part, and in any manner.

#### Valorem Advisors Disclaimer:

Valorem Advisors is an Independent Investor Relations Management Service company. This Presentation has been prepared by Valorem Advisors based on information and data which the Company considers reliable, but Valorem Advisors and the Company makes no representation or warranty, express or implied, whatsoever, and no reliance shall be placed on, the truth, accuracy, completeness, fairness and reasonableness of the contents of this Presentation. This Presentation may not be all inclusive and may not contain all of the information that you may consider material. Any liability in respect of the contents of, or any omission from, this Presentation is expressly excluded. Valorem Advisors also hereby certifies that the directors or employees of Valorem Advisors do not own any stock in personal or company capacity of the Company under review.



For further information please contact our Investor Relations Representatives: Mr. Anuj Sonpal Valorem Advisors Tel: +91-22-4903-9500 Email: kuantum@valoremadvisors.com