

MANGAL

CREDIT & FINCORP LIMITED

(Formerly known as "Tak Machinery and Leasing Itd.")

Date: 18th February, 2021

To,
BSE Limited
Listing Department
Phiroze Jeejeebhoy Towers,
Dalal Street, Fort
Mumbai - 400 001

Scrip Code: 505850 Scrip Id: MANCREDIT

Sub.: Submission of Presentation on Unaudited Financial Results for the quarter ended 31st December, 2020.

Ref.: Regulation 30 of Securities and Exchange Board of India (Listing Obligations and Disclosure Requirements) Regulations, 2015 ("SEBI LODR")

Pursuant to Regulation 30 of Securities and Exchange Board of India (Listing Obligations and Disclosure Requirements) Regulations, 2015 ("SEBI LODR"), enclosed herewith please find the Presentation on Unaudited Financial Results for the quarter ended 31st December, 2020.

Kindly take the same on your record and oblige.

Limited

Thanking you,

Yours faithfully,
For Mangal Credit and Fine or

Naval Kamalkishor Maniya

Director

DIN: 06657440

CIN No.: L65990MH1961PLC012227

Tel: 022 - 42461300 • Website: www.mangalfincorp.com • Email: info@mangalfincorp.com







Key Highlights (Q3FY21)





NNPA

Q3FY21

₹ 185 Lacs



ASSETS UNDER MANAGEMENT

Q3FY21

₹ 7,198 Lacs



CAPITAL ADEQUACY RATIO

Q3FY21

88.92%



ROA

Q3FY21

1.85%



GNPA

Q3FY21

253 Lacs



BASIC EARNINGS PER SHARE

Q3FY21

₹ 0.67



REVENUE

Q3FY21

₹ 264 Lacs

(The Company has adopted Indian Accounting Standards (Ind AS) with effect from 1° April, 2019 and consequently these financial results have been prepared in accordance with the recognition and measurement principles laid down in Ind AS 34 "Interim Financial Reporting" prescribed under section 133 of the Companies Act, 2013 read with relevant rules issued there under and other accounting principles generally accepted in India.)



Financial Performance (Q3FY21)



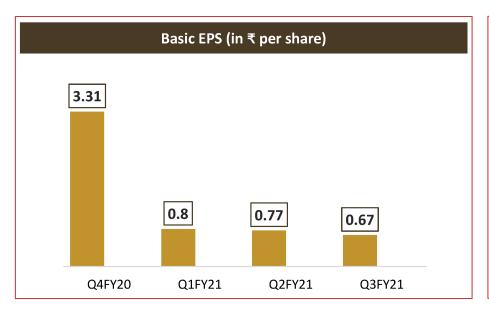
(in ₹ Lacs)

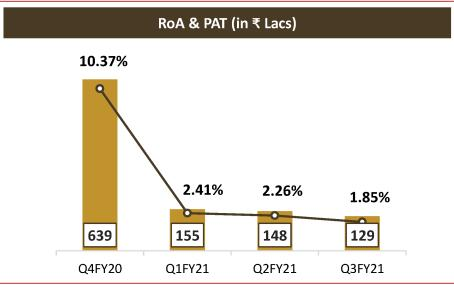
Particulars	Standalone (Quarterly)			Change	Standalone (Nine Monthly)		Change
	Q3FY21	Q2FY21	Q3FY20	YoY (%)	9MFY21	9MFY20	YoY (%)
Income from operations	263.81	254.88	229.67	14.86%	770.10	667.65	15.34%
Finance Expense	12.24	5.96	6.73	81.87%	34.85	19.70	76.90%
Net interest Income	251.57	248.92	222.94	12.84%	735.25	647.95	13.47%
Employee expense	39.75	32.68	26.49	-	85.69	66.68	-
Other operating expense	47.75	20.71	48.04	-	83.76	122.13	-
Pre provision profit	164.07	195.53	148.41	10.55%	565.80	459.14	23.23%
Provisions	-	-	-	-	-	-	-
Other Income	3.63	3.27	7.58	-	9.32	111.38	-
PBT	167.70	198.80	155.99	7.51%	575.12	570.52	0.81%
Tax	38.80	50.60	36.70	-	142.86	132.94	-
PAT	128.90	148.20	119.29	8.06%	432.26	437.58	-1.22%

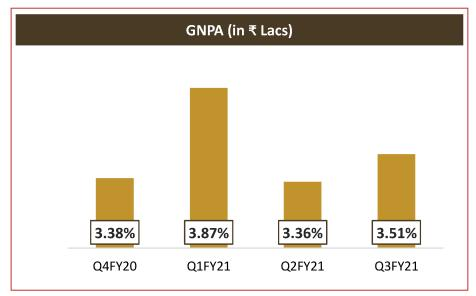


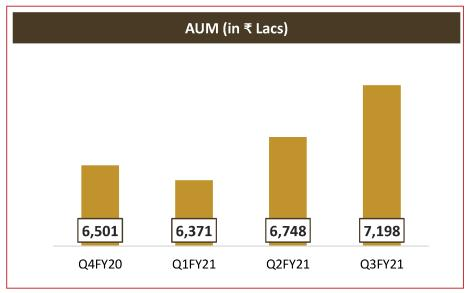
Financial Performance







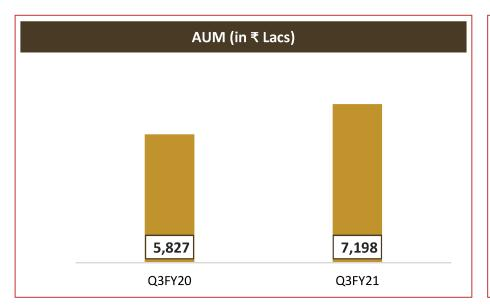


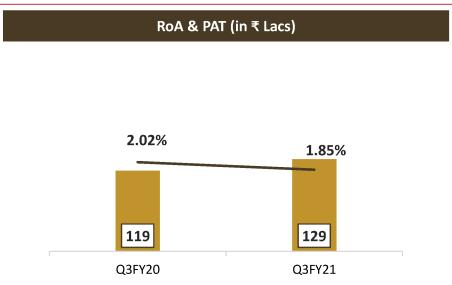


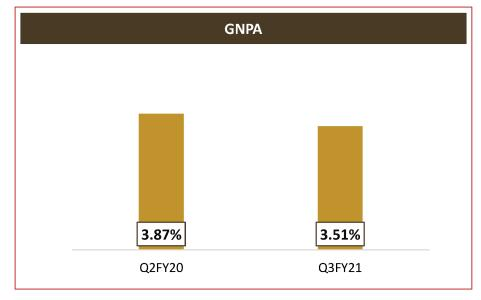


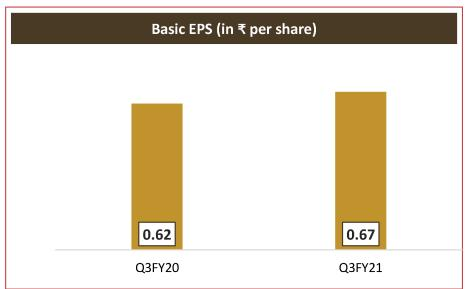
Financial Performance (Q3FY21 YoY)





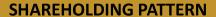


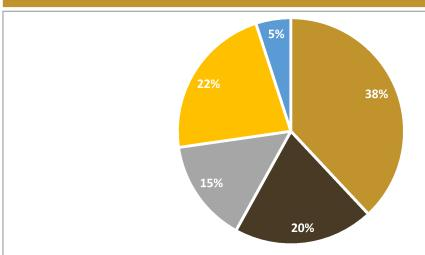




ShareHolding Pattern and Stock Data

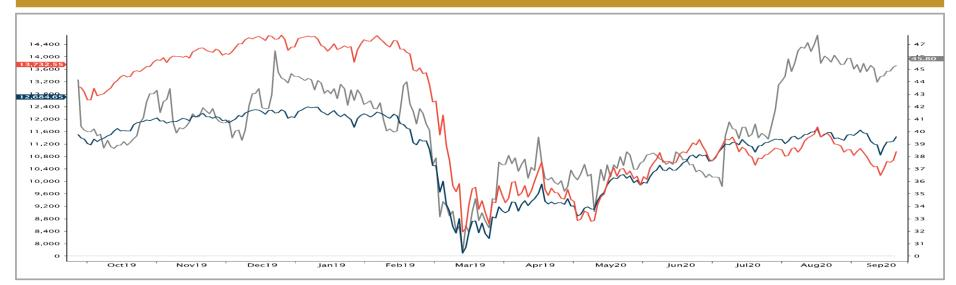






- Individuals/Hindu undivided Family Promotor
- Other promotors
- Individual share capital upto Rs. 2 Lacs
- Individual share capital in excess of Rs. 2 Lacs
- Other non promotor

Stock Data







THANK YOU

Address: A-1701-1702, Lotus Corporate Park, Ram Mandir Road, Off Western Highway, Goregaon (East), Mumbai - 400 063,

Phone: +91 22 4246 1300 Fax: +91 22 4246 1310

E-mail: info@mangalfincorp.com