Registered Office: 502-503, SAKAR III, OPP. OLD HIGH COURT, OFF ASHRAM ROAD, AHMEDABAD-380014, GUJARAT, INDIA PH.: +91-79-40507000, 27541989 E-mail: finance@armanindia.com CIN: L55910GJ1992PLC018623

Date: August 15, 2023

То,	То,
BSE Limited	National Stock Exchange of India Limited
P. J. Tower,	"Exchange Plaza" C-1, Block G,
Dalal Street,	Bandra Kurla Complex,
Mumbai-400001	Bandra, Mumbai- 400051
Script Code: 531179	Symbol: ARMANFIN
ISIN: INE109C01017	Series: EQ

Dear Sir,

SUB: PRESENTATION ON FINANCIAL PERFORMANCE

Pursuant to Regulation 30 of SEBI (Listing Obligations & Disclosure Requirements) Regulations, 2015 and our previous letter dated August 14, 2023 vide which the Company has published the standalone / consolidated financial results for the quarter ended on June 30, 2023, we are enclosing a presentation on financial performance of the Company.

Kindly take it on your record.

Thanking you,

Yours faithfully,

For, Arman Financial Services Limited

Aalok Patel Joint Managing Director DIN-02482747



Safe Harbour



This presentation and the accompanying slides (the "Presentation"), which have been prepared by **Arman Financial Services Ltd.** (the "Company"), have been prepared solely for information purposes and do not constitute any offer, recommendation or invitation to purchase or subscribe for any securities, and shall not form the basis or be relied on in connection with any contract or binding commitment whatsoever. No offering of securities of the Company will be made except by means of a statutory offering document containing detailed information about the Company.

This Presentation has been prepared by the Company based on information and data which the Company considers reliable, but the Company makes no representation or warranty, express or implied, whatsoever, and no reliance shall be placed on, the truth, accuracy, completeness, fairness and reasonableness of the contents of this Presentation. This Presentation may not be all inclusive and may not contain all of the information that you may consider material. Any liability in respect of the contents of, or any omission from, this Presentation is expressly excluded.

This presentation contains certain forward looking statements concerning the Company's future business prospects and business profitability, which are subject to a number of risks and uncertainties and the actual results could materially differ from those in such forward-looking statements. The risks and uncertainties relating to these statements include, but are not limited to, risks and uncertainties regarding fluctuations in earnings, our ability to manage growth, competition (both domestic and international), economic growth in India and abroad, ability to attract and retain highly skilled professionals, time and cost over runs on contracts, our ability to manage our international operations, government policies and actions regulations, interest and other fiscal costs generally prevailing in the economy. The Company does not undertake to make any announcement in case any of these forward-looking statements become materially incorrect in future or update any forward-looking statements made from time to time by or on behalf of the Company.

Contents





Quarterly Business Update

Page 4 - Page 8

About the Company

Page 9 - Page 15

Presence in Attractive Retail Lending Segments

Page 16 - Page 22

Efficient Liability Management

Page 23 - Page 26

Strong Financial Performance

Page 27 - Page 40



Quarterly Business Update







Q1FY24 Performance Highlights



Assets Under Management INR 2,143 Crore

(+54% Y-o-Y)

Provisions and write offs

INR 13 Crore

Cumulative Provisions stood at INR 72 Crore (covering 3.4% of the consolidated AUM, 4.1% on-book)

Disbursement

INR 537 Crore

(+42% Y-o-Y)

Asset Quality

GNPA: 2.5% NNPA: 0.1%

Shareholder's Equity

INR 406 Crore*

CRAR: Arman (Standalone): 31.64%; CRAR: Namra Finance: 26.32% Return Ratios#

ROAA: 7.8%

ROE: 36.5%

Profit Before Tax **INR 50 Crore**

(+149% Y-o-Y)

Collection Efficiency

Steady and healthy with each month being north of 98% for Q1FY24

Profit After Tax **INR 40 Crore**

(+154% Y-o-Y)

Active Customer Base

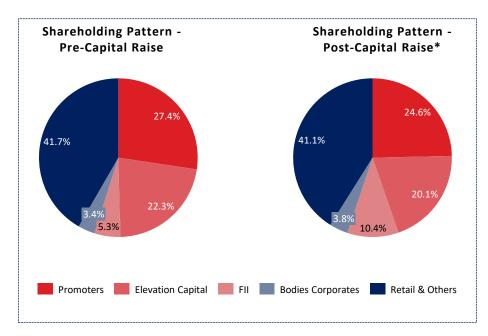
More than 6.8 Lakhs

Recent Fund Raise – September 2022 (1/2)



Company raised INR 115 crore via allotment of CCDs and OCRPS on a preferential basis

- Allotment of 6,24,388 Unsecured Compulsorily Convertible Debentures ("CCDs") on preferential basis to Investors belonging to non-promoter category.
 - The total amount raised is approximately Rs. 76.8 crore.
 - Some of the marquee investors include fund(s) controlled by Singapore based Sixteenth Street Capital and USA based Seven Canyons Advisors.
 - Other investors include both domestic and foreign individuals.
- Allotment of 3,10,972 Optionally Convertible Redeemable Preference Shares ("OCRPS") on preferential basis belonging to non-promoter category.
 - The total amount raised is approximately Rs. 38.2 crore.
 - The investors include a mix of individuals and family offices.



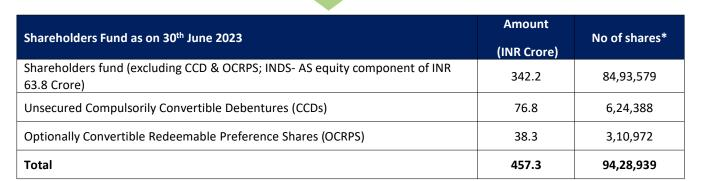
The mix of Tier I & II equity capital will be used to fund the targeted growth plans of approximately INR 2,700 Crore with a healthy capital adequacy and debt-equity ratio by leveraging our presence in the MFI, MSME, Two-Wheeler, and other loan segments which will enables the company to achieve a sustained growth momentum in the coming few quarters.

Recent Fund Raise – September 2022 (2/2)



Particulars	31-Mar-23
Equity Share Capital	INR 365 Crore
Total Shares Outstanding	84,92,334 Shares

Particulars	Fund Raised on 28-Sep-22
CCDs	INR 76.8 Crore
CCDs Outstanding	6,24,388 CCDs
OCRPS	INR 38.2 Crore
OCRPS Outstanding	3,10,972 OCRPS



^{*}on fully diluted basis







CRAR (%)

[#]After adjusting the impact of CCDs and OCRPS, debt component as per IND-AS and overdrafts (OD) from banks having 100% security against fixed deposits amounts to INR 124 Crore.

Impact of RBI's New Microfinance Guidelines





Annual household income limit raised to INR 3 Lakh

- Increased annual household limit from INR 1.25 Lakh to INR 3 Lakh will provide more headroom to NBFC-MFIs to lend to more customers.
- This will help microfinance lenders to service consumers from diverse segments.

Maximum FOIR of 50% considering all outstanding loans of the household

- The regulator has capped the monthly loan repayment of borrowers, it should not exceed half the monthly household income.
- This will reduce the pressure of EMI repayments on the borrowers, as well as lead to lower delinquency and lower credit costs for the industry.





Removal of Pricing Cap

- The RBI removal of the interest rate ceiling on loans offered by NBFC-MFIs has put all microfinance lenders
 including banks, small finance banks, NBFC and not-for-profit companies on a uniform regulatory platform.
- This has allowed lenders to go for risk-based pricing.

Qualifying assets limit revised from 85% of net assets to 75% of the total assets

Increasing the non-qualifying asset limit provide MFIs more flexibility to experiment and innovate new products and achieve more balanced lending portfolio, reduce the cyclicity and volatility impact on the balance sheet, and strengthen the ability of institutions to weather any external risks.





About the Company







About Arman Financial Services



About the Company

- A diversified NBFC focusing on large under-served rural & semi-urban retail markets
- Founded in 1992 by Mr. Jayendra Patel in Ahmedabad
- Listed on BSE in 1995 and on NSE in 2016
- Strong Management Team having a combined experience of 100+ years in the Lending Business

Strong Financial Performance

- High-Growth Trajectory (FY16-23 CAGR):
 - AUM: 41%
 - Net Income: 40%
 - PAT: **42%**
- Consolidated debt to equity ratio of 3.4:1 Sufficient Capital to drive growth going forward#
- High Return Ratios ROE: 36.5%; ROAA: 7.8%

Efficient Liability Management

- Consistent rating upgrades backed by strong financial & operating performance
 - Currently rated BBB+(Stable Outlook) by CARE Ratings for NCDs and ACUITE A- (Stable Outlook) for NCDs and Bank Borrowings
 - MFI-1 (MFI One) rating has been awarded to Namra Finance Limited, the wholly owned subsidiary offering microfinance loans
- Track record of consistent profitability- Never reported an annual loss
- Completely in-house operations with bottoms up driven credit appraisal models and rigorous collections practices



343

139

10

~6.8 Lakh

50+

Positive ALM

52+

Branches

Districts

States

Live Customers

Two-Wheeler dealerships

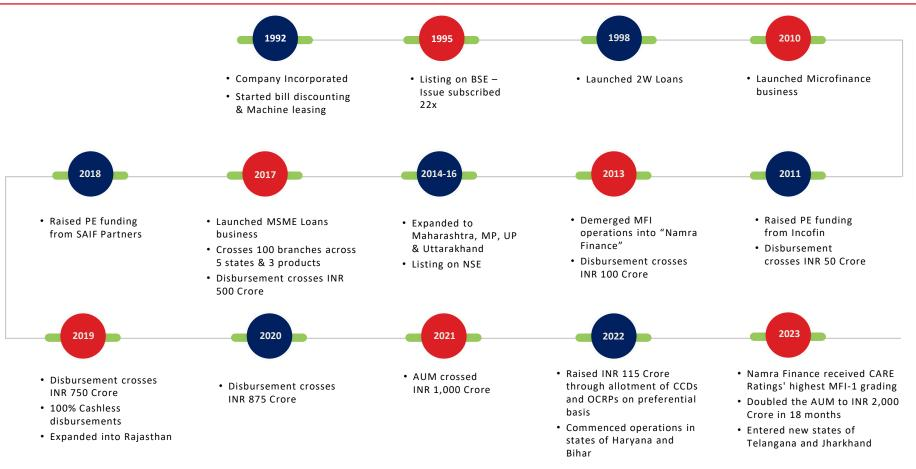
Comfortable Liquidity Position

Diversified Borrowing Profile & Relationship with Banks & FIs

Began operations in Gujarat and has continuously undertaken expansion since 2014 to achieve geographic diversifications

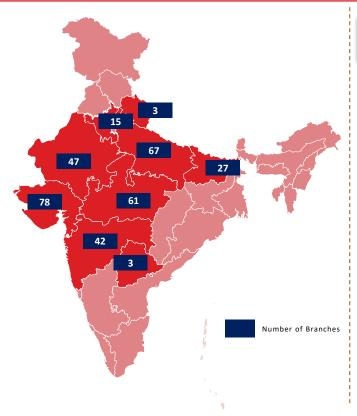
Journey so Far

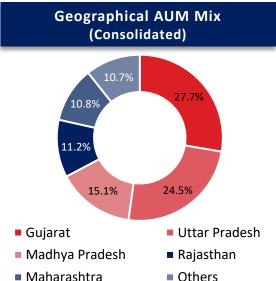




Geographical Footprint







Number of Branches	Q1FY24	Q1FY23
Microfinance	274	246
MSME	64	56
2W & Rural 2W	4	6
Total	343	308

343
Branches

~6.8 Lakh

Active Customers

2,865

2,336

No of Employees

No of Loan Officers

After successful entry in Bihar and Haryana, the Company is now expanding its footprints in states of Telangana and Jharkhand

Strong Underwriting Measures by Leveraging Digital Transformation



Loan Management

- · Loan Utilization check
- Instant pre-closure and pre-settlement and its simulation for the customer to understand
- Hassle-free check in case of advance or Overdue collection
- Centre & Customer categorization based on repayment trends

Superior Collection

- Mobile-based collection at Point of transaction
- Customized UPI QR code to each customer facilitating them to Go Cashless
- An easy way out to Prepone and postpone the due dates in case of Holidays
- Instant acknowledgment SMS to the customer in vernacular languages

Customer Gain

- · Paperless disbursement through eSign
- Providing intimation of each relevant transaction through SMS to every customer
- Tele-calling will happen through the system with a call recording facility
- Will develop customer facing app post implementation

Instant Verification Of Key Details The LOS* & LMS* System facilitates instant

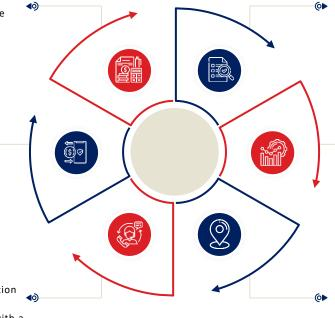
- The LOS* & LMS* System facilitates instant verification
- KYC Validation through OCR and face recognition
- Mobile No. verification through OTP
- Customer identity verification through UPI System
- Bank Account verification through "penny-drop"

Instant First-level Credit Assessment

- Immediate household-based credit assessment through Credit Bureau API integration and robust rule engine
- Algorithm based risk assessment
- Fully compliant with new RBI regulations for household income assessment
- Overlapping customers will be alerted by the system across products and divisions to avoid over indebtedness

Traceability

- Better customer traceability by 4D customer
 Verification, which includes geotagging (Latitude, Longitude), House Picture, auto address capture, and Mobile verification
- Centre Branch Geo fencing to avoid any slippages in the defined process
- · Audit trail of each stage



Eminent Board of Directors



Alok N. Prasad Chairman

- A veteran banker with over 35 years of regulatory, banking and financial services experience, with Senior positions at RBI, NHB, and Citi Bank.
- He was the founder CEO of MFIN, the Industry Body and Self-Regulatory Organization (SRO) for Microfinance Institutions (MFIs) in India
- He has served on has served on a number of committees of the Ministry of Finance, Govt of India.

Yash K. Shah Independent Director

- He is a Chartered Accountant and currently a partner at DBS & Co.
- He is an expert in the fields of Mergers & Acquisitions and Valuations. Prior to DBS, he was at KPMG in the MA division.
- He has written various papers on Domestic Transfer Pricing and Cross Border Transactions and also given numerous lectures in the topic of M&A.

Ramakant Nagpal Independent Director

- He is a Chartered Accountant with over three decades of senior level banking and finance experience. He has worked at Centurion Bank, Central Bank, and was the MD/CEO of Central Bank Housing Finance.
- He was heading Internal audit at Central Bank of India, and as statutory auditor of a Cooperative Bank.
- He also headed the Finance Department of a Leading Central Government Pharma Company.

Jayendrabhai B. Patel Vice Chairman & Managing Director

- He has been an entrepreneur for 45 years. He was involved in a pharmacy business in a USA early in his career followed by running a textile start-up in Guiarat.
- He founded Arman in 1992 and has been at the helm of management since then.
- He is the founder member of the Gujarat Finance Companies Association and presently serves as Vice-Chairman of the Association.

Ritaben J. Patel Non-Executive Director

She holds Banking qualifications from First National Bank of Chicago, USA and has worked with various other USA banks like Golf Mill Bank and Morton Grove Bank in various capacities for more than a decade. She holds a B. A. in Economics.

Mridul Arora Nominee Director

- He is the nominee director of Elevation Capital (Erstwhile SAIF Partners).
- Prior to joining Elevation, Mridul was an Engagement Manager with McKinsey & Company where he focused on financial services, in particular banking, insurance, and asset management.
- He is a Chemical Engineering from IIT Madras and holds his MBA from IIM Lucknow.

Aalok J. Patel Joint Managing Director

- He has 16 years of banking and finance experience, including 12 years at Arman. Prior to Arman, he worked as an independent auditor at KPMG in U.S.
- He is a licensed Certified Public Accountant (CPA) from USA. He also has served as a visiting professor at HL College of Commerce and is a guest lecturer at IIM-A.
- He holds a Bachelor's in Accounting & Finance and Master's in Accountancy from Drake University, USA.

Aakash J. Patel Non-Executive Director

- He has over 18 years of Information Technology, Computer Science, and business experiences. Currently, he works as a Manager- PMO for Bullhorn Inc.
- Prior to that, he worked at various other roles such as IT Consulting with Deloitte, software developer at Intellitools, and other companies such as Hewlett Packard, EMC Corporation, Softscape Inc and Sumtotals Systems.
- · He holds a MBA from Bentley College, USA.

Geeta Haresh Solanki Independent Director

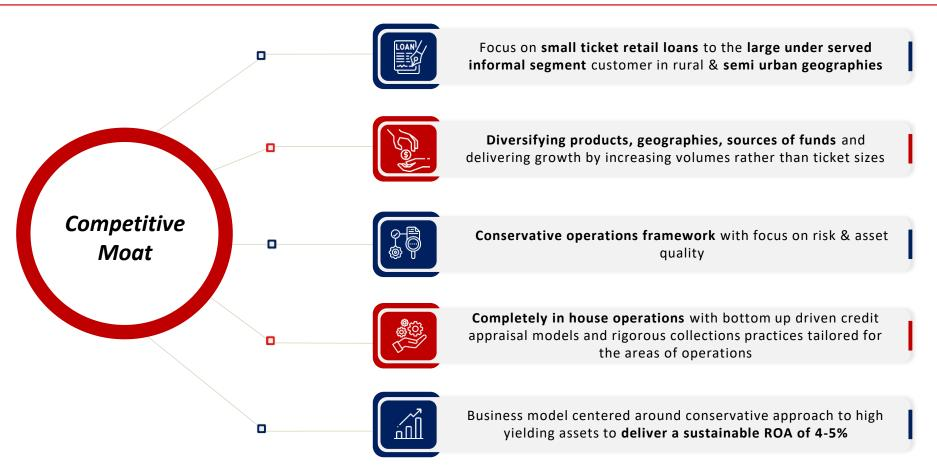
- She is a serial social entrepreneur in Women's health, hygiene, and social development.
- She co-founded a company for educating and providing women hygiene care to bottom of the pyramid customers.
- She received the 'Bharat Ki Laxmi' award from The Ministry of Women and Child Development, and also serves as an expert on numerous panels and summits on Women's hygiene.





Competitive Moat







Presence in Attractive Retail Lending Segments








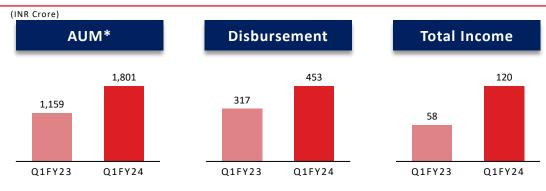
Product Offerings across Verticals





Microfinance Loans

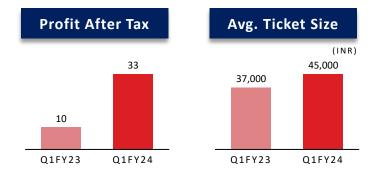







- JLG model with small ticket loans (Avg. Ticket Size INR 45,000) given to women borrowers for income generating activities such as Livestock, Dairy, Agri allied, Kirana Stores
- Operations: Operations in 10 states; 274 MFI branches; 6 lakh active customers
- Operating Model:
 - · High touch monthly collection model
 - Rural concentration: ~88% rural & semi-urban portfolio (vs 70% for MFI industry)
 - Conservative risk framework
 - 100% Cashless disbursement
 - JLG groups formed by customers themselves
 - Loan utilization checks to ensure loan for income generating purpose

Controlled growth targets driven by bottom-up projections



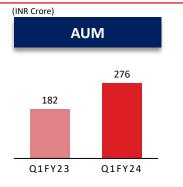
- Disbursement: 100% Cashless
- Credit Check: CRIF / Equifax Score; JLG Model with Training, Home Visit, Lifestyle Appraisal
- Collections: Cash collection at centre meeting

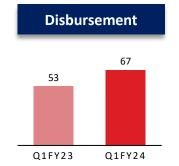


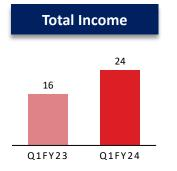
Yield and NIMs are excluding DA income

MSME Loans












- Individual enterprise /working capital loans for small rural businesses in low competition areas
- Currently operates across 5 states Gujarat, MP, Maharashtra, Rajasthan & Telangana with
 69 branches
- Arman MSME operating model -
 - **Dual credit bureau check** for both customer and spouse on CRIF (for MFI loans) and CIBIL (for non -MFI loans)
 - · High-touch monthly cash collection model
 - Cash Flow assessment using tailored appraisal techniques
 - Locally drawn field force with personal knowledge of the market
 - In-house teams for pre-lending field investigations and appraisals with centralized final credit approval
- Highest ROA product at Arman; focus on growing this business over time
- Focus on quality underwriting & rigorous collections to ensure asset quality

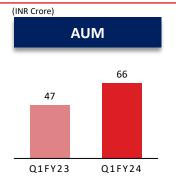
- Disbursement: 100% Cashless
- Credit Checks: CIBIL & CRIF Score; Detailed Cash Flow Assessment;
 Home & Business Field Investigation
- Collections: Doorstep cash collection

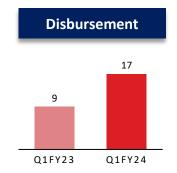


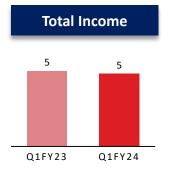
Yield is excluding DA Income

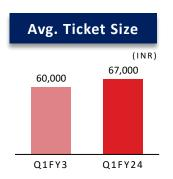
2W and Rural 2W Loans












- Hypothecation (secured) loans given to self-employed /cash-salaried customer in the informal segment in semi-urban/rural areas for a 2W
- Currently operates only in Gujarat; across 50+ dealerships
- **Piloting new Rural 2W product:** Operating in Tier 3-4 & below locations for higher yields; higher ROA business; key growth driver going forward
- Growth levers:
 - Increase in finance penetration
 - · Geographical & new product expansion
- Arman 2W & Rural 2W operating model:
 - Focus on quick turn around time
 - Excellent relationships with dealers and OEMs
 - In-house feet-on-street model for rigorous collections

- Disbursement: 100% Cashless
- Credit Checks: CIBIL & CRIF Score; Home & Business Field Investigation
- Collections: Doorstep cash collection



Yield is excluding DA Income

MSME Process Overview



MSME Process Overview

Sourcing



- In-house sourcing team (No DSAs)
- · Feet-on-Street sales team model
- Door-to-door knocking & cold calling
- BTL activities such as pamphlet distribution, stalls at village level gatherings
- Referrals from existing customers

Underwriting



- Credit bureau check (CRIF & CIBIL)
- Physical FI & PD by in house credit manager at residence & workplace
- Capacity to Pay Use of nontraditional income & expense estimation methodologies
- Willingness to pay reference checks
- Final sanction by centralized credit team

Collections



- Team member that does sales also handles collections
- Door to door collection allows
 Company to maintain relations with customer and ensures high collection efficiency
- Monthly collections high touch, relationship driven model

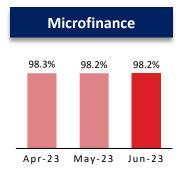
"Trigger sent to independent credit team for FI"

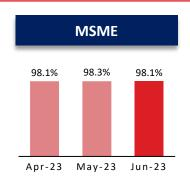
"Door-step cash collection"

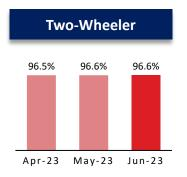
[&]quot;Sales team logs in the case & collects KYC docs"

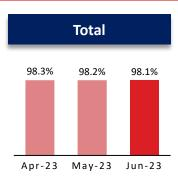
Collection Efficiency











Update on Collections

- Collections in all the segments were healthy and were aligned to its pre covid levels
 - Microfinance and MSME collections was healthy and reached 98%+ in June 2023
 - 2W collections continued to be well-north of 97% in June 2023
- Cumulative Provisions stood at INR 72 Crore as on 30th June 2023 (covering 3.35% of the consolidated AUM, 4.12% on book)
 - Namra Finance: Cumulative Provisions stood at INR 56 Crore as on 30th June 2023 (covering 3.13% of the consolidated AUM, 4.01% on book)
 - Standalone: Cumulative Provisions stood at INR 15 Crore as on 30th June 2023 (covering 4.52% of the consolidated AUM, 4.53% on book)
- The company has adequately provided to withstand any further uncertainties pertaining to the pandemic

Partic	Particulars (INR Crore)		MSME	Two Wheeler	Total
A 22	Collection Due	123.0	20.2	3.6	146.8
Apr-23	Amount Collected	120.9	19.9	3.5	144.3
NA 22	Collection Due	123.8	21.1	3.7	148.6
May-23	Amount Collected	121.5	20.7	3.6	145.8
1 22	Collection Due	127.8	23.5	3.8	155.1
Jun-23	Amount Collected	125.5	23.1	3.7	152.3



Efficient Liability Management

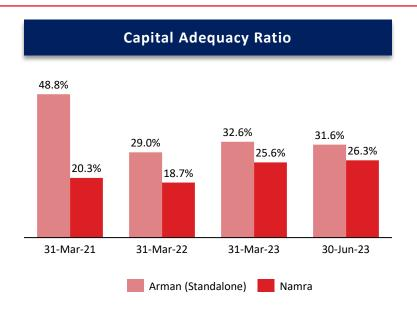


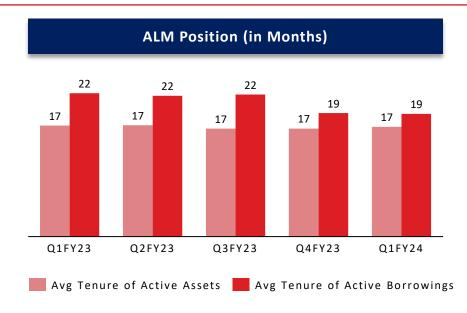




Strong Capitalization with Sufficient Liquidity





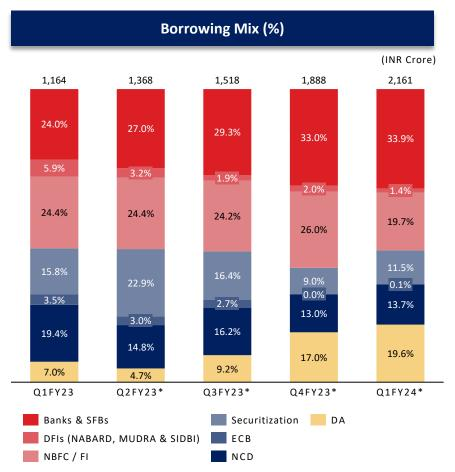


Update on Liquidity

- Healthy Liquidity position with INR 294 Crore in cash/bank balance, liquid investments, and undrawn CC limits
- ALM continues to remain positive, and the company continue to have access to new sources of funds via CCD's and OCRPS
- Additionally, company has INR 42 Crore undrawn sanctions from existing lenders

Lending Profile





Top 5 Lending Partners

Top 5 Lenders	% of Borrowings
Lender 1 – Term Loans, FDOD & DA	20.9%
Lender 2 –Term Loans, PTC & DA	8.3%
Lender 3 – Term Loans, FDOD & DA	7.4%
Lender 4 –Term Loans, PTC & DA	6.2%
Lender 5 – NCD	4.4%

Credit Rating

Credit Rating	CARE	ACUITE
Long Term Bank Facilities	-	ACUITE A-
	CARE BBB+	Stable
Non Convertible Debentures	Stable	Outlook
	Outlook	

In January 2023, Namra Finance Limited is assigned 'MFI-1' (MFI One) grading by CARE Advisory Research & Training Limited.

*Excluding fund raised through CCDs and OCRPS

Lending Partners



Borrowings

Borrowings Non-Bank





































































































































Strong Financial Performance







Q1 FY24 Consolidated Profit & Loss Statement



Particulars (INR Crore)	Q1 FY24	Q1 FY23	Y-o-Y (%)	Q4 FY23	Q-o-Q (%)	FY23
Income from Operations	149.5	78.4		149.3		423.9
Other Income	0.0	0.5		0.0		0.0
Gross Total Income	149.5	78.9	89.5%	149.3	0.1%	423.9
Finance Costs	64.0	28.6		63.3		172.0
Net Total Income (NTI)	85.5	50.3	70.0%	86.0	-0.5%	251.9
Employee Benefits Expenses	15.0	12.7		14.2		54.7
Depreciation and Amortisation	0.3	0.3		0.3		1.2
Other Expenses	7.0	5.5		8.7		26.4
Pre-Provision Operating Profit	63.3	31.8	98.8%	62.8	0.8%	169.7
Total Provisions & Write-offs	13.5	11.8		14.0		44.7
Profit Before Tax	49.8	20.0	148.9%	48.8	2.1%	125.0
Profit After tax	39.9	15.7	154.2%	36.2	10.3%	93.6

Balance Sheet as on June 2023

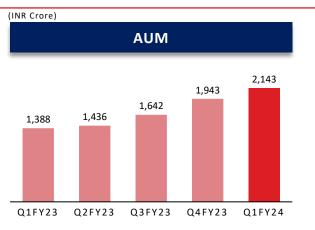


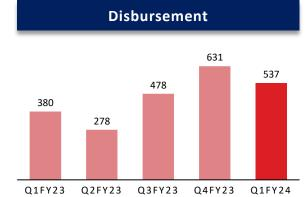
Particulars (INR Crore)	Consolidated		Stand	alone
ASSETS	Jun-23	Mar-23	Jun-23	Mar-23
Financial Assets				
Cash and cash equivalents	77.7	26.2	8.1	1.4
Bank Balance	431.9	404.1	68.9	64.0
Loans & Advances	1,646.1	1,536.7	324.1	297.0
Investments	18.3	19.5	198.0	196.4
Other Financial assets	35.1	28.9	2.9	1.9
Total Financial Assets	2,209.1	2,015.4	602.0	560.7
Non-Financial Assets				
Current tax Assets (Net)	0.0	0.0	1.7	1.8
Deferred tax Assets (Net)	17.7	15.5	4.1	3.7
Property, Plant and Equipment	5.3	5.2	0.8	0.8
Right To Use Asset	0.9	0.9	0.0	0.0
Other non-financial assets	1.9	1.2	1.2	0.5
Total Non-Financial Assets	25.8	22.8	7.8	6.8
Total Assets	2,234.8	2,038.2	609.8	567.5

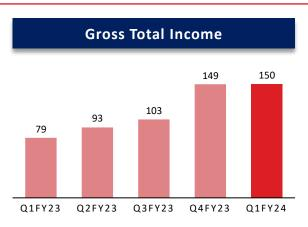
Particulars (INR Crore)	Conso	lidated	Standalone	
LIABILITIES & EQUITY	Jun-23	Mar-23	Jun-23	Mar-23
Equity Share capital	8.5	8.5	8.5	8.5
Reserves & Surplus	397.4	357.0	229.2	220.9
Total Shareholders Funds	405.9	365.5	237.7	229.4
Financial Liabilities				
Other Payables	2.4	1.6	1.0	0.4
Debt Securities	295.8	243.4	148.9	101.8
Total Borrowings	1,382.0	1,336.1	158.8	176.6
Subordinated Liabilities	64.9	25.0	44.9	43.6
Other Financial Liabilities	68.1	56.3	9.7	7.4
Total Financial Liabilities	1,813.3	1,662.0	363.4	329.9
Non-Financial Liabilities	***************************************			
Current tax liabilities (Net)	10.6	4.8	0.0	0.0
Provisions	2.1	2.0	0.7	0.7
Other non-financial liabilities	3.0	3.6	8.0	7.6
Total Non-Financial Liabilities	15.6	10.4	8.7	8.2
Total Liabilities & Equity	2,234.8	2,038.2	609.8	567.5

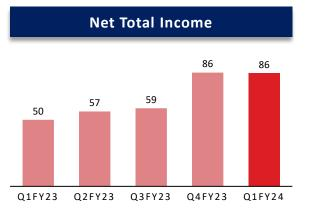
Consolidated Business Performance

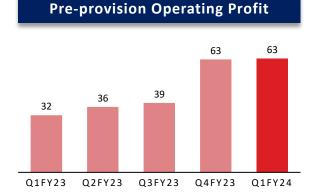


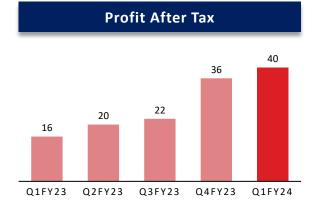






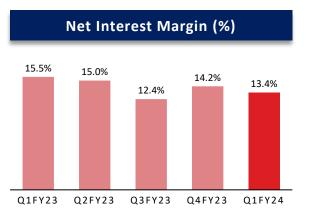


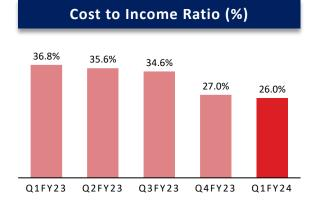


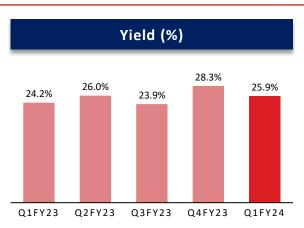


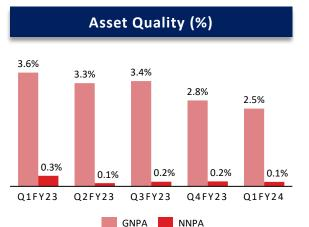
Consolidated Business Performance

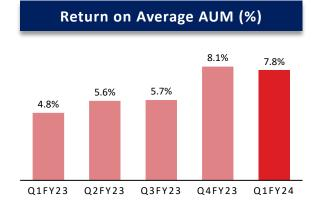


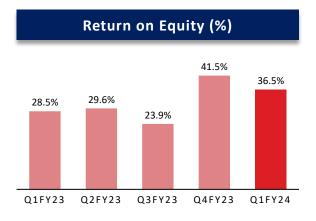






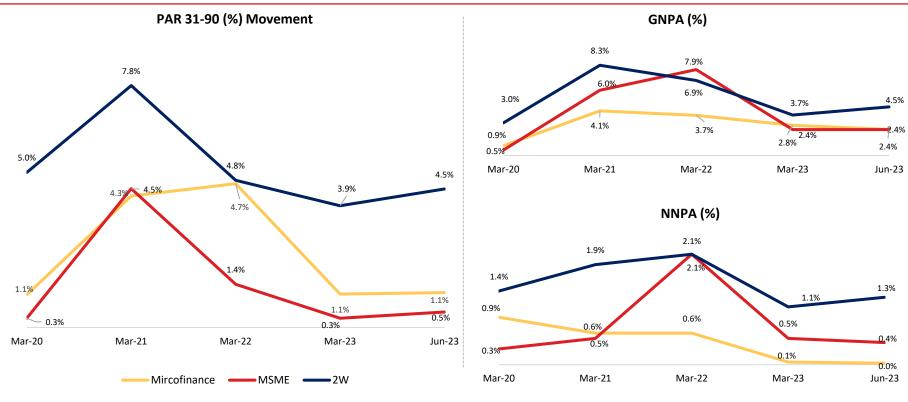






PAR Movement





- The Company continues to maintain superior asset quality and is back to its pre-covid levels
- With improved emphasis on collections and processes, Company has witnessed a significant reduction in PAR 31 90 bucket across all segments

Q1 FY24 – Standalone Profit & Loss Statement (2W & MSME)

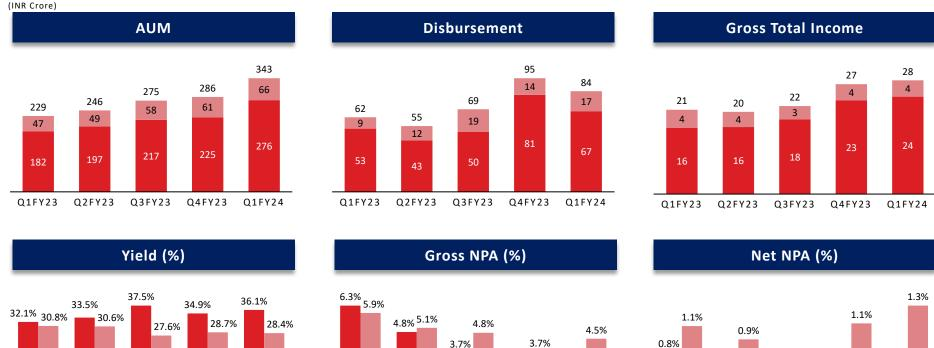


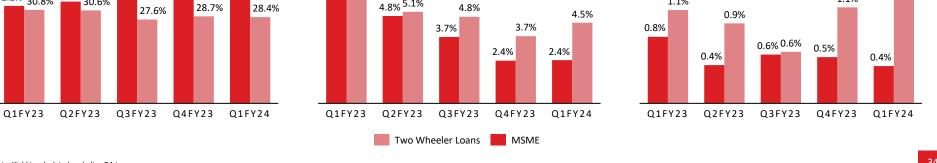
Particulars (INR Crore)	Q1 FY24	Q1 FY23	Y-o-Y (%)	Q4 FY23	Q-o-Q (%)	FY23
Income from Operations	29.4	21.3		27.4		94.4
Other Income	0.9	0.8		-0.2		1.7
Gross Total Income	30.3	22.1	37.0%	27.3	11.3%	96.1
Finance Costs	11.1	5.8		9.2		30.7
Net Total Income (NTI)	19.1	16.3	17.7%	18.0	6.3%	65.4
Employee Benefits Expenses	5.4	4.1		4.7		17.7
Depreciation and Amortisation	0.0	0.0		0.0		0.1
Other Expenses	2.1	1.9		2.2		8.0
Pre-Provision Operating Profit	11.6	10.2	13.4%	11.1	4.8%	39.7
Total Provisions & Write-offs	1.4	1.6		1.4		2.1
Profit Before Tax	10.2	8.7	17.8%	9.7	5.6%	37.6
Profit After tax	8.1	6.7	20.0%	7.1	13.6%	28.4

- Standalone AUM grew by 49.8% YoY to INR 343 Crore as compared to INR 229 Crore
- With an upswing in rural economy and strong credit demand in MSME and 2W segments, the company recorded a disbursement growth of 35.1% YoY for Q1 FY24
 - Disbursements for the quarter stood at INR 84
 Crore of which MSME contributed INR 67 Crore and 2W contributed INR 17 Crore
- During the quarter, the company entered a new state of Telangana with 3 branches
- Similarly, the Opex cost increased with new hiring and opening of new branches taking the total count to 69 branches across 5 states
- As on 30th June 2023, GNPA for the MSME business stood at 2.39% and for 2W business stood at 4.47%
- Total Provisions for the year stood at INR 15 Crore i.e. 4.5% of the AUM
- With lower provisioning and improving asset quality profit after tax has grown 20% YoY to INR 8.1 Crore in Q1 FY24.

Standalone Business Performance







Note: Yield is calculated excluding DA income.

Q1 FY24 – Namra Finance Profit & Loss Statement

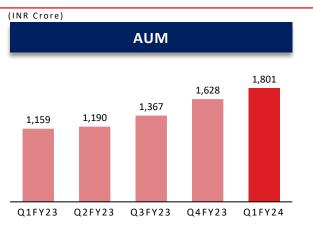


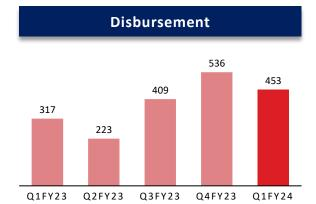
Particulars (INR Crore)	Q1 FY24	Q1 FY23	Y-o-Y (%)	Q4 FY23	Q-o-Q (%)	FY23
Income from Operations	120.3	57.4		122.1		331.5
Other Income	0.0	0.4		0.0		0.0
Gross Total Income	120.3	57.7	108.4%	122.1	-1.5%	331.5
Finance Costs	53.0	23.0		54.3		143.3
Net Total Income (NTI)	67.3	34.7	93.8%	67.8	-0.8%	188.2
Employee Benefits Expenses	9.5	8.6		9.5		37.0
Depreciation and Amortisation	0.3	0.2		0.3		1.0
Other Expenses	4.9	3.6		5.9		18.4
Pre-Provision Operating Profit	52.6	22.2	136.3%	52.1	0.9%	131.7
Total Provisions & Write-offs	12.1	10.2		12.6		42.6
Profit Before Tax	40.5	12.0	237.4%	39.5	2.5%	89.1
Profit After tax	32.8	9.6	239.7%	29.5	11.0%	67.2

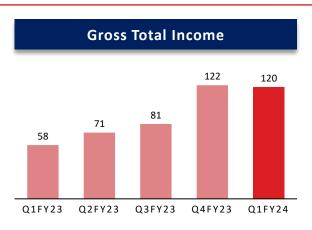
- Our technological advancements, along with the rising demand in rural India, have resulted an AUM growth of 55.4% YoY and 10.6% QoQ to Rs.1,801 Crore.
- During the quarter company added, 51,100 new customers and the active MFI customer base stands at 6 Lakhs.
- The shift from group lending to individual lending has generated momentum, contributing to the company's successful disbursement of Rs. 453 Crore in the quarter.
 - The IBL product currently contributes 2% of the total AUM
- In Q1FY24, Gross Total Income grew by 108.4% and Net Total Income grew by 93.8%
- Profit After Tax reported a strong growth of 239.7% to INR 33 Crore in Q1FY24; this was led by a strong AUM growth, better yields and improving asset quality.
- Company followed a stringent provisioning and writeoff policy in Q1FY24
 - Total provisions stood at INR 56 Crore; write-offs during the quarter stood at INR 9.5 Crore
- In January 2023, Namra Finance, was assigned the highest ever grading of MFI-1 (MFI One) by CARE Ratings.

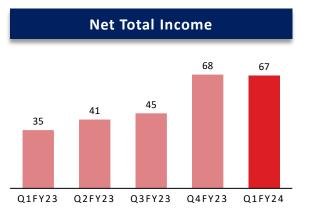
Microfinance Business Performance – Namra Finance (1/2)

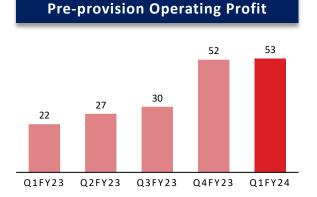


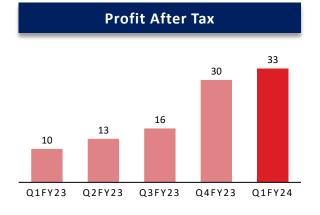






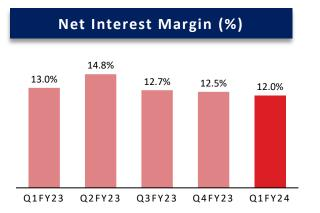


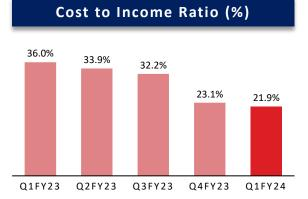


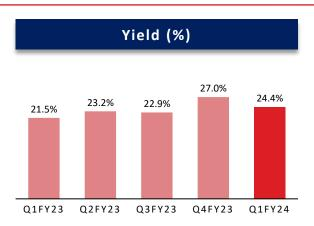


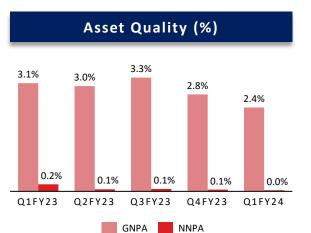
Microfinance Business Performance – Namra Finance (2/2)

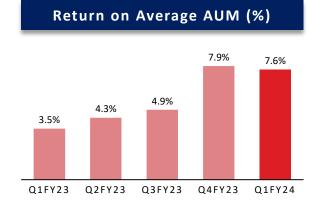


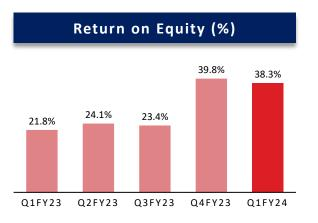








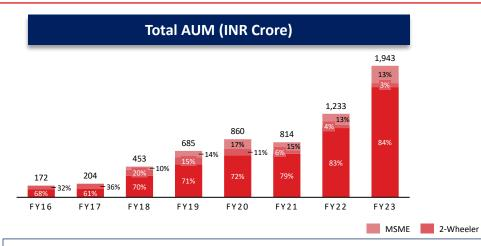


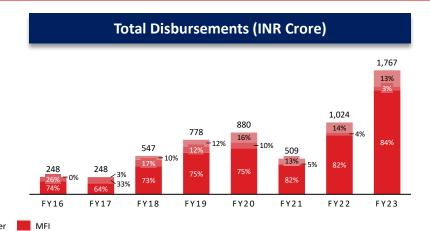


NIMs and Yield are calculated excluding DA income

Strong Growth in AUM and Disbursements





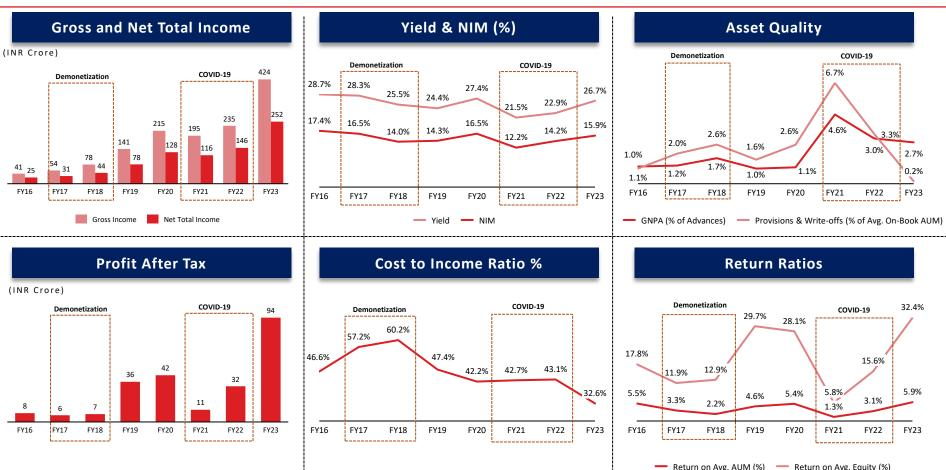


- Diversified portfolio of 1,943 Crore in FY23 split between
 - Microfinance: INR 1,587 Crore (81.7%),
 - MSME Loans: INR 255 Crore (13.1%),
 - 2-Wheeler Loans: INR 61 Crore (3.1%),
 - Individual Business Loans: INR 40 Crore (2.1%)
- Strategically forayed into MSME Loans in 2017. Successfully scaled up the business to INR 255 Crore (13.1% of Total AUM) in the last 6 years
- Further, we recently launched a new products "Rural 2-wheeler loans" and "individual business loan" (currently in pilot stage) to effectively meet the under-served market.
 - Higher ROA business offering immense growth potential
- Plans to expand SME Portfolio in way that share of SME book increases to 35% and share of MFI Book reduces to ~60% over time.

- Small ticket, granular loans Ticket size INR 30,000 3,00,000
- Self-employed / cash cash-income informal segment customers
- High -yield rural focused products 20%+ yields
- Stringent underwriting
- Rigorous collections practices in-house, feet feet-onstreet model
- Aim to deliver 5-6% post-tax ROA

While Maintaining Cost Efficiency & Asset Quality





Annexure



- Gross Interest Income = Interest Income + processing fees / other charges
- Net Interest Margins = Net Interest Income / Average AUM (On + Off-Book)
- Yields = Gross Interest Income / Avg. AUM (On + Off Off-Book)
- Cost-to -Income Ratio = Opex (excl. provisions) / Net Total Income
- GNPA % = GNPA / AUM (On + Off Off-Book)
- NNPA % = NNPA / AUM (On + Off Off-Book)
- Return on Average AUM = Profit After Tax / Avg. AUM
- Return on Equity = Profit After Tax / Avg. Equity



Thank You

Contact Information

Company:



Arman Financial Services Limited CIN: L55910GJ1992PLC018623

Mr. Vivek Modi

Email: vivek@armanindia.com www.armanindia.com

Chief Financial Officer (CFO)

Investor Relations Advisors:

 $SGA^{\underline{\tt Strategic\ Growth\ Advisors}}$

Strategic Growth Advisors Pvt. Ltd.

CIN: U74140MH2010PTC204285

Ms. Krunali Shah / Mr. Abhishek Shah krunali.shah@sgapl.net / abhishek.shah@sgapl.net +91 9820987564 /+91 9930651660