

Corporate Office: Infocity, A-24, Sector 34 Gurugram 122 001, Haryana, India Tel: +91 (124) 4916500 www.niitmts.com Email: info@niitmts.com

January 31, 2024

The Manager BSE Limited

Corporate Relationship Department, 1<sup>st</sup> Floor, New Trading Ring, Rotunda Building, Phiroze Jeejeebhoy Towers, Dalal Street, Mumbai - 400 001 The Manager
National Stock Exchange of India Limited
Listing Department,
Exchange Plaza,
5<sup>th</sup> Floor, Plot No. C/1, G Block
Bandra Kurla Complex,
Bandra (E),Mumbai - 400 051

Subject: Presentation made to the Analysts and / or Institutional Investors

Scrip Code: BSE - 543952; NSE - NIITMTS

Dear Sir,

Pursuant to the requirement of Regulation 30 read with Part A of Schedule III of the SEBI (Listing Obligations and Disclosure Requirements) Regulations, 2015, please find enclosed herewith the presentation to be made to the Analysts and/or Institutional Investors on the Unaudited Financial Results of the Company for the quarter ended December 31, 2023.

The same shall be available on our website i.e. www.niitmts.com.

This is for your information and records.

Thanking you,

Yours sincerely, For NIIT Learning Systems Limited

Deepak Bansal Company Secretary & Compliance Officer

Encls: a/a



# Financial Results Q3 FY24

January 31, 2024



#### **Environment**

World Bank expects global to slowdown to 2.4 percent in 2024–the third consecutive year of deceleration–reflecting the lagged and ongoing effects of tight monetary policies to rein in decades-high inflation, restrictive credit conditions, and anemic global trade and investment

Despite expectations of rate cuts in 2024, balance of risks to global growth remains tilted to the downside, including an escalation of the recent conflict in the Middle East and associated commodity market disruptions, financial stress amid elevated debt and high borrowing costs, persistent inflation.

Outsourcing seeing an increase across segments with increased deal flow. However, cost prioritization and cuts in discretionary spending due to uncertainty continue to impact near term volumes

Use of AI expected to create opportunities to drive greater efficiency and effectiveness in training

### Q3 FY24: In Perspective

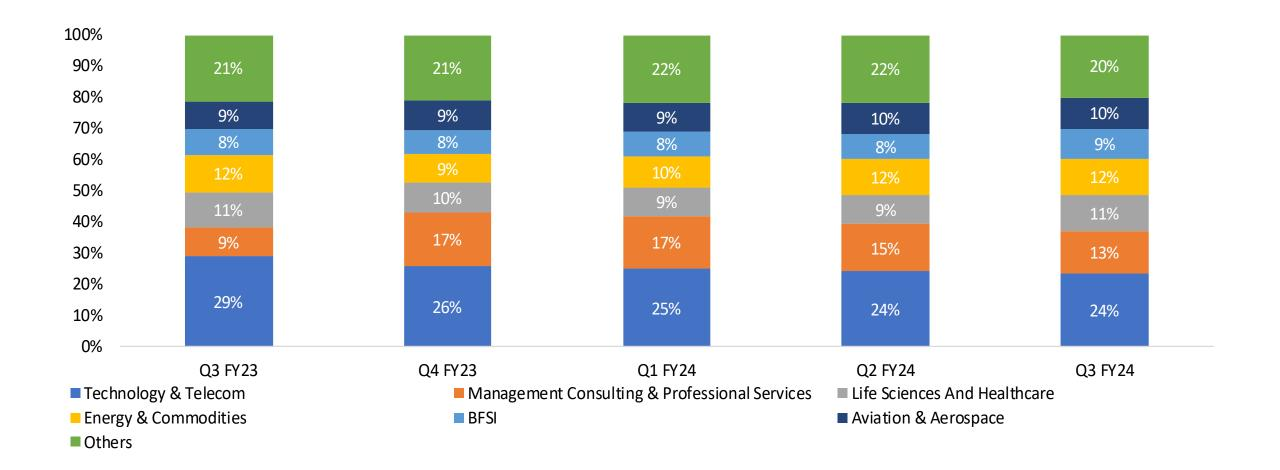
- Revenue at INR 3,913 Mn; up 8% YoY and up 2% QoQ; CC Revenue growth at 5% YoY and up 3% QoQ
- OM at 24%, flat YoY and up 6 bps QoQ
- PAT at INR 568 Mn; EPS of 4.2; both up 21% QoQ and up 23% YoY
- Free Cash Flow at INR 1,099 Mn for Q3
- Net Cash at INR 5,599 Mn; up INR 790 Mn QoQ after payout of payout INR 336 million towards dividend during Q3.
- Added 2 new MTS customers during Q3; 4 renewals and 1 expansion signed during the quarter
- Number of MTS customers at 86; Revenue Visibility at \$ 348 Mn (vs \$ 350 Mn last qtr and \$ 321 Mn last year)

### **Key Financials**

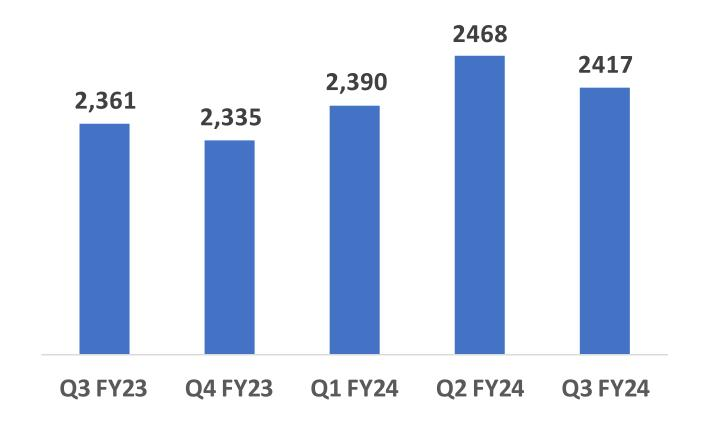
INR Mn	Q3 FY24	Q2 FY24	QoQ	Q3 FY23	YoY
Net Revenue	3,913	3,819	2%	3,633	8%
Operating expenses	2,979	2,910	2%	2,766	8%
EBITDA	934	910	3%	867	8%
EBITDA%	24%	24%	6 bps	24%	0 bps
Depreciation & Amortisation	143	170	-16%	118	21%
Net Other Income/ (Expense)	(16)	(66)	76%	(184)	91%
Operational PBT	776	674	15%	566	37%
Tax	208	205	2%	105	98%
PAT	568	469	21%	460	23%
EPS (INR)	4.2	3.5	21%	3.4	23%

- Depreciation & Amortization includes INR 32 Mn on account of amortization of Intangibles related to acquisition.
- Net Other Income/ (Expenses) includes Treasury Income of INR 65 Mn, Acquisition related expenses/charges of Rs 48 million (including interest on loans of Rs. 19 million); Demerger related Non-Operating / Transitory expenditure of Rs 11 million and Other Misc. Expenses of Rs 22 million

#### **Revenue Mix: By Sector**



## **People**



Headcount down 51 QoQ and up 56 YoY

No of Nationalities

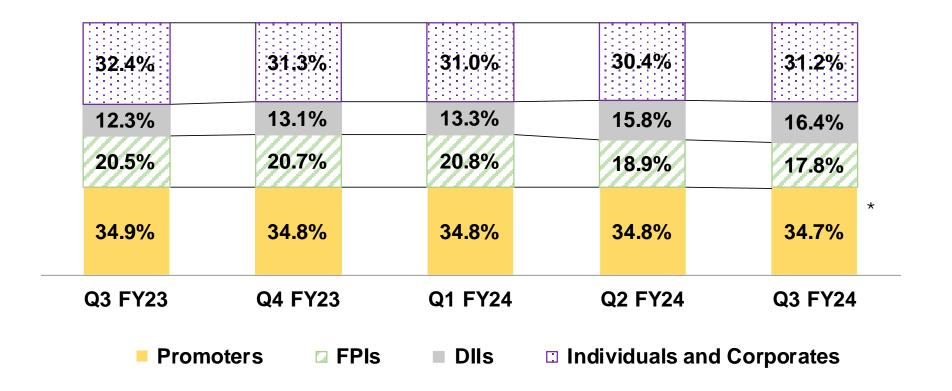
39

Women Employees

44%

\* excludes project retainers

#### **Share Holding Pattern**





<sup>\*</sup> Includes impact dilution of shareholding percentage due to of exercise of ESOPs

