



Dated: 10<sup>th</sup> November, 2022

Place: Hyderabad

BSE Limited Phiroze Jeejeebhoy Towers Dalal Street, Fort, Mumbai-400 001 The National Stock Exchange of India Limited Bandra Kurla Complex Bandra East Mumbai - 400 051

Dear Sir/Madam,

Sub: Investor Presentation - reg.

Ref: SEBI (Listing Obligations and Disclosure Requirements) Regulations, 2015

BSE Scrip code: 513228 / NSE Symbol: PENIND

With reference to the subject cited above, we hereby submit you the Investor Presentation for 2QFY23. The aforesaid information is also being hosted on the website of the Company viz., www.pennarindia.com.

Kindly take the same in your records.

Thanking you

Yours faithfully,

#### for Pennar Industries Limited

Mirza

Digitally signed by Mirza Mohammed Ali

Mohammed/

Baig

Ali Baig

Date: 2022.11.10 09:36:31 +05'30'

Mirza Mohammed Ali Baig

**Company Secretary & Compliance Officer** 

**ACS 29058** 

#### PENNAR INDUSTRIES LIMITED



#### PENNAR INDUSTRIES LIMITED

**Q2 FY23 INVESTOR PRESENTATION** 



#### Disclaimer

This presentation and the accompanying slides (the "Presentation") have been prepared by Pennar Industries Limited ("Pennar" or the "Company") solely for information purposes and do not constitute an offer to sell or, recommendation or solicitation of an offer to subscribe for or purchase any securities and nothing contained herein shall form the basis of any contract or commitment whatsoever.

The information contained in this Presentation should be considered in the context of the circumstances prevailing at the time and has not been, and will not be, updated to reflect material developments which may occur after the date of the Presentation. The information set out herein may be subject to updating, completion, revision, verification and amendment and such information may change materially. This presentation is based on the economic, regulatory, market and other conditions as in effect on the date hereof. It should be understood that subsequent developments may affect the information contained in this presentation, which neither the Company nor its affiliates, advisors or representatives are under an obligation to update, revise or affirm.

You acknowledge and agree that the Company and/or its affiliated companies and/or their respective employees and/or agents have no responsibility or liability (express or implied) whatsoever and howsoever arising (including, without limitation for any claim, proceedings, action, suits, losses, expenses, damages or costs) which may be brought against or suffered by any person as a result of acting in reliance upon the whole or any part of the contents of this Presentation and neither the Company, its affiliated companies nor their respective employees or agents accepts any liability for any error, omission or misstatement, negligent or otherwise, in this Presentation and any liability in respect of the Presentation or any inaccuracy therein or omission therefrom which might otherwise arise is hereby expressly disclaimed.

Certain statements contained in this Presentation may be statements of the Company's beliefs, plans and expectations about the future and other forward looking statements that are based on management's current expectations or beliefs as well as a number of assumptions about the Company's operations and factors beyond the Company's control or third party sources and involve known and unknown risks and uncertainties that could cause actual results to differ materially from those contemplated by the relevant forward looking statements. Forward looking statements contained in this Presentation regarding past trends or activities should not be taken as a representation that such trends or activities will continue in the future. There is no obligation to update or revise any forward looking statements, whether as a result of new information, future events or otherwise. You should not place undue reliance on forward looking statements, which speak only as of the date of this Presentation.

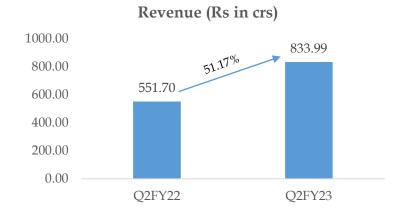


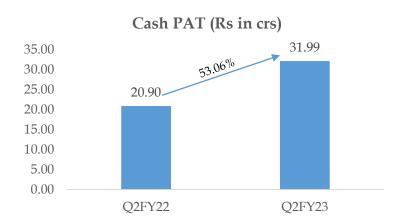
### Discussion Summary

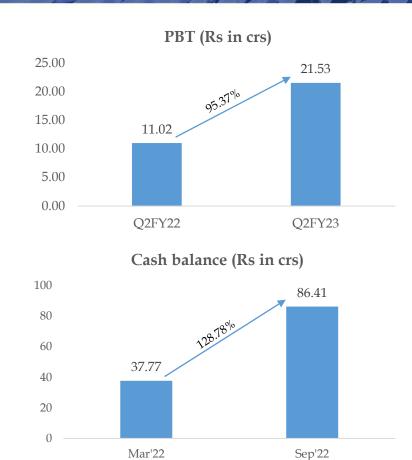
- Key metrics
- Results Update
- Diversified Engineering Company With End-To-End Capabilities
- Q2FY23 Business Highlights segment wise
- Financial Highlights
- Robust Manufacturing Facilities & Strong Sales Network
- Shareholding Structure



### **Key Metrics**









# Results Update

Particulars (Rs. in Crs)

Revenue From Operations (Net of

Taxes)	000.77	331.70	31.17 /0	1,555.57	1,040.01	47.5070
Other Income	15.62	3.03	415.51%	26.64	5.56	379.14%
Total Income	849.61	554.73	53.16%	1,560.61	1,045.57	49.26%
COGS	532.59	349.43	52.42%	978.64	651.24	50.27%
<b>Gross Profit</b>	317.02	205.30	<b>54.42</b> %	581.97	394.33	<b>47.</b> 58%
Employee Expenses	88.62	54.16	63.63%	158.19	94.56	67.29%
Other Expenses	166.59	107.65	54.75%	305.92	216.20	41.50%

**Q2 FY22** 

551.70

43.49

YoY%

51.17%

42.12%

H1 FY23

1.533.97

117.86

H1 FY22

1.040.01

83.57

**Q2 FY23** 

833.99

61.81

Depreciation 15.61 12.76 22.34% 31.41 25.52 23.08% Finance Cost 24.67 19.71 25.16% 46.18 38.00 21.53% **PBT** 21.53 11.02 95.37% 40.27 20.05 100.85% Tax expense 5.15 2.88 78.82% 9.81 5.57 76.12% **PAT** 16.38 110.36% 8.14 101.23% 30.46 14.48 **PAT Margin** % 1.96% **1.48**% 49 bps 1.99% 1.39%

YoY%

47.50%

41.03%

**EBITDA** 

### Diversified Engineering Company With End-To-End Capabilities

Wide Spectrum of Engineered Products & Customised Turnkey Engineering Solutions Across Diverse Industries

#### **Engineering Products**

- Wide range of customised engineering products catering to diverse sectors
- Strong designing & manufacturing capabilities

#### **Engineering Projects**

- Leading player in Pre-Engineered Buildings, Solar EPC, Designing & Engineering Services with presence in USA
- Water Treatment Solutions & Chemicals, Boilers and Fuel Additives

#### **Engineering Services**

Emerging Leader in Structural Engineering Services, BIM (Building Information Modelling), Plant-Product Engineering Services, Industrial Automation, Digital Consultancy (IoT) & Value Added Solutions



### Diversified Engineering Company With End-To-End Capabilities

#### Wide Spectrum of Engineered Products & Customised Turnkey Engineering Solutions Across Diverse Industries

Strong Pedigree & Engineering Excellence

37+ Years of experience 1,500+ Engineered Products 1,000+ Customers Across Industries

7 Manufacturing Plants 3,500+ Employee Base

Eng

**Engineered Products\*** 

**Engineering Solutions\*\*** 

Extensive Product & Service Offerings

- Wide range of customised engineering products catering to diverse sectors
- Strong designing & manufacturing capabilities
- Leading player in Pre-Engineered Buildings, Solar EPC, Designing & Engineering Services with presence in USA
- Water Treatment Solutions (EPC + O&M),
- Water Treatment Chemicals & Fuel Additives

Exposure to High Growth Sectors

Automobiles

Construction & Infrastructure

Pre-Engineered

White Goods

Railways

Solar (MMS & PV)

Subsidiaries

Ascent Buildings
Pennar Global Metals

**Enertech Pennar Defense and Engineering Systems Private Ltd** 

Pennar GMBH

Pennar Global Inc

Prominent
Clientele From
Diverse Sectors















LARSEN & TOUBRO





### **Products Q2-FY23 Highlights**

- Industrial Components
- > Hydraulics
- > Solar Panels
- Aerospace Machined Components
- Automotive/ Manufacturing Engineering
- Steel Products and Profiles
- Railway Sub Assemblies
- Precision Tubes

- ✓ The revenue for the quarter under the products has increased from Rs. 310.4 crs to Rs. 441.5 crs up by 42.2%
- ✓ The company has started commercial production of Body in white manufacturing plant in Chennai in last quarter and revenue has scaled up in the current quarter.
- ✓ Pennar Gmbh has entered into a share purchase agreement with Cadnum SARL for a consideration of 1,80,000 Euros.



### **Projects Q2-FY23 Highlights**

- Pre Engineered Buildings
- Water Treatment

Solar Structures

- ✓ The revenue for the quarter under projects has increased from Rs. 231.6 Crs to Rs. 368.6 Crs up by 59.2%
- ✓ Step down subsidiary Ascent Building, USA has increased order book. Revenue and profit is increasing.
- ✓ The order book of PEB has increased to 540 Cr in India.



### **Engineering Services Q2-FY23 Highlights**

- ➤ Structural Engineering Services
- ➤ BIM( Building Information Modelling)
- ➤ Plant-Product Engineering Services
- ► Industrial Automation
- ➤ Digital Consultancy(IOT) & Value added Solutions

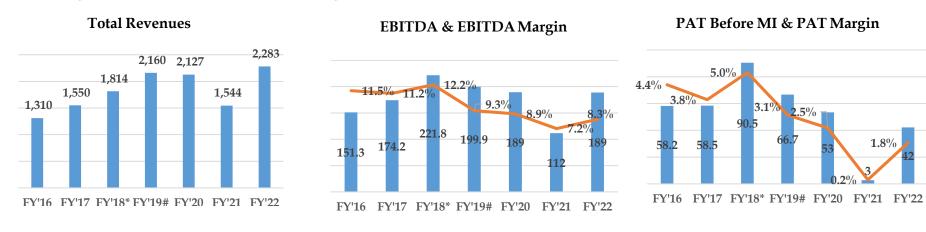
- ✓ The revenue for quarter under services has increased from Rs. 9.7 Crs to Rs. 13.9 Crs up by 43.2%
- ✓ Company is looking for acquisition option to increase the revenue.
- ✓ Major growth drivers are from new customers in Europe.



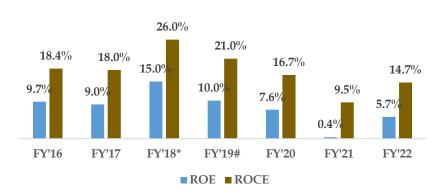
### Financial Highlights

In Rs Cr

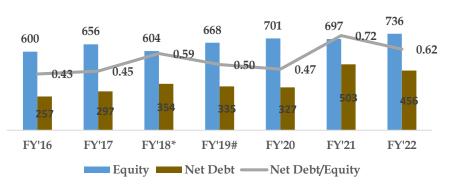
FY15-16 Figures are as per the I-GAAP, FY17-22 Figures are as per IND-AS



#### **Return Ratios**

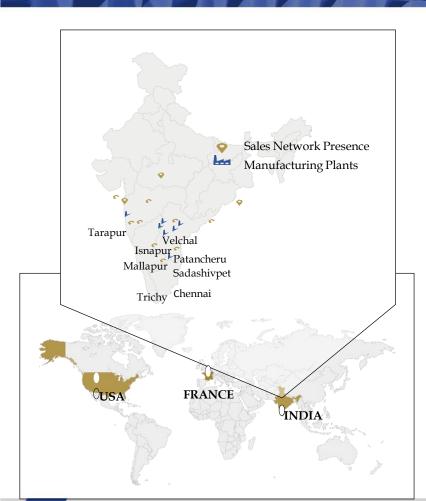


#### Leverage Analysis





# Robust Manufacturing Facilities & Strong Sales Network

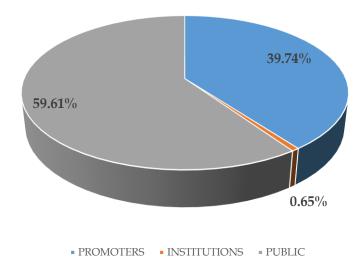


Major Location	Products			
Patancheru, Telangana	Press Components, Profiles, ESP / Building Products, Solar, Railway Components, CRSS, Fabrication			
<b>Chennai</b> , Tamil Nadu	Coaches, Auto Profiles, Components / Hydraulics, Building Products, Body in white			
Isnapur, Telangana	CRSS, ERW / CDW Tubes, Profiles, Solar			
<b>Velchal</b> , Telangana	Strip Galvanizing, Hot Dip Galvanizing, Pre engineered building systems			
<b>Tarapur,</b> Maharashtra	Solar, Building Products, Auto Profiles, ESP			
Sadashivpet,	Pre-Engineered Building Systems, Steel structures and			
Telangana	Photo voltaic Module			
<b>Trichy,</b> Tamil Nadu	Boilers			
<b>Mallapur</b> , Hyderabad	Fuel Additives, Water Treatment Chemicals & Solutions			
Tennessee, USA	Metal Buildings			
Chicago, USA	Tubes			
France	Auto & Aerospace			



## Shareholding Structure

Shareholding pattern as on 30-09-2022



Source: BSE



