

November 1, 2021

To, Listing/ Compliance Department **BSE LTD.** Phiroze Jeejeebhoy Towers, Dalal Street, Mumbai – 400 001.

BSE CODE -524208

Dear Sir/Madam,

To, Listing/Compliance Department National Stock Exchange of India Limited "Exchange Plaza", Plot No. C/1, G Block Bandra - Kurla Complex,

Bandra (E), Mumbai – 400 051. NSE CODE:AARTIIND

Ref: Regulation 30(6) of the SEBI (LODR) Regulations, 2015

Please find enclosed herewith the Q2 FY22 Results Presentation of the Company for your records.

Kindly take the same on record.

Thanking You,

Yours faithfully, FOR AARTI INDUSTRIES LIMITED

RAJ SARRAF **COMPANY SECRETARY** ICSI M. NO. A15526 Encl. As above.



AARTI INDUSTRIES LIMITED

Q2 FY22 Results Presentation

1st November 2021



Disclaimer



AARTI INDUSTRIES LIMITED may, from time to time, make written and oral forward looking statements, in addition to statements contained in the company's filings with BSE Limited [BSE] and National Stock Exchange of India Limited [NSE], and our reports to shareholders. The company does not undertake to update any forward-looking statements that may be made from time to time by or on behalf of the AARTI INDUSTRIES LIMITED.

All information contained in this presentation has been prepared solely by AARTI INDUSTRIES LIMITED. AARTI INDUSTRIES LIMITED does not accept any liability whatsoever for any loss, howsoever, arising from any use or reliance on this presentation or its contents or otherwise arising in connection therewith.

Agenda



01 Company Overview

02 Q2 FY21-22 Financial Results

03 Growth Opportunity & Strategy

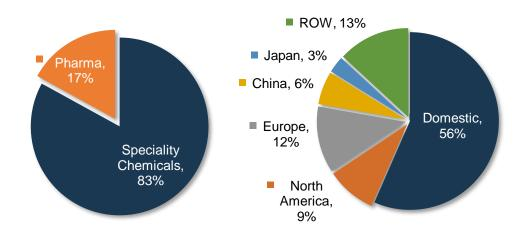
About AIL




Overview

- A leading Speciality Chemicals company in Benzene based derivatives with integrated operations and high level of cost optimization.
- Pharma operations spanning APIs, intermediates and Xanthene derivatives
- Established by first generation technocrats in 1984
- Strong R&D capabilities 4 R&D facilities; dedicated pool of about 400+ engineers & scientists; IPRs for developing customized products.
- Plants located in western India with proximity to ports: 15 for Speciality chemicals; 5 for Pharma (2 USFDA and 3 WHO/GMP)

Revenue split - Segmental and Geographical - FY21



Key Metrics





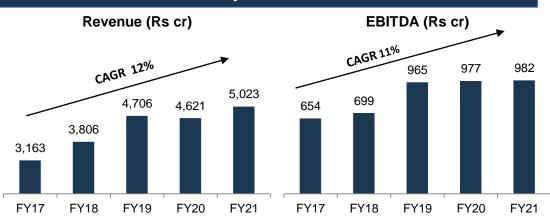








Key Financials



Q2 FY22 Highlights



Major Highlights

- Topline increase due to increase in RM prices, Fuel and Logistics Costs. Absolute growth in EBITDA reflects the ability to pass-on the price increase to the customer.
- Recorded the highest ever Topline and Bottomline.
- Efforts taken to pass on a substantial part of Fuel and Logistics costs to the customer.
- QIP of Rs 1,200 crore raised in June 2021, assisted in reduction of debt and corresponding borrowing costs.
- Key projects such as Project of Long Term Contracts, Pharma Expansion nearing the final stages and expected to commercialised in H2 FY22.
- Discontinuation of MEIS and non inclusion of Chemical & Pharma products under RotDep Scheme impacts the sector negatively
- Macro factors indicate positive traction to continue in near to mid term.

Chairman's Message



Commenting on the performance for Q2 FY22, Mr. Rajendra Gogri – Chairman & MD at Aarti Industries Limited said:



"Maintaining our growth trajectory, we have once again recorded the highest ever revenue and profitability in our operating history. We evaluate EBITDA as the key monitorable for the business and on this parameter we have delivered 22% growth on YoY basis.

Based on the milestones achieved in the first half of FY22, we remain well-positioned to meet our growth guidance. We are further encouraged by our recent achievements that come in the backdrop of a highly volatile operating environment during this entire period – marked by significant shifts in raw material prices, coal availability, supply chain disruptions, competitive pressures as well as constantly changing dynamics in our end-user markets.

We are seeing improving demand shifts across key customer segments both in international markets and within the expanding Indian chemicals ecosystem. We believe the current visibility – for India as an increasingly significant global chemicals supply destination and for players such as Aarti that are recognized as partners of choice by leading innovator companies – is likely to remain robust over the long term.

On the operational front, we are witnessing progressively higher utilization of recently commissioned facilities and we remain in line for the launch of our second and third long-term customer contracts, NCB expansion and pharma capacity enhancement for both APIs and intermediates. These enhancements provide us the confidence of meeting our growth guidance for FY24. We are also aggressively pursuing the previously shared business plan and revenue targets for the rest of the current decade, supported by a well-capitalized balance sheet."

Agenda



01 Company Overview

02 Q2 FY21-22 Financial Results

03 Growth Opportunity & Strategy

Q2 FY22 P&L - Consolidated

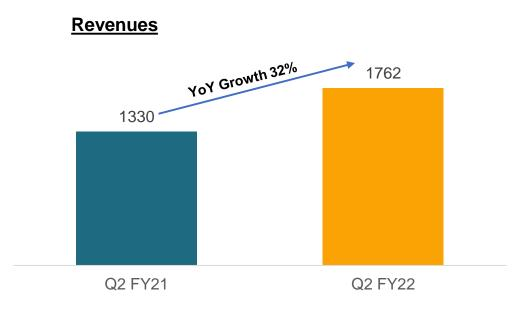


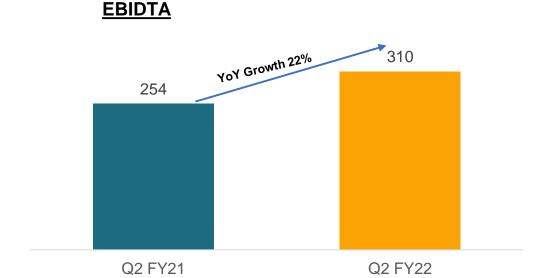
Particulars (Rs. Crore)	Q2 FY22	Q2 FY21	Y-o-Y (%)	Q1 FY22	Q-o-Q (%)	H1 FY22	H1 FY21	Y-o-Y (%)
Gross Income from Operations	1,762	1,330	32.4%	1,503	17.2%	3,265	2,366	38.0%
Exports	751	603	24.5%	634	18.5%	1,384	1,091	26.8%
% of Total Income	42.6%	45.3%		42.2%		42.4%	46.1%	
EBITDA	310	254	21.8%	314	-1.3%	624	436	42.9%
EBITDA Margin (%)	17.6%	19.1%		20.9%		19.1%	18.4%	
EBIT	239	199	19.8%	245	-2.7%	484	329	47.0%
EBIT Margin (%)	13.5%	15.0%		16.3%		14.8%	13.9%	
PAT	176	140	25.6%	165	6.8%	341	222	53.5%
PAT Margin (%)	10.0%	10.5%		11.0%		10.4%	9.4%	
EPS (Rs.)	4.86	8.05		4.55		9.41	12.75	

- Sustained revenue growth driven by volume expansion and 74% contribution from value-added products
- Gross margins returned to normalized levels
- Domestic demand for discretionary products has returned to pre-covid levels, while for exports markets the same are recovering gradually
- Pharma segment revenues at record levels
- Finance charges lower based on lower cost of funds.
- Capex in Q2FY22: Rs 317 crore; 6M aggregate capex of Rs. 620 crore – in line with guidance of Rs. 1,200-1,500 crs for FY22.

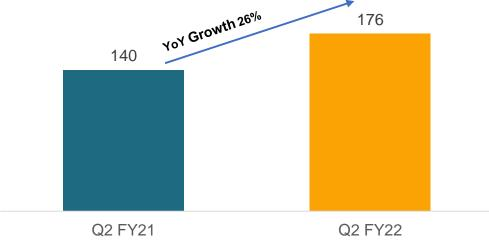
Q2 FY22 Highlights (Consolidated)







<u>PAT</u>



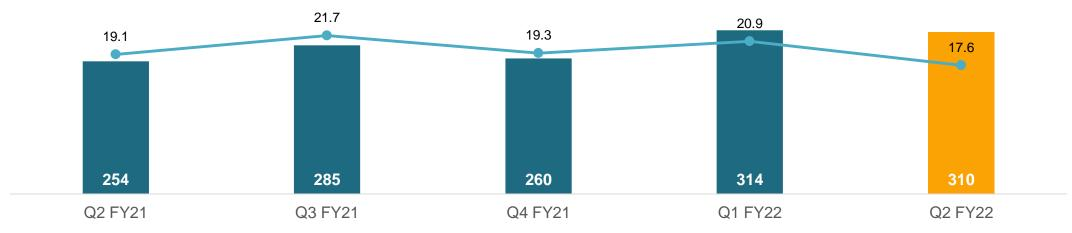
Key Highlights:

- Re-iterated guidance of over 25% growth for FY22.
- Strong momentum in H1, driven by rising demand across various products.
- Higher contribution from domestic demand as the local manufacturing ecosystem continues to progress.

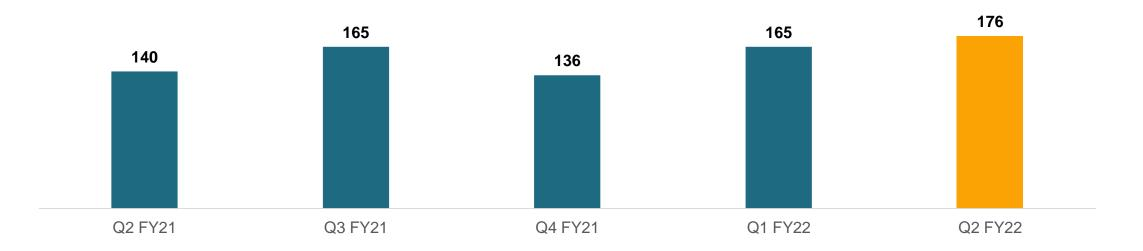
Quarterly EBITDA & PAT (Consolidated)



EBITDA & EBITDA %



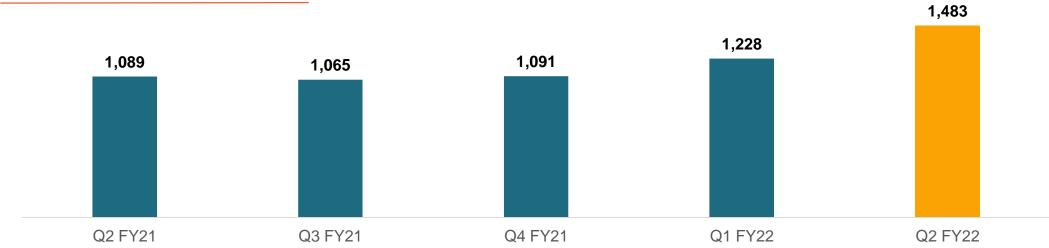




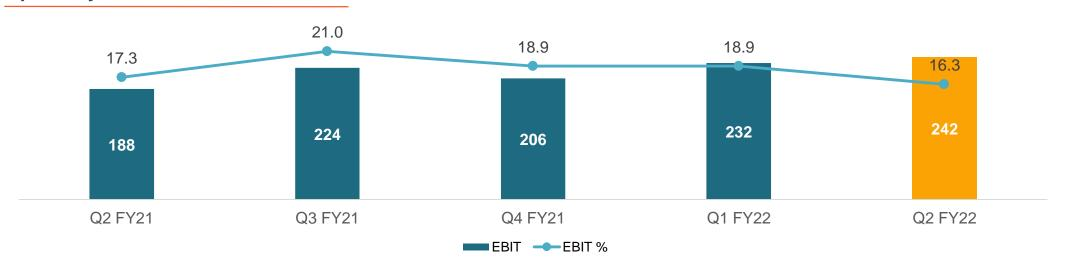
Speciality Chemical - Revenue & EBIT





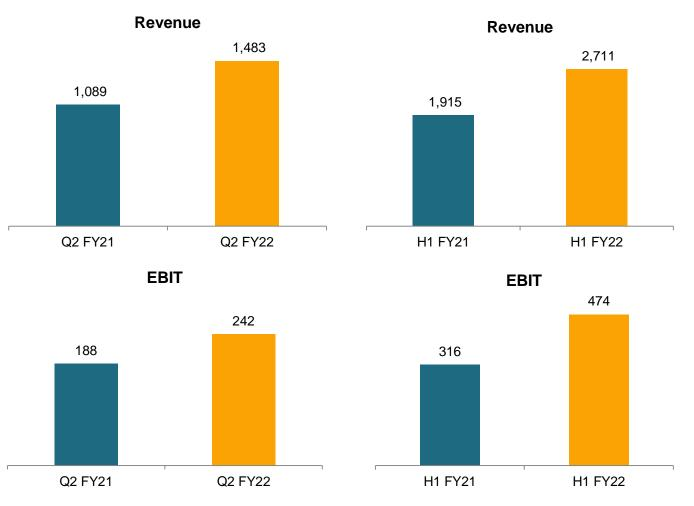


Speciality Chemicals EBIT & EBIT %



Q2 FY22 Speciality Chemical - Consolidated



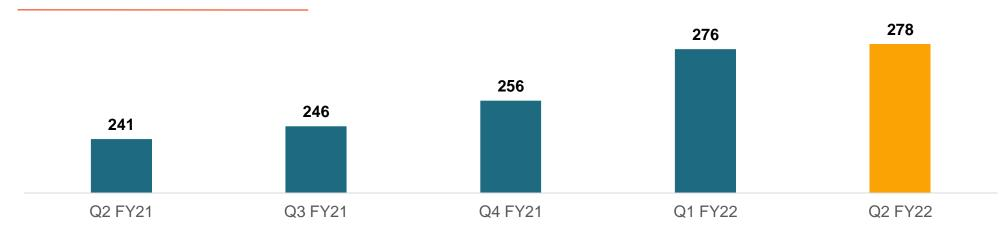


- Revenue growth backed by 90% utilization across operationalized facilities
- Return of demand from established markets driving improved margins
- 74% is the share of revenue from valueadded products during the quarter.
- Volume growth of about 7% YoY
- Includes income recognition of about USD 7 million in respect of the first long-term contract

Pharma - Revenue & EBIT



Pharma - Revenue



Pharma EBIT & EBIT %



Q2 FY22 Pharma - Consolidated



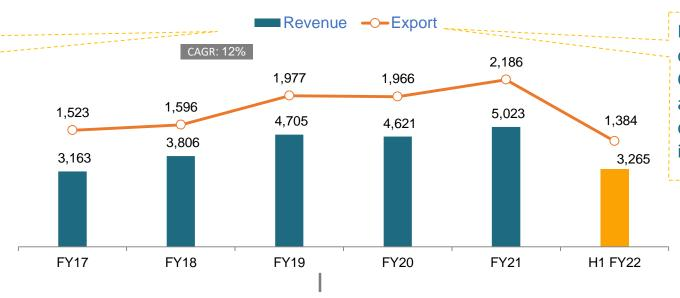


- Higher costs, passed on to the customer resulting into increased topline.
- Lower sales towards the end of the quarter resulting into higher inventory and reduced conversion into profits
- Trial runs at the new expanded block at Intermediate facility impacted the EBIT.
- Revenue growth is expected to sustain as additional capacities for API's and intermediates are operationalized

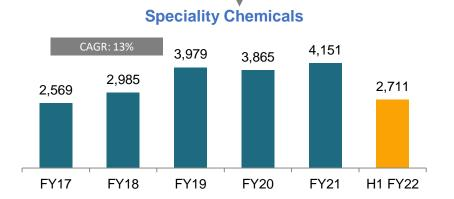
Revenue Performance - Consolidated

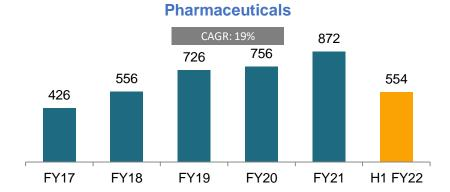


Operating revenues have grown on the back of strong volume growth in key business segments and better product mix. Top line is also a function of variations in raw material prices linked to crude oil.



Deep engagement with global customers in Speciality Chemicals and Pharma. In addition, some part of domestic revenues are indirect exports.





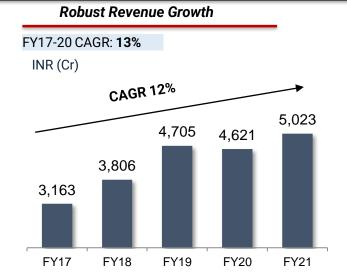
EBIT Performance - Consolidated

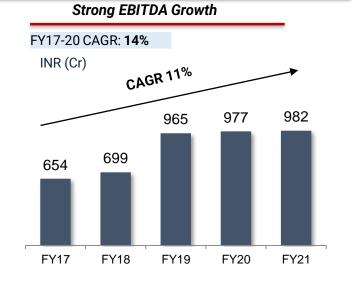


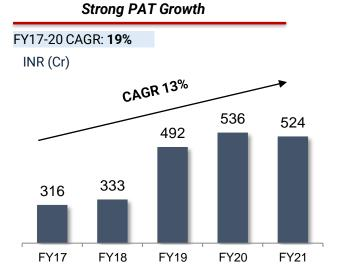


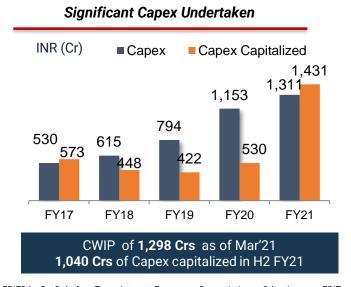
Financials - Consolidated

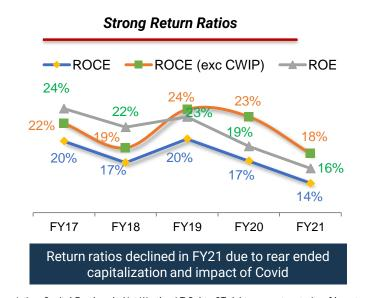


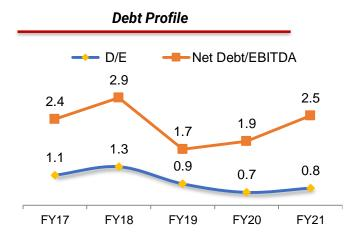













Key Strengths





Global Player in Benzene based Derivatives with Integrated Operations

- Strong/Leadership position in key products and processes
- Integrated operations across product chain of Benzene and Toluene
- Ability to effectively use co-products and generate value-added products

Well Diversified Across Multiple Dimensions

- Diversification provides significant derisking
- Multi-product, multi-customer, multigeographies & multi- end-user industry

Strong Return Profile despite Significant Capex

- Expanded capacities and diversified into new products while maintaining return profile
- New capacities are still ramping up providing operating leverage

Strong Focus on R&D and Process Innovation

 Focus on downstream products through processes like high value chlorination, hydrogenation, etc

Pharma - Significant growth with diversification

- API & Intermediate market (domestic & exports) expected to witness strong growth
- Xanthine Derivatives are expected to continue the growth momentum

Well placed to benefit from Industry Tailwinds

- Significant opportunity for exports arising from environmental related shutdowns in China
- Structural drivers in places for a robust domestic demand growth

Thrust on Sustainability

- Significant capex done in SH&E, which provide long term benefits
- Continuous efforts to enhance on ESG Initiatives.

Agenda



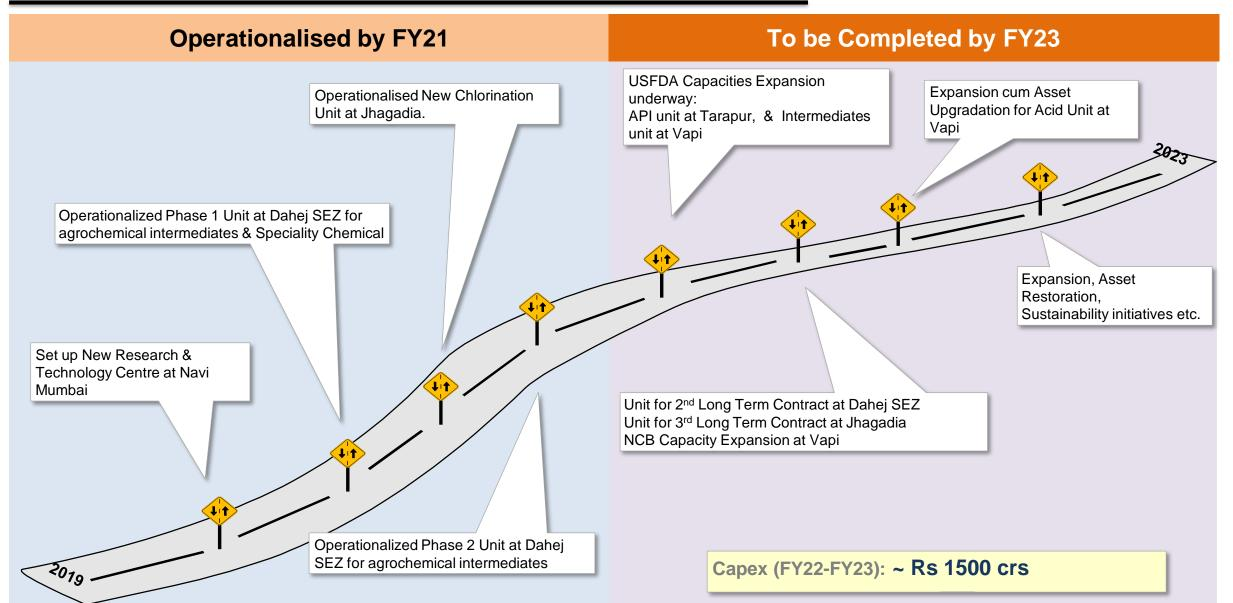
01 Company Overview

02 Q2 FY21-22 Financial Results

03 Growth Opportunity & Strategy

Major Projects: FY19 - FY23





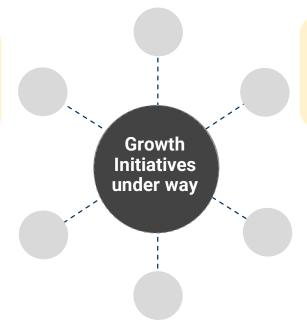
Future Growth Projects: FY22-24 (Driven by R&D & Innovation)



Introducing Chloro Toulenes Value Chain: (Range of products)

Setting up Universal Multipurpose Plants (UMPP)

Manufacturing Outsourcing / Strategic Alliances



Expansion & Introduction of new range of Pharma APIs & Intermediates

Newer range of Value Added products & Other Speciality Chemicals

Custom

Manufacturing

Opportunities

Highlights

- Adding new chemistries and Value added products
 - 40+ products for Chemicals
 - 50+ products for Pharma
- EBIDTA margin ~ 25% 30%
- Capex of about
 - Rs 2500 3000 crs for Chemical
 - Rs 350 500 crs for Pharma
- Site development work to commence on 100+ acre land at Jhagadia. Also acquired over 120 acres land at Atali, Gujarat.
- Environmental Clearances obtained / in process.
- Construction from FY22 FY24.
- Will drive the growth from FY25 and beyond.

Growth Estimates



Expecting Robust Growth fuelled with aggressive Capex Investment

- Capex for FY 22-24: ~ Rs 4,500-5,000 Cr

- Existing Products: ~ Rs 1500 Cr, New Products: Rs 3,000-3,500 Cr

Turnover: 2.5x-3.5x

EBIT: 3x - 4x

PAT: 3x - 4x

FY27 Growth (over FY21)

Turnover: 1.7x -2.0x

EBIT: 1.7x - 2.0x

PAT: 1.7x - 2.0x

FY24 Growth (over FY21)

Turnover: 5000 crs

EBIT: 750 crs

PAT: 523 crs

FY21 Snapshot

Contact Us



For further information please log on to www.aarti-industries.com or contact:

Mr. Chetan Gandhi / Mr. Raj Sarraf

Aarti Industries Limited

Tel: +91 22 6797 6666

Email: info@aarti-industries.com

Shiv Muttoo / Shruti Joshi

CDR India

Tel: +91 98335 57572 / +91 75065 67349

Email: shiv@cdr-india.com / shruti@cdr-india.com /



THANK YOU