POLYCAB INDIA LIMITED

Polycab House, 771 Mogul Lane, Mahim (W), Mumbai - 400016

CIN: L31300GJ1996PLC114183

Tel: +91 22 2432 7070-74 Fax: +91 22 2432 7075

Email: shares@polycab.com Website: www.polycab.com



Date: 22nd October 2021

To To

Department of Corporate Services Listing Department

BSE Limited
Phiroze Jeejeebhoy Towers, Dalal Street
National Stock Exchange of India Limited
C-1, G-Block, Bandra-Kurla Complex

Mumbai – 400 001 Bandra (E), Mumbai – 400 051

Scrip Code: 542652 Scrip Symbol: Polycab ISIN:- INE455K01017

Dear Sir / Madam

Sub: Corporate Presentation under Regulation 30 of SEBI (Listing Obligations and Disclosure Requirements) Regulations, 2015

In accordance with Regulation 30 of SEBI (Listing Obligations and Disclosure Requirements) Regulations, 2015, please find enclosed herewith Corporate Presentation on the unaudited financial results of the Company for the quarter and half year ended 30th September 2021.

Kindly take the same on your record.

Thanking you

Yours Faithfully

For Polycab India Limited


Company Secretary and Compliance Officer

Membership No.: A18321

Address: Polycab House, 771, Mogul Lane

Mahim (West), Mumbai - 400 016





Content

05

01 Company Overview

02 Leadership in Wires & Cables

03 Fast growing FMEG Business

04 Strengthening Brand Recognition

Strong Manufacturing & R&D capabilities

06 Robust Financials





Company Overview

Polycab: A Snapshot





Market leader in Wires and Cables¹



20 - 22% Share of Organized Market²







Manufacturing Footprint



23 Facilities, 7 locations

Strong backward integration

Strong Management Bandwidth



Blend of Entrepreneurial and highly experienced professional management

Proven Track Record

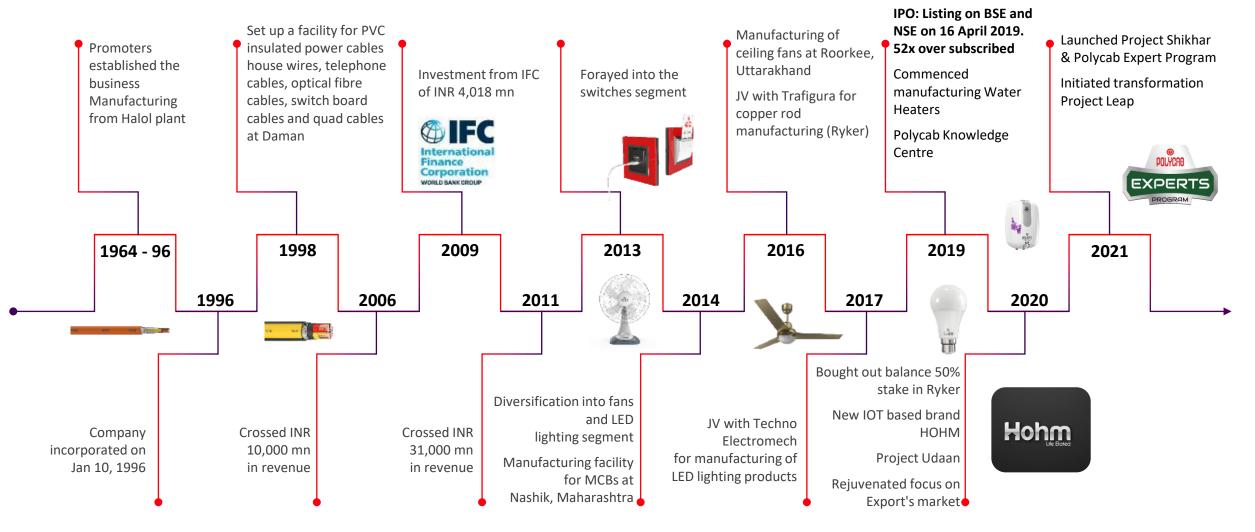
5 year CAGR Revenue 11% EBITDA 19%, PAT 36%



Note: FMEG: Fast Moving Electrical Goods; (1) In India, In terms of segment revenue; (2) As of March 31, 2021; (3) EBITDA - Earnings before Interest, Tax, Depreciation & Amortization excludes other Income; (4) PAT – Profit after tax

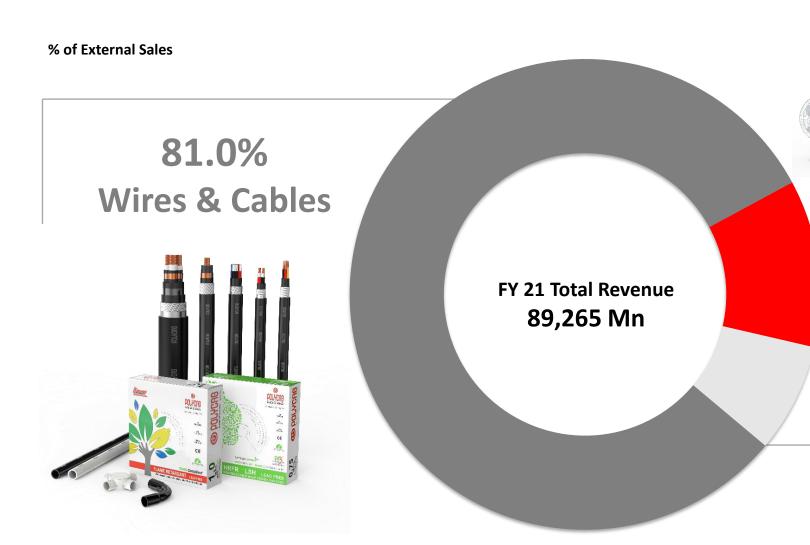
Our Journey





Our Segments: An Overview





11.5%
Fast Moving
Electrical Goods

7.5% Copper + Other (incl. EPC)

Notes: Consolidated Revenue in INR Mn





Consumption

Demographic dividend • Rising disposable income Nuclearization • Evolving consumer behavior



STRUCTURAL GROWTH DRIVERS

Current opportunity landscape provides highly conducive environment for exponential business growth in the medium-to-long term



Infrastructure

National Infrastructure Pipeline • Electrification
Private CAPEX • Urbanization, Smart cities, Housing for all



03

Policy Reforms

PLI scheme • State industrial promotion schemes

Tax, Land and Agriculture reforms • Export subsidy schemes





Emerging

Digitalization • Renewable energy
Electric Mobility • IoT and Industry 4.0



Key Management Initiatives to create value





Our Capitals which help us create value



Manufacturing



Intellectual



Human



Social & Relationship



Natural



99%

Sale from products manufactured in India

16,000+

SKUs

00

95-98%

On-Time-In Full (OTIF) deliveries

 \circ

52

Warehouses

100+

R&D professionals

00

115+

Total registered IPRs

 \circ

Rs 208mn

R&D expenditure

00

Global

Approvals & Certifications

11,800+

Employees (On roll + contractual)

37,000+

Training hours

00

Zero

Fatalities

00

>68%

Employees spent 5+ years at Polycab

Rs 160mn

CSR spends

00

>70%

Sales via online dealer portal

180,000+

Electricians Network

00

165,000+

Retailers Network

10.1 MW

Wind + Solar Energy

00

>62 mn

liters Water recycled

 \circ

10k tons

Reduction in CO2 footprint

 \circ

99%

Energy efficient LED lights in plants




Leadership in Wires and Cables

Market leader in Wires & Cables with a diverse portfolio



Polycab is the largest Wires and Cables manufacturer in India, with a strong suite of products...



Wide Customer Base across Industries...







Power

Oil and Gas

Construction







IT Park

Infrastructure

Metal







Non-Metal

al Cement

Agriculture







Telecom

Railway

Polycab's dominant position in Wires and Cables industry to capture attractive market size



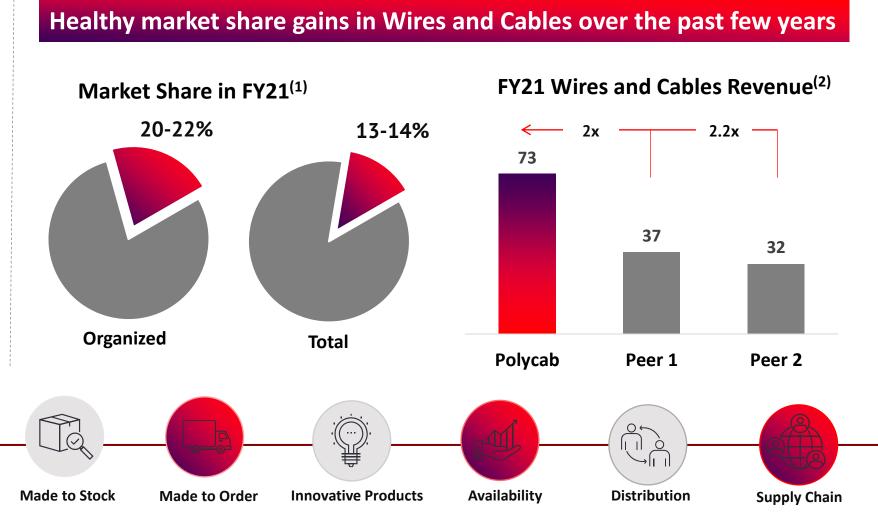
Wires and Cables industry
In FY21¹:

~ 450 – 500bn Market Size

40-45% of the electrical equipment industry

The Polycab

Advantage



Note: (1) Industry estimates, Polycab estimates; (2) 12 months ended March 2021. Revenue in INR billion; No adjustment for Inter segment revenue

Marquee Customers

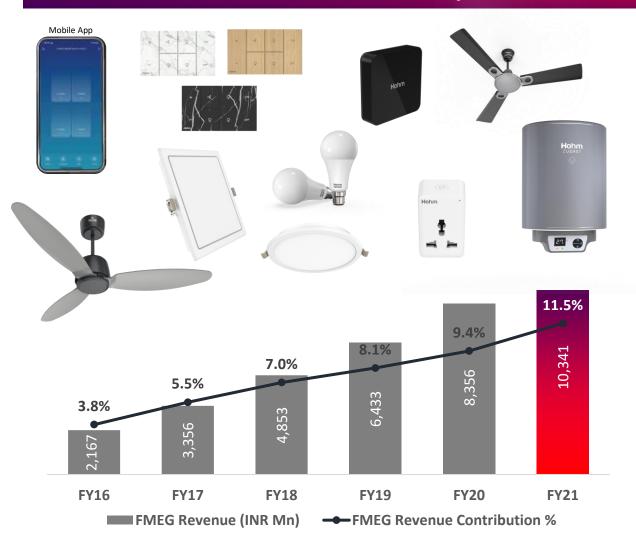


Fast growing FMEG Business

FMEG: Expanding presence in 'Electricals' ecosystem



FMEG continues to become a sizeable part of the business - growing at 37% CAGR in past 5 years



Forayed in FY14 ...

- Diversified portfolio with focus on the upcoming industry trends
- Inhouse Manufacturing
- Pan India Distribution
- Present in Fans, Lighting Luminaires, IOT products, Switches, Switchgears, Water heaters, Pipes, Conduits, Agro pumps, Solar etc.

... leveraging synergies

- Common raw materials higher negotiating power
- Manufacturing know how
- Strong brand goodwill in electricals space
- Economies of scale Cost-savings in transportation
 & distribution
- Cross-sell opportunities to a larger customer base

High Growth Opportunity in the Indian FMEG Industry



Macro drivers include evolving consumer aspirations, increasing awareness, rising income, rural electrification, urbanisation, digital connectivity

Fans



99**B**n

- Preference for energy efficient fans
- Value added products
- Increasing demand for premium and smart fans with aesthetic appeal

Switches



50Bn

- Customer preferences towards modular switches
- Demand for safe and secure switches
- Greater awareness towards
 building automation and
 management

Switchgear



210Bn

- LV to outgrow MV / HV segment
- Modular devices and safe products gaining preference
- Rising demand for various electrical appliances

Lighting



227Bn

- Considerable shift towardsLED segment
- Government efforts and consumer awareness towards energy efficient technology
- Emerging technology trends like Smart LED's

 ${\it Notes: Industry\ estimates,\ Polycab\ estimates;\ Figures\ in\ INR}$

Multi format retail approach: Polycab Galleria, Arena and Shoppee



- Strategic showcase enabling consumers and trade constituents to experience and choose from a wide range of quality products
- At iconic electric markets hub which is also an important feeder market to western and southern India
- Equipped with audio-visual facilities for training electricians and retailers on safety, soft skills, basics in English and computers
- Virtual reality showcase for B2B buyers to experience the plants and facilities
- Deepens connect with direct customers in the FMEG market as well as retailers from upcountry
- Currently in Mumbai, Pune, Trivandrum, Visakhapatnam,
 Indore, Ahmedabad, Cochin, Surat, Hyderabad and Patna
- Aiming to expand such experimental stores across key cities











Strengthening Brand Recognition

Strong Brand Recognition in the Electricals Industry...




Our Brand Journey from B2B to B2C

'Connection Zindagi Ka' was a hit with customers- the impactful narrative with their minds and hearts











POLYCAB LED Love @ first light

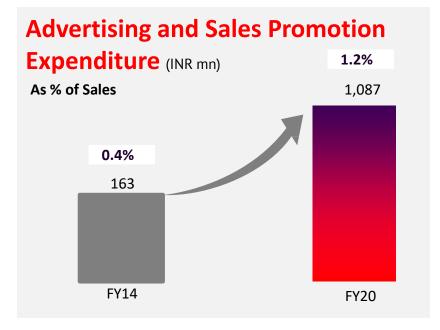
2021

Love @ First Light Digital Campaign

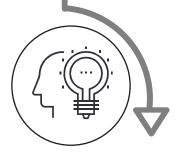
... and strengthening it further using multi pronged approach



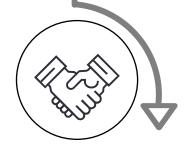




Multi pronged approach to increase brand awareness



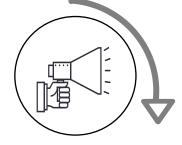
Actively engage Dealers and Distributors



Loyalty Points via Experts Program



Increased Advertising on Social Media and Sales Promotion



Pan India distribution network to support diverse customer base and product categories



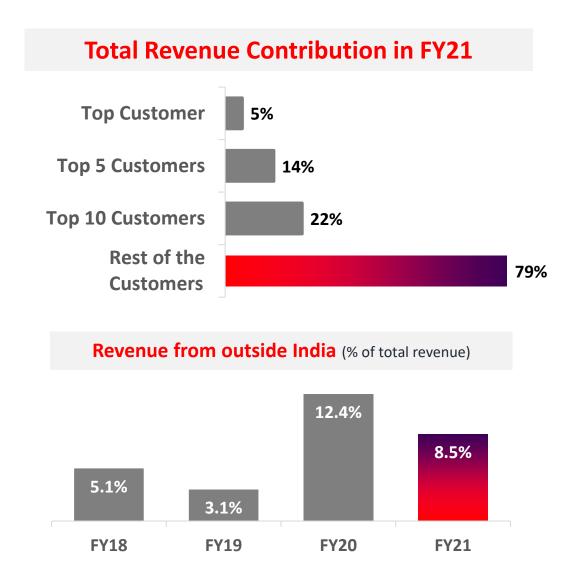





Notes: As of Mar'21. Bar charts represents split of authorised dealers and distributors.

Catering to marquee customers







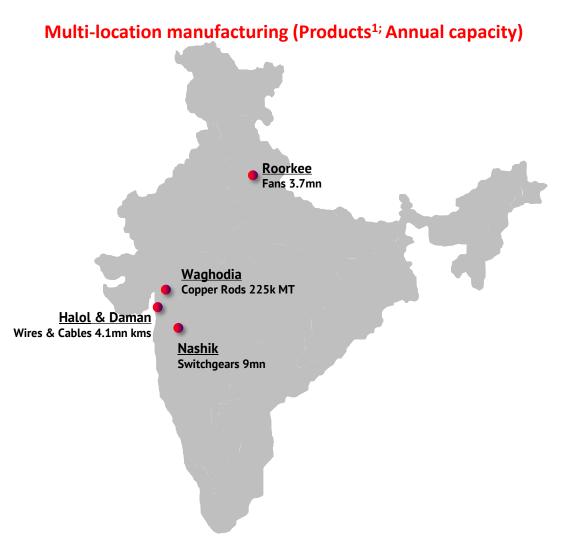
Note: Companies served in past and present, directly or indirectly through authorised dealer/ distributors



Strong Manufacturing & R&D capabilities

Inhouse Manufacturing with a high degree of backward integration and Automation...







Halol

Fan Manufacturing Unit





Braiding Machines

Cable CCV Line

...Strong R&D and innovation capabilities with quality assurance



Investments in in-house R&D capabilities with strong focus on backward integration

- NABL ISO 17025 certified R&D centre to support own manufacturing
- Over 100 engineers and technicians
- Centre of excellence for R&D on polymers
- **Bought out Ryker** further strengthening backward integration of operations and improve quality of its key input i.e. Copper
- Ryker Plant copper analysis center for both incoming and out -going raw materials
- Existing facilities for key raw materials with continuously improving R&D capabilities to capitalize on industry trends
- Environmentally friendly power cables, rubber (elastomeric) cables and electron-beam irradiated cables



Green Wire

Our ecological initiative

Launched Green Wire in 2017 an energy efficient and environment-friendly product that contributes to India's 'Go Green' mission

Supported by quality & reliability initiatives...











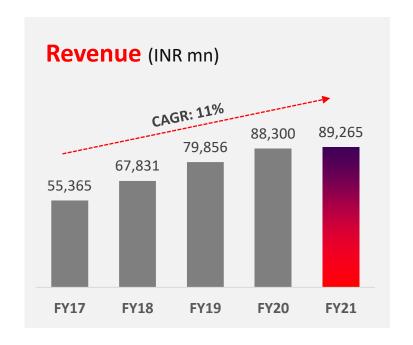


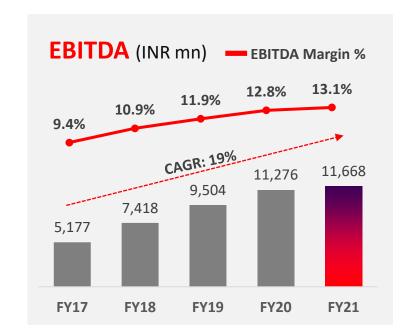


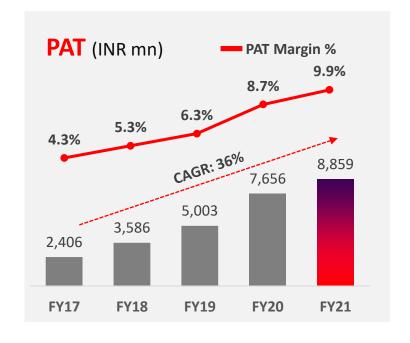
Robust Financials

Proven track record of financial performance









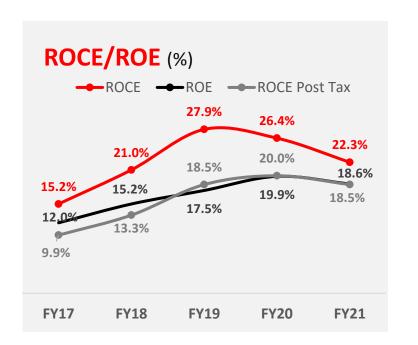
Delivering steady growth + profitability

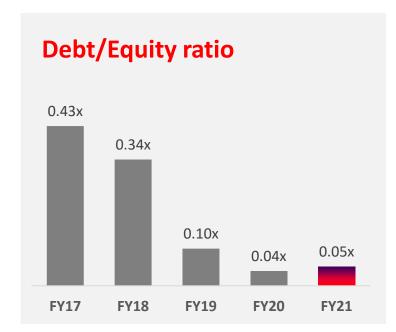
Strong manufacturing capability Expansion of Distribution Network Profitable Growth

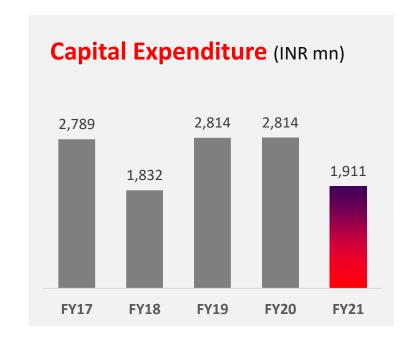
Notes: (1) Numbers on consolidated basis (2) Revenue: Revenue from operations (3) EBITDA excludes Other Income (4) CAGR - five years


Proven track record of financial performance











Improving returns and surplus cash to fuel future growth

Growth Funded by Internal Accruals

>>>

Invested in technology and built capacities for future

Notes: (1) ROCE (Return on Capital Employed) is (Profit before tax plus finance cost) divided by closing value of (Debt plus total equity including non-controlling interest), ROCE post tax uses effective tax rate (2) ROE (Return on Equity) is Profit for the year divided by closing value of equity including non-controlling interests (3) Debt / Equity: Total debt / equity including non-controlling interests (4) Net Cash Position: Cash + Bank balances + Investments - Debt

Consolidated Profit and Loss Statement



Particulars (INR mn)	FY 2021	%	FY 2020	%	FY 2019	%
Revenue from Operation	89,265	100.0%	88,300	100.0%	79,856	100.0%
Cost of Goods sold	66,065	74.0%	63,686	72.1%	59,660	74.7%
Contribution (A)	23,200	26.0%	24,613	27.9%	20,196	25.3%
Employee cost	3,604	4.0%	3,657	4.1%	3,002	3.8%
Other Operating Expenses	7,926	8.9%	9,606	10.9%	7,666	9.6%
Total Operating Expenses (B)	11,530	12.9%	13,263	15.0%	10,668	13.4%
Share of profit/(loss) of JVs (Net of tax) (C)	-2	0.0%	-74	-0.1%	-23	0.0%
EBITDA (A) - (B) + (C)	11,668	13.1%	11,276	12.8%	9,504	11.9%
Other Income	1,282	1.4%	928	1.1%	638	0.8%
Depreciation	1,866	2.1%	1,609	1.8%	1,414	1.8%
Finance Cost	531	0.6%	495	0.6%	1,167	1.5%
Exceptional items	97	0.1%	0	0.0%	0	0.0%
PBT	10,650	11.9%	10,100	11.4%	7,561	9.5%
Income Tax	1,791	2.0%	2,444	2.8%	2,558	3.2%
PAT	8,859	9.9%	7,656	8.7%	5,003	6.3%

Consolidated Balance Sheet



Particulars (INR mn)	FY 2021	FY 2020	FY 2019
<u>Assets</u>			
Non-Current Assets			
Fixed Assets	19,686	16,632	14,686
Financial / Non-current Assets	2,734	2,485	2,355
Total Non-current Assets	22,421	19,117	17,041
Current Assets			
Inventories	19,879	19,250	19,958
Trade Receivables	14,358	14,336	13,343
Investments	6,231	400	0
Cash and Bank Balances	5,313	2813	3166
Others - Current Assets	1,945	3,700	2,774
Total Current Assets	47,726	40,499	39,242
Total Assets	70,147	59,616	56,283

Particulars (INR mn)	FY 2021	FY 2020	FY 2019
Equity & Liabilities			
Shareholder's Funds			
Share Capital	1,491	1,489	1,412
Reserves and Surplus	46,048	36,875	27,057
Total Shareholder's Funds	47,539	38,364	28,470
Minority Interest	188	150	84
Non-current Liabilities			
Borrowings	1,037	107	889
Others - Non-current Liabilities	1,237	904	650
Total Non-current Liabilities	2,274	1,011	1,540
<u>Current Liabilities</u>			
Short-term Borrowings	1450	1,464	1,835
Trade Payables	13,480	13,537	15,202
Others - Current Liabilities	5,215	5,090	9,153
Total Current Liabilities	20,146	20,091	26,189
Total Equity and Liabilities	70,147	59,616	56,283

Consolidated Annual Cash Flow Statement



Particulars (INR mn)	FY 2021	FY 2020	FY 2019
Net Cash Flow from Operating Activities	12,382	2,443	12,300
Net cash flow from/(used in) investing activities	-10,121	-2,622	-4,077
Net cash flow from/(used in) financing activities	-1,606	110	-6,514
Net Increase / (Decrease in cash and cash equivalents)	656	-69	1,708

Q2 FY22: Key Highlights





Top-line (Revenue)

Q2FY22: 31,288 mn

☆ 66% QoQ

1H FY22: 50,093 mn

62% YoY



Operating (EBITDA)

Q2FY22: 3,025 mn

¥ -3% YoY

↑ 21% QoQ

1H FY22: 4,397 mn

★ 19% YoY



Profitability (PAT)

Q2FY22: 2,005 mn

¥ -9% YoY

☆ 166% QoQ

1H FY22: 2,758 mn

¥ -19% YoY







Notes: (1) Numbers on consolidated basis (2) Revenue: Revenue from operations (3) EBITDA excludes other Income (4) PAT: Profit After Tax on reported basis and includes exceptional items as explained on slide 10

Project Leap


A multi year transformation journey





Energize B2B I Strengthen leadership

- Recalibrate business model
- Refine value proposition
- Micro market analytics
- Business development





Breakout growth in B2C I Position to win

- Create a winning variant ladder
- Redefine brand architecture
- "Digital-first" led execution
- Exploring adjacencies



Future proof success I Organization excellence

- Operating Model
- Talent and Capability
- Digital & Analytics





Accelerate Sustainability Agenda

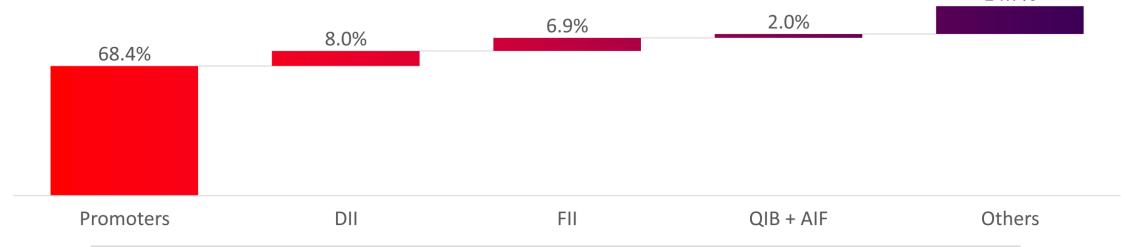
- Renewable Energy
- Waster & Water Recycling
- Inclusive Growth
- CSR spends

Forward looking statements

Shareholding Pattern



14.7%



Note: As on 30th September 2021. DII (Domestic Institutional Investors) includes "Mutual Funds". FII (Foreign Institutional Investors) includes "Foreign Portfolio - Corp" and "Foreign Corporate Bodies". QIB/ AIF stands for "Qualified Institutional Buyer"/ "Alternative Investment Fund"







Leadership Team - Board of Directors





Inder T Jaisinghani
Chairman and Managing Director



Bharat A Jaisinghani Whole-Time Director



Nikhil R Jaisinghani Whole-Time Director



Rakeshkumar Talati Whole-Time Director



RS Sharma
Independent Director

Holds a degree from ICWA . Previously served as Chairman and MD at ONGC Ltd. He has also worked as a Senior Advisor at McKinsey & Company and Chaired the FICCI Hydrocarbon committee.



TP Ostwal Independent Director

Practicing Chartered Accountant and is a senior partner with T.P Ostwal and Associates LLP. Contributed to transfer pricing regulations in India as well as Developing Countries of United Nations



Pradeep Poddar Independent Director

IIM-Ahmedabad Alumni. Was M.D. of Heinz for India and South Asia. Led the Tata Group's Global foray into healthy beverages. Currently on the Boards of Monsanto India Ltd, Welspun India Ltd, and Uflex Ltd.



Sutapa Banerjee Independent Director

Advanced Leadership Fellow at Harvard. Economics Gold medalist. On Boards of Zomato, Godrej Properties, JSW Cement, Axis Capital, Manappuram Finance, amongst others

Leadership Team - Management



- Blend of Entrepreneurial and Professional Management
- Professionals with Prior Experience in Bajaj, Crompton, Havells, Orient, Panasonic, SRBC & Co, Tata Group, Unilever, Vedanta etc.
- Vision to Execute Strategies in a Dynamic Environment
- Extensive Relationships and Deep Business Understanding



Anil Hariani
Director – Commodities
(Non-board member)



Anil ShipleyHead – Strategic Projects,
Electrical & Electronics



Anurag Agarwal
Executive President



Ashish D. JainExecutive President & Chief
Operating Officer - Telecom



Bhushan Sawhney Executive President & Chief Business Officer (LDC)



Diwaker Bharadwaj President (Packaging Development)



Gandharv Tongia
Chief Financial Officer



Kunal I Jaisinghani Head – Agri Products



Manita Carmen A. Gonsalves Company Secretary and Compliance Officer



Manoj Verma Head – Automation Solutions & Silvan Innovation Labs



Nilesh MalaniPresident & Chief Marketing
Officer



Rajesh Nair Executive President & Chief HR Officer



Sandeep Bhargava
Executive President & Chief
Procurement Officer



Sanjeev Chhabra Executive President & Chief Treasury Officer



Shashi AminExecutive President & Chief
Business Officer (HDC)



SL Bajaj Director (Non-Board member)



Vivek Khanna Executive President & Chief Information Officer



Vivek Sharma
Deputy Managing Director
(Non-Board Member)

Our Social Responsibility – A Philosophy of Empathetic Care



Community



Promoting efficient farming through sessions on soil testing & model farms

Women oriented skill training & creation of self help groups

Deeping of water reservoirs under Gujarat Government initiated "Sujalam Sufalam" programme in villages of Asoj, Bodidra & Waghodia were deepened

Infrastructure



Construction of **toilets and providing clean drinking water in** Gadhmahuda, Chachariya &
Govindpuri village

Improvements in school infrastructure in Chachariya & Baska villages

Education



Leadership Enrichment for Adolescence through Assessment & Development (LEAAD) programme organised, students exposed to leadership building qualities

Study Science, Technology, Engineering & Mathematics (STEM) Laboratory set up for students to learn practical aspects of education

Health



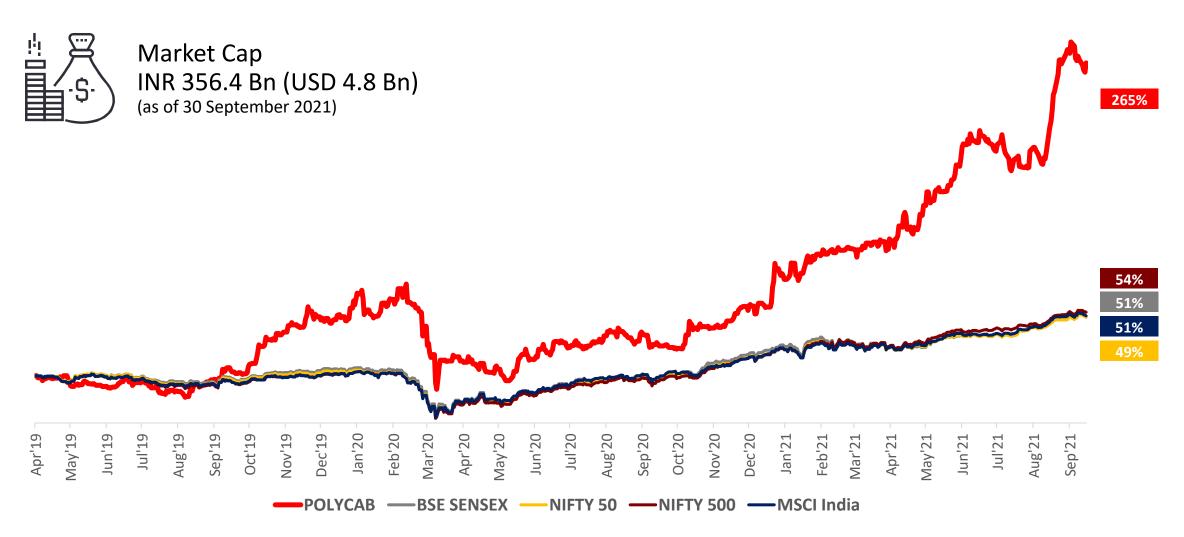
Mobile Medical Unit offering services like OPD, medicines, health talks, camps & counselling in interiors.
On an average 90 to 100 patients/day take advantages of these services

Jointly conducted breast tumour detection camp with Shree Halol Stree Samai

Health camps in Mota Sandhiya, and Jalariya villages

Enhancing shareholder value





Note: Market Cap in USD calculated using USD INR spot rate of 74

Safe Harbour



This Release / Communication, except for the historical information, may contain statements, including the words or phrases such as 'expects, anticipates, intends, will, would, undertakes, aims, estimates, contemplates, seeks to, objective, goal, projects, should' and similar expressions or variations of these expressions or negatives of these terms indicating future performance or results, financial or otherwise, which are forward looking statements. These forward looking statements are based on certain expectations, assumptions, anticipated developments and other factors which are not limited to, risk and uncertainties regarding fluctuations in earnings, market growth, intense competition and the pricing environment in the market, consumption level, ability to maintain and manage key customer relationship and supply chain sources and those factors which may affect our ability to implement business strategies successfully, namely changes in regulatory environments, political instability, change in international copper, aluminum, oil prices and input costs and new or changed priorities of the trade. The Company, therefore, cannot guarantee that the forward-looking statements made herein shall be realized. The Company, based on changes as stated above, may alter, amend, modify or make necessary corrective changes in any manner to any such forward looking statement contained herein or make written or oral forward-looking statements as may be required from time to time on the basis of subsequent developments and events. The Company does not undertake any obligation to update forward looking statements that may be made from time to time by or on behalf of the Company to reflect the events or circumstances after the date hereof.

THANK YOU

Polycab India Limited

Contact us

For investor relations: investor.relations@polycab.com

For queries on shares & investor grievance: shares@polycab.com

Website: www.polycab.com

