

RCIL/SECR/19-20 Dated: 29/11/2019

BSE Ltd. 24, Pheroze Jeejeebhoy Tower Dalal Street, Mumbai- 400001

Sub: Investor Presentation on Financial Results for Quarter/ Half Year ended on 30<sup>th</sup>, September, 2019

Scrip Code: 503162

Dear Sir,

We are enclosing herewith Investor Presentation on the performance of Financial Result for the Quarter ended on 30<sup>th</sup> September,2019 under Regulation 30 of SEBI (Listing Obligation and Disclosure Requirement) Regulation,2015

Thanking You,

For Reliance Chemotex Industries Limited

(Vimal Tank) Company Secretary

# Reliance Chemotex Industries Limited

Investor Presentation

November 2019



### Safe Habour

Reliance Chemotex Industrie

This presentation and the accompanying slides (the "Presentation"), which have been prepared by Reliance Chemotex Industries Limited (the "Company"), have been prepared solely for information purposes and do not constitute any offer, recommendation or invitation to purchase or subscribe for any securities, and shall not form the basis or be relied on in connection with any contract or binding commitment what so ever. No offering of securities of the Company will be made except by means of a statutory offering document containing detailed information about the Company.

This Presentation has been prepared by the Company based on information and data which the Company considers reliable, but the Company makes no representation or warranty, express or implied, whatsoever, and no reliance shall be placed on, the truth, accuracy, completeness, fairness and reasonableness of the contents of this Presentation. This Presentation may not be all inclusive and may not contain all of the information that you may consider material. Any liability in respect of the contents of, or any omission from, this Presentation is expressly excluded.

Certain matters discussed in this Presentation may contain statements regarding the Company's market opportunity and business prospects that are individually and collectively forward-looking statements. Such forward-looking statements are not guarantees of future performance and are subject to known and unknown risks, uncertainties and assumptions that are difficult to predict. These risks and uncertainties include, but are not limited to, the performance of the Indian economy and of the economies of various international markets, the performance of the industry in India and world-wide, competition, the company's ability to successfully implement its strategy, the Company's future levels of growth and expansion, technological implementation, changes and advancements, changes in revenue, income or cash flows, the Company's market preferences and its exposure to market risks, as well as other risks. The Company's actual results, levels of activity, performance or achievements could differ materially and adversely from results expressed in or implied by this Presentation. The Company assumes no obligation to update any forward-looking information contained in this Presentation. Any forward-looking statements and projections made by third parties included in this Presentation are not adopted by the Company and the Company is not responsible for such third party statements and projections.



# Quarterly Highlights

### **Comments from Managing Director**

"We are pleased to report that the company has continued its growth journey in the current year with our revenue and operating profits growing at 10% and 18% respectively on a quarter-to-quarter basis.

Our continued focus on strategic cost reduction and on further improving our versatile and value-added product mix has begun bearing fruit as is evident from the 17% (year-on-year) improvement in our operating profit. Furthermore, the company has successfully pursued businesses that require yarns of extremely high quality and yarns that are utilized in technical end-uses.

In our effort to further reduce our operating costs, the company has evaluated the feasibility of installing Solar Panels (up to a capacity of 3MW) on the rooftops of our manufacturing units in Udaipur. This endeavor will reduce the Company's carbon footprint, lead to significant cost savings and will, to a certain extent, insulate the Company from fluctuations in Industrial Power Tariff Rates.

Furthermore, we have embarked on an expansion and modernization project which will replace certain older machines while allocating others for research and product development purposes. This project will significantly reduce operating costs, improve profitability and further increase the flexibility of the company's manufacturing.

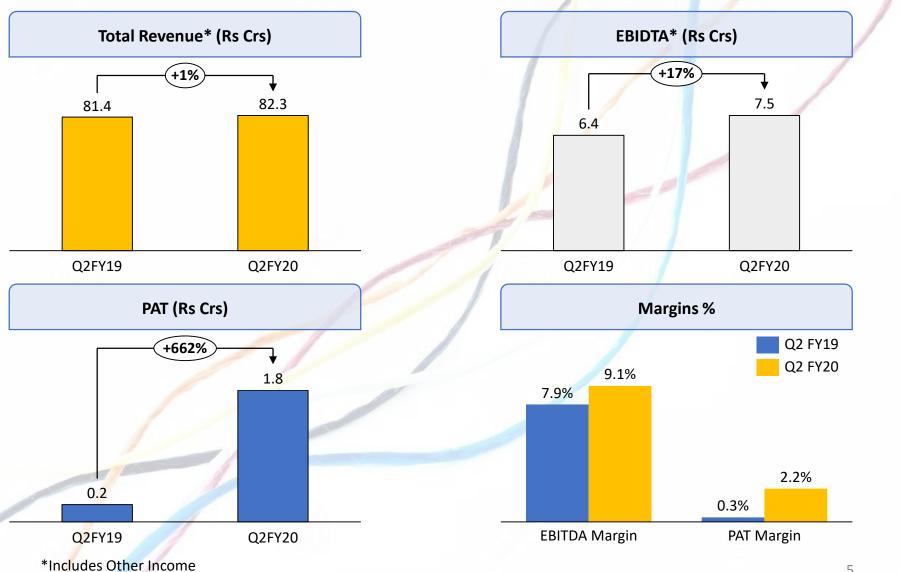
On the Balance Sheet front, the Company has repaid Rs. 4.31 crores of its long-term debt during the first six months of this financial year. The current outstanding long-term debt stands at Rs. 12.18 crores which translates to a comfortable net Long-term debt to equity of 0.13x."

#### Sanjiv Shroff

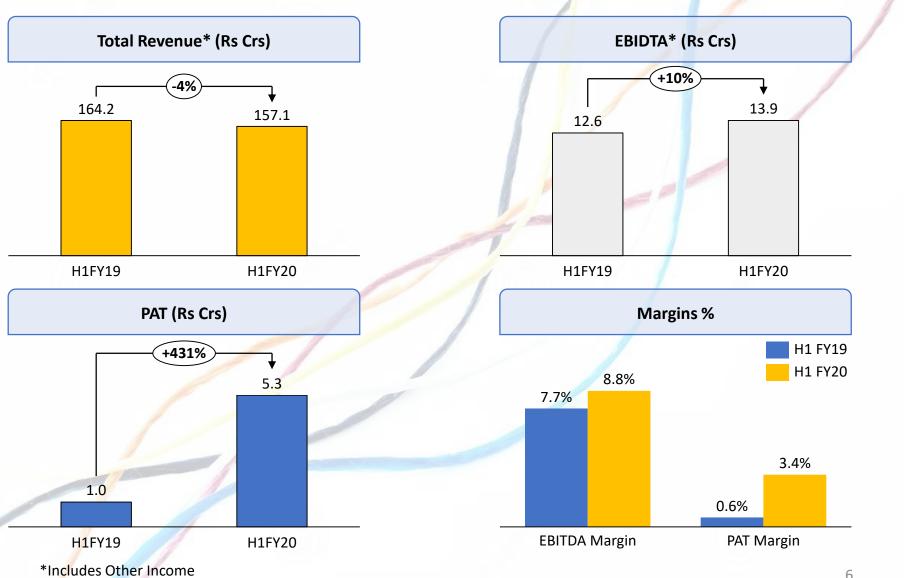
Reliance Chemotex Indus

4

# Q2 Financial Highlights



# H1 Financial Highlights



### **Profit & Loss Statement**

Reliance Chemotex Industries

Rs. Crores	Q2FY20	Q2FY19	Ү-о-Ү	Q1FY19	QoQ	H1FY20	H1FY19	Y-o-Y
Net Revenue	82.34	81.37		74.77		157.11	164.22	
Other Income	0.33	0.38		0.24		0.56	0.61	/
Total Revenue	82.67	81.75	1.12%	75.00	10.22%	157.67	164.83	-4.34%
Direct Expenses	46.27	46.22		40.07		86.34	94.66	/
Employee Expenses	9.35	9.13		9.95		19.31	18.29	
Power & Fuel	9.00	8.81		8.77		17.77	17.41	
Other Expenses	10.50	11.16		9.83		20.33	21.82	
EBITDA	7.54	6.44	17.16%	6.38	18.28%	13.92	12.64	10.10%
EBITDA Margin	9.13%	7.88%	+125 bps	8.50%	+62 bps	8.83%	7.67%	+116bps
Depreciation	2.02	1.68	1	1.65		3.67	3.35	
Finance costs	2.90	3.35		3.20		6.10	6.59	
РВТ	2.63	1.41	86.14%	1.53	72.30%	4.16	2.70	53.69%
PBT Margin	3.18%	1.73%	+145 bps	2.04%	+115 bps	2.64%	1.64%	+100 bps
Тах	0.79	1.17		-1.96		-1.17	1.70	
РАТ	1.84	0.24	662.13%	3.49	-47.24%	5.33	1.00	430.68%
PAT Margin	2.23%	0.30%	+193 bps	4.65%	-243 bps	3.38%	0.61%	-277 bps
Other Comprehensive Income (net of tax)	-0.01	0.01		-0.01		-0.02	0.02	
Total Comprehensive Income for the Period	1.83	0.25	630.98%	3.48	-47.38%	5.31	1.02	419.50%
Cash Profit*	3.85	1.93		5.13		8.98	4.37	

\*Cash Profit = Total Comprehensive Income for the Period + Depreciation

### **Balance Sheet**

Rs. Crores	Sep-19	Mar-19
Non-Current Assets	143.10	143.30
Property, plant and equipment	97.18	137.32
Investment – Property	2.13	2.14
Other intangible assets	0.09	0.09
Financial assets		
Right to use assets	39.38	0.00
Loans	4.32	3.42
Other financial assets	0.00	0.31
Current Assets	84.59	74.78
Inventories	37.63	37.88
Financial assets		
Trade receivables	22.25	17.52
Cash and cash equivalents	0.23	0.13
Bank balances	4.03	3.96
Other financial assets	6.24	7.00
Current Tax Assets (Net)	0.51	0.73
Other current assets	13.70	7.56
TOTAL ASSETS	227.69	218.07

Rs. Crores	Sep-19	Mar-19
Shareholders Fund	93.96	66.89
Share Capital	7.56	4.00
Other Equity	86.40	62.89
Non-Current Liabilities	46.63	71.62
Financial liabilities		
Borrowings	26.75	50.32
Other financial liabilities	1.51	0.82
Provisions	0.72	0.72
Deferred tax liabilities (net)	17.64	19.75
Current Liabilities	87.10	79.57
Financial liabilities		
Borrowings	26.16	23.52
Trade payables	33.73	35.88
Other financial liabilities	20.38	16.73
Other current liabilities	6.09	2.60
Provisions	0.74	0.84
TOTAL EQUITY & LIABILITIES	227.69	218.07

### **Cashflow Statement**

Rs. Crores	H1FY20	H1FY19
Profit Before Tax	4.16	2.70
Operating profit before working capital changes	13.61	12.28
Changes in working capital	-7.96	-10.56
Cash generated from operations	5.65	1.72
Direct taxes paid (net of refund)	-0.68	-0.6
Net Cash from Operating Activities	7.96	13.99
Net Cash from Investing Activities	-0.37	-1.34
Net Cash from Financing Activities	-7.49	-12.50
Net Change in cash and cash equivalents	0.10	0.2
Cash & Cash Equivalent at beginning of period	0.13	22.9
Cash & Cash Equivalent at the end of period	0.23	0.38



### New Initiatives

### **Expansion Plan**

- Under the Expansion Project older machines will be replaced and certain machines will be reallocated for research and product development purposes
- The project will be completed in 2 phases
  - Under Phase 1: 6,240 spindles to be replaced by March 2020
  - Under Phase 2: 10,560 spindles to be replaced by December 2020
- The project will increase the company's operational efficiencies and result in substantial cost savings
- The project has been appraised by Rajasthan State Industrial Development & Investment Corporation (RIICO)
  - RIICO has sanctioned the term loan of Rs. 35.50 crores
  - The loan has been sanctioned at a very attractive rate of interest of 9% and is eligible for 7% interest subvention
    - The Effective Rate of Interest will be 2%
  - Repayment tenure of 9 years
    - 3 Years of Moratorium on Principal repayment
    - 6 years of Principal repayment with a ballooning payment schedule (post moratorium)

Reliance Chemotex

### **Rooftop Solar Panels**

- Evaluated the feasibility of installing Solar Panels as part of Cost Saving initiatives
  - Total Capacity planned is upto ~3 MW
- The proposed Solar panels will provide the Company with power at a lower rate that prevailing industrial rates and result in significant cost savings
- To a certain extent, insulates the Company from fluctuations in Industrial Power Tariff Rates
- Requires minimal maintenance cost
- Helps generate power in an Eco-friendly way and reduce carbon footprint





Reliance Chemotex

# Manufacturing of Technical Textile Yarn

- Technical Textile are non-aesthetic textile products manufactured for their functional properties
- Technical Textile applications are across industries like medical, automobile, aerospace, defence, construction etc
- India's share in Global Technical Market is at around 4%
- Sector contributes 12-15% of the textile value chain
- Has seen a healthy growth rate of 12% over past few years
- Growth is expected accelerate over next couple of years
  - Government has made the use of 92 categories of technical textile mandatory by various ministries and public agencies
- These products will be value added products with better profitability profile
- These products will be manufactured at the existing manufacturing units without any major capital investments
- RCIL has already established essential partnerships with Raw Material suppliers in the protected technical textile value chain
- RCIL technical yarns are already well accepted in domestic and International markets



**Business Overview** 

## A Leading Synthetic Yarn Manufacturer

Reliance Chemotex Industries

#### Capacity

53,280 Spindles

#### **Export Focused**

~54% of the revenue comes from export to Developed Markets like North America, Europe etc.

#### **High Value Added Yarns**

Our yarn is used for upholstery, carpet, automotive, medical and other industrial end-uses

#### Versatile Product Portfolio with Customised Offering

Working with flexibility and versatility to provide the best option to our customers

#### **Experienced Management**

40+ years of business experience Third generation has been inducted into the business

#### Philosophy

RCIL's growth has been strategically built upon creative product development, a highly flexible and consumer-centric marketing ideology, a recruiting philosophy that values long-term commitment and perhaps most importantly, an unconditionally strong value system.

## We make the "Yarn of the future"...

Reliance Chemotex Industries

#### Global

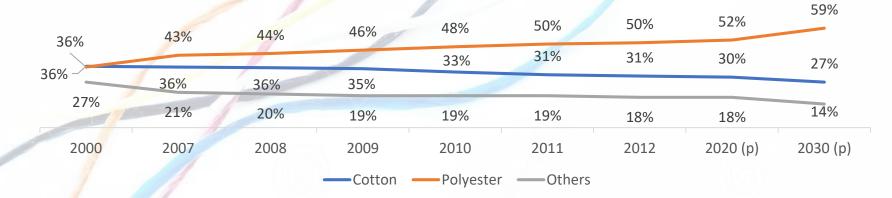
#### High preference of Man Made Fibre

- Flexibility in manufacturing process
- Increasing new age end use (Technical & Medical)
- Higher Raw Material availability

#### India

Production of man-made fibre has been on an upward trend

- Production stood at 1.32 million tonnes in FY18 up from 1.07 million tonnes in FY09, a CAGR of 2.4% and reached 1.20 million tonnes during April 2018 –January 2019
- Indian exports MMF textiles to more than 146 countries
  - Turkey, Egypt, Indonesia, Brazil, and Germany are major importers of Indian manmade fibre yarns



**Global Fibre Consumption Trend** 

### ...supported by Key Industry Tailwinds...

Reliance Chemotex Industries

### **Regulations**

- Benefits continues from Amended TUFS for upgradation and modernization
- Continued Support from Government Schemes like TUFS, MEIS, (other export benefits)

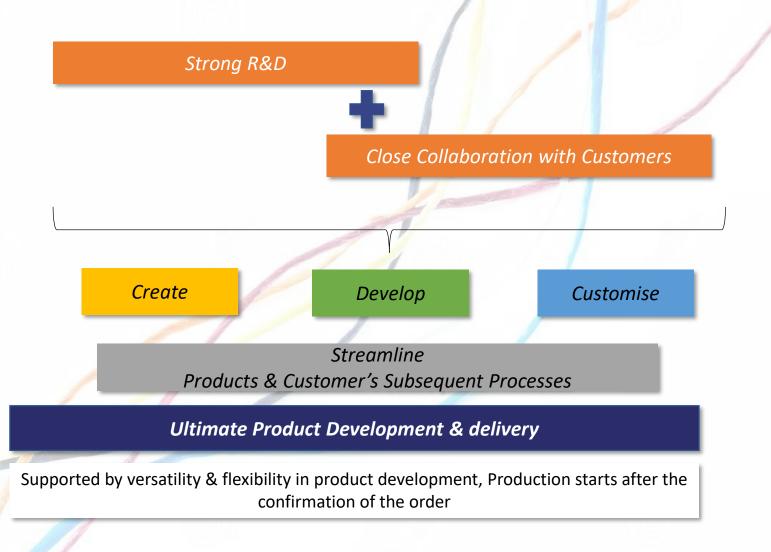
### Make in India

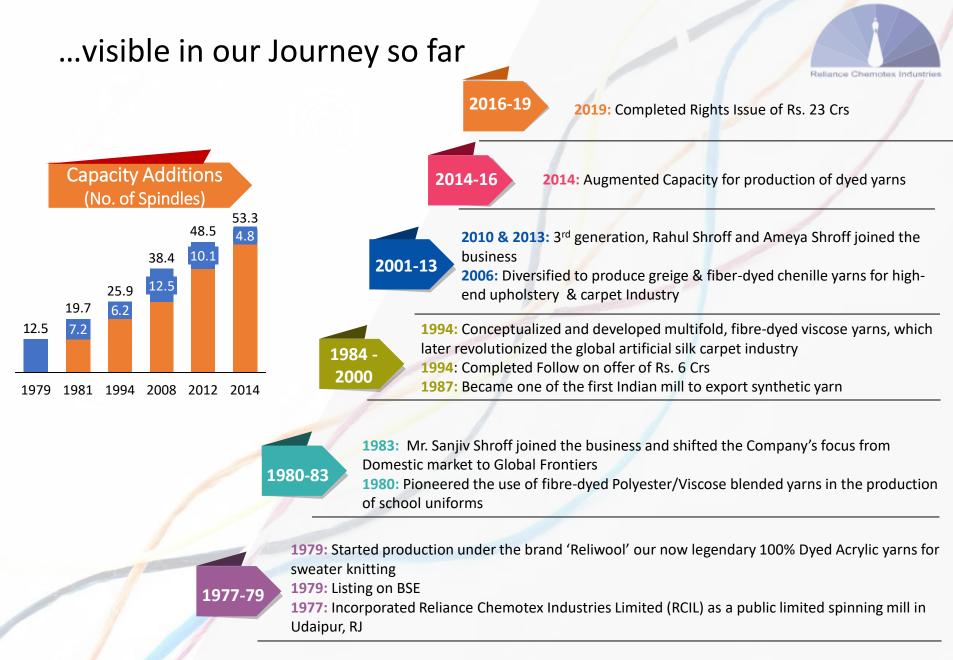
- Increasing thrust and support of Government
- More visibility in global markets by positioning India as a premier option for manufacturing.
- Growing demand for high value added textiles

### **Innovation**

- Growing acceptance of Synthetics in apparels
- Improvement in processing and manufacturing technology
- Demand growth from newer applications

### ...captured through our Product Centric Approach...





### Our versatile product portfolio...

Reliance Chemotex Industries

- Yarns Produced with
  - Raw-white Fibre
  - Dope-dyed Fibre
  - Fibre-dyed Fibre
- Count Range from Ne 6s to Ne 50s
  - In single, double, Multi-ply

Polyester

Acrylic

Speciality Yarns

Modal, Lyocell, Cationic Polyester, Bamboo Viscose, Metaramid, Polypropylene Sulfide (PPS)

#### Viscose

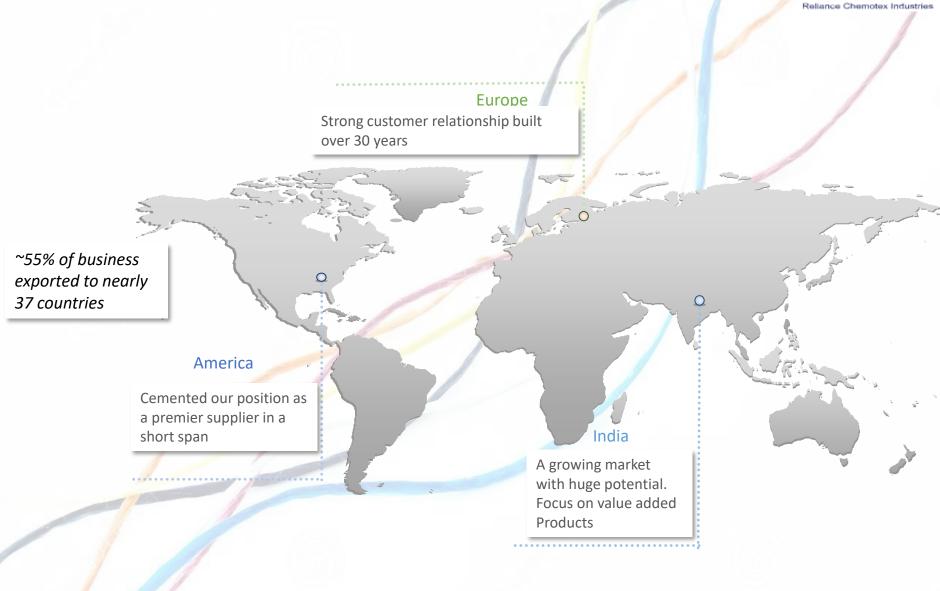
#### Blended

Polyester/Viscose Polyester/Acrylic Polyester/Viscose/Acrylic

### ...caters to High Value Added end use...



### ...across the most demanding markets



## Our Manufacturing capabilities...

Reliance Chemotex Industries

#### **Spinning Facility**

Facility based in Udaipur, Rajasthan

#### Capacity of

- 53,280 spindles
- Production of 14,936 MTPA in FY19

#### **Dyeing Unit**

Fibre Dyeing unit for customization as per client requirements

Capacity of 12 Tonnes per Day

"A Zero Discharge Facility"

#### **Quality Control**

Follow strict Quality Control

Oeko-Tex Standard 100 certifications GRS Certified







### ... provides us with Competitive Edge...

Reliance Chemotex Industries

#### Quality

Willingness to embrace change along with Cutting-edge technology and state-of-the-art machinery leads to maintain world-class quality standards

#### Consistency

Delivering yarns that are the products of choice in the most demanding applications across an imposing breadth of textile-related industries around the world

#### **Customer Centricity**

Relationship with Key Customers of Over 30 years nurtured with Quality, Mutual Learning, Respect & Trust

### ...developed by Experienced Management Team

Reliance Chemotex Industries

#### Mr. S. L. Shroff Chairman Emeritus

A first generation entrepreneur started as a stock broker in 1950s and established business interests in textiles in 1960s with export of jute fibre to US

## Mr. Rahul Shroff

A BS & MS from MIT, USA. Joined in 2010 and has been instrumental in streamlining the company's manufacturing processes and diversification into industrial and medical textiles

#### Mr. P. K. Mishra Plant Head

B. Tech having 24+ years of experience working as President (Works). Handling operations at Udaipur plant

#### Mr. Sanjiv Shroff Managing Director

Bachelor of Science in Chemistry (Honors) from Kolkata University.

Has been MD of the company since 1988 and has been associated with industry for last 30 years

#### Mr. Ameya Shroff Executive Director

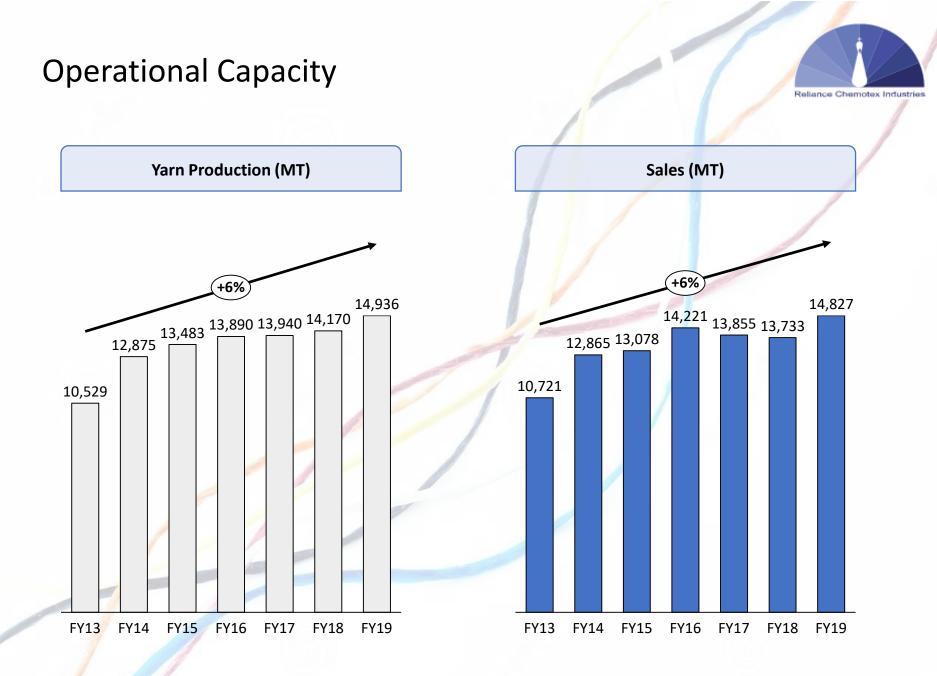
A BS & MS from MIT, USA. Joined in 2013, he has revamped the administrative framework with focus on ERP, Inventory Management and store procurement and has been driving value added products sales in the domestic markets

#### Mr. Chandrasekaran Rajagopalan Chief Financial Officer

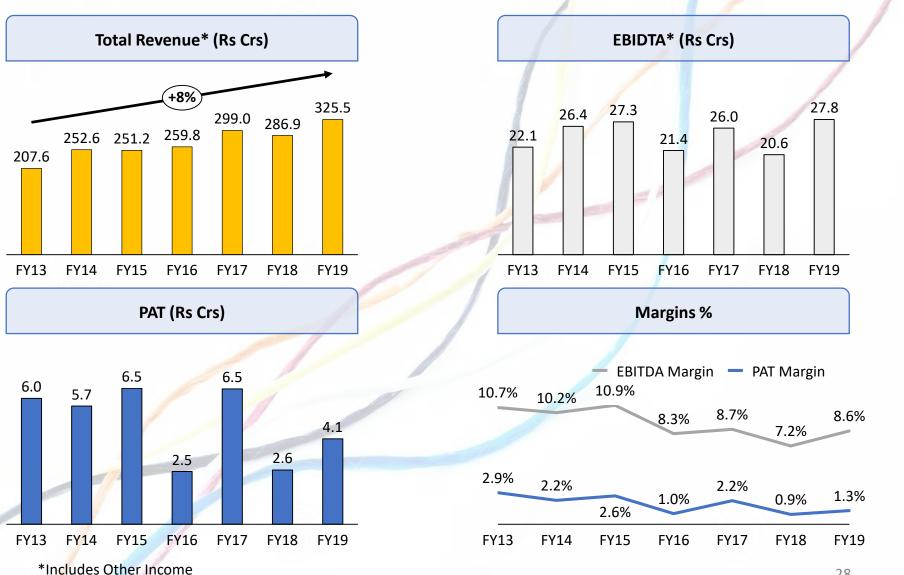
Chartered Accountant and Company Secretary and he has an experience of more than 30 years in various level of Management Positions in Finance, Accounts, Secretarial and Specialized in Financial Restructuring, Raising of Funds for Expansion Projects



Financials



## **Financial Performance**



Financials as per IGAAP, FY17 & FY18 numbers are as per IND-AS

### Profit & Loss Statement – Full Year

Reliance Chemotex Industries

Rs. Crores	F	/19 FY18	Ү-о-Ү
Net Revenue	32	3.19 285.4	6
Other Income	2	.30 1.40	
Total Revenue	32	5.50 286.8	6 13%
Direct Expenses	18	7.29 155.20	6
Employee Expenses	37	7.59 36.75	
Power & Fuel	34	.61 35.42	
Excise Duty	0	.00 0.91	
Other Expenses	38	3.20 37.93	
EBITDA	27	.82 20.59	35%
EBITDA Margin	8.	55% 7.18%	6 +137 bps
Depreciation	6	.71 7.39	63,63
Finance costs*	10	9.60	16.91
Normalised PBT*	10	<b>).81</b> 3.59	201%
Normalised PBT Margin*	3.3	32% 1.25%	6 +207 bps
Dividend and DDT on Preference Shares	2	.78 2.78	
Reported PBT	8	.04 0.81	893%
Tax	3	.95 -1.78	
PAT	4	.09 2.60	58%
PAT Margin	1.2	26% 0.91%	6 +35 bps
Other Comprehensive Income (net of tax)	-0	.04 0.21	
Total Compreh <mark>ensive Income for the Period</mark>	4	.05 2.81	44%
Cash Profit**	10	0.76 10.20	5%

\* Excl. Dividend & DDT on Preference Shares

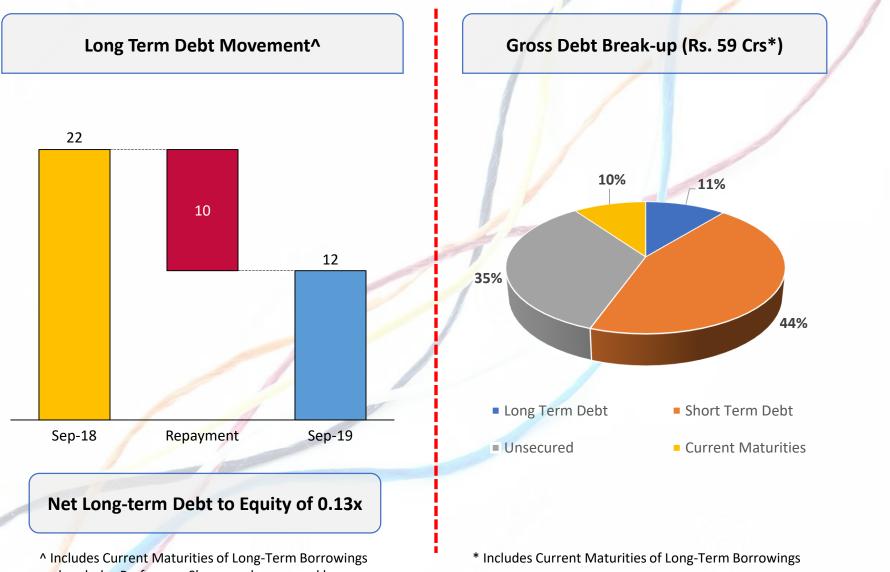
\*\* Cash Profit = Total Comprehensive Income for the Period + Depreciation

### Balance Sheet

Rs. Crores	Mar-19	Mar-18
Non-Current Assets	143.30	148.04
Property, plant and equipment	137.32	143.09
Investment – Property	2.14	2.18
Other intangible assets	0.09	0.16
Financial assets		
Other financial assets	3.74	2.60
Current Assets	74.78	79.73
Inventories	37.88	41.45
Financial assets		
Trade receivables	17.52	17.27
Cash and cash equivalents	0.13	0.23
Bank balances	3.96	4.13
Other financial assets	7.00	5.07
Current Tax Assets (Net)	0.73	0.98
Other current assets	7.56	10.60
TOTAL ASSETS	218.07	227.77

Rs. Crores	Mar-19	Mar-18
Shareholders Fund	66.89	70.42
Share Capital	4.00	4.00
Other Equity	62.89	66.42
Non-Current Liabilities	71.62	64.66
Financial liabilities		
Borrowings	50.32	51.70
Other financial liabilities	0.82	0.70
Provisions	0.72	1.86
Deferred tax liabilities (net)	19.75	10.40
Current Liabilities	79.57	92.68
Financial liabilities		
Borrowings	23.52	31.47
Trade payables	35.88	35.70
Other financial liabilities	16.73	21.94
Other current liabilities	2.60	3.15
Provisions	0.84	0.42
TOTAL EQUITY & LIABILITIES	218.07	227.77

### **Debt Profile**



and excludes Preference Shares and unsecured loans



### For further information, please contact:

Company :	Investor Relations Advisors :
Reliance Chemotex Industries Ltd. CIN: L40102RJ1977PLC001994	Strategic Growth Advisors Pvt. Ltd. CIN: U74140MH2010PTC204285
Mr. Chandrasekaran Rajagopalan Email: <u>finance@reliancechemotex.com</u>	Mr. Jigar Kavaiya / Mr. Rohan Adhiya Email: jigar.Kavaiya@sgapl.net / rohan.adhiya@sgapl.net Cell: +91 9920602034 / +91 9833219522