

Ref: NCL/CS/2023-24/14

To, The Manager Listing Department BSE Limited, Phiroze Jeejeebhoy Towers, Dalal Street,Fort Mumbai – 400001 Script Code: 539332 Date: May 30, 2023

To, The Manager Listing Department National Stock Exchange of India Limited, Exchange Plaza, Plot No. C-1, G – Block, Bandra Kurla Complex, Bandra (East) Mumbai – 400051 Script Code: NAVKARCORP

Dear Sirs,

Sub : <u>Announcement under Regulation 30 of SEBI (Listing Obligations And</u> <u>Disclosure Requirements) Regulations, 2015</u>

In accordance with Regulation 30 of SEBI (Listing Obligations and Disclosure Requirements) Regulation, 2015, we enclosed herewith investor presentation released by the Company.

Pursuant to Regulation 46 of the Listing Regulations, the aforesaid information is also available on the website of the Company i.e. www.navkarcfs.com

Thanking you,

For Navkar Corporation Limited



Deepa Gehani Company Secretary & Compliance Officer Encl: As above

Regd.Office: 205, 2nd Floor, J.K. Chambers, Sector-17, Vashi, Navi Mumbai-400 703

Corporate Office: 13th Floor, Goodwill Infinity, Plot No.E/3A, Sector-12, Near Utsav Chowk, Kharghar, Navi Mumbai-410210 • Tel.: 022 3800 6500 • Fax.: 022 3800 6509 • www.navkarcfs.com • CIN: L63000MH2008PLC187146

Admin Office : Survey No.89/93/95/97, at Somathane Village, Kon-Savla Road, Taluka-Panvel, Dist. Raigad, Maharashtra-410206, India • T.+91-2143-662525 (100 lines) • +91-2143-262028-32 • F. +91-2143-262042 • +91-2143-262011 • E. admin@navkarcfs.com



Investor Presentation – May 2023

Safe Harbor



This presentation and the accompanying slides (the "Presentation"), which have been prepared by **Navkar Corporation Limited** (the "Company") are solely for information purposes and do not constitute any offer, recommendation or invitation to purchase or subscribe for any securities and shall not form the basis or be relied on in connection with any contract or binding commitment whatsoever. No offering of securities of the Company will be made except by means of a statutory offering document containing detailed information about the Company.

This Presentation has been prepared by the Company based on information and data which the Company considers reliable, but the Company makes no representation or warranty, express or implied, whatsoever, and no reliance shall be placed on, the truth, accuracy, completeness, fairness and reasonableness of the contents of this Presentation. This Presentation may not be all inclusive and may not contain all of the information that you may consider material. Any liability in respect of the contents of, or any omission from, this Presentation is expressly excluded.

This presentation contains certain forward looking statements concerning the Company's future business prospects and business profitability, which are subject to a number of risks and uncertainties and the actual results could materially differ from those in such forward looking statements. The risks and uncertainties relating to these statements include, but are not limited to, risks and uncertainties regarding fluctuations in earnings, our ability to manage growth, competition (both domestic and international), economic growth in India and abroad, ability to attract and retain highly skilled professionals, time and cost over runs on contracts, our ability to manage our international operations, government policies and actions regulations, interest and other fiscal costs generally prevailing in the economy. The Company does not undertake to make any announcement in case any of these forward looking statements become materially incorrect in future or update any forward looking statements made from time to time by or on behalf of the Company.

Business Overview





We are the Interchange

 Through offering of facility of cargo transit from one mode to another through service offerings across Container Freight Stations (CFS's), Private Freight Terminal (PFT), Inland Container Depots (ICD's), Multimodal Logistics Parks

We are integrated for Exim & Domestic Movement

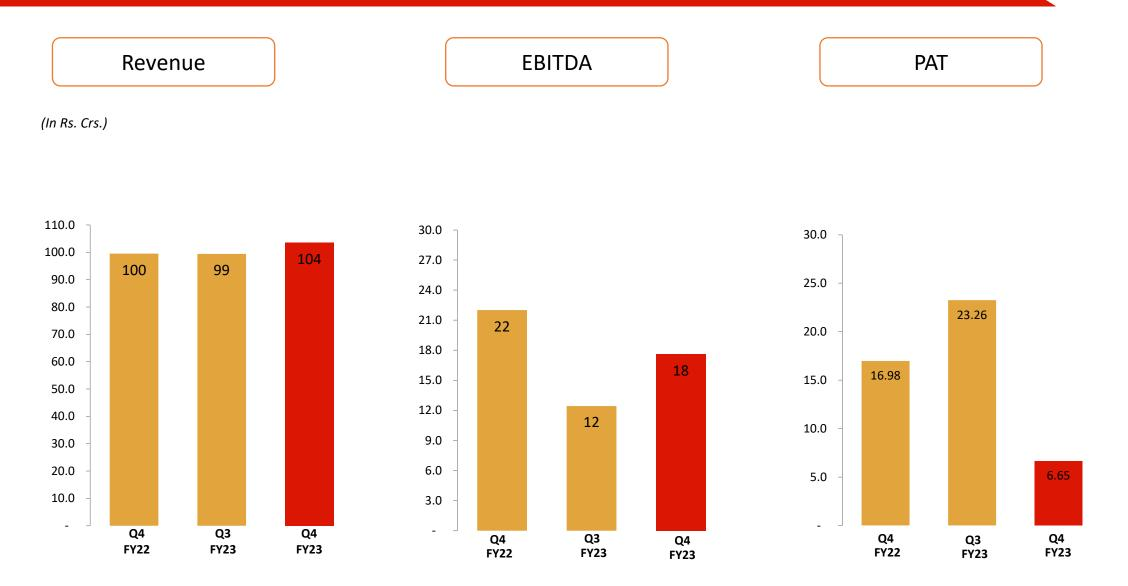
- Privilege of having a favourable location that cater to the gateway port of Nhava Sheva (JNPT)
- Having own Private Freight Terminal, facility of on-site Customs clearances, Bonded warehouses
- Rail ICD Morbi: Multimodal logistics park along with ICD Rail-PFT, equipped with unique combination of services under one roof

Delivering value at every turn

- Enhanced offerings like Multi-Modal Logistics Parks, Warehousing, Empty Container Depots, Cold Storage Chambers
- Consolidation of cargoes (LCL: Less than Container Load)
- Special arrangement for Hazardous Cargo's, inhouse Patho Lab
- Huge Area for parking & other ancillary services

Financial Highlights

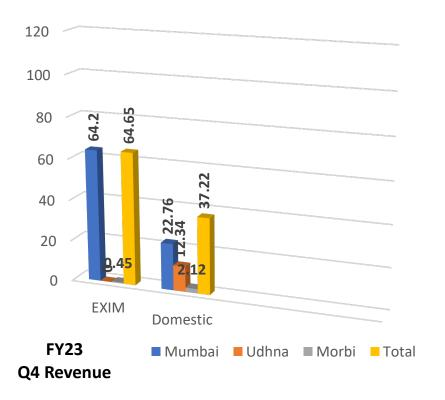


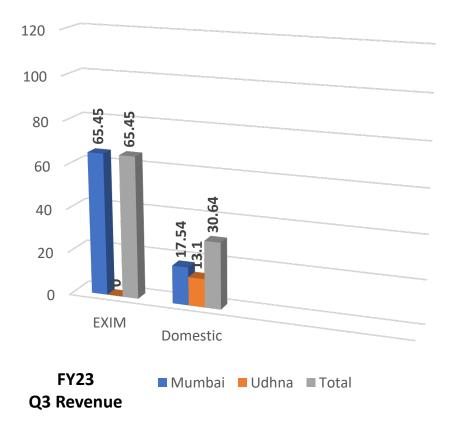


Revenue Highlights



(In Rs. Crs.)



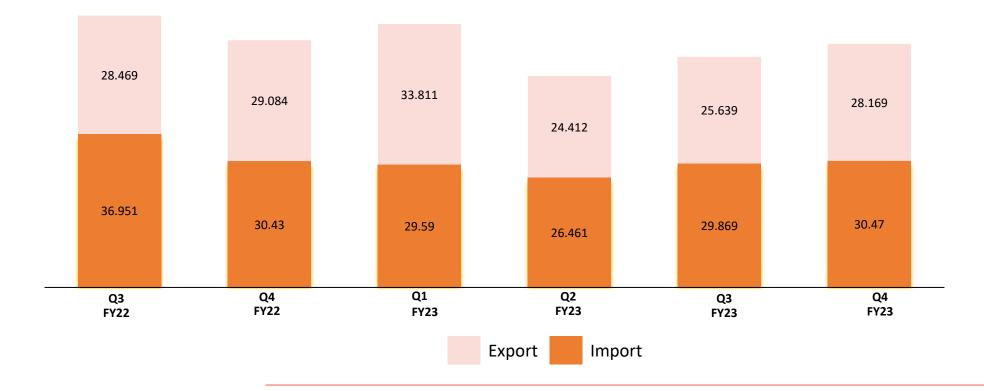


Volumes Rise



(Nos. of TEUs in '000)

Mumbai



PFT Movement



(Nos. of Trains)

Mumbai



7

P&L Statement – Q4FY23 & FY23



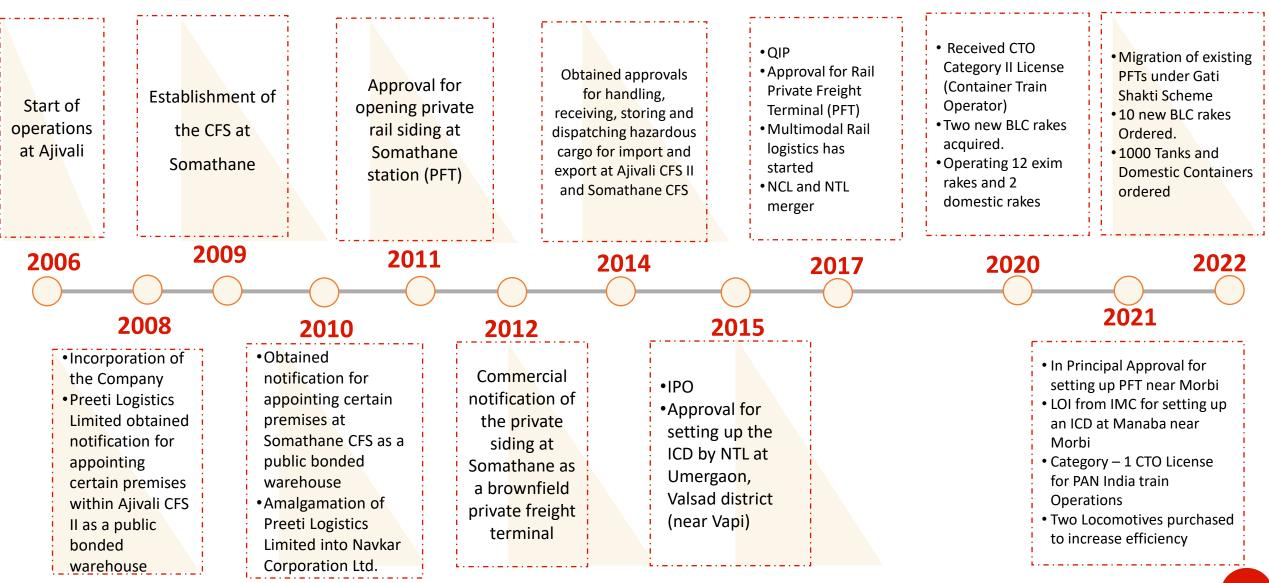
Particulars (Rs. Crs)	Q4 FY23	Q4 FY22	Y-o-Y	Q3 FY23	Q-0-Q	FY23	FY22	Y-0-Y
Revenue from Operations	103.55	99.52		99.39		441.52	453.14	
Other Operating Income	-	-		-		-	-	
Revenue from Operations (Net)	103.55	99.52	4.0%	99.39	4.0%	441.52	453.14	-2.6%
Operating Expenses	67.05	61.17		65.02		282.49	306.98	
Employee Expenses	6.21	2.85		8.59		24.68	18.08	
Other Expenses	12.66	13.49		13.34		47.59	38.41	
EBITDA	17.62	22.01	-20.0%	12.44	41.6%	86.76	89.67	-3.2%
EBITDA Margin	17.02%	22.12%		12.52%		19.65%	19.79%	
Other Income	2.86	0.53		3.35		8.16	2.82	
Depreciation	6.86	9.70		7.38		26.79	27.80	
EBIT	13.62	12.84		8.41		68.13	64.69	
EBIT Margin	13.2%	12.9%		8.5%		15.4%	14.3%	
Finance Cost	3.66	1.64		5.86		18.96	19.89	
Profit before Tax	9.96	11.19		2.55		49.16	44.80	
Тах	3.32	-5.79		-20.72		-4.77	7.04	
Profit after Tax	6.65	16.98	-60.8%	23.26	-71.4%	53.93	37.76	42.8%
PAT Margin	6.25%	16.97%		22.64%		11.99%	8.28%	

Balance sheet

Particulars (Rs. In Crores)		Mar-23	Mar-22
ASSETS			
1. Non Current Assets			
Property, Plant and Equipment		1579.70	2194.12
Capital Work-in-Progress		53.77	98.08
Investment Property		49.16	49.16
Intangible Assets		24.21	22.21
Financial Assets			
Others		2.60	11.16
Income Tax Assets (Net)		0.33	5.32
Deferred Tax Assets (Net)		28.14	26.29
Other Non Current Assets		108.89	38.85
	Sub Total – Non Current Assets	1846.80	2445.19
2. Current Assets			
Inventories		1.98	8.39
Financial Assets			
Trade Receivables		29.86	90.73
Cash and Cash Equivalents		91.48	2.99
Other Bank Balances other than cash		-	0.01
Loans		1.00	0.34
Others		0.22	5.00
Current Tax Assets (Net)		0.22	0.50
Other Current Assets		93.90	80.47
	Sub Total – Current Assets	218.65	188.43
	Total Assets	2065.45	2633.62

Particulars (Rs. In Crores)	Mar-23	Mar-22
EQUITY AND LIABILITIES		
Equity		
Equity Share Capital	150.52	150.52
Other Equity	1826.00	1731.62
Sub Total - Equity	1976.52	1882.14
LIABILITIES		
1. Non Current Liabilities		
Financial Borrowings		
Borrowings & Other Financial Liabilities	43.92	538.34
Provisions	7.28	7.48
Sub Total – Non Current Liabilities	51.20	545.82
2. Current Liabilities		
Financial Liabilities		
Borrowings	-	36.40
Lease Liabilities	0.04	6.14
Trade Payables		
Total outstanding dues of micro enterprises and small enterprises		2.62
Total outstanding dues of Creditors other than micro enterprises and small enterprises		15.75
Other Financial Liabilities	4.03	132.12
Other Current Liabilities	3.20	6.57
Provisions	4.22	6.06
Current Tax Liabilities (Net)	-	-
Sub Total – Current Liabilities	37.73	205.66
Total Equity and Liabilities	2065.45	2633.62

Key Milestones



COMMENCEMENT OF OPERATIONS

The Company has received Customs Notification No. 01/2023/CCP/JMR dated 28-02-2023 for the commencement of operations of Inland Container Depot(ICD) of Navkar Corporation Limited situated at Village Vadharva, Taluka-Maliya, Dist Morbi w.e.f. 01st March, 2023.

New ICD- at Manaba, latest pictures of ICD development

Shot on OnePlus

Shot on OnePlus



Board Of Directors





Shantilal Jayavantraj Mehta

Chairman & Managing Director



Nemichand Jayavantraj Mehta

Whole-time Director



Ashok Kumar Thakur Non-Executive Independent Director



Pooja Hemant Goyal

Non-Executive Independent Director



Sandeep Kumar Singh

Non-Executive Independent Director



Jayesh Nemichand Mehta Director





Mr. Shantilal J Mehta

Chairman



Mr. Nemichand J Mehta

Whole-time Director



Mr. Arun Sharma

Chief Executive Officer



Mr. Anish Maheshwari

Chief Financial Officer

Equipment Bank





Single Interface for our Clients (Multi-Modal **3**PL)



Bulk Cargo Movement

Using infrastructure of Navkar in strategic locations, movement of cargo in bulk by Indian Railway and private trains



 Vapi & Panvel PFTs Connected to DFCC having Early Mover Advantage on the (Delhi – Mumbai Industrial Corridor)



Warehousing – Domestic and Bonded

- Domestic and Exim Warehouses
- Requirement for warehousing prior shipment
- Packaging, fumigation, barcoding, packing, labelling carried out at warehouses
- Open and closed Bonded Warehouses



Customs & Plant and Quarantine facility

- Customs facility for the examination and clearing of cargo
- Units setup for inspection and approval of agro cargo at Panvel CFS



Consolidation

• 1,18,000 sq. ft. area for consolidation of Export Cargoes

3 PL

- Customized Solution
- Complex solution including IMPORT. EXPORT, Warehousing and Transportation
- Cross-docking, hub & spoke movement and value addition in warehouse
- Domestic Rail solution
- Seamless flow of information



Project Cargoes

- Well equipped to manage all over dimensional cargoes and out of gauge cargoes
- Constant cargo monitoring capabilities through surveillance systems to manage all cargoes including hazardous cargoes



Buffer Yard

- 5,000 Sq. ft. area designated as buffer area
- Facility dedicated to factory stuffed containers awaiting customs clearance
- Assists exporters by saving time and transportation cost



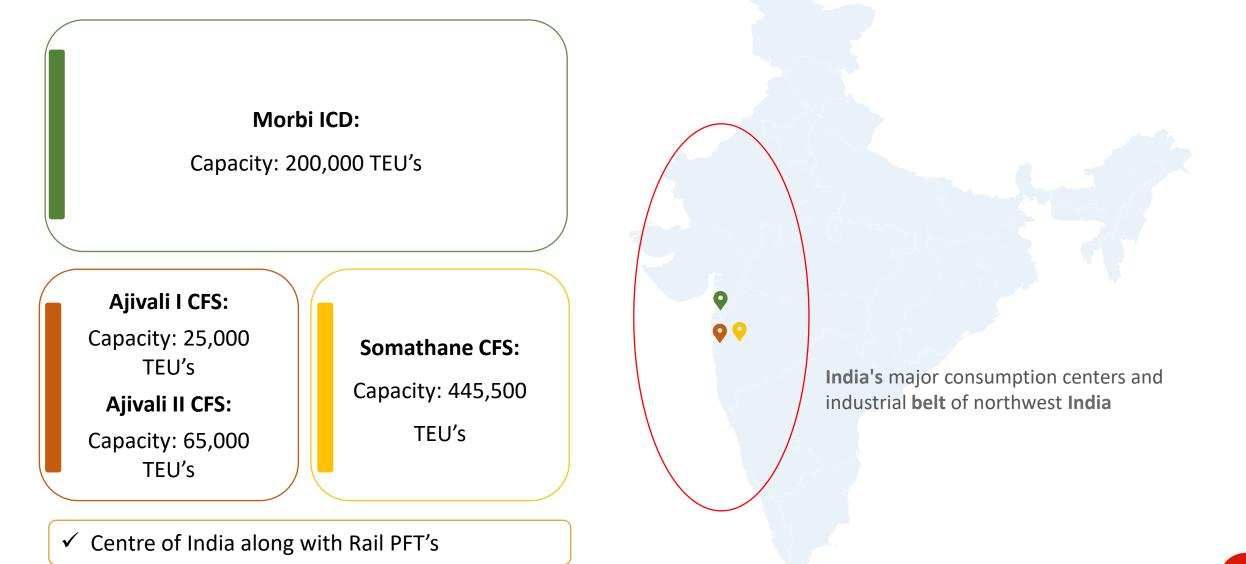
Empty Container Storage and Repair

- Ability to store ~10,000 TEUs of empty containers
- Coupled with maintenance & repair setup which assists shipping lines for a quick turnaround of containers



Facilities Strategically Located

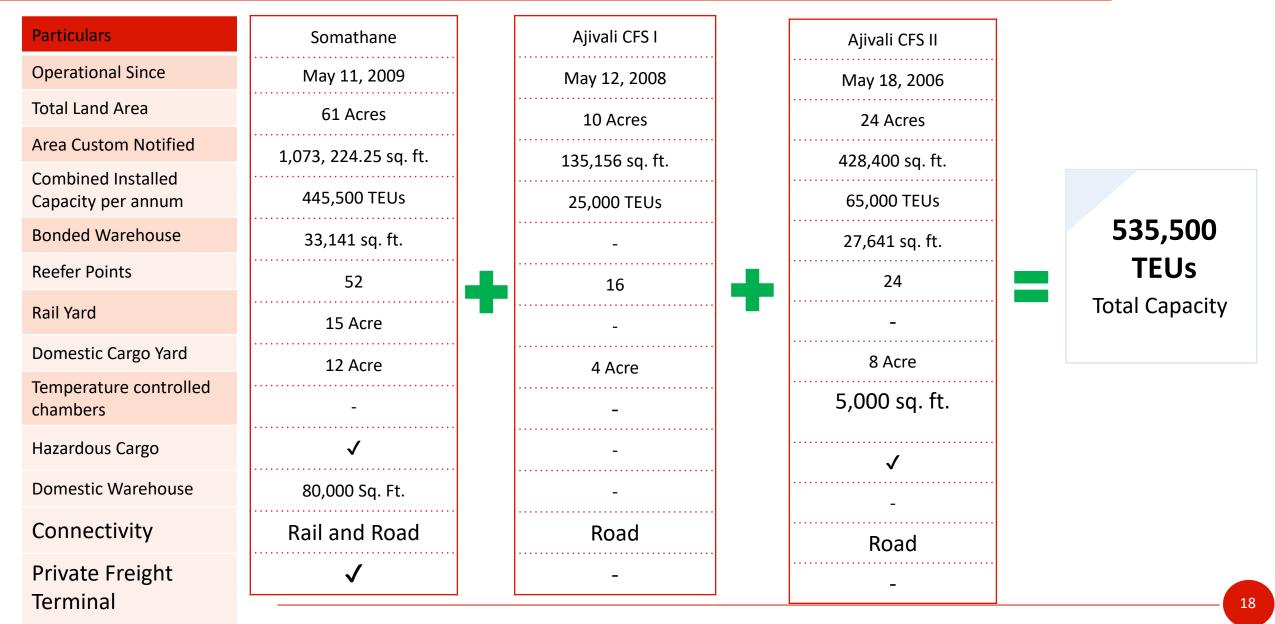




Maps not to scale. Maps not to scale. All data, information, and maps are provided "as is" without warranty or any representation of accuracy, timeliness or completeness

Container Freight Station & Multi-modal Logistics Park (Panvel)





Morbi ICD & Private Freight Terminal



Particulars Morbi ICD **Operational Since** Jan 18, 2023 142 acres Land Area 1,045,440 sq. ft. Area Custom Notified Installed Capacity per 200,000 TEUs annum **Bonded Warehouse Reefer Points** Temperature controlled chambers Hazardous Cargo \checkmark Rail and Road Connectivity

Private Freight Terminal

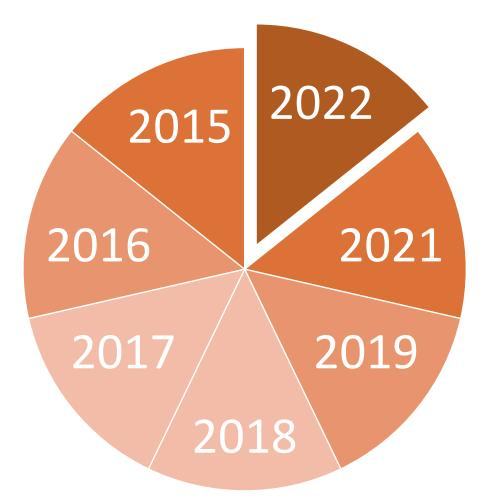
- Somathane PFT operational since 2012
- Link between Somathane CFS to Somathane Railway Station and Morbi ICD to Vadharva Railway Station
- Provides cargo Transport between JN Port and several inland destinations

Introduction of Direct Port Delivery : Battle for Boxes

Non-cleared & damaged containers are by default Delivery of the containers directly from the port moved to a JNPT-owned CFS terminals ✓ Since April 2018, customs have allowed all CFS to Containers hauled to factories without taking to the handle these damaged containers which account for CFS 10-20% of all DPD containers Assured clearance of cargo in less than **~65%** -DPD containers are resent to CFS 48 hours under DPD Because non-clearance within 48 hours ✓ Average time of seven days Voluntarily by importers if routed through a CFS Helps to: Introduction Impact CFS's handle about **70% imports and** Reduce dwell time of DPD to Navkar **30% exports**, as close to 70% exports transaction cost \checkmark move directly to port Logistic cost \checkmark Government is encouraging **private participation in** Containers to be evacuated from the terminal **rail freight** among other initiatives to help clear the within 48 hours, failing which the container is DPD cargo within 24 hours which is visible in the moved to a designated CFS improving PFT operations

Awards & Recognitions





2013

Awarded Certificate of Merit by the World Customs Organization, in 2013

2015

Winner of ICC Supply Chain Excellence Award 2015 in the category of CFS Management from the Indian Chamber of Commerce

2016

Container Freight Station Operator of the Year (Specific) at the 7th All India Maritime and Logistics Awards 2016

2018

CFS of the year 2018, awarded to the CFS based upon its growth, and volume during the financial Year

2017

Awarded for highest import deliveries of containers from JNPT during the year 2017-18 by Jawaharlal Nehru Port Trust

2019

CFS of the Year 2019, Awarded to the CFS based upon its growth, and volume during the Year

2021

CFS of the Year 2021, Awarded to the CFS based upon its growth, and volume during the Year

2022

CFS of the Year 2022, Awarded to the CFS based upon its growth, and volume during the Year

Key Strengths



Strategic Location

 ICD/Multi-modal logistics park/CFS strategically located close to NHs and connected to JNPT, Hazira and Mundra Port by road as well as through PFT

Leveraging Future Growth Opportunities

- PFT operations resulting in cost reductions and volume growth, after DFCC it will be more cost effective.
- Focus on multi-modal domestic container movement post DPD at JNPT to leverage existing infrastructure



Modern Infrastructure

- Total Area: 10.32 mn. sq. ft., of which 2.68 mn. sq. ft. is notified customs area
- Panvel CFS installed capacity: 535,500 TEUs pa
- Morbi ICD installed capacity : 200,000 TEUs pa
- Operates over 600 Commercial Vehicles and Commercial Equipments with RFID and GPS tracking systems

Customized Solutions

- Services like packing, labelling, bar-coding, palletizing, fumigation etc. are offered
- Repair & maintenance services are provided for container resulting in quick TAT

Experienced

Management Team

- Combined logistics experience of several decades
- Instrumental in designing & implementing operational strategies efficiently

Strong Clientele Relationship

- Most of our shipping & custom house clients are satisfied and are repeat customers
- Diversified portfolio: Import -57%, Export - 43%, volume as on 31st Dec, 2022

For further information, please contact:

Navkar Corporation Limited CIN: L63000MH2008PLC187146

Mr. Anish Maheshwari Chief Financial Officer anish@navkarcfs.com

www.navkarcfs.com

