

HFCL Limited

8, Commercial Complex, Masjid Moth, Greater Kailash - II,

New Delhi - 110048, India

Tel : (+91 11) 3520 9400, 3520 9500 Fax : (+91 11) 3520 9525

Web : www.hfcl.com

secretarial@hfcl.com

HFCL/SEC/23-24 July 27, 2023

The BSE Ltd.

1st Floor, New Trading Wing, Rotunda Building Phiroze Jeejeebhoy Towers, Dalal Street, Fort Mumbai – 400001

corp.relations@bseindia.com

Security Code No.: 500183

The National Stock Exchange of India Ltd.

Exchange Plaza, 5th Floor, C – 1, Block G Bandra – Kurla Complex, Bandra (E)

Mumbai – 400051

cmlist@nse.co.in

Security Code No.: HFCL

RE: Regulation 30 of the Securities and Exchange Board of India (Listing Obligations and Disclosure Requirements) Regulations, 2015 ("SEBI Listing Regulations").

Subject: Earnings' Presentation

Dear Sir(s)/ Madam,

This is in continuation to our earlier intimation dated July 26, 2023.

In terms of Regulation 30 read with Para A of Part A of Schedule III to the SEBI Listing Regulations, we hereby submit a copy of the Earnings' Presentation on, *inter-alia*, the Un-audited Financial Results of the Company for the 1st Quarter ended June 30, 2023, of the Financial Year 2023-24, both on Standalone and Consolidated basis, to be discussed during the Earnings' Call scheduled to be held on Thursday, July 27, 2023 at 02:00 p.m.

It may be noted that the Board of Directors of the Company has, considered and approved the aforesaid Financial Results of the Company, in its meeting held on July 26, 2023.

We request to take the above information on your records and disseminate the same on your respective websites.

Thanking you,

Yours faithfully,

For HFCL Limited

(Manoj Baid)

Senior Vice-President (Corporate) & Company Secretary

Encl: Earnings' Presentation





Investor..... Presentation

HFCL LIMITED



HFCL at a Glance



Strategic Priorities



Opportunity Landscape



Competitive Advantage



Social Governance



Financials





HFCL - At a Glance

A leading innovation - led technology enterprise

Integrated communication products and solutions provider

Innovative product offerings



Comprehensive digital network solutions



Indigenous defence products



Key Sectors



83% revenue contribution as on FY23

Telecom & Cable





15% revenue contribution as on FY23

Defense



2% revenue contribution as on FY23

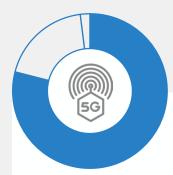
Railways

Largest market share in Optic Fibre Cable (OFC) supplies in India in FY22 and 2023

One of the largest manufacturers of Wi-Fi access points and Unlicensed band radios in India

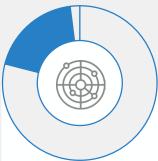
Leading technology company that offers end-to-end solutions establishing network required for defense communication in India

HFCL - Presence in Key Industries



Telecom and Cable

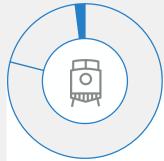
- One of the largest manufacturer and supplier of OFC in India
- Rolling out backbone and backhaul OFC & FTTH network for Reliance Jio across North India
- One of the leading technology companies that offer end-to-end solutions establishing network required for telecommunications, Defense communication and railway communication in India
- In-House designed, developed and manufactured Wi-Fi, UBR, switch products range witnessing traction in various countries.
 Over 350,000 units sold since inception to leading Telecom service providers
- Selected for Government's PLI scheme and eligible for Incentives upto INR 652.79 crores for manufacturing telecom products



Defense

Leading technology company that offers end-to-end solutions establishing network required for defense communication in India:

- Optical transmission backbone network
- Integrating a fibre network overlay with GIS maps, satellite images and commercial land base data for the Indian Defense forces
- Complete MPLS based dedicated communication network for Defense services
- Microwave broadband radio



Railways

Leveraging our telecommunications network experience as well as comprehensive project management capabilities to create modern communication and signaling systems for Metros, Mainline railways and Freight corridors

Product Offerings

Telecommunication **Products**











- 1. Point to Point and Point to Multipoint backhaul radio
- 2. Indoor & Outdoor Wi-Fi 5 and 6 Access Points
- 3. Cloud based Network management system
- 4. Ethernet L2/L3 Switches
- 5. Home Mesh Router

Defense Electronics Products









- 1. Thermal Weapon Sights (TWS)
- 2. Flectronic Fuses
- 3. High capacity radio relay
- 4. VMS & Video Analytics
- 5. Ground Surveillance Radar

Optic Fiber/ Optical Fibers Cables













- 1. Optic Fiber
- 2. Armoured and Unarmoured Cable
- 3. Micro Cable
- 4. Micro Module Cable
- 5. Ribbon Cable
- 6. FTTH Cable

Passive Connectivity **Solutions**











- 1. Cable Assemblies
- 2. High Density Cabinets
- 3. Fiber Termination Box
- 4. PLC Splitters
- 5. Joint Closures
- 6. Aerial/FTTH Accessories

Products Under Development



Telecommunication

- 5G Indoor & Outdoor FWA CPE
- 5G Macro Radio Unit Products (8T8R)
- 5G Indoor & Outdoor Small Cell (2T2R and 4T4R)
- Cell Site Router and Centralized Unit Aggregation Router
- Point-to-point and Point-to-Multipoint **UBRs**
- Wi-Fi 7 Access Points
- IBR Cable

Defense Communication & Electronics

Software defined radio

Network Solution Offerings



Public Telecommunication



Deployment of comprehensive solutions for building of wireless and optical telecommunications networks including Optical Transport Network, Rural GSM Network, Fiber to Home, In-building Solutions, Mobile Backhaul Networks.



Defense Communication



Optical Fiber Cable and Optical Transport Network



Internet Protocol Multi Protocol Label Switching Network



Fiber Monitoring & Management System



Microwave Broadband Radio



Railways Communication



Implementing IP based Video surveillance system (VSS) for railways

Manufacturing Facilities across India as on 31 March 2023





HYDERABAD, TELANGANA 2 facilities

- 5.2 mn fkm/annum Optic Fiber Cables
- 432k cable km/annum FTTH Cables
- 10 mn fkm/annum Optic Fiber production



HOSUR, TAMIL NADU

(Through subsidiary company HTL Ltd)

- 660kkm/annum Aramid Reinforced Plastic (ARP) Rods
- 504k km/annum Fiber Reinforced Plastic (FRP) Rods
- 2,700 MT/ annum Impregnated Glass Fiber Reinforcement (IGFR)
- 24k MT/ annum Polymer Compound

All above are raw materials for optical fibre cable



CHENNAI, TAMIL NADU

(Through subsidiary company HTL Ltd)

- 11.88 mn fkm/annum Optic Fiber Cables
- 270k cable km/annum FTTH Cables
- Passive connectivity solutions



VERNA, GOA

• 8 mn fkm/annum Optic Fiber Cables

Ongoing Projects



₹3,591.67+ cr

(USD 437.91+ mn) Current Order Book

- Rolling out backbone and backhaul Optical Fiber
 Cable & FTTH Network for Reliance Jio across
 Northern India
- Working on implementation of multiple hybrid projects for **BharatNet Phase-II** network, setting up OFC, GPON Radio networks, WiFi, and MW network
- Implementing contract received from State Water
 & Sanitation Mission (SWSM) for providing EPC
 services including provision for laying of Optical Fiber
 Cables, for execution of Rural Water Supply Network
 in Varanasi Revenue Division



₹1,846.57+ cr

(USD 224.92+ mn) Current Order Book

- Rollout of dedicated nationwide DWDM based optical transmission backbone network
- Integrating Fiber network overlay with GIS maps,
 satellite images and commercial land base data
- Planning, design and implementation of a nationwide
 IP backbone and access network
- End-to-end solution for multiple hybrid microwave broadband radio links in remote areas
- Security & Surveillance implementation with CCTV, surveillance access system and fire detection system at 300+ army locations



Railway Communication

₹656.92+ cr

(USD 80.01+ mn) Current Order Book

- Implementing telecom networks for greenfield domestic railway freight corridor projects which includes the eastern and western dedicated freight corridors
- Integrating communication network for metros & mainline railways
- Implementing video monitoring systems at ~600 railway Stations
- Integrating communication network for Kanpur,
 Agra, Mauritius and Dhaka Metro rail projects

HFCL Journey

Capacity Expansion

(2011 - 2019)

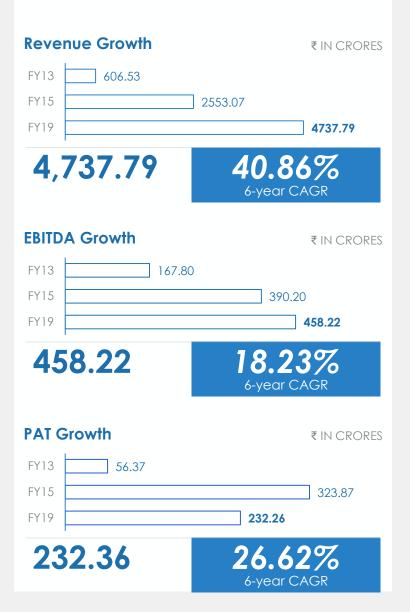
- Expanded Optical Fibre Cable capacity from 2.04 mn fkm to 18.5 mn fkm
- Strengthened project execution division for capitalizing on emerging opportunities from 4G network rollout; Bharatnet Projects; Defense and railway communication networks
- Commenced execution of Network for Spectrum (NFS) project to create an India-wide secure, multi-service and multi-protocol converged network based on exclusive and dedicated triservices optical transport backbone
- Set up manufacturing facilities for FRP / ARP / IGFR including cable accessories like Cable Assemblies, High density cabinets, Fibre Termination boxes, Joint closures and PLC splitters



Propelling HFCL to be one of the largest integrated telecom network solutions providers in India



HFCL in Numbers



HFCL Journey

Innovation Focused (2020 – 2023)

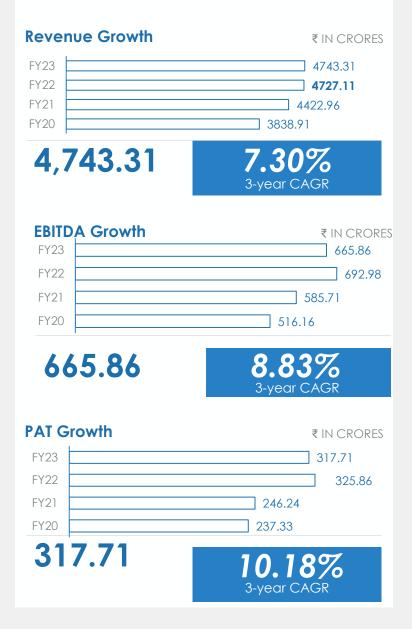
- Set up of Greenfield Facility for the manufacture of Optic Fibre with an annual capacity of 10mn fkm as backward integration
- One of the largest manufacturer and supplier of OFC (including FTTH) in India
- Further expanded optic fibre cable capacities from 18.5mn fkm to 25.08mn fkm
- Commissioned a facility for the manufacture of Wire Harness (Automotive and Aerospace)
- Establishment of 2 R&D centres in Bengaluru and Gurugram
- Entered into technology collaborations with Wipro, VVDN, IP infusion, NXP,
 Aprecomm, Metanoia, etc.
- Launched 5G Lab-as-a-Service, UBR, Switches and World's first Open source Wi-Fi 7
 Access point

(UNITS IN ₹ CRORES) (~USD 802.06 mn) **6584.71** Order Book as on 30th June 2023

0.25x

Debt-Equity Ratio (Improved from 0.48 in FY21)

HFCL in Numbers





Strategic Priorities



Expanding Product Portfolio











Expanding Product Portfolio



Significant investments for new product developments including Wi-Fi-7 enabled access points, point to point and point to multi-point backhaul radios, routers and switches, radio access and transport products. These products will be compatible with 5G networks.



Fresh initiatives to develop new types of optical Fiber cables for exports, alongside ensuring **high level of backward integration**



Development of software-defined radios, thermal weapon sights and ground surveillance radars







Expanding Global Reach




Exports constitute 17.71 % of total revenue in Q1FY24 and has grown at a CAGR of 88.02% in last three years



Established two new whollyowned subsidiaries in the Texas (USA) and Amsterdam (Netherlands) targeting incremental product demand globally and business operations expansion



Focused on new geographies, especially Europe, North
America and Africa as a focused potential market









Expanding Manufacturing Capabilities






Planned expansion of manufacturing capacity of Optical Fiber to **33.90 mn fkm p.a. from 10 mn fkm p.a.**





Setting up of new facility in NCR region for the manufacture of Telecom and Networking products







Focus on R&D




Establishment of 2 R&D centres in Bengaluru and Gurugram. Focus areas include 5G innovation and Telecommunication products.



Investing in **technology**, creating patent portfolio and indigenous R&D capability.



Investing in development of various use cases for taking advantage of 5G technology such as 5G Lab as a service







Shift in Revenue Mix



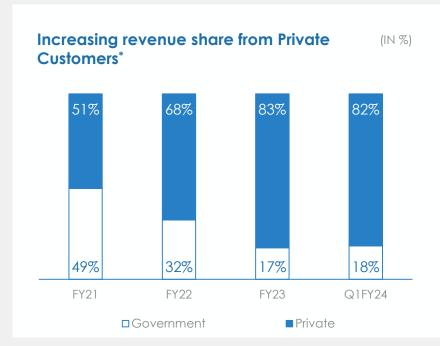
Increased business from Private Entities in alignment with **market demand**

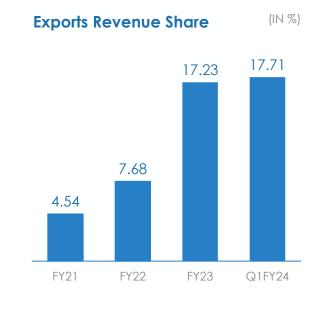


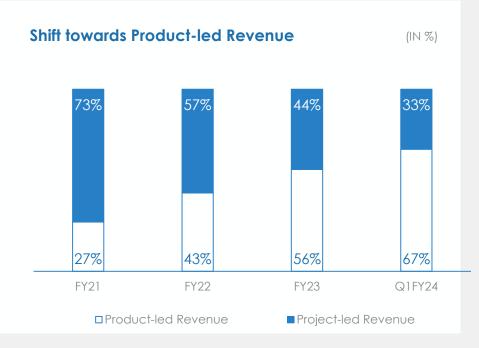
Increased focus on Export-led revenue generation by leveraging on global demand



Shift from Project-led revenue to Product-led revenue - Increase in product revenue will facilitate lower working capital, quicker realization and margin expansion







Key Partnerships & Stakeholders



Partnership for 5G Transport Products



Design Partner for Macro Radio, Wifi Access points, UBR, Cloud Management system, Element Management systems etc.



Partnership for Artificial Intelligence (AI) based Analytics.



Partnership for Switches



Partnership for 5G Small Cells



Partnership for 5G Small Cells



Partnership for 5G Transport products



















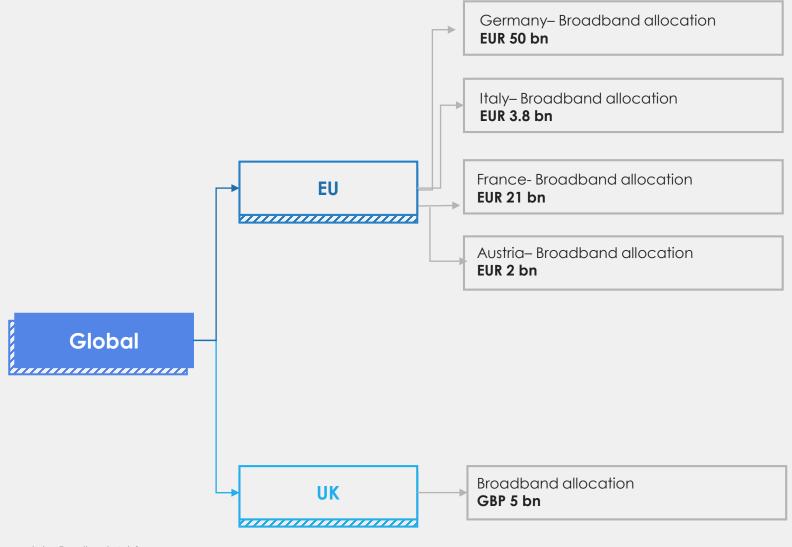








Global Opportunities – EU & UK



Germany - BMVI Nationwide Gigabit Plan

EUR 50 billion allocated for Fiber broadband deployments in Germany through 2025 to increase Fiber coverage from 5.4% of households to 50%. Of the total capital, EUR 12bn was committed by the federal government and rest from private capital sources.*

Italy - 1 Giga Plan

EUR 3.8 bn, allocated with the goal of providing connectivity at download speeds of 1 gigabit per second and upload speeds of 200 megabits per second, in grey areas by 2026.*

France - PFTHD (Plan France Très Haut Débit)

EUR 21 billion capital (of which EUR 13 billion to EUR 14 billion from public investments) aimed at covering the entire France, including all homes, businesses, and government offices, with high-speed broadband by 2025.*

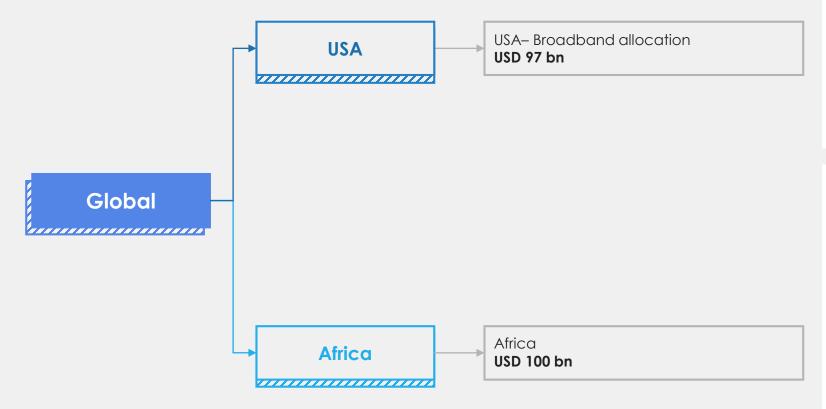
Austria - Symmetric Gigabit

The European Commission approved a EUR 2 billion aid scheme for Austria through the Recovery and Resilience Facility (RRF) to build passive infrastructure for fixed broadband access networks in areas with connectivity upto 100 Mbps

United Kingdom - Project Gigabit

GBP 5 billion capital allocated by the UK government to build next-generation gigabit broadband for over one million hard-to-reach homes and businesses with 85% coverage by 2025 and 100% by 2030.*

Global Opportunities – USA & AFRICA



USA

Under different federal programs, US is expected to distribute USD 97 bn of funding broadband infrastructure over the next 4-5 years. Main programs are Broadband Equity, Access and Deployment (BEAD) program (USD 42.5 bn) to support states expand the high-speed broadband service network, American Rescue Plan (USD 25 bn) to invest in affordable high-speed internet and connectivity

Africa

Less than a third of the population of Africa has access to broadband connectivity. As per World bank, Africa needs an investment of USD 100 bn by 2030 to provide universal, affordable, and quality broadband to all. Leading countries in Africa – South Africa, Nigeria, Ghana, Kenya, Ethiopia, Tanzania and others are attracting investments to expand the optical fiber network.

Source data: Feedback Advisory

Global Opportunities - 5G

Impact/Opportunity capitalization

Modernization requirement for transformation of transport network for 5G

Addressable product segment

5G Transport products

Portfolio under development

- Cell Site Router
- DU (Distributed Unit) Aggregation Routers
- CU (Centralized Unit) Aggregation Routers

Cumulative TAM (FY23-30)*

~USD **87.3** Bn

Compliant to 3GPP Release 16 and based on open standards like ORAN (Open RAN)

CSPs embracing ORAN to unlock innovation, for rapid roll out of innovative 5G services, and for supply chain diversity

5G RAN products

- 5G 8T8R/32T32R/64T64R Macro RU / mMIMO (Radio Unit)
- 5G 2T2R/4T4R Indoor Small Cell for FR1 (Sub 6 GHz) and FR2 (Millimeter Wave)
- 5G 2T2R/4T4R Outdoor Small Cell for FR1 and FR2
- FWA CPE (Indoor and Outdoor for FR1 & FR2)

~USD 281.8 Bn

5G ORAN space has multiple vendors and CSPs need SI services to certify interoperability & deliver end-to-end public/private 5G networks

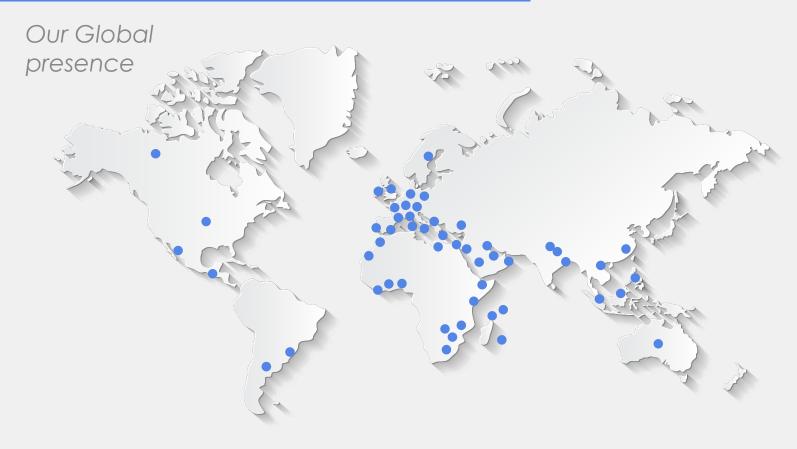
Enterprises and industry verticals seek E2E services to realize automated operations with 5G enabled use-cases powered by Data, Analytics and Al System Integration (SI) Services

- ORAN Integration Solution Provider
- Private 5G network for Enterprises
- 5G enabled solutions for specific industry verticals like Manufacturing, Defense, Railways, Smart Cities, etc
- Cloud based network management system


~USD 245.1 Bn

Source data: Feedback Advisory

HFCL as a Global Provider



- Operations in 45+ countries and 100+ clients globally
- Well established and long-term relations with domestic and foreign customers



4.54

FY21

- Distribution contracts across North America and Europe.
- Established subsidiaries in USA and Netherlands to cater to global demand, expand business operations
- Exports to Revenue Ratio has increased to 17.71% in Q1FY24 compared to 4.54% in FY21

Domestic Telecom Market Opportunities (Except 5G)

Opportunity

Growth Driver*

BharatNet Project

HFCL aided in deployment of Phase II which we believe makes us a **preferred prospective partner for Phase III**

For FY24, the spending from the USOF is pegged at Rs 10,400 crore, over three times higher than the revised estimates for FY23. Currently, a major allocation of the USOF goes towards the BharatNet project

Increased Domestic demand for OFC for dedicated Right of Way (RoW) along the greenfield highways

The National Highway Authority of India (NHAI) is likely to spend USD 1.5-2.0 bn to develop dedicated Right of Way (RoW) for Optical Fibre Cable along the greenfield and brownfield highway over the next 3-4 years.

Increased Fiber to the Home (FTTH) Demand

Increased adoption of FTTH Services and emphasis on

Rural Broadband penetration seen as growth and margin expansion enablers

Network Expansion by **BSNL**

The Government has approved the third revival package of USD 10.79 bn in June, 2023 as budgetary support towards spectrum. To boost the 4G and 5G infrastructure BSNL is expected to spend USD 1-2 bn each year over the next 4-5 years (around USD 6-8 bn).



~USD 16.1 bn TAM across FY23-FY30 for OF/OFC and Accessories*



~USD 18.2 bn TAM FY23-FY30 for Telecom Equipment *

Source data: Feedback Advisory

Significant OFC-related Project Opportunities

National Broadband Mission

Under National Broadband Mission as on 31 March 2023.

- Fiberization (lakh Kms) cumulative, was 37.26 Lakhs kms with the target of 50 Lakhs kms by FY 2025;
- 7.6 Lakhs towers were installed with the target of 15 Lakhs towers by FY 2025

High Bandwidth Demand resulting into High Fiberization of Towers

Newly launched 5G expected to increase bandwidth demand resulting into higher tower fiberization. It is expected that tower fiberization will cross 70% from the current level of 38.06% as of 31 March 2023, acting as a demand driver for Optical Fiber Cables (OFC Networks) and related solutions in the coming years

BharatNet Phase III

BharatNet is the world largest rural broadband project connecting 250,000-gram panchayats across the country.

For BharatNet, we completed the deployment of 7843 Km of OFC Network in Punjab and 7,733 Km in Jharkhand in BharatNet Phase -II and has been pivotal in bringing broadband connectivity to 3,200 villages in Punjab and 1789 villages in Jharkhand.

For FY24, the spending from the Universal Service Obligation Fund (USOF) is pegged at Rs 10,400 crore, over three times higher than the revised estimates for FY23. Currently, a major allocation of the USOF goes towards the BharatNet project

- Government of India expected to invest USD 10-12 Bn each year towards boosting the telecom infrastructure over the next 4-5 years (around USD 50 Bn by FY30)
- Estimated spend of USD 1.5-2.0 bn for OFC spend along highways for next 3 to 4 years

Source data: Feedback Advisory

Domestic Market Opportunities - 5G

expected to come up in India to

MW by the end of 2025

increase the overall capacity by 1,000

Opportunity	Growth Drivers	Portfolio under development	Cumulative TAM (FY23-30)*
Networking product Demand	 5G is expected to account for around 60 per cent of total mobile subscribers by FY2028 and 1,250 mn by FY 2030. Smartphone users are forecast to consume 65 GB of data per month on average by FY2030 	 Cell Site Router DU (Distributed Unit) Aggregation Routers CU (Centralized Unit) Aggregation Routers 	~USD 7.4 Bn
RAN product demand	 Jio plans to install 5G in 100 million homes through FWA over the next 4- 5 years Public Wi-Fi services will be offered nationwide through Public Data Offices (PDOs) 	 5G 8T8R/32T32R/64T64R Macro RU / mMIMO (Radio Unit) 5G 2T2R/4T4R Indoor Small Cell for FR1 (Sub 6 GHz) and FR2 (Millimeter Wave) 5G 2T2R/4T4R Outdoor Small Cell for FR1 and FR2 FWA CPE (Indoor and Outdoor for FR1 & FR2) 	~USD 20.6 Bn
System Integration (SI) Service demand	 Indian enterprises expected to increase on 5g use cases spend including smart manufacturing, immersive content and cloud gaming Over 45 new data centres are expected to some up in India to 	 ORAN Integration Solution Provider Private 5G network for Enterprises 5G enabled solutions for specific industry verticals like Manufacturing, Defense, Railways, 	~USD 18.6 Bn

Source data: Feedback Advisory

HFCL Limited | Investor Presentation July 2023

Smart Cities, etc.

Cloud based network management system

Domestic Defense Market Opportunities

Opportunity

Growth Driver

Cumulative TAM (FY23-30)

Efforts to Modernize Indian
Defense networks and systems
and provide a boost to local
manufacturers

 The Indian Defense capital expenditure was USD 19.0 Bn in FY 23 and is expected to reach USD 40.2 Bn by FY 30

- Record 75 per cent of the defence capital procurement budget has been earmarked for domestic industry in Financial Year (FY) 2023-24, up from 68 per cent in 2022-23.
- Import reduction from 65% by FY28 to 30% by FY32 on the back of initiatives like Aatmanirbhar Bharat, Make in India.
- Government listed a total of 310 items to be produced indigenously

~USD 2.8 Bn

Electronic fuses



~USD 30.6 Bn

Electro-Optics



Improved Market Expansion Opportunities

The Government of India has liberalized FDI under an automatic route up to 74 per cent and up to 100 per cent through the Government route

~USD 1.00 Bn
Software defined radio (SDR)



Source data: Feedback Advisory

Domestic Railway Market Opportunities

Projects Available*

Growth Drivers &
Overall Project Costs*

Cumulative TAM (FY23-30)*

Dedicated Freight Corridors – Greenfield projects with 3 corridors 3 Dedicated Freight corridor projects with capital cost of USD 25 bn

USD 0.85 Bn

Modernisation of signalling & telecommunication in Indian Railways

Automation of 15k kms rail signaling Train Collision Avoidance System 'KAVACH' to be installed on 37,000 km. An overall investment of INR 700 bn (USD 8.5 bn) was unveiled recently and is likely to be implemented over the next 5-7 years

USD 0.97 Bn

~35 global Metro Rail projects in execution, planning and proposed stage Overall Metro projects worth USD 40 bn spread over the next 2-10 years

USD 3.0 Bn

8 RRTS projects proposed, 3 being considered for immediate implementation 2 in financial approval stage

USD 0.4 Bn





Source data: Feedback Advisory

Market Opportunity at a Glance

	Cumu FY 23-30		% C. FY 2	
Telecom Products	Global	Domestic	Global	Domestic
A) OFC/OFC Accessories	189.39	16.10	≈7.19%	≈11.30%
B) 5G Products				
Networking Products	87.28	7.44	≈47.24%	≈58.63%
RAN Products	281.83	20.60	≈38.50%	≈72.64%
System Integration (SI) Service demand	245.06	18.57	≈23.11%	≈65.49%
C) Telecom Equipment (Except 5G)	840.10	18.23	≈8.86%	≈9.62%
Defense Products				
Electronic Fuses	32.44	2.84	≈16.52%	≈7.57%
Electro-Optics	170.51	30.64	≈7.57%	≈14.04%
SDR	83.40	1.00	≈8.45%	-
Railway Communication	5.20	2.20	-	-

Takeaways - Opportunities for HFCL to capture larger share in a growing market



Why is HFCL Preferred? (1/2)



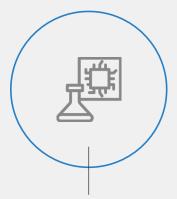
Market Leader

- One of the largest manufacturers of Optical Fiber
 Cable in India
- One of the largest manufacturers of Wifi Access points and UBR along with other telecom products in India



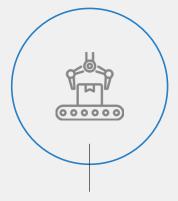
Long term customer relationship

 Partner for Reliance Jio in North India for rolling out of backbone and backhaul of OFC and FTTH network



In-House R&D

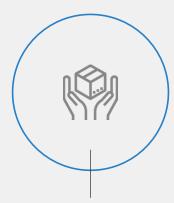
- Tech centric R&D driven company
- 236 strong R&D team as of 31 March 2023
- 2 R&D centres at Bengaluru, and Gurugram
- R&D partnership with reputed Companies
- 5G product portfolio developed inhouse



Integrated Manufacturing

Manufacturing key products under one roof

- Optical Fiber Cable
- Optic Fiber
- FTTH cables
- FRP Rods/ARP Rods/IGFR Yarns
- Polymer Compound
- Passive Connectivity Solution Products
- Telecom and Networking Products manufacturing currently through OEM Partners



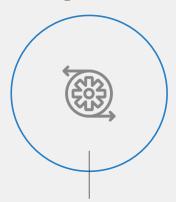
End to End Network Provider

Proven capabilities under same roof for

- Executing concept to completion of projects
- Delivering products

Aiming to be at the forefront of Global Technological revolution through innovation

Why is HFCL Preferred? (2/2)



Backward Integration

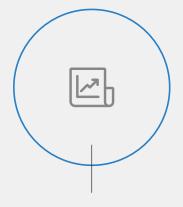
Key raw materials produced inhouse thereby acting as higher margin drivers

- Optical Fiber
- Polymer Compound
- FRP Rods/ ARP Rods/ IGFR Yarns



Healthy Financials

- Debt: Equity Ratio of 0.25x
- Signifies Low credit risk and comfortable capital structure



Strong Order Book

- Strong Order Book of
 ₹ 6584.71 crores diversified across Telecom, Defense and Railways
- Providing revenue visibility
 for the medium term



- Exports increased to 17.71% of revenue in Q1FY24 compared to
 - 4.54% in FY21
- Established subsidiaries in USA and Netherlands for marketing its products globally

Building the Network Highway to power Indian and global communication infrastructure



ESG as a Prime Directive

Reduced Energy Consumption

- Replacement of conventional lighting by LED across facilities and offices
- Sustainable manufacturing through initiatives such as installation of high efficiency compressed air suction devices reducing noise and usage of compressed air

Improved Waste Management

 Partnership with Greentek Reman for e-waste management





Sustainable Packaging

- Utilization of corrugated paper sheet instead of plastic during the process of packaging and reengineering of packaging drums to save wood and fuel
- Paperless data recording in Optical Fiber and Cables testing, recording being directly from the test equipment to the PC via software.

Improved Water Management

- Continuous water recycling in both Goa and Hyderabad manufacturing facilities through an efficient recycling process, reducing freshwater consumption.
- 15 KL/day and 30 KL/day Sewage Treatment Plants (STP) for recycling wastewater for gardening purposes both at Hyderabad and Goa Plant respectively.
- Constructed a rainwater harvesting system and a green landscape at Hyderabad.

CSR: Giving Back to Society

Healthcare Aid

- Running Mobile Medical units at different locations for providing preventive healthcare facilities in remote greas.
- Providing support for Corrective surgeries and open heart surgeries at St. Stephen's Hospital,
 New Delhi, All India National Foundation, and its Clinical Research and Medical Care wing, i.e.
 National Heart Institute, Delhi respectively.

₹ 35 Cr.

CSR Spend across 9 years





Education Initiatives (Past and current)

PROJECT SAMARTH:

- Adopted specially-abled children and providing grants for their education.
- Education & prevention of malnutrition amongst street children
- Providing Computer Skill Training to the underprivileged youth at our Computer Learning Centers in Ghazipur (U.P.)
- In education, our project PEHAL helped students continue their education through smart classes in Ghaziabad, Churu and Ghazipur

Old Age Care

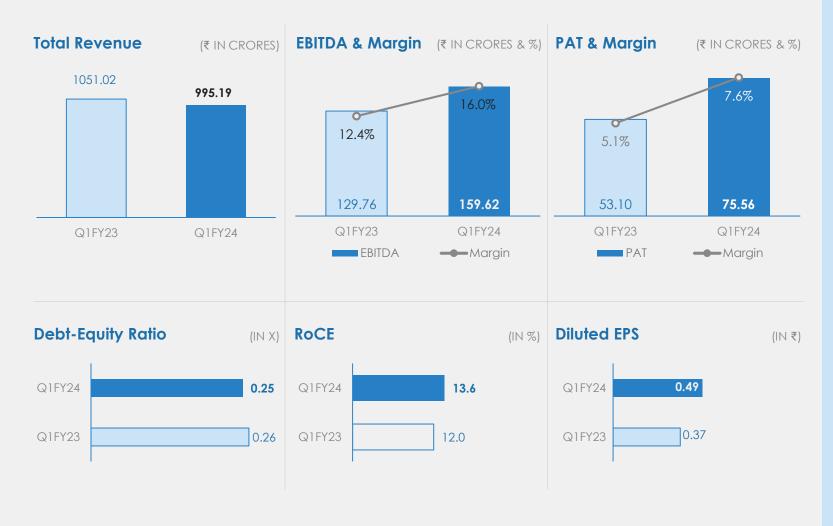
 Provided assistance to SHEOWS (Saint Hardyal Educational and Orphan Welfare Society, Delhi), an Old Age Home that provide care for approximately 500 abandoned senior citizens, by supplying food items as needed

Societal Welfare (Past)

 Welfare for Stray Animals – Aimed at providing food and shelter facilities for stray animals



Q1FY24 Key Highlights - Consolidated



- Signed MoU with BEL to collaborate and develop solutions to address the requirements in the sectors like Defence, Telecom & Railways.
- Bagged orders from Reliance worth ~ ₹
 411.51 Crores for supply of optical fibre cables and point-to-point unlicensed band radios.
- Bagged order from Delhi Metro Rail
 Corporation worth ~ ₹ 80.92 Crores.
- Marked our presence in various key Global events i.e, Mobile World Congress 2023, GITEX Africa 2023, ANGA COM and FTTH Council Europe 2023.

Q1FY24 - Consolidated Profit & Loss Statement

Particulars (₹ IN CRORES)	Q1FY24	Q4FY23	Change Q-o-Q	Q1FY23	Change Y-o-Y
Revenue from Operations	995.19	1432.98	-30.55%	1051.02	-5.31%
Other Income	13.17	13.74		13.23	
Total Income	1008.36	1446.72	-30.30%	1064.25	-5.25%
Total Expenses	848.74	1278.55		934.49	
EBITDA	159.62	168.17	-5.08%	129.76	23.01%
EBITDA Margin (%)	16.04%	11.74%	430 Bps	12.35%	369 Bps
Depreciation	20.90	21.44		20.08	
Finance Cost	36.30	37.92		37.80	
Share of net profits / (loss) of JV's accounted using equity method	0.11	0.12		(0.93)	
Exceptional Items	-	-		-	
PBT	102.53	108.93	-5.88%	70.95	44.51%
PBT Margin (%)	10.30%	7.60%	270 Bps	6.75%	355 Bps
Tax	26.97	30.25		17.85	
Profit after Tax	75.56	78.68	-3.97%	53.10	42.30%
PAT Margin (%)	7.59%	5.49%	210 Bps	5.05%	254 Bps
Other Comprehensive Income	(0.92)	2.34		0.24	
Total Comprehensive Income	74.64	81.02	-7.87%	53.34	39.93%
EPS (Diluted ₹)	0.49	0.52		0.37	



Led by an Experienced Management Team (1/2)















RAJESH JAIN

Executive President (Telecom EPC Projects)



COL B B SINGH

Executive President (Defense Products)



JAYANTA DEY
Executive President (5G Business)

Led by an Experienced Management Team (2/2)



DEVENDER KUMAR

Executive President (Project Delivery)



JOCHEN ARMS
Vice President, Sales (DACH, Europe)
(OFC)



SANJAY VITHALRAO JORAPUR President – (Human Resources)



NAND LAL Garg
President (Supply Chain)







ANDREW WESTERMAN
Vice President, International Sales
(Communication Products)



ROB GILBERT

Country Manager (OFC

Sales) – UK, Ireland

Governed by an Experienced Board

01 MAHENDRA NAHATA Promoter and Managing Director 02 AJAI KUMAR Independent Director 03 **BHARAT PAL SINGH** Independent Director 04 SURENDRA SINGH SIROHI Independent Director 05 TAMALI SEN GUPTA Independent Director 06 ARVIND KHARABANDA Non-Executive Director 07 RANJEET MAL KASTIA Non-Executive Director









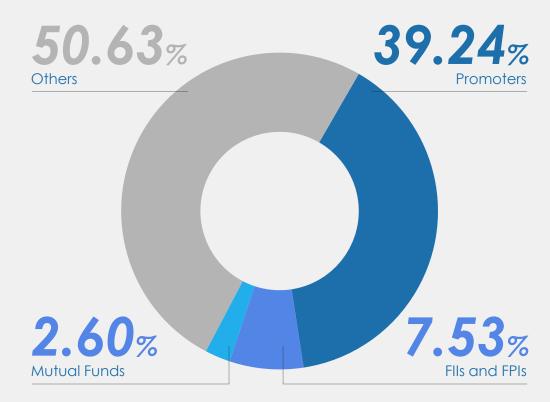




Shareholders' Information

Share Information (AS ON June 30, 2023)	
NSE Ticker	HFCL
BSE Ticker	500183
Market Cap (₹ Crores)	8,944.41
% free-float	82.47%
Free-float market cap (₹ Crores)	7,376.45
Shares Outstanding	1,37,77,58,321
3M ADTV (Shares)	56,96,432
3M ADTV (₹ Crores)	37.94
Industry	Telecommunications – Equipment & Solutions

HFCL in Numbers as on 30 June 2023



Abbreviations / Description

Abbreviation	Description	Abbreviation	Description		
3GPP	3 rd Generation Partnership Project	M.8O	Operating & Maintenance		
ARP	Aramid Reinforced Plastic	OFC	Optic Fiber Cable		
CAGR	Compounded Annual Growth Rate	Order Book	Order book comprises anticipated revenues from the unexecuted portions of existing contracts (including signed contracts for which all pre-conditions to entry into force have been met & letters of		
СРЕ	Consumer Premises Equipment				
DPEPP	Defense Production & Export Promotion Policy		acceptance issued by the customer prior to execution of the final		
DU/ CU	Distributed Unit / Centralized Unit Aggregation Router		contract)		
Aggregation Routers		PAT	Profit after Tax		
EPC	Engineering, Procurement and Construction	PLI	Production Linked Incentive		
Fkm	Fiber kilometres	R&D	Research & Development		
FRP	Fiber Reinforced Plastic	RAN	Radio Access Network		
FTTH	Fiber To The Home	RF Front End	Radio frequency front end		
FTTx	Fiber To The x	RoCE	Return on Capital Employed		
FWA	Fixed Wireless Access	RoW	Right of Way		
GIS map	Geographic Information System map	RRTS	Rapid Rail Transit System		
IGFR	Impregnated Glass Fiber Reinforcement	UBR	Unlicensed Band Radio		
OEM	Original Equipment Manufacturer	VSS	Video Surveillance System		
MMU	Mobile Medical Unit				
MPLS	Multi-Protocol Label Switching				

Consolidated Profit & Loss Statement

Particulars (₹ IN CRORES)	FY21	FY22	FY23
Revenue from Operations	4,422.96	4,727.11	4,743.31
Other Income	36.13	42.91	47.18
Total Income	4,459.09	4,770.02	4,790.49
Total Expenses	3,873.38	4,077.04	4,124.63
EBITDA	585.71	692.98	665.86
EBITDA Margin (%)	13.21%	14.66%	14.04%
Depreciation	68.63	78.25	82.97
Finance Cost	176.09	166.40	152.19
Share of net profits / (loss) of JV's accounted using equity method	-	0.16	(0.09)
Exceptional Items	4.13	6.38	-
PBT	336.86	442.11	430.61
PBT Margin (%)	7.62%	9.35%	9.08%
Tax	90.62	116.25	112.90
Profit after Tax	246.24	325.86	317.71
PAT Margin (%)	5.57%	6.89%	6.70%
Other Comprehensive Income	4.96	1.71	1.55
Total Comprehensive Income	251.20	327.57	319.35
EPS (Diluted ₹)	1.87	2.38	2.18

Consolidated Balance Sheet

Equities & Liabilities (₹ IN CRORES)	FY21	FY22	FY23
Total -Shareholder Funds	1,923.47	2,818.37	3,144.14
NON CURRENT LIABILITIES			
(A) Financial Liabilities			
(i) Borrowings	250.78	121.25	110.37
(ii) Other Liabilities	54.97	19.34	6.20
(B) Other Non Current Liabilities		34.74	69.72
Total - Non – Current Liabilities	305.75	175.33	186.29
CURRENT LIABILITIES			
(i) Borrowings	668.84	621.55	637.94
(ii) Other Liabilities	2317.74	1556.21	1,504.22
Total – Current Liabilities	2,986.58	2,177.76	2,142.16
GRAND TOTAL - EQUITIES & LIABILITES	5,215.80	5,171.46	5,472.59
Assets (₹ IN CRORES)	FY21	FY22	FY23
(A) Tangible Assets	475.49	536.16	574.91
(B) Goodwill	26.17	26.17	26.17
(C) Other Intangible Assets	42.17	74.10	215.31
(D) Investment in Associates / JV		11.66	18.57
(E) Financial Assets			
(i) Trade receivables	444.83	595.61	423.11
(ii)Other Financial Assets	52.35	85.94	92.82
(F) Other Non Current Assets	24.96	22.52	39.55
Total - Non – Current Assets	1,065.97	1,352.16	1,390.44
(A) Inventories	435.26	573.38	757.85
(B) Financial Assets			
(i)Trade Receivables	2,610.99	1,895.94	1,886.11
(ii)Cash & Bank Balances	306.44	528.24	322.59
(iii)Others-Advances	461.81	386.31	533.57
(iv)Others	17.66	34.84	33.87
(C) Other Current Assets	317.77	400.59	548.16
Total – Current Assets	4,149.83	3,819.30	4,082.15
GRAND TOTAL – ASSETS	5,215.80	5,171.46	5,472.59



^{**} Low RoCE in FY22 / FY23 is due to fund raise in December 2021. The Company is in the process of creating capabilities and expanding capacities, which are expected to start reflecting operationally through increased revenue and improved margins from FY24-25 onwards



Thank you

Corporate Office

8, Commercial Complex, Masjid Moth, Greater Kailash Part 2, New Delhi, Delhi - 110048

Amit Agarwal

HEAD – INVESTOR RELATIONS **HFCL Limited**

Tel: +91-11-3520 9400 Email: ir@hfcl.com



Disclaimer

This presentation ("Presentation") does not constitute a prospectus, offering memorandum or an offer, or a solicitation of any offer, to purchase or sell any securities.

This presentation should not be considered as a recommendation that any investor should subscribe to or purchase any securities of HFCL Limited ("Company") or its subsidiaries (collectively, the "Group") and should not be used as a basis for any investment decision.

The information contained in this presentation is only current as of its date and has not been independently verified. The Group will not update you in the event the information in the presentation becomes stale. Moreover, both express or implied representation or warranty is made as to, and no reliance should be placed on, the accuracy, fairness or completeness of the information presented or contained in this presentation.

None of the Group or any of its affiliates, advisers or representatives accept any liability whatsoever for any loss howsoever arising from any information presented or contained in this presentation. Furthermore, no person is authorized to give any information or make any representation which is not contained in, or is inconsistent with, this presentation. Any such extraneous or inconsistent information or representation, if given or made, should not be relied upon as having been authorized by or on behalf of the Group.

This presentation is highly confidential, being given solely for your information and for your use, and may not be copied, reproduced or redistributed to any other person in any manner. The distribution of this presentation in certain jurisdictions may be restricted by law. Accordingly, any person in possession of this presentation should inform themselves about and observe any such restrictions.

This presentation contains certain statements of future expectations and other forward-looking statements, including those relating to the Group's general business plans and strategy, its future financial condition and growth prospects, and future developments in its sectors and its competitive and regulatory environment. In addition to statements which are forward looking by reason of context, the words 'may', 'will', 'should', 'expects', 'plans', 'intends', 'anticipates', 'believes', 'estimates', 'predicts', 'potential' or 'continue' and similar expressions identify forward looking statements. All forward looking statements are subject to risks, uncertainties and assumptions that could cause actual results, performances or events to differ materially from the results contemplated by the relevant forward looking statement. The factors which may affect the results contemplated by the forward looking statements could include, among others, future changes or developments in (i) the Group's business, (ii) the Group's regulatory and competitive environment, and (iii) political, economic, legal and social conditions in India or the jurisdictions in which our Group operates.