

### Date: 17th August, 2016

| То,                           | То,  | То,                                 |  |
|-------------------------------|--|-------------------------------------|--|
| The Manager,                  | The Department of Corporate                                | The Secretary,                      |  |
| Listing Department,           | Service, Ahmedabad Stock                                   |                                     |  |
| National Stock Exchange of    | Bombay Stock Exchange                                      | Limited,                            |  |
| India Limited,                | Limited,   | Kamdhenu Complex, Opp.              |  |
| Exchange Plaza, C-1, Block-G, | Phiroze Jeejeebhoy Tower,                                  | Sahjanand College, Nr. Polytechnic, |  |
| Bandra - Kurla Complex,       | Dalal Street, Mumbai – 400 001. Panjarapole, Ahmedabad – 3 |                                     |  |
| Bandra (E), Mumbai – 400 051. |  |                                     |  |
| Scrip Code - LINCOLN          | Scrip Code - 531633  | Scrip Code - 32428                  |  |

Dear Sir,

### SUB.: INVESTOR PRESENTATION ON UNAUDITED FINANCIAL RESULT FOR 01 - 2016-17.

With reference to the above mention subject, we attached herewith Investor Presentation on Unaudited Financial Result for the first quarter of 2016-17 i.e. 30<sup>th</sup> June, 2016.

CEUT

Kindly acknowledge the receipt of the same.

Thanking you,

Yours faithfully, FOR LINCOLN PHARMACEUTICALS LIMITED

(DIRECTOR / AUTHORISED SIGNATORY)

Encl: As above

Regd. Offoce : "Lincoln House", Science City Road, Sola, Ahmedabad-380 060. Gujarat, India Phone : +91-79-6777 8000 | Fax : +91-79-6777 8062 E-mail : info@lincolnpharma.com | Website : www.lincolnpharma.com CIN : L24230GJ1995PLC024288 Factory : 10, 12, 13, Trimul Estate, Near Khatraj Chokadi, P.O. Khatraj-382721. Ta. : Kalol, Dist. Gandhinagar, (Guj.)

Phone : 02764-665000 E-mail : khatraj@lincolnpharma.com / lincoln\_khatraj@rediffmail.com



Providing Affordable and Innovative medicines for healthier lives

**Q1 FY2017 Earnings Presentation August 2016** 

# **Highlights**

## Q1 FY2017 vs. Q1 FY2016

- Net Revenue of Rs. 927 million, up 22.5%
- EBITDA of Rs. 181 million, up 57.7%
  - EBITDA margin of 19.5% up 436 bps
- PBT of Rs. 146 million, up 75.1%
  - PBT margin of 15.7% up 472 bps
- PAT of Rs. 109 million, up 67.2%
  - PAT margin of 11.8% up 315 bps
- Total Debt of Rs. 711 million
  - Total Debt / Equity of 0.5x and Net Debt to LTM EBITDA of 1.0x

### **Management Perspective**

"After a stellar performance in the fiscal year 2016, we started FY2017 on strong note. Our topline increased by 22.5% y-o-y and PAT improved significantly by 67.2%. PAT margin was 11.8% which is an improvement of 315 bps. Our strategic focus on export markets resulted in a robust 77% increase in the export turnover. It now contributes to 38% of our revenues.

Despite recent changes in the pricing policies by the government and other regulatory challenges in the industry, we continued our growth trajectory. Management is continuously monitoring the situation and is optimally positioned to capitalise upon the industry growth."

Mr. Mahendra G. Patel, Managing Director

# **Performance Overview**

## **Consolidated Financial Performance**

|                           | C      | 21     | у-о-у           | Q4     |
|---------------------------|--------|--------|-----------------|--------|
| Particulars (Rs. million) | FY2017 | FY2016 | -<br>Growth (%) | FY2016 |
| Net Revenue               | 927    | 757    | 22.5%           | 1,285  |
| EBITDA                    | 181    | 114    | 57.7%           | 115    |
| Margin (%)                | 19.5%  | 15.1%  |                 | 9.0%   |
| Profit Before Tax (PBT)   | 146    | 83     | 75.1%           | 62     |
| Margin (%)                | 15.7%  | 11.0%  |                 | 4.8%   |
| Profit After Tax (PAT)    | 109    | 65     | 67.2%           | 40     |
| Margin (%)                | 11.8%  | 8.6%   |                 | 3.1%   |
| Basic EPS (Rs.)           | 6.70   | 4.01   | 67.1%           | 2.46   |

### q-o-q

## Growth (%)

(27.9)%

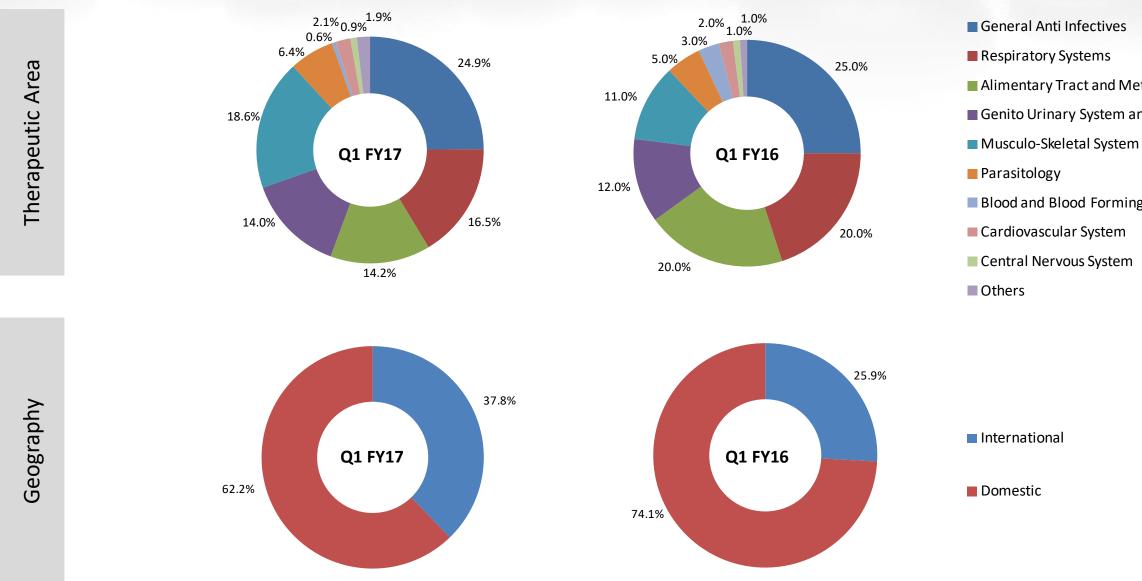
### 56.6%

### 136.6%

### 172.1%

### 172.4%

## **Performance Overview**



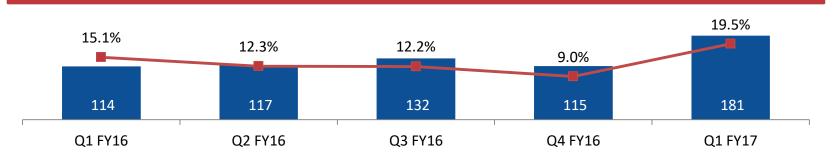
**Revenue Breakup** 

- Alimentary Tract and Metabolism
- Genito Urinary System and Sex Hormones
- Blood and Blood Forming Organs

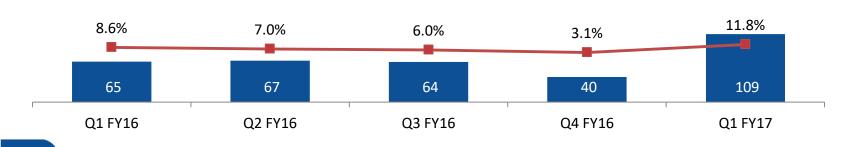
## **Performance Trend**

Net Revenue (Rs. Million) and Y-o-Y Growth (%) 54.1% 59<mark>.9%</mark> 63.6% 22.2% 22.5% 757 954 1,080 1,285 927 Q4 FY16 Q1 FY17 Q1 FY16 Q2 FY16 Q3 FY16

## **EBITDA (Rs. Million) and Margin (%)**



## PAT (Rs. Million) and Margin (%)

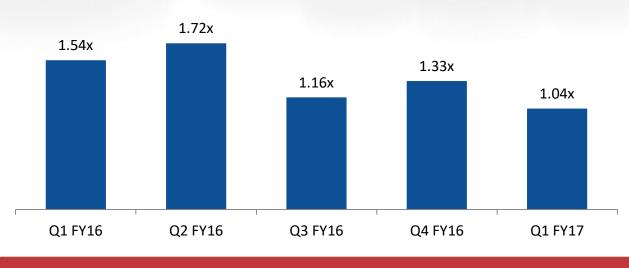


## Highlights

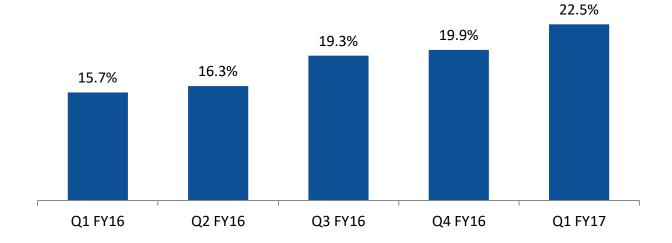
- Robust performance of exports business benefited our top-line
- Export increased by 77.8% y-o-y to reach Rs. 3,370 million; export contribution increased from 25.9% of Operating Revenue in Q1 FY2016 to 37.8% in Q1 FY2017
- $\circ$  The growth was broad-based across all our therapeutic areas
- Profitability increased in spite of Government's strict policy on DPCO and regulatory challenges in the industry
- The commissioning of windmill during the last year resulted in savings in terms of fuel cost

# **Performance Trend**

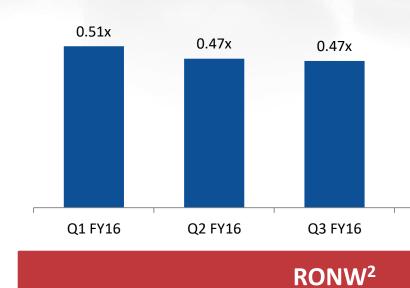
Net Debt / LTM EBITDA

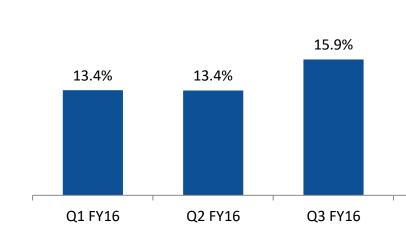


**ROCE<sup>1</sup>** 



Total Debt / Net Worth



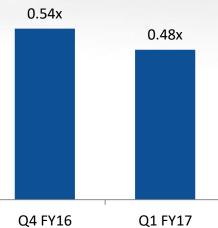


Note:

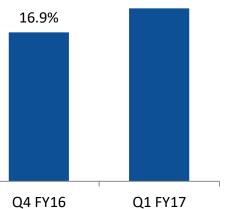
D

ROCE calculated as LTM EBIT/ Capital Employed 1.

RONW calculated as LTM Net Profit/ Net Worth 2.







# **Leverage Profile**

| (Rs. million)                 | 30-Jun-2016 | 31-Mar-2016 |  |
|-------------------------------|-------------|-------------|--|
| Long Term Debt                | 183         | 235         |  |
| Short Term Debt               | 528         | 526         |  |
| Total Debt                    | 711         | 761         |  |
| Less: Cash & Cash Equivalents | 143         | 126         |  |
| Net Debt / (Net Cash)         | 568         | 635         |  |
| Net Worth                     | 1,488       | 1,398       |  |

- $\circ~$  The Company's debt facilities have been assigned the following ratings by CRISIL
  - Long term bank facilities: A-
  - Short term bank facilities: A2+

## **Credit Rating**

# **Strategic Initiatives**

### **New Launches – Domestic Market**

- In FY2017, the Company plans to increase its marketing team by another 100 people ۲
- Also plans to introduce 10 more new products across therapeutic areas •

### **Update on Manufacturing Facilities**

- Tablet capacity almost doubled; atomization has been completed which will result in lower labour cost ٠
- Sterile Ointment (Eye Ointment) manufacturing division has been started ٠
- Dusting Powder (External Preparation) manufacturing division has been started •
- Plant is working on captive power consumption. 600 KWA and 2.1 MW wind mill produces nearly 6.2 Million unit of • electricity per year. Hence the electricity bill is almost negligible

### Warehouse 3

As GST has introduced recently, the Company has built up a new large central warehouse with big capacity in a ٠ Logistic Park, Changodar, near Ahmedabad

### **International Operations**

- The Company has aggressively started the business in 13 Francophone African countries ۲
- The Company has got many new products registration ۲



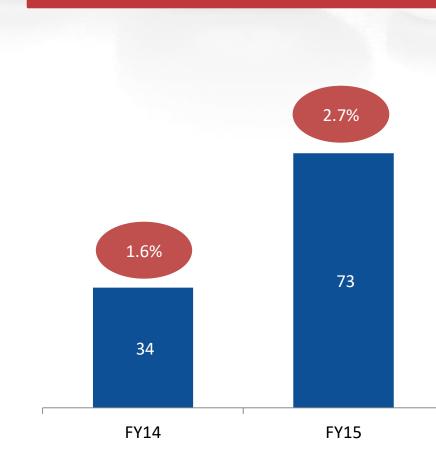
# **Research & Development**

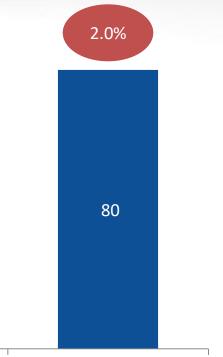
## **Research Facilities**



|                          | 6  |
|--------------------------|----|
| Others                   |    |
| Administrative Personnel | 9  |
| Regulatory Personnel     | 12 |
| Analysts                 | 18 |
| Junior Scientist         | 18 |
| Senior Scientist         | 15 |

## **R&D Expenditure (Rs. mn) and as % of Sales**





FY16

# **A Leading Pharmaceutical Company**

15 +Therapeutic Areas

1,500+ **Registered Products** 

5,000 Stockiest 22 C&F Agents

550 Field Staff

 $44^{th}$ Rank in AIOCD July 2014 in covered markets



4 Patents Granted 25 Patents Applications

773 Registered Dossiers

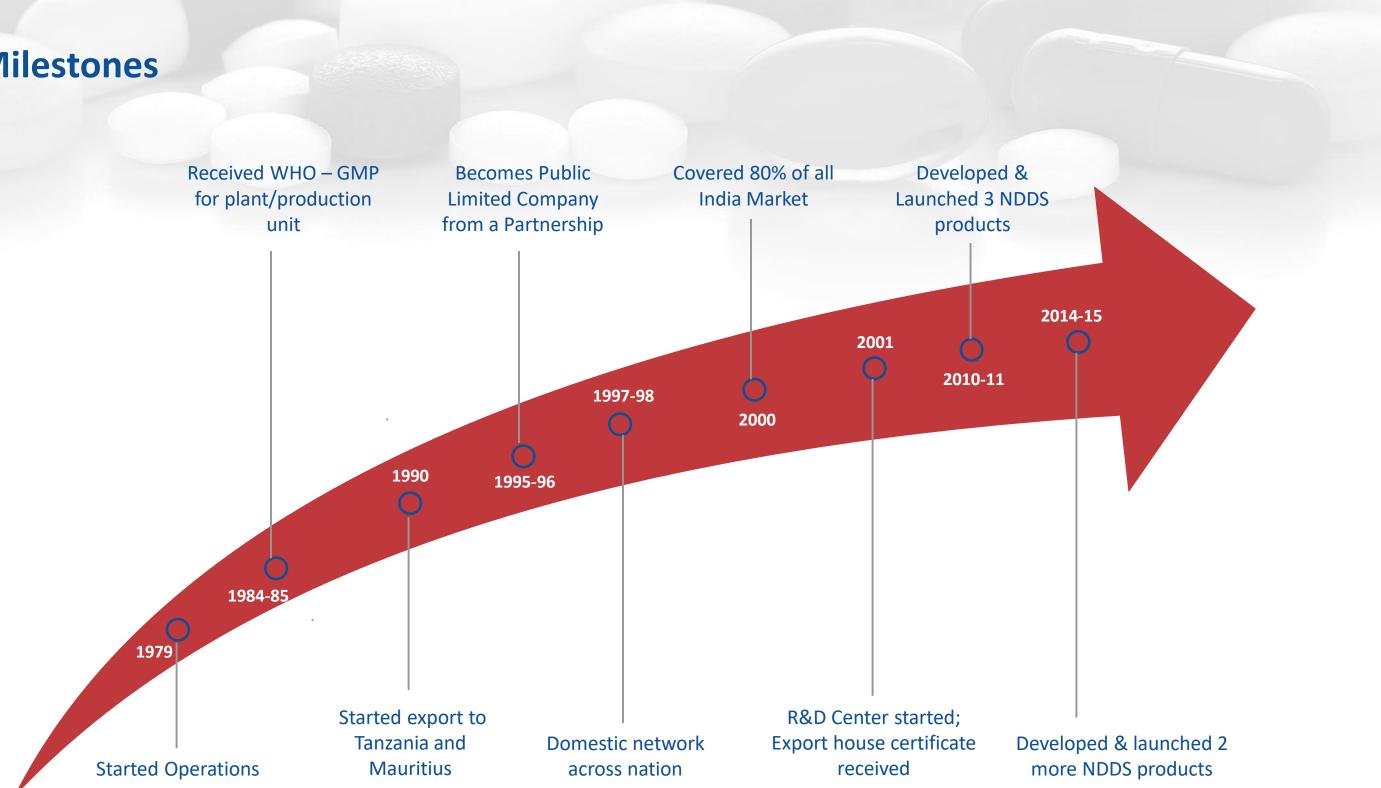
580 Ongoing Applications

500+ SKUs

300+ Formulations Developed

> 30+ Scientists

## **Key Milestones**



# **Global Footprint**

### Presence over 50 countries in Latin America, Africa and Asia Pacific; 22 states across India



Latin & Central America : Bolivia, Chile, Costa Rica, El-Salvador, Guatemala, Guyana, Honduras, Jamaica, Panama, Peru, Suriname, Trinidad & Tobago, Venezuela

Botswana, Burkina Faso, Burundi, Cameroon, Congo, Gabon, Ghana, Guinea, Ivory Coast, Kenya, Liberia, Madagascar, Malawi, Mali, Mozambique, Niger, Nigeria, Rwanda, Senegal, Sierra Leone, Tanzania, Togo, Uganda, Zambia, Zimbabwe

Cambodia, Fiji, Hong Kong, Mongolia, Myanmar, Nepal, Philippines, Sri Lanka, Thailand, Vietnam

Koch

International Presence

C&F Agent Location in India

# **Best-in-Class Facilities**



## **Dosage Forms Produced at Unit 1**

| Description                     | Annual Capacity | Unit     |
|---------------------------------|-----------------|----------|
| Tablet (Compression & Coating)  | 1,680,000,000   | Tablets  |
| Total Packing (Strip + Blister) | 1,680,000,000   | Packs    |
| Tablet (Granulation)            | 10,200,000      | Кg       |
| Capsule (Filling)               | 360,000,000     | Capsules |
| Dry Syrup (Filling)             | 6,000,000       | Bottles  |
| Ointment (Filling)              | 9,600,000       | Tubes    |
| Ointment (Packing)              | 9,600,000       | Packs    |



**Certifications:** WHO-GMP Certified; ISO9001:2008 Certified



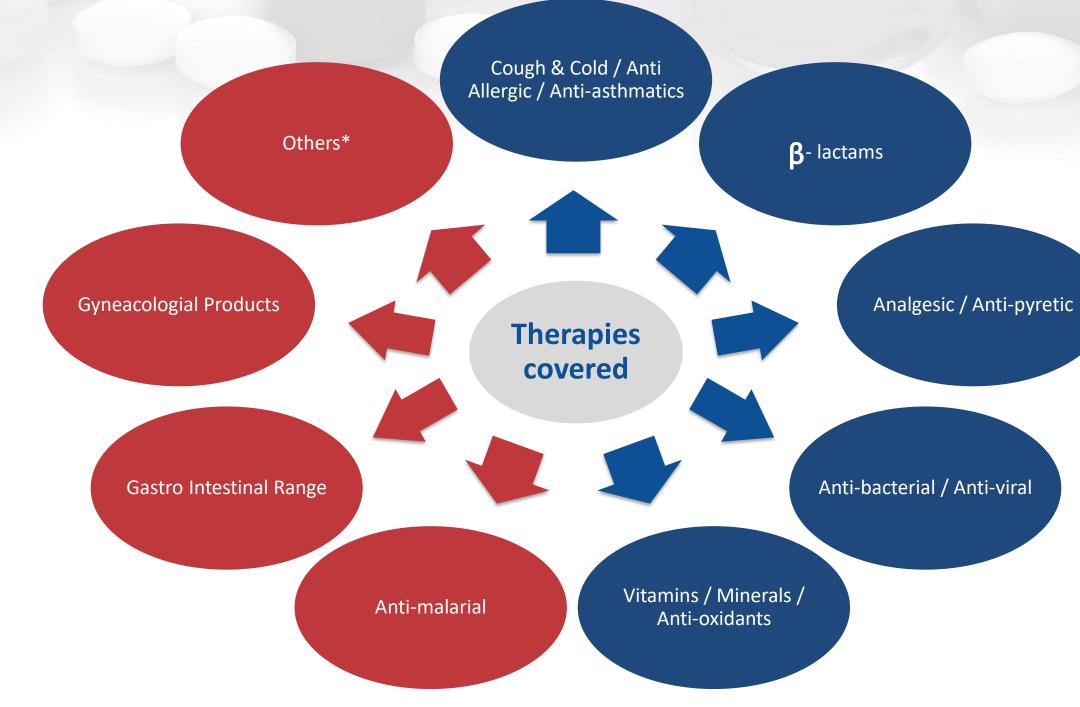
**R&D Center:** Approved by Government of India; Team of 30 scientists for R&D



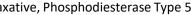
**Green Energy:** Windmill project for energy saving

| Dosage Forms Produced at Unit 2 |                  |                 |          |
|---------------------------------|------------------|-----------------|----------|
| Description                     | Size             | Annual Capacity | Unit     |
| Liquid Ampoules                 | 1 ml to 5 ml     | 60,000,000      | Ampoules |
|                                 | 10 ml            | 30,576,000      | Ampoules |
| Liquid Vials                    | 2 ml to 10 ml    | 15,600,000      | Vials    |
|                                 | 10 ml to 30 ml   | 15,600,000      | Vials    |
| Oral Liquids                    | 60 ml to 100 ml  | 18,000,000      | Bottles  |
|                                 | 150 ml to 200 ml | 18,000,000      | Bottles  |
| Dry Powder Injection            | 100 mg           | 22,464,000      | Vials    |


# Wide Spectrum of Therapeutic Coverage



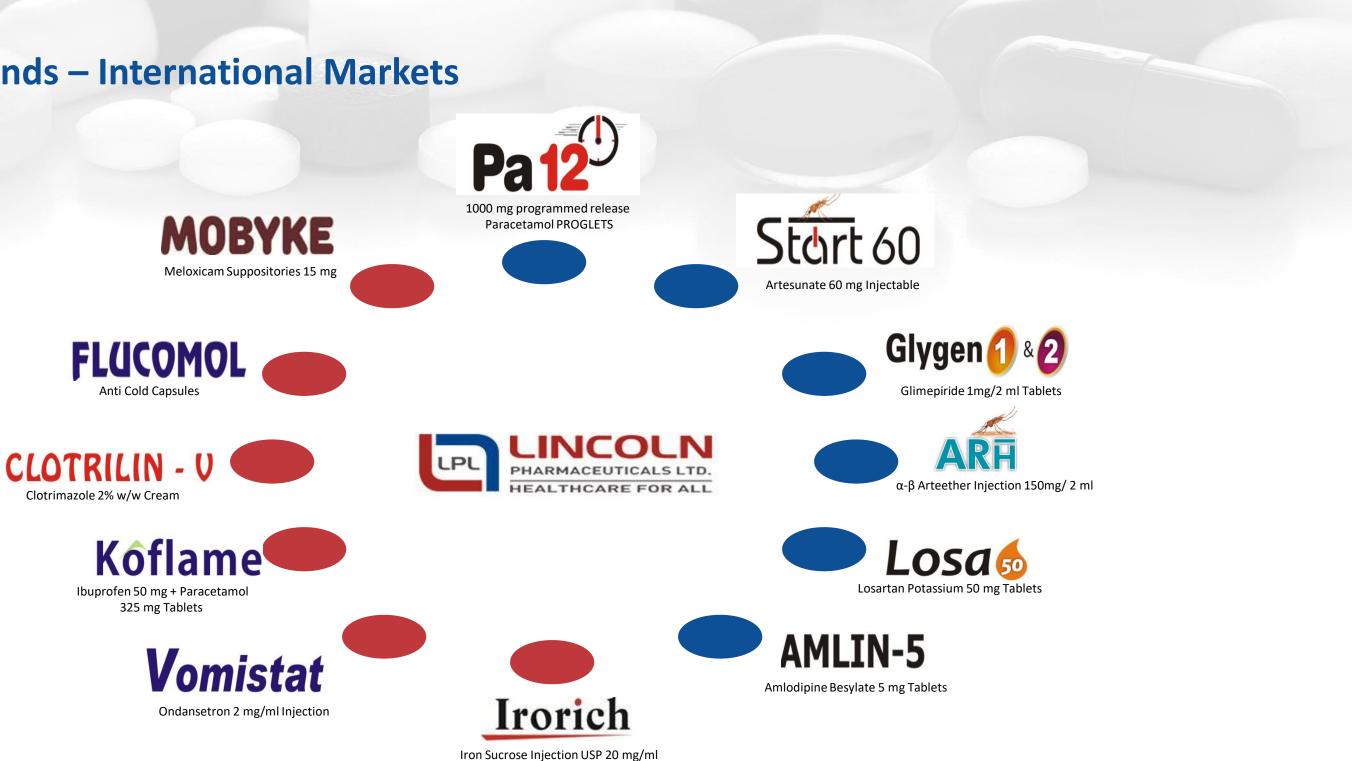
\* Other therapies include Anti-Diabetic, Anti-Fungal, Anti-Psychotic / Anti-Convulsant /Anti-Depressant, Otology, Cardiac / Anti-Hypertensives / Diuretic, Anti-Diarrhoeal / Anti-Spasmodic / Laxative, Phosphodiesterase Type 5 Inhibitor and General Anesthetics



# **Key Brands – Domestic Markets**



# **Key Brands – International Markets**



# **Key Recent Developments**



### **Progesterone spray** Ο

- Unique delivery system for accurate 25mg delivery of micronized progesterone/Spray •
- Formulation dispensed in mist form which provides local as well as systemic effect of ٠ Progesterone via vaginal route covering large area of vaginal cavity
- Better patient compliance than vaginal tablets, capsules and painful intramuscular injections

### Paracetamol 1000 mg programmed release tablet Ο

- Unique bi layered proglet designed for programmed release drug delivery
- 12 hours action with 30% IR and 70% SR release activity
- BID with more patient compliance and is Hepato-friendly





### **Caroverine injection** Ο

- Sterile formulation for relief from Tinnitus
- Tie-up with PHAFAG. AG (Switzerland) •
- Given through slow IV infusion
- Aqueous technology



# **Key Recent Developments**



### Arteether injection 150 mg/ml 0

- Unique low-viscosity sterile formulation for malaria •
- Less painful and low volume (1 ml) IM formulation
- Convenient patient administration
- Patented technology

### Namcold DX Ο

- First time in India: 'Extended Release' Oral Suspension
- The only liquid cough suppressant that works for upto 12 hours
- BID dose with more patient compliance
- Available in alcohol free delicious orange flavor





### **Domi Up Spray** Ο

- Meter dose pump
- Each squirt (spray) accurately delivers 2 mg Ondansetron Hydrochloride
- Faster onset of action
- Prompt relief from nausea & vomiting
- Convenient for patient over Injectable
- Better patients compliance



## Disclaimer

This presentation contains statements that contain "forward looking statements" including, but without limitation, statements relating to the implementation of strategic initiatives, and other statements relating to Lincoln Pharmaceuticals' future business developments and economic performance. While these forward looking statements indicate our assessment and future expectations concerning the development of our business, a number of risks, uncertainties and other unknown factors could cause actual developments and results to differ materially from our expectations.

These factors include, but are not limited to, general market, macro-economic, governmental and regulatory trends, movements in currency exchange and interest rates, competitive pressures, technological developments, changes in the financial conditions of third parties dealing with us, legislative developments, and other key factors that could affect our business and financial performance. Lincoln Pharmaceuticals undertakes no obligation to publicly revise any forward looking statements to reflect future / likely events or circumstances.

Corporate Office: Lincoln Pharmaceuticals Limited CIN: L24230GJ1995PLC024288 Lincoln House B/h Satyam Complex, Science City Road Sola, Ahmedabad – 380 062 Phone: +91 79 6777 8000 Fax:+91 79 6777 8062 E-mail: info@lincolnpharma.com

| KP Sompura, Finance Head     | sompurakp@lincolnpharma.com               |
|------------------------------|---|
| Lincoln Pharmaceuticals      | +91 79 6777 8000                          |
| Bijay Sharma / Ajay Tambhale | LincolnPharma@Churchgatepartnersindia.com |
| Churchgate Partners          | +91 22 6169 5988                          |



HEALTHCARE FOR ALL

