

CAN FIN HOMES LTD

Registered Office No. 29/1, 1st Floor, M N Krishna Rao Road Basavanagudi, BENGALURU – 560 004 E-mail: compsec@canfinhomes.com Tel : 080 26564259 Fax :080 26565746 Web: <u>www.canfinhomes.com</u> CIN:L85110KA1987PLC008699

CFHRO SE CS LODR 14/2021 25/01/2021

ONLINE SUBMISSION

National Stock Exchange of India Ltd.,	BSE Limited
Exchange Plaza, C-1, Block G,	Corporate Relationship Department
Bandra Kurla Complex,	25th Floor, P J Towers
Bandra (E)	Dalal Street, Fort,
Mumbai – 400 051	Mumbai – 400 001
NSE Symbol: CANFINHOME	BSE Scrip Code: 511196

Dear Sirs,

Sub: Submission of Investor Presentation - Post Q3 FY21 results Ref: Our letter CFHRO SE CS LODR 013/2021 dated 25/01/2021

Pursuant to Regulation 30 of the SEBI (Listing Obligations and Disclosure Requirements) Regulations, 2015, we are attaching the Investor Presentation, post Q3 FY21 results.

The investor presentation is also made available on www.canfinhomes.com the Company's website.

The above document may please be taken on record.

Thanking you,


Yours faithfully, For Can Fin Homes Ltd.,

Veena G Kamath

AGM & Company Secretary

Encl: As above.







Can Fin Homes Limited at a Glance

33 years of vision, passion and progress Offering home loans since 1987..... and the journey continues

Information to Investors

3QFY21 ended December 2020

Can Fin Homes Ltd (Sponsor: Canada Bank) المعادلة معادلة معادلة

ABOUT US



Legacy

- 33 year old institution registered as a deposit taking HFC with NHB
- Promoted by Canara Bank in the year 1987 with the shareholding of 30%
- Listed in 1991. Carries a legacy of an uninterrupted dividend payment since inception
- Deeper presence in South



Focus

- To promote home ownership across India, with a motto of friendship finance and good service
- To focus on Housing loan to Individuals (March 2020: 90% of loan book for Housing; 10% Non Housing)
- To have strong fundamentals with ethical & transparent practices and prudent underwriting



Reach

- Headquartered in Bangalore
- Pan-India presence
 with 163 branches,
 21 Affordable
 Housing Loan
 Centers & 14
 Satellite Offices
 as on date; spread
 across 21 States /
 Union Territories
- Added 142 branches/ Satellite Offices in the last Five years.
- 2 branches added during the FY 2020-21



Financials

- Last Five Year O/s Growth /CAGR (Mar.15 ~ Mar.20)
 : 20.33%
- Net Interest Income:Rs.192 cr Operating Profit: Rs.170 cr
- PAT: Rs.93 cr
- Successfully migrated to IND AS w.e.f. 01.04.2018 as prescribed U/S 133 of the Companies Act 2013



Vision

 To continue our journey with high asset quality, transparent & best ethical practices and judicious risk management practices.

BOARD OF DIRECTORS





Shri Lingam Venkata Prabhakar Chairman



Sri Girish Kousgi Managing Director & CEO



Shri Debashish Mukherjee Director (Promoter)



Shri G Naganathan Director (Independent)



Shri Shreekant M Bhandiwad Deputy Managing Director (Promoter)



Dr. Yeluri Vijayanand Director (Independent)



Shri Satish Kumar Kalra Director (Independent)



Smt Shubhalakshmi Amod Panse Director (Independent)

PERFORMANCE HIGHLIGHTS – Q3 FY21 –



- O Loan Book reached Rs.21004 crore with a clientele base of 1.70 lakh
- O PBT & PAT for Q3FY21 rose by 19% & 24% (Y-o-Y) respectively
- O NIM: 3.97 %, RoA: 2.27 %, RoE: 18.84 % and EPS: Rs 26.55
- O Cost to Income Ratio : 13.14 %.
- o Gross NPA & Net NPA stood at 0.68 % & 0.41 %.
- O 72% of the outstanding loan book as at Dec'20 comes from Salaried & Professionals; 92% from HL



Amount in Rs. Cr

PERFORMANCE HIGHLIGHTS – Q3 FY21

SI. No.	Particulars	Dec'20 (3m)	Sep'20 (3m)	Dec'19 (3m)	Dec'20 (9m)	Dec'19 (9m)
1	New Approvals	1256	851	1617	2371	4330
2	Disbursements	1106	825	1477	2331	4087
3	Outstanding Loan Book	21004	20830	20172	21004	20172
4	Interest Income	499.62	524.04	513.57	1545.77	1494.05
5	Fees & Other Income	3.14	1.77	3.22	5.30	7.56
6	Total Income	502.76	525.81	516.79	1551.08	1501.61
7	Interest Expenditure	289.21	313.45	339.79	933.49	1007.62
8	Other Expenditure	34.45	25.21	26.88	81.15	75.14
9	Total Expenditure	323.66	338.66	366.67	1014.64	1082.76
10	Profit Before Tax & Provisions	179.10	187.15	150.12	536.44	418.85
11	Net Interest Income	210.41	210.59	173.78	612.12	486.43
12	Cost to Income Ratio (%) (excluding Bad debts)	13.14%	11.56%	15.21%	13.14%	15.21%

5



Amount in Ps Cr

PERFORMANCE HIGHLIGHTS – Q3 FY21

	An					Amount in Rs. Cr
SI. No.	Particulars	Dec'20 (3m)	Sep'20 (3m)	Dec'19 (3m)	Dec'20 (9m)	Dec'19 (9m)
13	Profit Before Tax & Provisions	179.10	187.15	150.12	536.44	418.85
14	Provision for SA & NPA	1.63	15.10	4.55	60.87	19.48
15	Profit Before Tax	177.47	172.05	145.57	475.57	399.36
16	Provision for Taxation & DTL	45.56	43.63	38.96	122.08	114.15
17	Profit After Tax	131.92	128.42	106.61	353.49	285.21
18	Other Comprehensive Income (net of tax)	(0.70)	0.01	(0.47)	(0.89)	(1.49)
19	Total Comprehensive income	131.22	128.43	106.13	352.60	283.72
20	Earnings per share	9.91	9.64	8.01	26.55	21.42
21	Gross NPA	141.93	149.90	160.96	141.93	160.96
22	Gross NPA Ratio (%)	0.68%	0.72%	0.80%	0.68%	0.80%
23	Net NPA	86.29	95.35	118.72	86.29	118.72
24	Net NPA Ratio(%)	0.41%	0.46%	0.59%	0.41%	0.59%

*Financials for Previous period realigned/restated as per revised accounting policy adopted under Ind- AS



KEY FINANCIAL RATIOS – Q3 FY21 –

Amount in Rs. Cr

SI.	Particulars		PERIOD ENDED					
No.		Dec'20	Sep'20	Dec'19				
1	Return on Avg Assets (Annualised)	2.27%	2.13%	1.98%				
2	Return on Avg Equity (Annualised)	18.84%	18.78%	18.55%				
3	Earning Per Share (Rs.)	26.55	16.64	21.42				
4	Net Interest Margin (%)	3.97%	3.89%	3.43%				
5	Yield (%)	9.78%	9.96%	10.20%				
6	Cost (%)	6.87%	7.10%	7.88%				
7	Spread (%)	2.91%	2.86%	2.32%				
8	Avg. Business Per Branch	106.63	106.65	109.70				
9	Avg. Business per Employee	25.12	25.00	23.94				
10	Cost Income Ratio (%)	13.14%	11.56%	15.21%				
11	DER	7.30	7.78	8.73				
12	Capital Adequacy Ratio (%)	24.37	24.52	18.82				
13	of this Tier I Ratio (%)	22.41	22.50	17.29				

LENDING BASKET



Amount in Rs. Cr

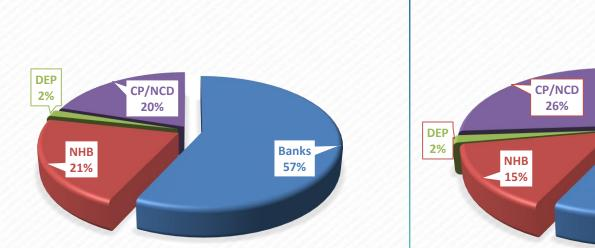
Category-wise Product-wise Distribution of Loan Book

SI.	Category/Product	Dec-19	Mar-20	Jun-20	Sept-20	Dec-20
No.		O/s Amt.				
1	Salaried & Professionals					
	i) Housing Loans	13255	13598	13676	13750	14013
	ii) Top-up Personal Loans	466	486	485	483	499
	iii) Mortgage Loans/ Flexilap	390	397	395	393	399
	iv) Loans for Sites	171	167	165	158	149
	v) Others	38	39	37	35	33
	Sub Total	14,320	14,689	14758	14819	15093
	(As a % to total)	71%	71%	71%	71%	72%
2	Non Salaried Class- Self Employed & Non Professionals					
	i) Housing Loans	4928	5058	5122	5073	4998
	ii) Top-up Personal Loans	252	256	256	249	243
	iii) Mortgage Loans/Flexi Lap	536	551	556	544	530
	iv) Loans for Sites	70	70	69	66	62
	v) Others	64	61	60	58	56
	Sub Total	5850	5996	6063	5990	5889
	(As a % to total)	29%	29%	29%	29%	28%
3	Builder Loans	7	6	6	5	5
	(As a % to total)	0.03%	0.03%	0.03%	0.02%	0.02%
4	Staff Loans	17	17	17	17	17
	GrandTotal	20,194	20,708	20843	20831	21004

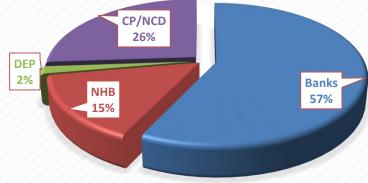


FUNDING BASKET -

Funding Mix @ Dec 2020 (as %)



Funding Mix @ Dec 2019 (as %)



• Cost of borrowings contained at 6.87 % Dec'20 (7.88% in Dec'19)



Financial Performance



Profit After Tax (in Cr)





BRANCH NETWORK

(163 branches + 21 AHLCs + 14 Satellite Offices)

- Punjab Jalandhar
- Chandigarh
- Rajasthan Alwar, Jaipur, Mansarovar, Kota, Udaipur, Ajmer, Jodhpur, Jhotwara, Jagatpura, Bhilwara
- Gujarat Ahmedabad, Vadodara, Surat, Rajkot, Jamnagar, Bhavnagar
- MP Bhopal, Gwalior, Indore, Mandideep, Jabalpur, Pithampur, Sagar, Rewa
- Chhattisgarh Raipur, Bilaspur, Bhilai
- Maharashtra Kolhapur, Navi Mumbai, Mumbai, Nagpur, Panvel, Kalyan, Pune, Nashik, Boisar, Chakan, Hinjewadi, Aurangabad, Solapur
- Karnataka Bengaluru (19 branches), Belgaum, Davanagere, Hubli, Mysore, Mangalore, Mandya, Shimoga, Tumkur, Udupi, Hassan, Doddaballapur, Ramanagaram, Attibele, Thanisandra, Whitefield, Dharwad, Bellari, Hoskote, Haveri, Kalaburagi
- Kerala Calicut, Kochi, Thiruvananthapuram, Thrissur, Shoranur, Neyyattinkara

- Odisha Bhubaneshwar, Berhampur, Jharsuguda
- Bihar Patna
- Tamilnadu Hosur, Chennai (9 branches), Madurai, Namakkal, Trichy, Coimbatore, Salem, Erode, Vellore, Thiruchengode, Dindigul, Karur, Virudhunagar, Tirunelveli, CBE- P N Palyam, Tirupur,, Kumbakonam, Thoothukudi, Gobichettipalayam, Thirumangalam, Batlagundu, Pollachi, Thanjavur, Theni
- Goa

•

•

- Pondicherry
- West Bengal Durgapur
- Uttar Pradesh Lucknow, Meerut, Noida, Greater Noida, Agra, Varanasi, Allahabad, Kanpur, Ghaziabad, Jhansi
- Uttarakhand Dehradun, Haridwar
- Andhra Pradesh Bhimavaram, Kadapa, Nellore, Ongole, Tirupathi, Guntur, Kakinada, Vizag, Vijayawada, Vizag-Steel Plant, Rajahmundry, Kurnool, Vizianagaram, Gollapudi, Tenali, Eluru, Mangalagiri, Srikakulam

- Telangana Hyderabad (8 branches), Siddipet, Warangal, Karimnagar, Khammam, Sangareddy,Ghatkesar, A S Rao Nagar, Mancherial
- Delhi Nehru Place, Pitampura
- Haryana Gurgaon, Manesar, Sonepat, Faridabad, Dharuhera, Rewari, Karnal, Ambala, Rohtak, Palwal





STRATEGIC INITIATIVES

Reach:

Network increased from 41 branches as at Mar'11 .. to 140 at Mar'16 .. to 198 now (184 Br/AHLCs + 14 SOs) Proposal to add 2 new branches during the year

Focus on Right Product and Right Profile Mix:

Continued strong focus on Housing Loans / Non-Housing Loans Focus on lending to the Salaried. Non –Salaried lending only in safe geographies

Liquidity

Sound liquidity levels

Distribution of Insurance Products through Corporate Agency

Thrust given on distribution of general insurance products through corporate agencies to provide insurance products to secure the health and assets of our borrowers



THANK YOU

The forward looking statements and projections, if any, contained in this presentation are predictions and involve known and unknown risks, uncertainties and other factors including the future changes or developments, the competitive environment, ability to implement the strategies and initiatives, technological changes, political, economic, regulatory and social conditions in India etc. that may cause the actual results, performance and achievements of CFHL to be materially different from any future results, performance or achievements expressed or implied by such forward looking statements or other projections.