SITI Networks Limited

(Formerly known as SITI Cable Network Limited)
UG Floor, FC-19 & 20, Sector-16 A, Film City,
Noida, Uttar Pradesh-201301, India

Tel: +91-120-4526700

Website: www.sitinetworks.com

2

NETWORKS

October 31, 2018

To,

The General Manager Corporate Relationship Department BSE Limited Phiroze Jeejeeboy Towers Dalal Street, Fort, Mumbai- 400 001

BSE Scrip Code: 532795

The Manager
Listing Department
National Stock Exchange of India limited
Plaza, 5th Floor, Plot no. C/1, G Block
Bandra Kurla Complex, Bandra (E)
Mumbai- 400 051

NSE Scrip Symbol: SITINET

Kind Attn.: Corporate Relationship / Listing Department

Subject: Investor Presentation in respect of Conference Call on November 1, 2018 at 2:00 p.m. to discuss the performance of the Company

Dear Sir,

This is in refence to our intimation dated September 29, 2018 regarding Conference Call on November 1, 2018 at 2:00 p.m. to discuss the performance of the Company post declaration of unaudited Financial Results for the 2nd quarter of financial year 2018-19 and half year ended on September 30, 2018.

In this context, we are submitting herewith Investor Presentation.

You are requested to kindly take the above on record.

Thanking you,

Yours truly,

For Siti Networks Limited

Suresh Kumar Company Secretary



Regd. Off.: Unit No. 38, 1st Floor, A Wing, Madhu Industrial Estate, P.B. Marg, Worli, Mumbai - 400 013

Tel.: +91-22-43605555 CIN No.: L64200MH2006PLC160733



SITI Networks Limited

Q2FY19 Investor Presentation

Formerly known as SITI Cable Network Limited

BSE: 532795 | NSE: SITINET | Bloomberg: SCNL:IN | Reuters: SITI.NS www.sitinetworks.com





Disclaimer

Some of the statements made in this presentation are forward-looking statements and are based on the current beliefs, assumptions ,expectations, estimates, objectives and projections of the directors and management of SITI Networks Limited (SITI Networks) about its business and the industry and markets in which it operates. These forward-looking statements include, without limitation, statements relating to revenues and earnings. The words "believe", "anticipate", "expect", "estimate", "intend", "project" and similar expressions are also intended to identify forward looking statements. These statements are not guarantees of future performance and are subject to risks, uncertainties and other factors, some of which are beyond the control of the Company and are difficult to predict. Consequently, actual results could differ materially from those expressed or forecast in the forward-looking statements as a result of, among other factors, changes in economic and market conditions, changes in the regulatory environment and other business and operational risks. SITI Networks does not undertake to update these forward-looking statements to reflect events or circumstances that may arise after publication.





SITI Networks Declares Strong Q2FY19 Results





SITI Networks' Robust y-o-y Performance in Q2FY19

- Operating EBITDA leaps 2.52x to Rs.682 Mn
- Operating EBITDA Margins jumps 2.1x to 18.2%
- Subscription Revenue surges 24% to Rs. 2548 Mn
- Total Revenue¹ rises 20% to Rs.3748 Mn
- Digital Subscriber ARPU leaps 19%
- Subscription Collection efficiency surpasses 95%





SITI registers Strong Growth over Q1FY19

- Operating EBITDA leaps 1.24x
- Operating EBITDA Margins jumps 150 bps
- Subscription Revenue surges ~19%
- Total Revenue¹ rises 14.2%





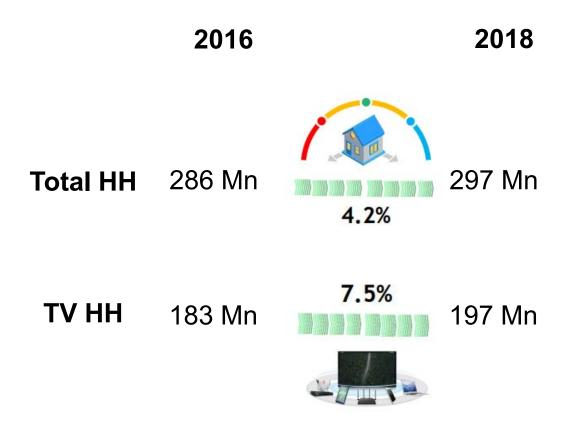
Industry Overview

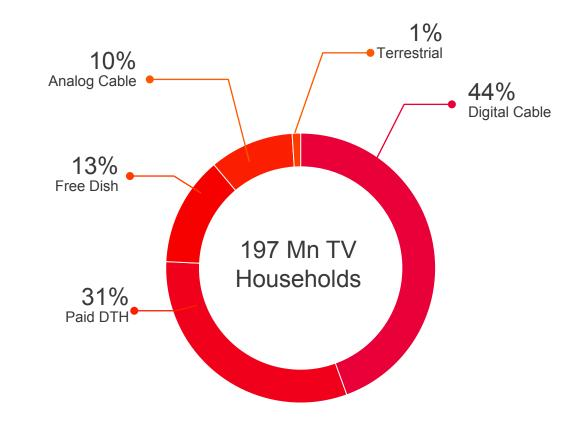


India Market Overview

TV Households are Growing Faster than the Universe







Penetration of TV HH has gone up from 64% in 2016 to 66% in 2018

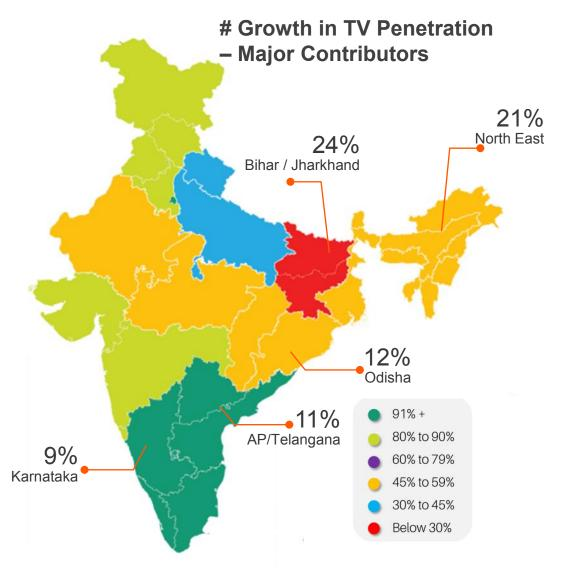
Cable (Digital + Analog) controls 54% of India's TV market

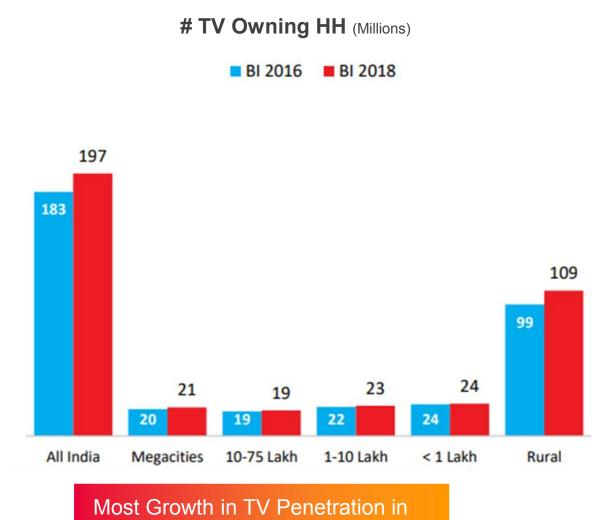


TV Homes Penetration









DAS Phase 3 & 4 areas



Company Overview





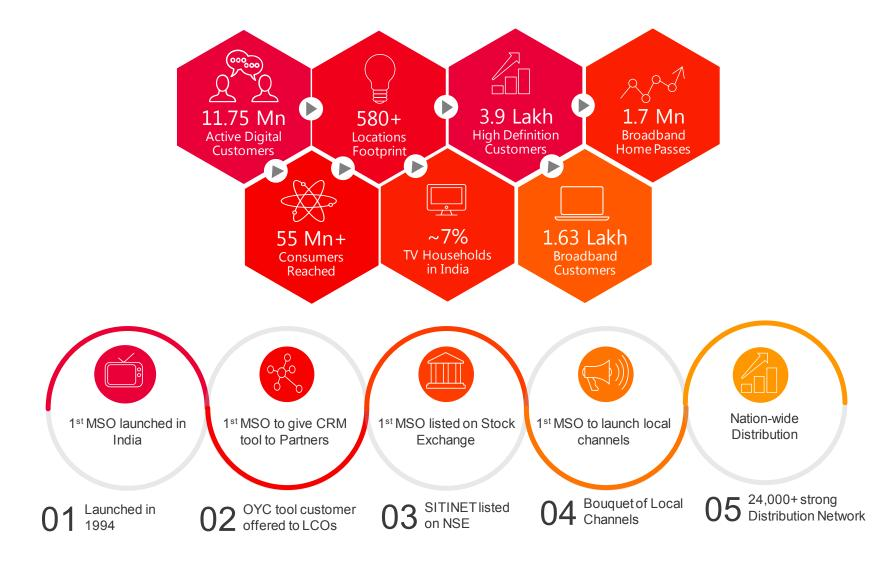
ZINDAGIKA NETWORK

- India's Leading Digital TV Network
- Present in 22+ States & UT across India
- Footprint across 580+ locations
- Delivering content to 55 Mn+ consumers 24/7



India's Leading Digital TV Network

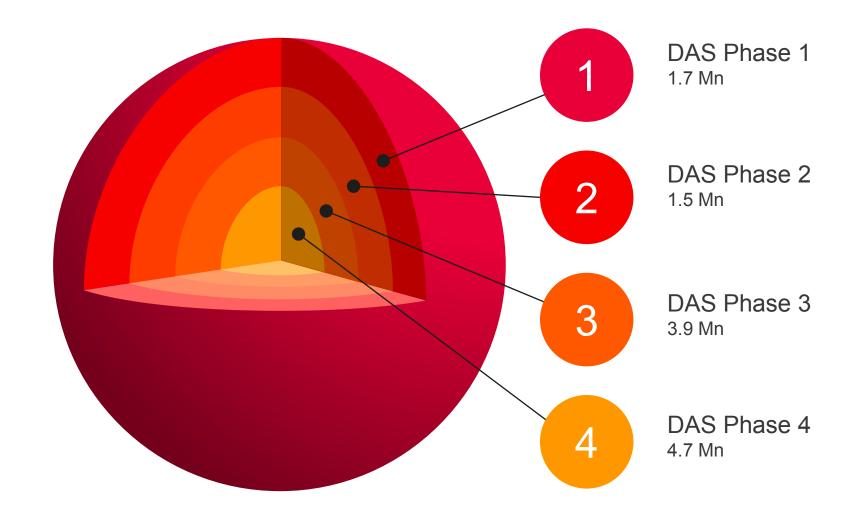






11.75 Mn Happy Households across the country

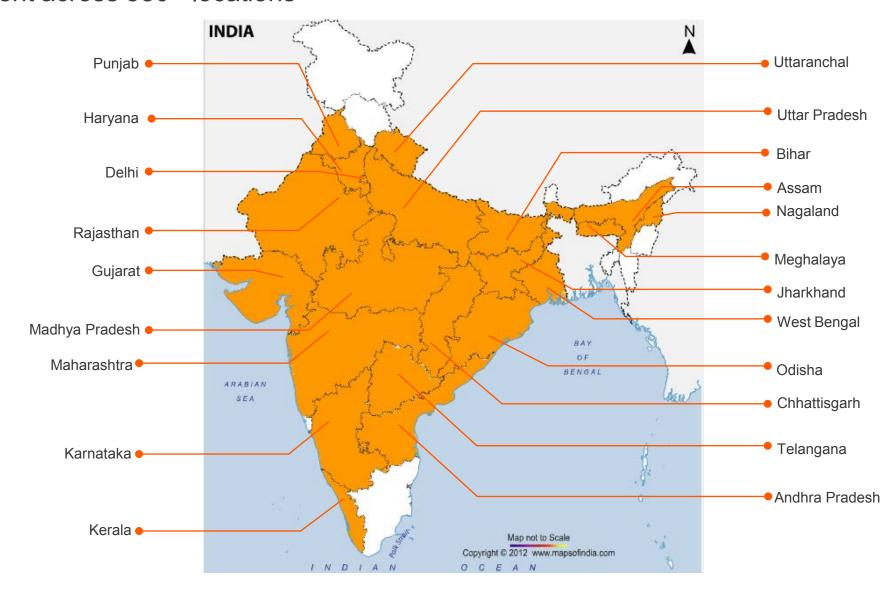






Present across 580+ locations







On a Progressive Growth Path



Achieved financial turnaround for the first time in its history; reported PAT of Rs. 9 Crores and PBT of Rs 22 Crores DAS implemented in Fund infusion of Rs 5300 mn by rating is stable) Phase-1 Cities; Delhi, Promoters Broadband launched in Delhi on Mumbai & Kolkata DOCSIS 2/3 Technology Acquired majority stakes / entered into Broadband started in Started providing 18 HD Channels; strategic partnerships with regional Cable business started by MSOs in Assam, Maharashtra, Gujarat Initiated mass digitisation Eastern region on EOC Achieved 4 million digital subscribers Promoters through HITS Services Technology and Odisha 2012 1992 2007 2008 2013 201 2016 2017 2018 Right Issue of ₹4500 mn Raised ₹ 2210 mn from the Implemented CAS in metros DAS implemented in of Delhi, Mumbai and Kolkata; fully subscribed Phase-2 Cities: achie Secondary Market via QIP listed on the stock exchanges 3 million digital Route in February 2015 Domestic & Global Small Cap Index subscribers base Digital Cable Subscribers Started providing OTT services in Fund infusion of base reached to 5.4 mn with at 60,000 subscribers Rs.3240 mn by cable universe of 10.5mn Promoters Rohtak

Re-Affirmed long-term rating of "A-" by ICRA (The outlook on the long-term

Seeded Industry-leading 3.1 mn STBs across Phase 3 & 4

Extended broadband business in Nagpur city of Maharashtra

Chosen to be a constituent of the Morgan Stanley Capital International (MSCI) India

partnership with Ditto TV; customer base

Extended broadband presence in 3 cities of Haryana namely Hissar, Karnal and

Fund infusion of Rs 1500 mn by Promoters



Competitive Advantage



02 03 05 04 01 Using latest MPEG4 India's largest MSO **OYC** Subscriber Provisioning of Zee5 Robust corporate **STBs** Management System app to SITI's Video governance & compliance Presence across 580 subscribers locations Broadband through Conax CAS Hybrid (DOCSIS 2/3 & In discussion with **Professional** GPON) Network SAP Based systems various OTT service Management providers for creating Uniform commercial value adds for SITI Lean and Agile Organizational policies base Structure Value unlocking: Consolidating MSOs Country-wide Systems and Superior Strategic Efficient Technology Execution Access Processes Alliances



Promoter Group

Corporate Structure



- Launched in 1926, the Parent Group ("Essel Group") completed 90 years recently; One of India's leading business houses, with a dominant vertically integrated presence in Media and entertainment
- Leading producer, aggregator and distributor of Indian programming across the world; 222,000+ hours of original Content
- Group Market Cap (Listed entities under the Parent Group): ~USD7 Bn
- Present in 171 countries, a reach of ~1bn+ viewers; Compelling bouquet of 75 Channels











DNA

Newspaper

Packaging : Essel Propack

Theme Parks: Essel World and Waterpark

Essel Infrastructure

Education: Zee Learn Limited

Precious Metals: Shirpur Gold Refinery

Healthy Lifestyle & Wellness

ZEEEntertainment

India's Leading General TV Entertainment Network ZEE Media Corp Ltd.

Strong presence in National & Regional News Genre Dish TV

Asia's largest DTH provider after merger with Videocon D2H

Networks

SITI

One of India's leading National MSOs English broadsheet daily with presence in major cities

Other Business'

Content

Distribution

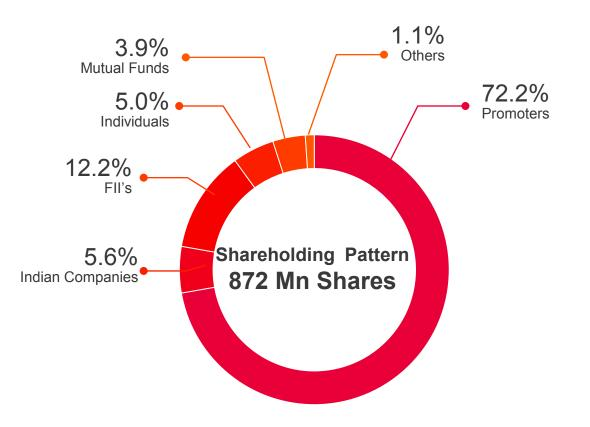
Print

Exchange rate used USD1=INR74.00 Market cap as of 30th Oct. 2018



Sizeable Free Float & Institutional Ownership







There has been fund infusion of INR6800 Mn by Promoters through OFCDs & Convertible Warrants in Last 2.5 years



Technology Infrastructure

Video & Broadband



- 12 Digital Headends; Intra-city OFC and Coax Network of ~33,000 Kms covering ~ 580 locations
- Transport of Digital CATV signals on 1.2 Gbps links across the country; ~350 IP Points
- Hybrid (DOCSIS+ GPON) Technology to offer Cable Broadband services

Digital Headends	Modems	STB's	Chipsets	Servers	CAS, SMS, EPG	
ERICSSON 🗲	cisco.	CHANGHONG WOOJEON&HANDAN	Mstar	HCL INFOSYSTEMS		
harmonic	CHANGHONG	ARION	ALi.	DOLL	CONOX	
Alcatel-Lucent	COSTLENET	JIUZH⊕U			ZT	
	NEW KINPO GROUP				What's ON	
	CASTPAL				SEARCH - INSCOUR - THANK	



COMMUNICATIONS

Connectivity





Strategy



Video Strategy

Improve operational efficiencies and harness inbuilt leverage

 Fungible teams for Cable and Broadband Improve extraction from low NETWORKS

 Increase Collection efficiency by further implementing Prepaid model 02 Migrate to Prepaid

Revenue

Enhancement

Cost Optimization

Improve Margins

05

Range of STB

 ARPU enhancement across phases

- Increase HD Subscriber base
- TRAI Order Readiness
- Up-sell HD, OTT and Video to customers

 Moving from SD / HD STB to Smart STB (Linux & Android)

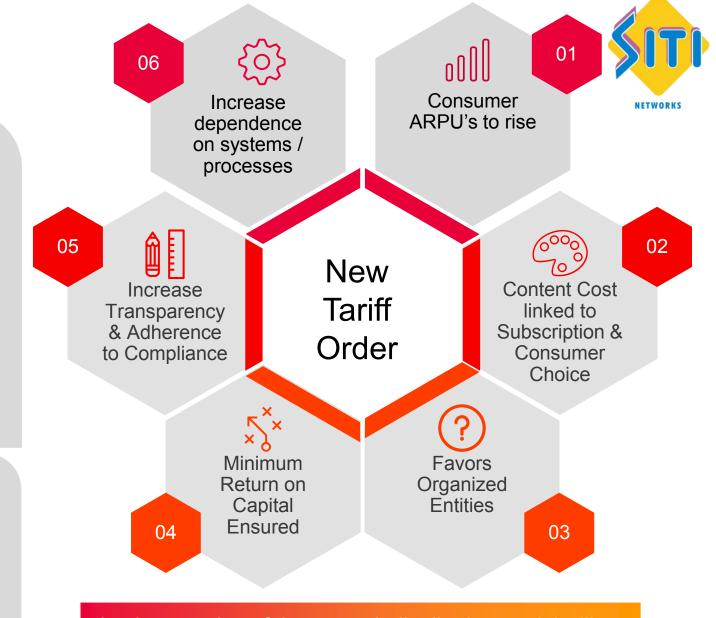
utilized IP based locations and

exiting non-profitable ones



Well Positioned to Benefit from Tariff Order

- Subscribers pay Phase neutral Minimum Rental of INR130 for 100 FTA SD channels; Can take additional FTA channels in bundles of 25 channels for INR20 each
- True A-La-Carte: Discounts on Bouquets restricted to 15% of A-La-Carte price of Pay channels
- HD Channels priced at <=3 SD Price or Maximum price of Genre
- Broadcasters to provide 20% distribution fee for collection and remittance of subscription
- · Marketing & placement fee retained
- Carriage capped @ 20 paisa & @ 40 paisa / subscriber/ channel/ month for SD & HD Channels respectively
 - >=5% to <10% 75% of Base to be charged.
 - >=10% to <15% 50% of Base to be charged.
 - >=15% to <20% 25% of Base to be charged.
 - >=20% No Carriage Fee to be charged



Implementation of the network distribution model will shift the balance of power in favour of DPOs





Financials & Operating Metrics



The growth momentum continues in Q2FY19



Key Performance Indicators

Subscription revenue for Q2 FY19 at Rs 2,548 mn

Operational expenses for Q2 FY19 at Rs 3,066 mn

EBITDA Margin (Excl. Activation) improved @ 18.2 %

Subscription Collection Efficiency at **95%** in Q2FY19

Blended ARPU at Rs 73.5

EBITDA (Excl. Activation) for Q2 FY19 at Rs 682 mn

Vs Q2 FY18

24% increase in Q2 FY19 (2,548mn vs 2,054mn)

Marginal increase in Q2 FY19 (3,066 mn vs 2,851 mn)

Q2 FY19 margin **Up by 2.1x** (18.2 % vs 8.7%)

Increase in efficiency (95% vs 90% for Q2 FY18)

~19% increase in ARPU (Rs 73.5 vs Rs 62)

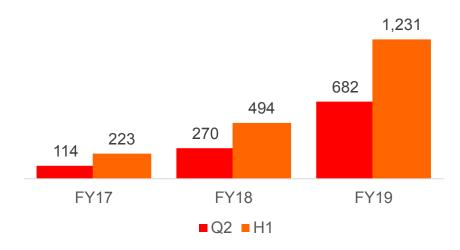
2.5x increase in Q2 FY19 EBITDA (682 mn vs 270 mn)



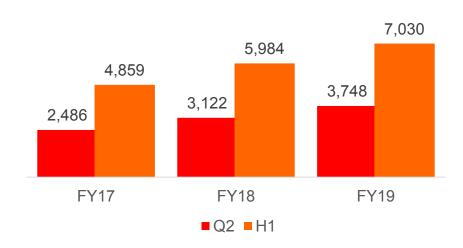
Q2 FY19

Robust Performance

2.52x Jump in Operating EBITDA

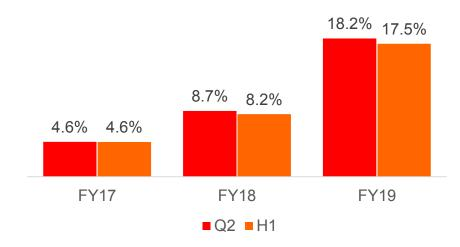


20% Jump in Total Revenue¹



NETWORKS

2.1x leap in Operating EBITDA Margins



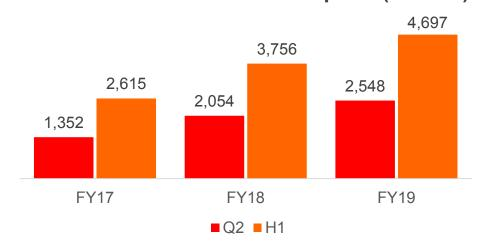
- Q2FY19 Consolidated Revenues at Rs.
 3,748 Mn
- Operating EBITDA Margins expanded 2.1x



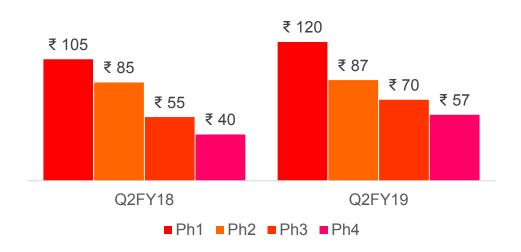
Q2 FY19: Video Business

Surging Ahead

24% Growth in Video Subscription (INR Mn)

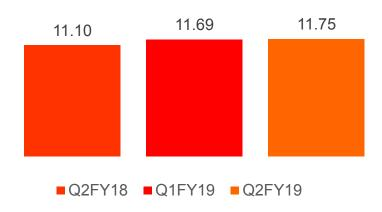


Phase-wise ARPU (Rs.) Increase





Customer Adds up by 60,000



- ARPU increased strongly by 19% YoY
- Phase 3&4 ARPUs (73% of subscriber base)
 have increased 27% and 43% YoY
- Subscription collection efficiency at 95% in Q2FY19

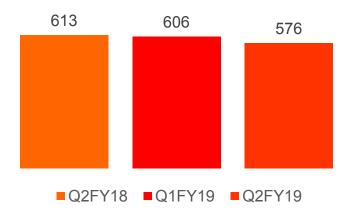


Q2 FY19: Broadband Business

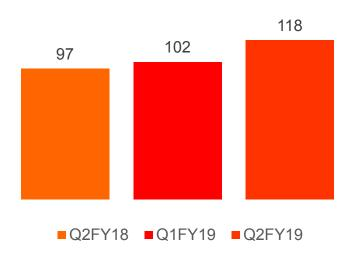
Stable performance

NETWORKS

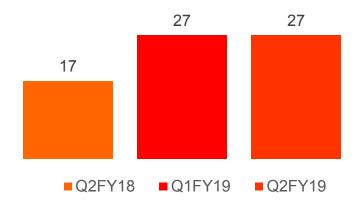
Maintaining ARPU despite Competition



Increase in Average Data Consumption



Increase in Average Speed per Customer



- Net Broadband base at 1,62,500
- Blended Broadband ARPU was steady at Rs.469
- 31% of the DOCSIS base converted to long-term lock-in plans









Thank You

Ankit Saint
Investor Relations, SITI Networks Limited
+91-120-452-6754
Ankit.Saint@siti.esselgroup.com

