

MAN INFRACONSTRUCTION LIMITED

12th Floor, Krushal Commercial Complex, Above Shoppers Stop, G. M. Road, Chembur (West), Mumbai - 400089. India : 91 22 42463999 | : 91 22 25251589 | : office@maninfra.com | : www.maninfra.com | : www.facebook.com/maninfra

Date: 2nd November, 2021

To,
The Listing Department
National Stock Exchange of India Limited
Exchange Plaza, Bandra Kurla Complex,
Bandra (East), Mumbai – 400 051

To,
The Corporate Relationship Department **BSE Limited**P. J. Towers, Dalal Street,
Mumbai - 400 001

CM Quote: MANINFRA - EQ

Scrip Code: 533169 (MANINFRA)

Dear Sir / Madam,

Sub: Man Infraconstruction Limited-"Investor Presentation - Q2FY22"

Dear Sir/Madam,

Please find attached the "Investor Presentation – Q2FY22" for your information and records. The same shall also be uploaded on the Company's website.

Request you to take the same on your records.

Thanking you,

Yours faithfully,
For Man Infraconstruction Limited

Durgesh Dingankar Company Secretary

Encl.: as above

CIN: L70200MH2002PLC136849






MAN INFRACONSTRUCTION LIMITED













INVESTOR PRESENTATION

November 2021

Safe Harbor





This presentation has been prepared by and is the sole responsibility of **Man Infraconstruction Limited** (the "Company"). By accessing this presentation, you are agreeing to be bound by the trailing restrictions.

This presentation does not constitute or form part of any offer or invitation or inducement to sell or issue, or any solicitation of any offer or recommendation to purchase or subscribe for, any securities of the Company, nor shall it or any part of it or the fact of its distribution form the basis of, or be relied on in connection with, any contract or commitment thereof. In particular, this presentation is not intended to be a prospectus or offer document under the applicable laws of any jurisdiction, including India. No representation or warranty, express or implied, is made as to, and no reliance should be placed on, the fairness, accuracy, completeness or correctness of the information or opinions contained in this presentation. Such information and opinions are in all events not current after the date of this presentation. There is no obligation to update, modify or amend this communication or to otherwise notify the recipient if the information, opinion, projection, forecast or estimate set forth herein, changes or subsequently becomes inaccurate.

Certain statements contained in this presentation that are not statements of historical fact constitute "forward-looking statements." You can generally identify forward-looking statements by terminology such as "aim", "anticipate", "believe", "continue", "could", "estimate", "expect", "intend", "may", "objective", "goal", "plan", "potential", "project", "pursue", "shall", "should", "will", "would", or other words or phrases of similar import. These forward-looking statements involve known and unknown risks, uncertainties, assumptions and other factors that may cause the Company's actual results, performance or achievements to be materially different from any future results, performance or achievements expressed or implied by such forward-looking statements or other projections. Important factors that could cause actual results, performance or achievements to differ materially include, among others: (a) our ability to successfully implement our strategy, (b) our growth and expansion plans, (c) changes in regulatory norms applicable to the Company, (d) technological changes, (e) investment income, (f) cash flow projections, and (g) other risks.

This presentation is for general information purposes only, without regard to any specific objectives, financial situations or informational needs of any particular person. The Company may alter, modify or otherwise change in any manner the content of this presentation, without obligation to notify any person of such change or changes.

About the Company







50+

Years of building
Infrastructure across the
Country

Years of quality execution and timely delivery of projects

8+

Years of Real Estate

 $\sim 25 Mn. +$

Sq. Feet of residential and commercial construction

Certified Company

ISO 9001:2015

ISO 14001:2015

ISO 45001:2018

1,000+

Happy Families across
Projects developed under
Man Infraconstruction
Limited Group

Credit Rating

Long Term Bank Facilities: CARE A; Stable

Short Term Bank Facilities: CARE A2+

Vision & Mission





VISION

To be a world class infrastructure construction and Real Estate Development company committed to total customer satisfaction and enhancing shareholder's value, by building on our strengths - innovative designs, superlative quality of material, cutting-edge technology, timely completion and demonstrating the highest standards of workmanship.

MISSION

To strengthen our position as a Market Leader in Infrastructure Construction & Real Estate Development Projects

2012

India's fastest-growing mid-sized companies third time in a row*

Business Excellence Award from Tata Housing

2018

Top Challenger of the Year from Construction World

2014

Outstanding concrete structure of Vidarbha from Ultratech

Best Safety Practices for Godrej Project from National Safety Council

2019

Most promising delivery from Realty Lion



Business Verticals





Real Estate

~Rs. 4,230 crore of Cumulative sales in last 8 years

Commitment to quality and timely delivery

Partnering with leading architects and consultants

In-house construction capabilities ensuring timely completion and maximizing returns

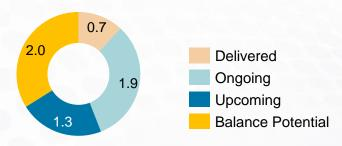
~3.2 Million

Sq.ft. of Ongoing & Upcoming Real Estate projects

7

Residential Real Estate projects delivered before time

Real Estate Portfolio (Million Sq.ft.)



EPC Business

Vast expertise and experience in civil construction of port infrastructure, Residential, Commercial, Industrial & Institutional Buildings

Efficient project monitoring and cost control

Qualified and well-trained team of about 600 employees

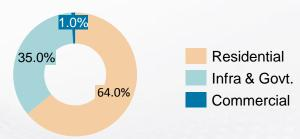
~25 Million

Sq.ft. of Residential & Commercial Building construction executed

7

Private Ports constructed in India (Onshore Infra)

Order Book Rs. 665 crore





Our Journey





1964	1991	1997	2002	2004
Started by Mr. Kishore Shah as a partnership firm engaged in industrial contracting works	Mr. Parag Shah (son of Mr. Kishore Shah) joins the business with professional insights and expertise	Bagged contract for constructing the first international private port in India for P&O Ports (Now DP World) at Nhava Sheva, Navi Mumbai	Man Construction Private Limited was incorporated	Received port infrastructure project for GTI from AP Moller Group, catapulting the company as a key private port contractor in the country
2006	2007	2008	2010	2012

Secured two landmark projects executed using MIVAN technology
One of the largest township under
Slum Rehab Scheme in Mumbai

Residential complex, 'Orchid Woods' comprising of three towers of 55 storey - One of the tallest structures in

western suburbs of Mumbai

Received yet another port infrastructure project for execution Reclamation Work for ICTT Vallarpadam, Kochi – India's 1st Transshipment terminal

Now associated with 5 major ports in India

Awarded the prestigious Government residential project by Pimpri Chinchwad Municipal Corporation under EWS scheme (113 buildings built) Entered the capital markets with an IPO and were subsequently listed on the NSE and the BSE in March 2010; IPO was oversubscribed by over 60 times Ventured into Real Estate
Development with first
Residential Development
project 'Aaradhya Tower' in
Ghatkopar, Mumbai



Our Journey





2013

2014

2016

2017

2018

Mr. Manan Shah (son of Mr. Parag Shah) joins the Company with a passion for Real estate

Launched its first mega Real Estate Project 'Atmosphere' in 2014 in partnership with The Wadhwa Group and Chandak Developers



Completed 'Atmosphere' before the scheduled delivery date in 2019

Received large port order worth
Rs. 751 crore from BMCT, a wholly
owned subsidiary of Port of
Singapore Authority (PSA) for
execution of Nhava Sheva Terminal
4 – Phase 1 at JNPT, Navi Mumbai



Completed the port work for Nhava Sheva Terminal 4 – Phase 1 in a tight schedule of 24 months; value of work executed by the end of project was Rs. 865 crore in 2018 Launched a premium mid-sized Residential Development project 'Aaradhya Nine' in Ghatkopar East, Mumbai.

Received an overwhelming response in pre-launch, sold about 60% apartments in pre-launch



Completed 'Aaradhya Nine' **before the scheduled delivery date in 2019**

Received two work orders worth Rs. 220 crore for constructing residential units under the Pradhan Mantri Awas Yojna (PMAY) Housing Scheme in Pune





Strength of Real Estate Business



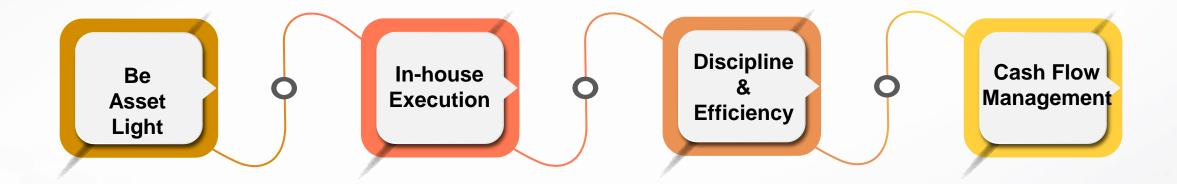


Proven track record of quality and timely delivery;

7 Residential projects delivered - all before the scheduled delivery date

Man Infra (through its SPVs) has invested ~Rs. 619.40 crores in own Real Estate Development Projects as on 30th Sept 2021

About **3.2 million sq. ft.** (Carpet area) of ongoing and upcoming Residential Development Projects.



Joint development model; spreads risk and leverages on partners capabilities as well Capitalizing on Man Infra's execution capabilities leading to better control & margin expansion

Maintain Project Discipline and Tight project monitoring ensuring no cost over runs and margin expansion

Maintain financial discipline with focus on Cash Flow management to manage Project risks and earn high IRR





Sr. No.	Project Name	Name of developing entity	MICL's Stake	Туре	Location	RERA Carpet area (sq ft.)	Area sold (sq. ft.) as on 30.09.2021	Estimated Date of Completion	Total Units	Units Sold as on 30.09.2021
1	Aaradhya Eastwind	MICL Developers LLP	99.99%	Residential	Vikhroli, Mumbai	1,02,484	75,518	Sept-22	164	122
2	Aaradhya High Park - Phase 1*	Man Vastucon LLP	99.99%	Total - 4 Residential and 1 Commercial (Aaradhya Primus)	Near Dahisar, Thane	4,20,418	3,89,057	Sept-22	840	792
3	Aaradhya One Earth #	Man Realtors & Holdings P.L.	62.79%	Total - 7 Residential and 1 Commercial (Aaradhya Square)	Ghatkopar, Mumbai	4,54,359	3,48,500	Dec-25	500	387
4	Atmosphere - Phase 2 \$	Atmosphere Realty P.L	17.50%	Total - 3 Residential (Atmosphere O2) and 1 Commercial (The Gateway)	Mulund, Mumbai	7,12,420	4,01,863	Jun-26	1,170	654
5	Insignia ^^	Man Chandak Realty LLP	50%	Residential	Vile Parle, Mumbai	37,040	9,259	Dec-22	46	11
		_			TOTAL	17,26,721	12,24,197	_	2,720	1,966

^{* 4} out of 6 towers launched in Phase 1. Further Potential of approximately 15.0 Lakh Sq. Ft. Carpet Area



^{#8} out of 9 towers launched till date (1 Commercial tower yet to be launched)

^{\$} Further Potential of ~2.4 Lakh Carpet Area

[↑] Further Potential of ~2.75 Lakh Carpet Area

Real Estate – Upcoming Projects





Sr. No.	Project Name	Name of developing entity	MICL's Stake	Туре	Location	~ Carpet area (sq ft.)	Expected Start Date / Date of Completion	Total Units
1	Aaradhya High Park - Phase 1	Man Vastucon LLP	99.99%	2 Residential Towers	Near Dahisar, Thane	2,21,460	Oct-21 / Sept–24	468
2	Aaradhya One Earth	Man Realtors & Holdings P.L.	62.79%	1 Commercial Tower	Ghatkopar, Mumbai	44,000	Dec-22/ Dec-25	14
3	MHADA Redevelopment project	Man Infracontracts LLP	70.00%	Residential	Juhu, Mumbai	Under Approval Stage		
4	Redevelopment project	MICL Builders LLP	52.10%	Residential / Commercial	Chembur, Mumbai	In Initial Stage		










AMFNITIFS

Aaradhya Primus






















AMENITIES

















AMENITIES









Aaradhya Square









AMENITIES

The Gateway









Real Estate – Completed Projects





Project	Туре	Total Units	No. of Units Sold	Total Carpet Area (sq.ft.)	Carpet Area Sold (sq.ft.)	Completion Date
Atmosphere - Phase 1	Residential	721	716	517,775	512,862	
Aaradhya Nine	Residential	155	155	109,062	109,062	
Aaradhya Residency	Residential	46	46	30,210	30,210	All 7 Deal Fatata
Aaradhya Signature	Residential	27	27	32,590	32,590	All 7 Real Estate Project completed
Aaradhya Saphalya	Residential	5	5	4,244	4,244	well within
Aaradhya Nalanda	Residential	10	10	8,405	8,405	completion time
Aaradhya Tower	Residential	48	48	46,994		
Completed - Total (B)		1,012	1,007	749,280	744,367	

aaradhya tower





























Strength of EPC Business









Team Size of about **600 employees**, Qualified and well-trained workforce



Owned Plant & equipment and limited subcontracting result in better execution



Experience in executing high-rise buildings and mass housing developments



Efficient project monitoring and cost control



Commitment to **quality and timely delivery** resulting in repeat business from clients

Marquee Clientele with excellent client relationships






















































EPC - Port Infrastructure







Nhava Sheva International Container Terminal

20 Hectares



Bharat Mumbai Container Terminals
Pvt Ltd (BMCT)

90 Hectares



Gateway Terminals India Pvt Ltd (GTI)

29 Hectares



Mundra International Container Terminal (MICT)

23 Hectares



Chennai Container Terminal (CCT)

15 Hectares



International Container
Transhipment Terminal (ICTT)

30 Hectares



Gujrat Pipavav Port Ltd.

15 Hectares



Residential Buildings & Townships







Kohinoor Residency

CLIENT: Kohinoor Planet Construction Pvt.

Ltd.

AREA: 0.30 Million Sq. Ft.



Blue Ridge

CLIENT: Flagship Infrastructure Pvt Ltd.

AREA: 1.68 Million Sq. Ft.



Anandam City

CLIENT: Godrej Properties Limited

AREA: 1.33 Million Sq. Ft.



SRA Township

CLIENT: DB Realty

AREA: 7.32 Million Sq. Ft.



PCMC - EWS

CLIENT: Pimpri Chinchwad Municipal Corporation (PCMC)

AREA: 2.46 Million Sq. Ft.



Orchid Woods

CLIENT: DB Realty

AREA: 1.95 Million Sq. Ft.



Rehab Buildings - Tata Housing

CLIENT : Tata Housing Development Co. Ltd.

AREA: 0.86 Million Sq. Ft.

and many more....

Commercial Buildings / Institutions / IT / Hospitals







Kohinoor Commercial Complex

CLIENT: Kohinoor Planet Construction Pvt.

Ltd.

AREA: 0.36 Million Sq. Ft.



Sai Complex

CLIENT: Shirdi Nagar Panchayat

AREA: 0.07 Million Sq. Ft.



Ramsheth Thakur International Sports Complex

CLIENT: Thakur Infraprojects Private Ltd.

AREA: 0.10 Million Sq. Ft.



Kohinoor Hospital

CLIENT: Kohinoor Hospital Trust

AREA: 0.25 Million Sq. Ft.



Godfrey Phillips Factory Shed

CLIENT: Godfrey Phillips India Ltd.

AREA: 0.10 Million Sq. Ft.



Gigaplex IT Park

CLIENT: B Raheja Builders Pvt. Ltd.

AREA: 0.52 Million Sq. Ft.



Airtel Mobile Switching & Data Centre

CLIENT: Bharti Airtel Ltd. **AREA:** 0.06 Million Sq. Ft.



Jindal Stainless Steelway Factory

CLIENT: Jindal Stainless Steelway Ltd.

AREA: 0.08 Million Sq. Ft.

EPC - Ongoing Projects







Infrastructure Works

~1.45 Million Of Construction Work

- IPRCL Phase 2
- PCMC EWS Housing
- PCMC Charholi & Ravet







Residential Works

~3.42 Million Of Construction Work

- · Atmosphere Phase II
- · Aaradhya High Park- Phase 1
- Insignia Vile Parle





Commercial & Institutional Works

~0.02 Million Of Construction Work

Aaradhya Primus



Experienced Management Team







MR. PARAG SHAH

Non-executive Chairman & Promoter

30 years of experience in the construction industry.

Led the Company as a Managing Director before handing over reins to his son Mr. Manan Shah in 2019.

Under his leadership, the Company won the prestigious contract for construction of the first private port in India at Nhava Sheva, JNPT. He continues to guide and provides overall strategic direction to the Company.



MR. MANAN SHAH

Managing Director

Leads the EPC and Real Estate Business Development.

Joined the Company in 2013, he was instrumental in growing the Group's Real Estate Business.

His tremendous foresight enables the Company to take strategic decisions at every stage of the Company's development.



MR. SUKETU SHAH

Joint Managing Director

Leads the project execution team with a technical eye towards detail, successful engineering and resource planning.

Associated with the Company for more than 25 years.

His leadership skills have enabled the company to execute complex projects successfully.



MR. ASHOK MEHTA

Finance Director

A qualified Chartered Accountant, he has over 35 years of experience both in India and abroad in finance, accounts, systems and commercial aspects of the business in trading and manufacturing organizations.

He oversees all finance and accounting operations of the Company.

Professional & Independent Board







MR. BERJIS DESAI



A Master of Law from the University of Cambridge, he is an independent legal counsel engaged in Private Client Practice.

Retired as Managing Partner of J Sagar Associates, a National Law Firm; he guides the company towards strong corporate governance and culture of compliance.



MR. KAMLESH VIKAMSEY

Independent Director

Former President of the Institute of Chartered Accountants of India and a Member of the Audit Advisory Committee to The United Nations and UNICEF.

He guides the company in the areas of tax policies, audit & accounting.



MR. DHARMESH SHAH

Independent Director

Member of the Institution of Mechanical Engineers and a Fellow of the Institution of Valuers, he guides the company in overall financial planning and asset allocation.



MS. KAVITA UPADHYAY

Independent Director

A Chartered Accountant, practicing in the name of Kavita B Upadhyay and Associates. She has over a decade of experience in the field of Accounting, Direct and Indirect Taxation, Transfer Pricing and Tax Compliance.

Way Forward







- Asset Light Model to minimize risks
- Select Partner of Choice, Benefit from Partner Capabilities & Develop multiple projects
- To explore new opportunities in Real Estate with enhanced liquidity
- Venturing into global market (USA) for exploring real estate opportunities

Capture the Infra Growth Story

- Opportunity driven by Govt. schemes like PMAY to provide 'Housing for All'
- Investment of Rs. 1.42 trillion by 2035 under the Sagarmala Programme for modernization of ports
- Huge investment outlay for Roads, Highways & Bridges to support the growing urbanization

Q2 FY22 Financial Performance*





Revenue from Operations

Rs. 247 crores



EBITDA

Rs. 78 crores

EBITDA Margins at 31.4%



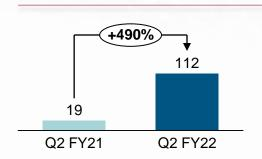
Profit After Tax^

Rs. 111 crores

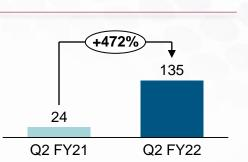
PAT Margins at 26.3%



Real Estate Business



EPC Business



Order Book of **Rs. 665 crores** (As on 30th September 2021) Residential (64%), Infrastructure & Govt. Sector (35%) and Commercial (1%)

Real Estate Portfolio (Million Sq.ft.)



^{*} On Consolidated Basis
^ PAT is After Non Controlling Interest

Q2 & H1 FY22 Consolidated Financial Highlights





Particulars (Rs. Crs.)	Q2 FY22	Q2 FY21	Y-o-Y	H1 FY22	H1 FY21	Y-o-Y
Total Revenue	247.3	42.6	480%	400.7	65.5	512%
Total Expense	169.7	29.3		253.2	38.2	
EBITDA	77.7	13.3	482%	147.5	27.3	441%
EBITDA Margin (%)	31.4%	31.3%		36.8%	41.6%	
Other Income	175.6	6.5		182.2	12.4	
Depreciation and Amortisation Expense	2.2	1.6		4.1	3.1	
Finance Cost	16.7	13.4		33.5	25.7	
Profit before Tax	233.2	5.0		290.3	10.7	
Tax	61.0	5.4		73.2	9.8	
Profit After Tax	172.2	-0.4		217.1	0.9	
Non Controlling Interest	60.8	-1.8		72.9	-2.8	
Profit After Tax after Non-Controlling Interest	111.3	1.4	7633%	144.2	3.7	3745%
PAT Margins (%)	26.3%	2.9%		24.7%	4.8%	

Q2 & H1 FY22 Standalone Financial Highlights





Particulars (Rs. Crs.)	Q2 FY22	Q2 FY21	Y-o-Y	H1 FY22	H1 FY21	Y-o-Y
Total Revenue	43.6	21.0	108%	95.2	28.2	238%
Total Expense	38.1	20.7		71.1	30.9	
EBITDA	5.5	0.3	1,622%	24.1	-2.7	NA
EBITDA Margin (%)	12.6%	1.5%		25.3%	-9.4%	
Other Income	29.6	23.1		47.0	46.6	
Depreciation and Amortisation Expense	1.2	1.0		2.2	2.0	
Finance Cost	0.1	0.1		0.2	0.2	
Profit before Tax	33.8	22.3		68.6	41.7	0.000
Tax	3.9	2.0		11.5	6.8	
Profit After Tax	29.8	20.3	47%	57.1	34.9	64%
PAT Margins (%)	40.8%	46.0%		40.2%	46.7%	

Historical Financial Highlights - Consolidated





Profit & Loss Statement (Rs. Crs.)	Mar-21	Mar-20	Mar-19	Mar-18	Mar-17
Revenue from Operations	427.2	267.0	371.4	651.6	451.7
Total Expense	330.6	269.7	271.6	452.2	345.9
EBITDA	96.6	-2.7	99.8	199.4	105.8
EBITDA %	22.6%	-	26.9%	30.6%	23.4%
Other Income	24.9	27.2	31.4	44.2	47.5
Depreciation and Amortisation Expense	9.2	7.1	7.4	8.0	7.7
Finance Costs	58.4	56.9	53.4	55.5	38.7
Profit before Tax	55.1	-34.4	85.5	178.8	112.2
Tax	21.8	-22.2	42.9	69.6	46.8
Profit After Tax	33.3	-12.2	42.6	109.2	65.4
Non Controlling Interest	1.3	-5.1	0.8	42.6	12.5
Profit After Tax after Non-Controlling Interest	32.0	-7.1	41.8	66.5	53.0
PAT Margins (%)	7.1%		10.4%	9.6%	10.6%

Particulars (Rs. Crs.)	Mar-21	Mar-20	Mar-19	Mar-18	Mar-17
Equity Share Capital	49.5	49.5	49.5	49.5	49.5
Other Equity	625.3	620.3	644.5	638.9	604.9
Equity attributable to owners of Man Infraconstruction Limited	674.8	669.8	694.0	688.4	654.4
Non Controlling Interest	18.7	19.1	42.5	73.8	43.1
Total Equity	693.5	688.8	736.5	762.2	697.5
Long Term Borrowings	323.5	363.2	402.8	388.8	248.5
Short Term Borrowings	182.9	33.2	47.4	47.7	47.1
Total Borrowings	506.4	396.4	450.2	436.5	295.6

Particulars (Rs. Crs.)	Mar-21	Mar-20	Mar-19	Mar-18	Mar-17
Total Cash & Cash Equivalents	299.5	156.3	163.1	236.5	343.8

Historical Financial Highlights - Standalone





Profit & Loss Statement (Rs. Crs.)	Mar-21	Mar-20	Mar-19	Mar-18	Mar-17
Revenue from Operations	119.6	107.0	166.5	192.9	158.4
Total Expense	115.9	108.8	125.7	175.2	130.0
EBITDA	3.7	-1.8	40.8	17.7	28.4
EBITDA %	3.1%	-	24.5%	9.2%	17.9%
Other Income	113.8	96.3	107.5	90.3	66.6
Depreciation and Amortisation Expense	6.5	4.8	4.0	4.8	5.5
Finance Costs	1.2	1.1	1.5	0.9	0.9
Profit before Tax	109.8	88.6	142.8	102.2	88.7
Tax	17.4	19.9	34.3	28.5	29.0
Profit After Tax	92.4	68.7	108.5	73.7	59.6
PAT Margins (%)	39.6%	33.8%	39.6%	26.0%	26.5%

Particulars (Rs. Crs.)	Mar-21	Mar-20	Mar-19	Mar-18	Mar-17
Equity Share Capital	49.5	49.5	49.5	49.5	49.5
Other Equity	881.2	811.2	756.6	678.5	633.7
Total Equity	930.7	860.7	806.1	728.0	683.2
Long Term Borrowings	0.0	0.0	0.0	0.0	0.0
Short Term Borrowings	0.0	0.0	10.4	0.0	0.0
Total Borrowings	0.0	0.0	10.4	0.0	0.0

Particulars (Rs. Crs.)	Mar-21	Mar-20	Mar-19	Mar-18	Mar-17
Total Cash & Cash Equivalents	191.4	61.0	60.3	141.4	219.5
Loans (given to own Real estate SPVs)	528.9	521.1	536.3	423.9	272.7





Thank You

Company: Man Infraconstruction Limited	Investor Relations: Orient Capital
Name: Ms. Shruti Udeshi	Name: Mr. Deven Dhruva
Email: shruti@maninfra.com	Email: deven.dhruva@linkintime.co.in
CIN: L70200MH2002PLC136849	Tel: +91 98333 73300
www.maninfra.com	www.orientcap.com

Corporate Office: 12th Floor, Krushal Commercial Complex, GM Road, Chembur(W), Mumbai – 400089

Telephone: +91 22 4246 3999

Construction: www.maninfra.com | Real Estate: www.miclgroup.in