

May 09, 2022

National Stock Exchange of India Ltd.,	BSE Ltd.,	Metropolitan Stock Exchange of India Ltd.,
Exchange Plaza, C-1 Block G, Bandra Kurla Complex Bandra [E], Mumbai – 400051	Phiroze Jeejeebhoy Towers, Dalal Street, Fort, Mumbai - 400 001	Vibgyor Towers, 4 th Floor, Plot No. C62, G - Block, Opp. Trident Hotel, Bandra Kurla, Complex, Bandra (E), Mumbai – 400098
NSE Scrip Symbol: BLS	BSE Scrip Code: 540073	MSE Scrip Symbol: BLS

Subject:

Dear Sir / Madam,

Subject: Investor Presentation

Pursuant to Regulation 30 read with Schedule III of Securities and Exchange Board of India (Listing Obligations and Disclosure Requirements) Regulations 2015, please find enclosed a Investor Presentation with respect to audited financial performance of the BLS International Services Limited for the fourth quarter and financial year ended March 31, 2022.

You are requested to take the same on your records.

For BLS International Services Limited

••••••

Dharak A. Mehta Company Secretary and Compliance Officer ICSI Membership No.: ACS40502

Encl: as above

BLS INTERNATIONAL Investor Presentation Q4FY22

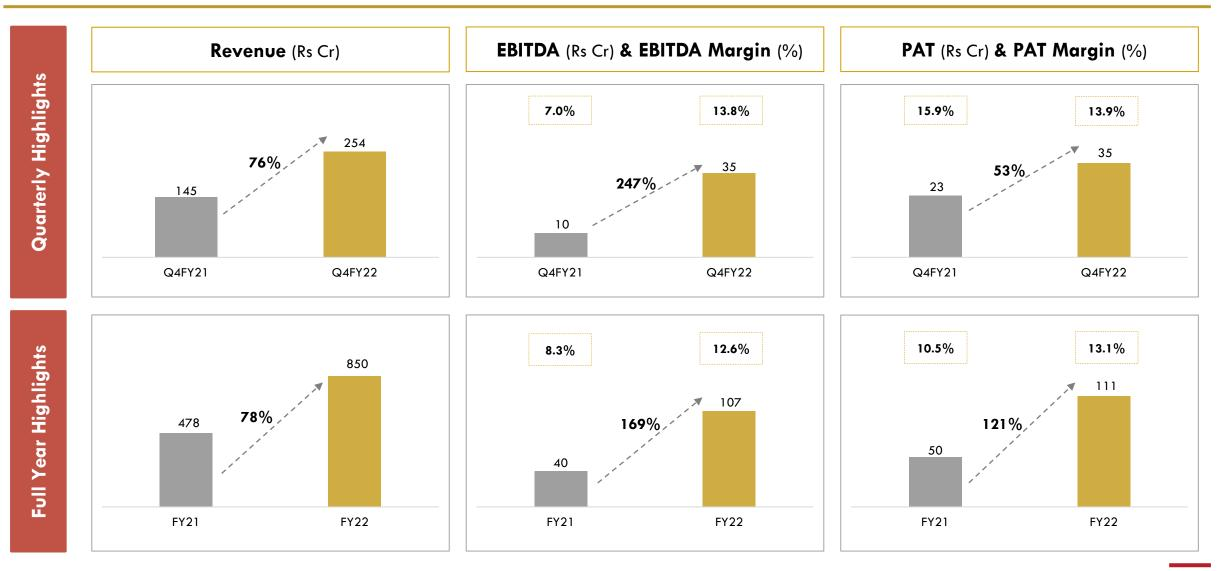




Q4 & FY22 Highlights

Financial Highlights

BLS





(Rs. in Cr)	Q4 FY22	Q4 FY21	% Change	
Revenue	253.8	144.6	75.5%	
Gross Profit	83.3	40.1	107.7%	
(Gross Margin)	32.8%	27.7%	510 Bps	
Operating expenses	48.3	30.0	61.0%	
EBITDA	35.0	10.1	246.5%	
(EBITDA Margin)	13.8%	7.0%	680 Bps	
Finance Cost	0.4	0.2	100.0%	
Depreciation	2.4	2.5	4.0%	
Other Income	5.1	8.2	-37.8%	
РВТ	37.3	15.6	1 39 .1%	
(PBT Margin)	14.7%	10.8%	390 Bps	
Tax Expenses	2.1	-7.4		
PAT	35.2	23.0	53.0%	
(PAT Margin)	1 3.9 %	15.9%		
EPS (in Rs.)	3.44	2.29		

FY22	FY21	% Change
849.9	478.4	77.7%
276.0	141.9	94.5 %
32.5%	29.7%	280 Bps
169.1	102.1	65.6%
106.9	39.8	168.6%
12.6%	8.3%	430 Bps
0.7	0.5	40.0%
7.2	9.5	-24.2%
15.0	18.6	-19.4%
114.0	48.4	135.5%
13.4%	10.1%	330 Bps
2.8	-1.9	
111.2	50.3	121.1%
13.1%	10.5%	
10.86	4.90	

- Operational revenue up 77.7% YoY in FY22 and 75.5% YoY in Q4FY22 driven by bounce back of visa & consular business and outperformance in the citizen services business
- EBITDA for Q4FY22 up 246.5% YoY with EBITDA margin of 13.8% up from 7.0% in Q4FY21
- EBITDA and Margin for FY22 has improved on the back of higher demand of travel and due to operational efficiencies
- Announced a bonus issue of 1:1, i.e. 1 bonus equity share for each 1 fully paid equity shares held.
- Board has considered and recommended a final dividend of ₹ 0.25 per share (on post bonus paid up share capital of ₹ 20.49 cr) aggregating ₹ 5.12 cr. This, together with interim dividend of ₹ 1.00 per share, aggregates to ₹ 15.4 cr of proposed dividend payout for FY22.



(Rs. in Cr)	Mar'21	Mar'22
Share Capital	10.3	10.3
Shareholders' Funds	459.8	569.8
Non controlling Interest	0.1	0.0
Provisions	3.0	2.9
Total Non-Current Liabilities	3.3	9.2
Borrowings	-	3.1
Trade Payables	9.6	18.3
Other Current Liabilities	7.5	9.3
Current Tax Liabilities	0.1	0.0
Other Financial Liabilities	17.6	21.7
Provisions	0.1	0.1
Total Current Liabilities	34.9	54.3
Total Liabilities	498.1	633.3

(Rs. in Cr)	Mar'21	Mar'22
Fixed Assets incl. CWIP	23.9	84.2
Intangible Assets	13.8	20.0
Deferred Tax (Net)	6.7	8.7
Investments	24.1	70.1
Other Financial Assets	15.9	41.4
Other Non Current Assets	0.8	0.2
Total Non-Current Assets	85.2	232.6
Sundry Debtors	100.2	22.3
Cash and Bank	277.4	324.2
Other Financial Assets	27.0	38.8
Other Current Assets	5.1	10.2
Current Tax (Net)	3.2	5.2
Total Current Assets	412.9	400.7
Total Assets	498.1	633.3

 Cash, bank & equivalents stood at an all time high of ₹ 407.2 cr. This Includes ~ ₹ 324 cr of cash & bank, ₹ 46 cr of investments in bonds and ~ ₹ 37 cr of term deposits with maturity more than 12 months



Visa & Consular Business

- Signed renewal contract with Royal Thai Embassy for visa services
- Signs contract with the Republic of Philippines, Department of Foreign Affairs
- Won contract for Italy Visa Processing services in Russia
- Signed contract with the Embassy of India in Kuwait for Consular, Passport & Visa services
- Launched Immigration Consultancy for Canada

Starfin - National Business Correspondent

- Won contract with Bank of Baroda for Corporate Business Correspondent
- Selected as National Business Correspondent for India's largest bank, State Bank of India
- Empanelled by Punjab National Bank & Central Bank of India for National Business Correspondent business

Other Businesses

- Partnered with Knowledge Catalyst to issue Digital Health Certificates for passengers travelling to and from Singapore.
- Partnered with Flipkart to provide last mile services across the country
- Partnered with UTIITSL (UTI Infrastructure Technology & Services Ltd) to undertake verification, registration and e-card printing services across India
- Partnered with National Health Authority as service provider to process Ayushman Bharat Cards across India



Company overview



Expanding global network

Operating in 66 countries with a network of 15,500 application centers globally

Existing network offers a platform to pitch for new contracts

Value added services

Convenience services offered to the applicants is rapidly expanding

Key driver for margin expansion and a potential differentiator to win contracts

Ability to win marquee contracts

2016-21: Europe, GCC & ME, South American contracts

Marquee wins to build credential for other global contracts (1.5B USD worth contracts under renewal in next 2 years)

Diversified in other high growth tech-enabled services

e-Gov for UP, Punjab, Rajasthan, Afghanistan, Estonia and Nigeria are key wins in addition to last mile connectivity for SBI Centers across states to facilitate citizen services and financial inclusion

State-of-the-art digital infra

Highly secure processes with capabilities to handle large quantities of complex data

High entry barrier for any company

Net debt free and high FCF business

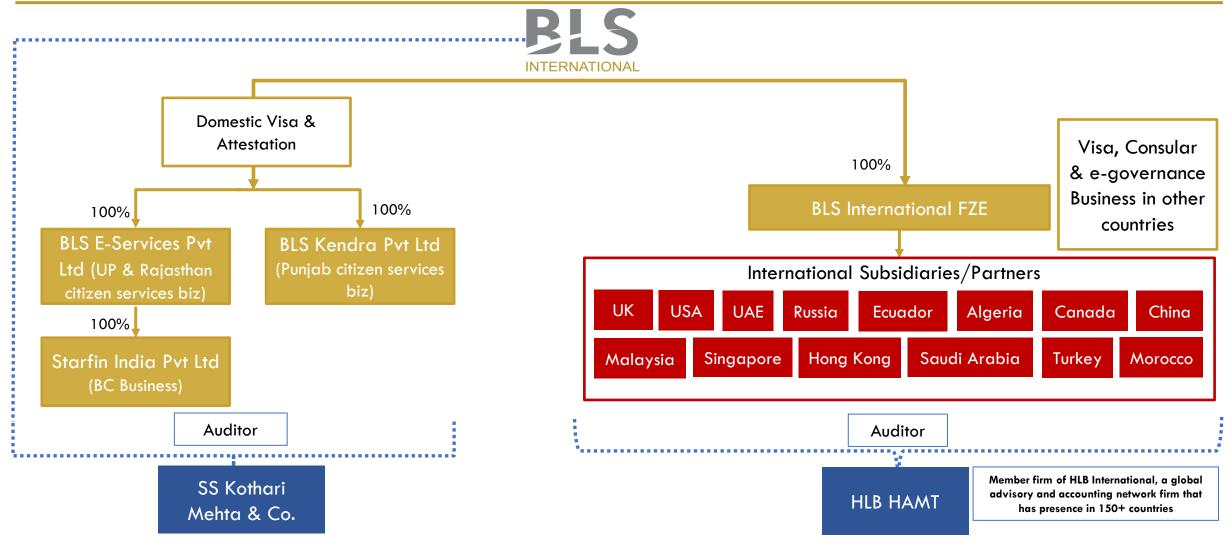
Visa Application Centers are leased and Citizen service offices are developed by Govt. and operated by BLS

Healthy balance sheet and return ratios

BLS has become a leading global player in visa processing and one of the early movers in tech-enabled citizen services

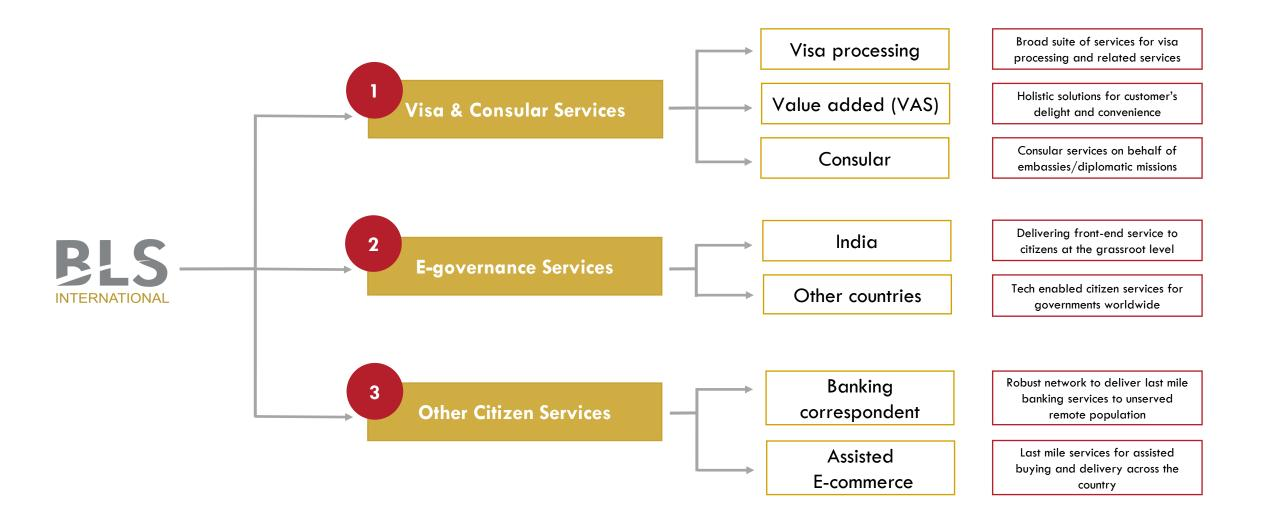
Corporate Structure





^{*} Only key operational subsidiaries/partners have been included







Visa Processing

Leading global player in the visa outsourcing service industry, with over 16 years of experience and ~52 million applications processed; Winning contracts across the globe

Services include:

- Outsourced visa processing
- Verification of documents
- Attestation of documents
- Biometrics
- E-Visa
- Other allied services

Value Added

Additional holistic services rolled out with speed & agility and offered to applicants for convenience and better experience.

Services include:

- Photocopy, courier & internet facility
- Premium lounge, form filling, insurance, SMS alert, translation services
- Mobile biometric

Consular

Services provided by the diplomatic mission of a country to citizens of that country who are living or traveling overseas - BLS has been working extensively with Indian mission and other missions globally

Services include:

- Passport renewal
- Authentication of travel documents
- Legalization of documents
- Renunciation of citizenship
- Notary services





		India G2C projects	
	Punjab Project		
	 Delivered front-end service (~254 G) 	2Cs) to Indian citizens at the grassroot level and	d enhanced citizen's convenience
	 Catered 1.84 crore population and c 	covered 16 districts across the state	
	 Decentralized service helped decong 	est traffic flow into cities, moderate carbon foo	otprint and reduce unproductive commuting
	Uttar Pradesh Project		
Ongoing	 Rolled out citizen services centres on k 	behalf of Uttar Pradesh Government in India	
	 Citizen services of all Government de 	epartments of UP through 12,000 Customer Serv	vice Centres (CSCs) opened through partners
	 ~360 G2C services provided through 	h CSCs	
	Rajasthan Project		
	 Awarded the contract for e-Mitra Kio 	osks in Rajasthan in 5 districts including Jaipur, A	Alwar, Ajmer, Jodhpur and Nagaur
		a Kiosk operators wherein a mix of G2C & B2C	
	Trained cadre (UAE)		
		External Affairs, providing customized solutions	s for its seven centers
Global	National Identification Card Programme		
experience	_		ification of Afaban nationals in CCC countries
		gement for Afghanistan. Registration and ident	_
		ed by the Estonian Police and Border Guard Bo	
	Initiative by National Identity Manage	ement Commission in Nigeria to enrol Nigerian	citizens into the national identity database





Present in 12

states

~3,000 CSP's

across the

country

INR 400 crores

monthly average volume

Starfin - National Business Correspondent

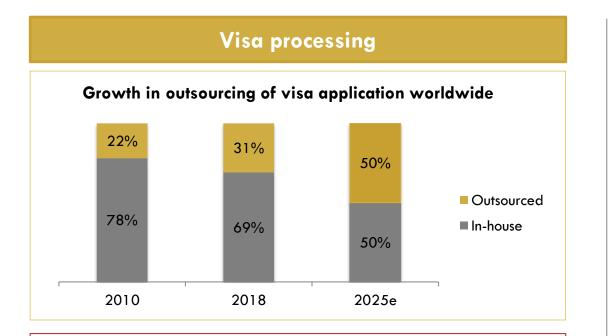
- BLS has established a robust network of centers to deliver last mile banking services to unserved and underserved rural and remote populations as part of Financial Inclusion Program of Govt. Of India.
- Offers various banking services like enrolment of customers, opening bank accounts, debit cards, balance enquiry, money transfer, etc.
- Starfin India has recently won a contract with Bank of Baroda; It is already empanelled as the National Business Correspondent (NBC) for State Bank of India; Corporate Business Correspondent for Uttarakhand Gramin Bank; and Microfinance Agency for Punjab National Bank
- Distinctively positioned to expand services, branches as well as our banking and non-banking collaborations

E-commerce & Other Services

- Providing help for e-commerce, insurance and travel assistance wherein people come to these centers for availing additional services along with the existing government services – helps in utilizing existing network and centers to cross sell more services
- Tying ups with e-commerce players for assisted buying and delivery
- Last mile delivery of products to centers or customer's place

Huge opportunities across business segments

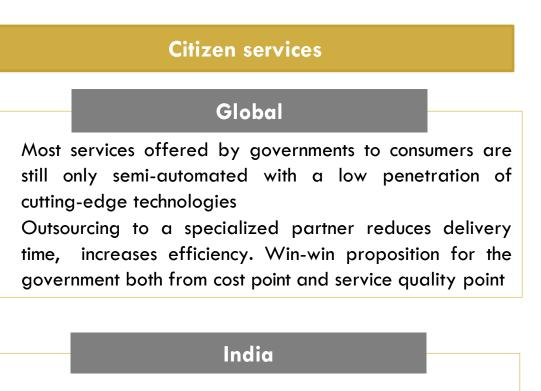




Majority of the market still managed in-house by embassies – growth opportunity is immense

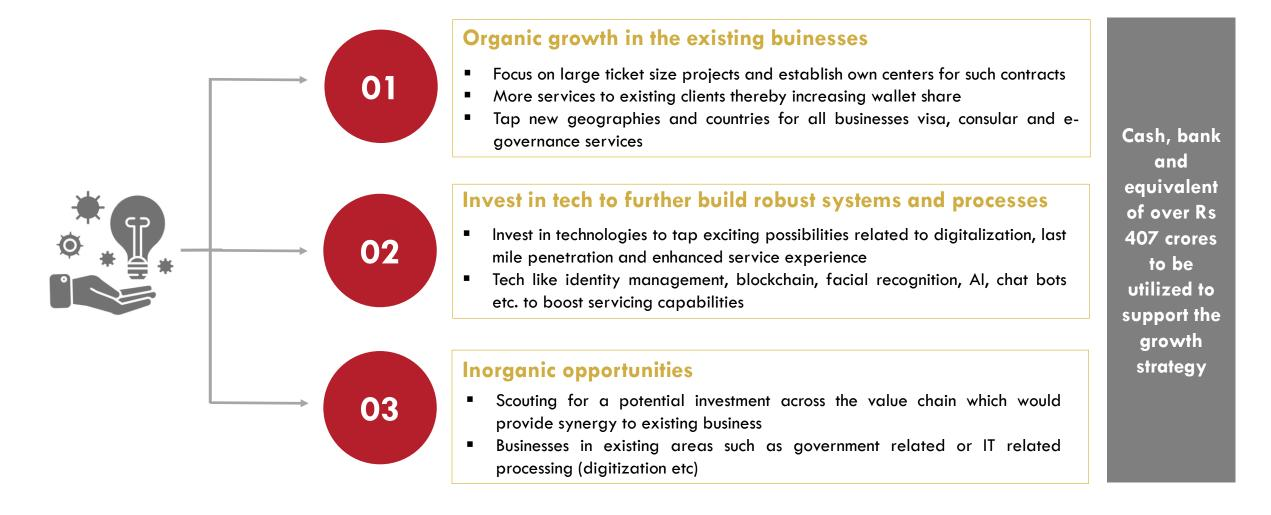
Niche industry with high entry barriers – established players like BLS at advantage to tap renewals

Significant opportunities and high growth potential helping increase market share gains



- Government is leveraging solutions & services from specialist providers to realize the vision of Digital India
- At both center and state levels, initiatives are being undertaken to promote the Digital India model for rendering public services effectively.

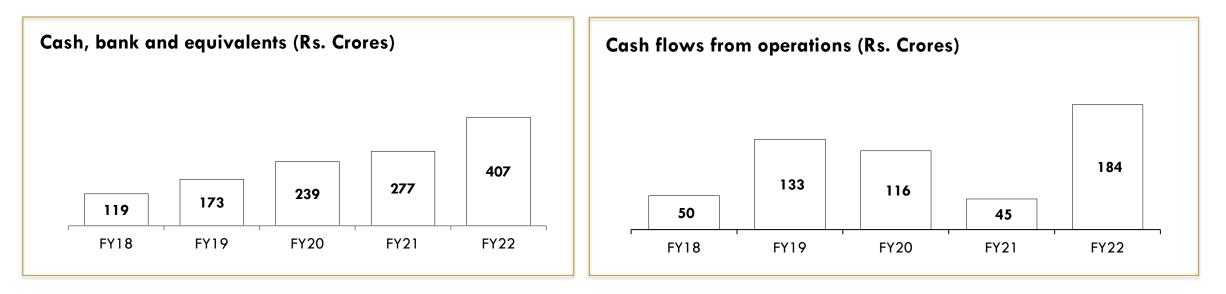


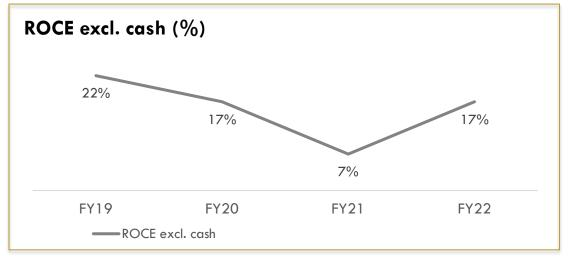




BLS Historical Financial Highlights









(Rs. in Cr)	FY18	FY19	FY20	FY21	FY22
Revenue	789	804	786	478	850
Gross Profit	295	266	236	142	276
(Gross Margin)	37%	33%	30%	30%	33%
Operating expenses	136	157	153	102	169
EBITDA	159	108	83	40	107
(EBITDA Margin)	20%	13%	11%	8%	13%
Finance Cost	12	10	2	0.5	0.7
Depreciation	40	19	12	9.5	7.2
Other Income	4.1	43	13	18	15
One-time income/ (expense)	-	35	(28)	-	_
PBT	111	122	55	48	114
(PBT Margin)	14%	15%	7%	10%	13%
Tax Expenses	14	17	2	(2)	3
Reported PAT	97	105	52	50	111
(PAT Margin)	12%	13%	7%	10%	13%



(Rs. in Cr)	Mar'20	Mar'21	Mar'22
Share Capital	10.3	10.3	10.3
Shareholders' Funds	428.5	459.8	569.8
Non controlling Interest	(0.1)	0.1	0.0
Provisions	2.8	3.0	2.9
Total Non-Current Liabilities	2.8	3.3	9.2
Borrowings	-	-	3.1
Trade Payables	16.5	9.6	18.3
Other Current Liabilities	5.0	7.5	9.3
Current Tax Liabilities	0.4	0.1	0.0
Other Financial Liabilities	16.0	17.6	21.7
Provisions	0.1	0.1	0.1
Total Current Liabilities	38.0	34.9	54.3
Total Liabilities	469.2	498.1	633.3

(Rs. in Cr)	Mar'20	Mar'21	Mar'22
Fixed Assets incl. CWIP	23.0	23.9	84.2
Intangible Assets	18.2	13.8	20.0
Deferred Tax (Net)	5.5	6.7	8.7
Investments	28.5	24.1	70.1
Other Financial Assets	7.0	15.9	41.4
Other Non Current Assets	0.0	0.8	0.2
Total Non-Current Assets	82.2	85.2	232.6
Sundry Debtors	112.8	100.2	22.3
Cash and Bank	239.3	277.4	324.2
Other Financial Assets	25.9	27.0	38.8
Other Current Assets	7.2	5.1	10.2
Current Tax (Net)	1.8	3.2	5.2
Total Current Assets	387.0	412.9	400.7
Total Assets	469.2	498.1	633.3

Historical Consolidated Cash Flow



(Rs. Cr)	FY	22		FY2	21
	144		Operating profit before WC change	48	
C/F from operating activities	48	185	Change in Working Capital	(3)	45
	(7)		Direct taxes	0	
	(82)		Purchase of property, plant and equipment and intangibles	(5)	
C/E from investing activities	(48)	(171)	Proceeds from sale / purchase of investment	3	(22)
C/F from investing activities	-	(171)	Gain on business acquisition	-	(22)
	(45)		Investments in term deposits	(25)	
	4		Interest incomes	5	
	-		Repayments of non-current borrowings	(1)	
	-		Proceeds from non-current borrowings	-	
	3	(10)	Repayment of current borrowing (Net)	-	(10)
C/F from financing activities	(2)	(12)	Repayment of lease liabilities	0	(10)
	(13)		Dividend paid (including dividend distribution tax)	(8)	
	-		Interest paid	(1)	
Net increase /(decrease) in cash and cash equivalent		2			13
Cash and cash equivalent at the beginning of the year		35			22
Cash and cash equivalent acquired during the acquisition new subsidiary		-			-
Cash and cash equivalent at the end of the year		37			35

20

Disclaimer

This presentation and the accompanying slides (the "Presentation"), which have been prepared by BLS International Services Limited (the "Company"), have been prepared solely for information purposes and do not constitute any offer, recommendation or invitation to purchase or subscribe for any securities, and shall not form the basis or be relied on in connection with any contract or binding commitment whatsoever. No offering of securities of the Company will be made except by means of a statutory offering document containing detailed information about the Company. This Presentation has been prepared by the Company based on information and data which the Company considers reliable, but the Company makes no representation or warranty, express or implied, whatsoever, and no reliance shall be placed on, the truth, accuracy, completeness, fairness and reasonableness of the contents of this Presentation. This Presentation may not be all inclusive and may not contain all of the information that you may consider material. Any liability in respect of the contents of, or any omission from, this Presentation is expressly excluded. Certain matters discussed in this Presentation may contain statements regarding the Company's market opportunity and business prospects that are individually and collectively forward-looking statements. Such forward-looking statements are not guaranteeing of future performance and are subject to known and unknown risks, uncertainties and assumptions that are difficult to predict. These risks and uncertainties include, but are not limited to, the performance of the Indian economy and of the economies of various international markets, the performance of the industry in India and world-wide, competition, the company's market preferences and its exposure to market risks, as well as other risks. The Company's actual results, levels of activity, performance or achievements, could differ materially and adversely from results expressed in or implied by this Presentation. The Company assumes no obligatio



Mr. Amit Sudhakar CFO, BLS International amit.s@blsinternational.net



Ms. Pooja Dokania / Mr. Parth Hemani Pareto Capital (Investor Relations Advisor) <u>pooja.dokania@paretocapital.in</u> <u>parth.hemani@paretocapital.in</u>