

 REGD.OFFICE:

 11, ZADE LAYOUT, BHARAT NAGAR,

 NAGPUR - 440 033, (M.S.) INDIA.

 PHONES: +91-712-2561000, 2560010, 6681888

 FAX: +91-712-2560202

 CIN: L74999MH1995PLC085878

 e-mail: solar@solargroup.com

 website: :www.solargroup.com

29th October, 2018

To, The Executive Director Listing Department National Stock Exchange of India Limited Exchange Plaza, Bandra Kurla Complex Bandra (E) Mumbai Trading Symbol: "SOLARINDS EQ" To, The Executive Director Listing Department BSE Limited Floor No. 25, PJ Towers Dalal Street Mumbai : 400001 Scrip code: 532725

Sub: Fact Sheet - Presentation on Unaudited Financial Results of the Company for the quarter and half year ended on 30th September, 2018.

Dear Sir/Madam,

Pursuant to Regulation 30 of the SEBI (Listing Regulations & Disclosure requirements) Regulations, 2015, we are enclosing herewith a copy of the presentation to analysts / investors on Unaudited Financial Results of the Company for the quarter and half year ended on 30th September, 2018.

The above information is also available on the website of the Company www.solargroup.com

This is for your information and record.

Kindly acknowledge the receipt of the same.

Yours truly,

For Solar Industries India Limited

Khushboo Pasari Company Secretary & Compliance Officer







Safety & HR



	Q2FY19		HYFY19	
	Supervisor	Operator	Supervisor	Operator
No. of training conducted	59	455	130	1014
Nos trained	1277	8166	2644	18259
Total Man Hours of training	2330	6859	5202	17838



Accident free man hours till 30th Sep 2018



Statutory & Regulatory

During the Quarter all the information under Regulation 46(2) of Listing Regulations and Companies Act, 2013 has been disseminated on the Company's Website and is updated on regular basis.

During the quarter the company has complied with all the compliances applicable under various Acts & Stock Exchange compliances mentioned below and the same are also available on Company's Website:

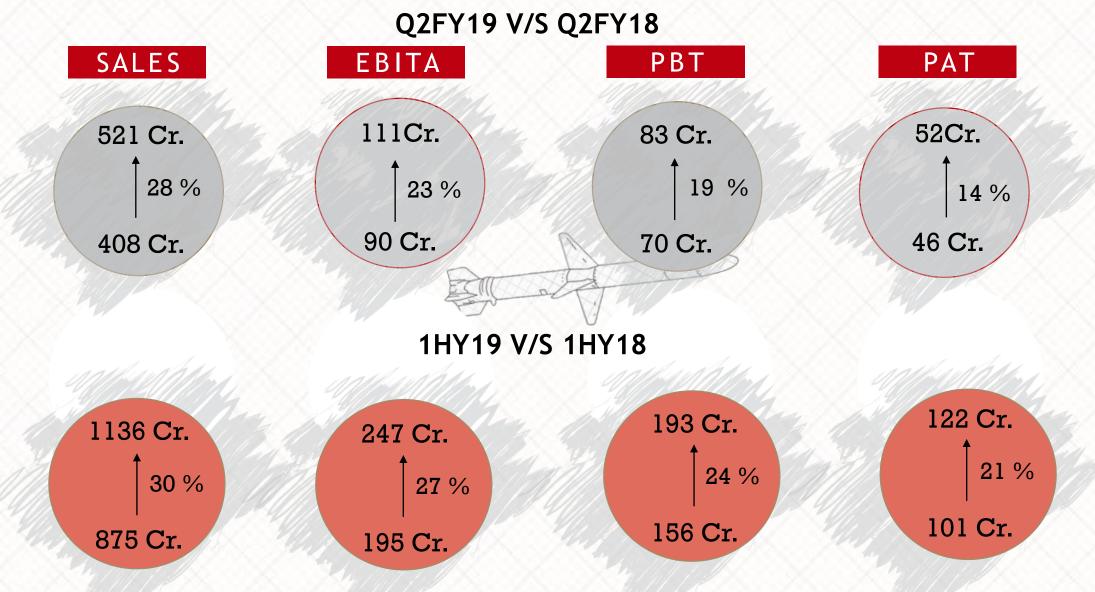


Compliance Status of Investor Intimation of Board Corporate Shareholding pattern in Financial results & certificate to the Complaints in meeting & Outcome of Governance report in compliance with limited review report exchange under compliance with the same under compliance with Regulation 31(1)(b). as per Regulation 33. regulation 7(3)Regulation 31(3) Regulation 29(1)(a)Regulation 27(2)(a)

Compliance under Regulation 40(9) & (10) on transfer & transmission of Shares



Consolidated Snapshot





Consolidated Half-Yearly Results

Rs. In Crores				% of Net Sales		
	HYFY19	HYFY18	% Change	HYFY19	HYFY18	Change
Net Sales	1135.58	875.10	29.77%			
EBIDTA	246.94	194.82	26.75%	21.75%	22.26%	(0.52)
Interest/ Fin	24.60	13.70	79.56%	2.17%	1.57%	0.60
Depreciation	29.11	25.28	15.15%	2.56%	2.89%	(0.33)
PBT	193.23	155.84	23.99%	17.02%	17.81%	(0.79)
Tax	65.33	47.71	36.93%	33.81%	30.61%	3.19
MI	6.39	7.61	(16.03)%	-	-	-
PAT After MI	121.51	100.52	20.88%	10.70%	11.49%	(0.79)

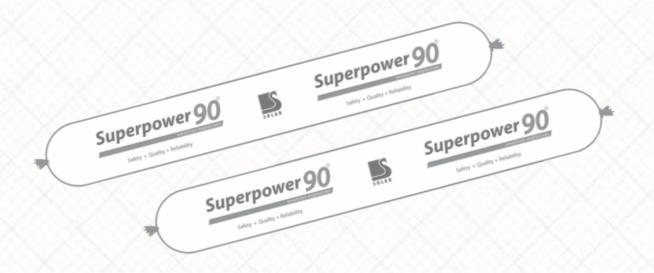


Consolidated Quarterly Results

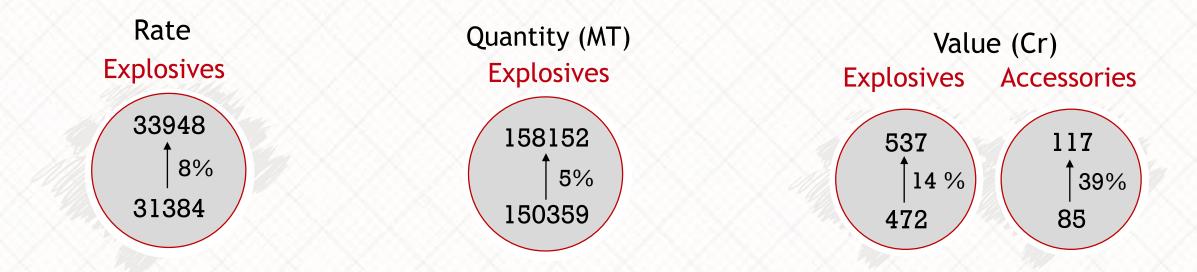
	Rs. In Crores			% of Net Sales				
	Q1FY19	Q2FY19	Q2FY18	% Change	Q1FY19	Q2FY19	Q2FY18	Change
Net Sales	614.72	520.86	408.40	27.54%	-	-	_	-
EBIDTA	135.88	111.06	90.47	22.76%	22.10%	21.32%	22.15%	(0.83)
Interest/Fin	11.92	12.68	7.86	61.32%	1.94%	2.43%	1.92%	0.51
Depreciation	13.97	15.14	12.76	18.65%	2.27%	2.91%	3.12%	(0.22)
PBT	109.99	83.24	69.85	19.17%	17.89%	15.98%	17.10%	(1.12)
Tax	37.07	28.26	21.60	30.83%	33.70%	33.95%	30.92%	3.03
MI	3.35	3.04	2.51	21.12%	-	-	-	-
PAT After MI	69.57	51.94	45.74	13.55%	11.32%	9.97%	11.20%	(1.23)



1HFY19 VS 1HFY18

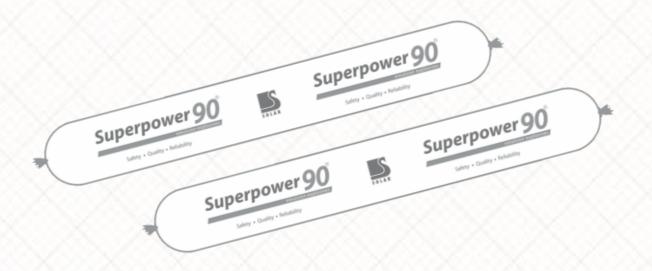




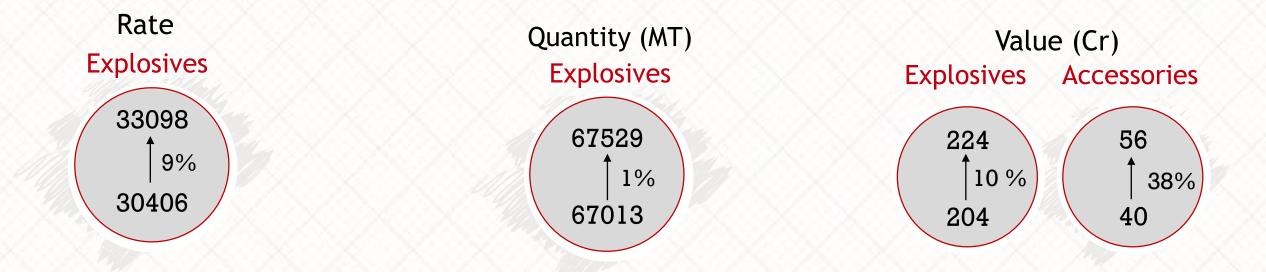




Q2FY19 V/S Q2FY18









Cost-Break-Up

1HYFY18

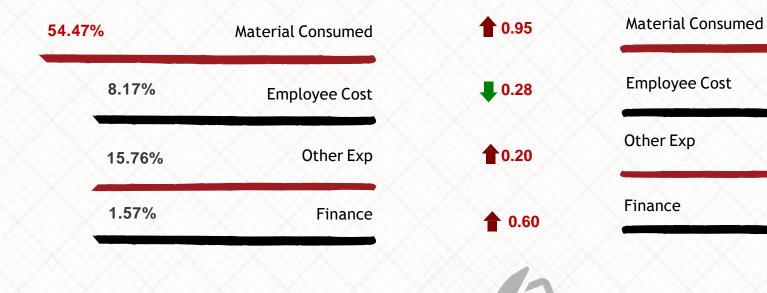
1HYFY19

55.41%

7.89%

15.95%

2.17%





Q1FY19

Cost-Break-Up

Q2FY19

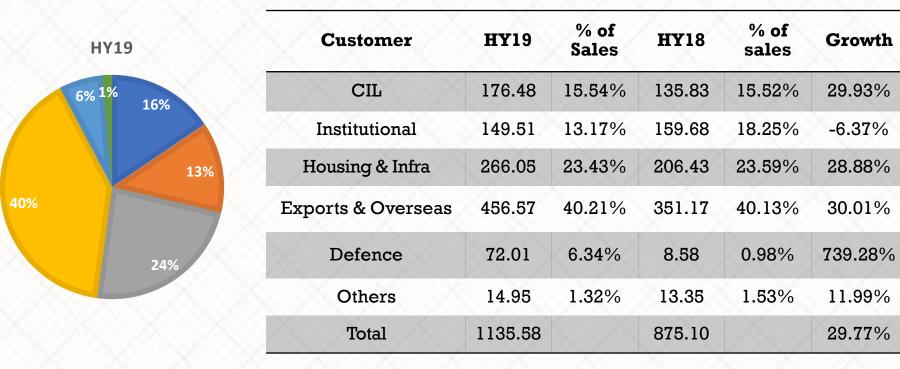
Q2FY18

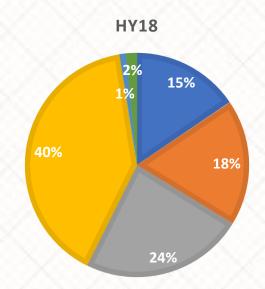
56.70%	Material Consumed	2.80	Material Consumed	53.90%	6 51. 1 2.64	.26%	Material Consumed
7.53%	Employee Cost	▲ 0.78	Employee Cost	8.32%	● 0.14	8.17%	Employee Cost
14.91%	Other Exp	1 2.27	Other Exp	17.19%	₽ 2.02	19.21%	Other Exp
1.94%	Finance	★ 0.50	Finance	2.43%	1 0.51	1.92%	Finance





Customers



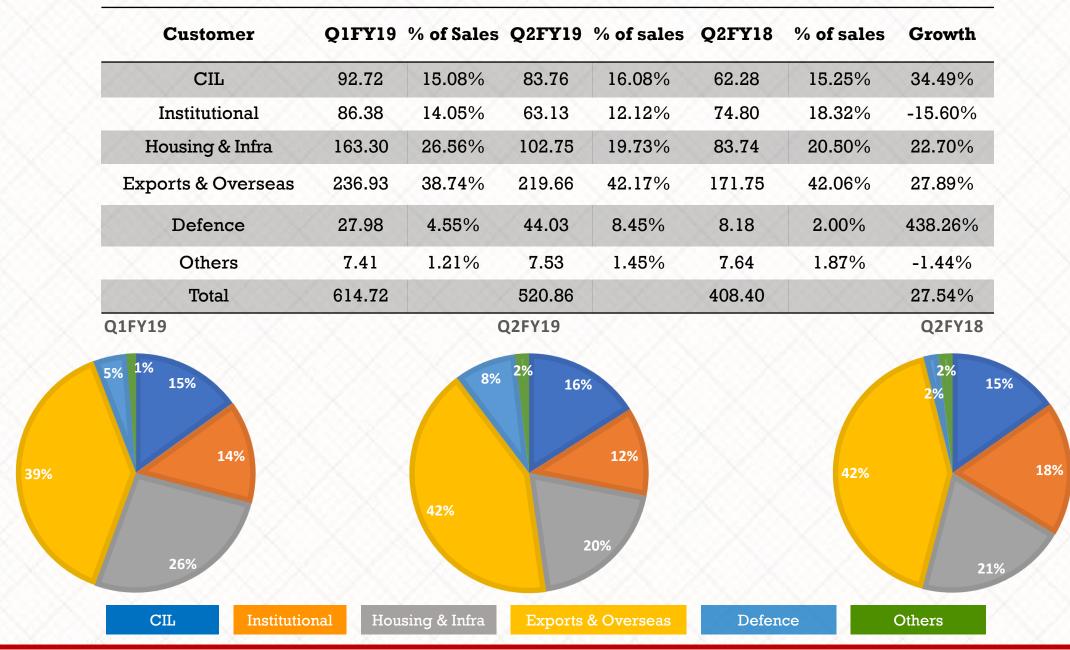




S O L A R

Customers

All the Quarters net of Taxes





Loan Position

FY 2017-18

Working Capital	₹ 226.36
Domestic	₹ 26.65
Overseas	₹ 199.71
Long Term	₹ 255.05
Domestic	₹ 195.97
Overseas	₹ 59.08
Total Debt	₹ 481.41
Cash & Investments	₹ 66.49
Cash &	

Net Debt ₹ 414.92

Total Debt to Equity 0.44

HY19

Working Capital	₹ 326.81
Domestic	₹ 54.19
Overseas	₹ 272.62
Long Term	₹ 248.03
Domestic	₹193.3
Overseas	₹ 54.73
Total Debt	₹ 574.84
Cash & Investments	₹ 32.33
Investments	

Net Debt ₹ 542.51

Total Debt to Equity 0.52



Balance Sheet (Extract)

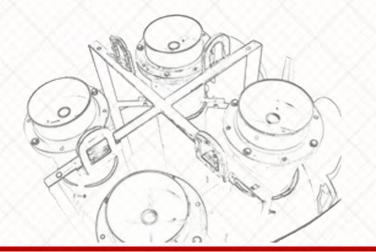
Particulars	HYFY19	FY 17-18
Non Current Assets	1260.69	1169.71
Capital Employed	1404.19	1421.00
ROCE (%)	31.03%	26.20%
ROE (%)	22.13%	20.35%
Debtor Days	65	69
Inventory Days	81	80
Creditor Days	54	44
Working Capital Days	92	105
EPS (Face Value Rs. 2)	26.85	24.37






Capex till 30.09.2018 Rs.144.84 Crs

The total plan for this year is ₹ 300 Crs.







Order Book



Coal India's Order Book

Approx 732 Crs



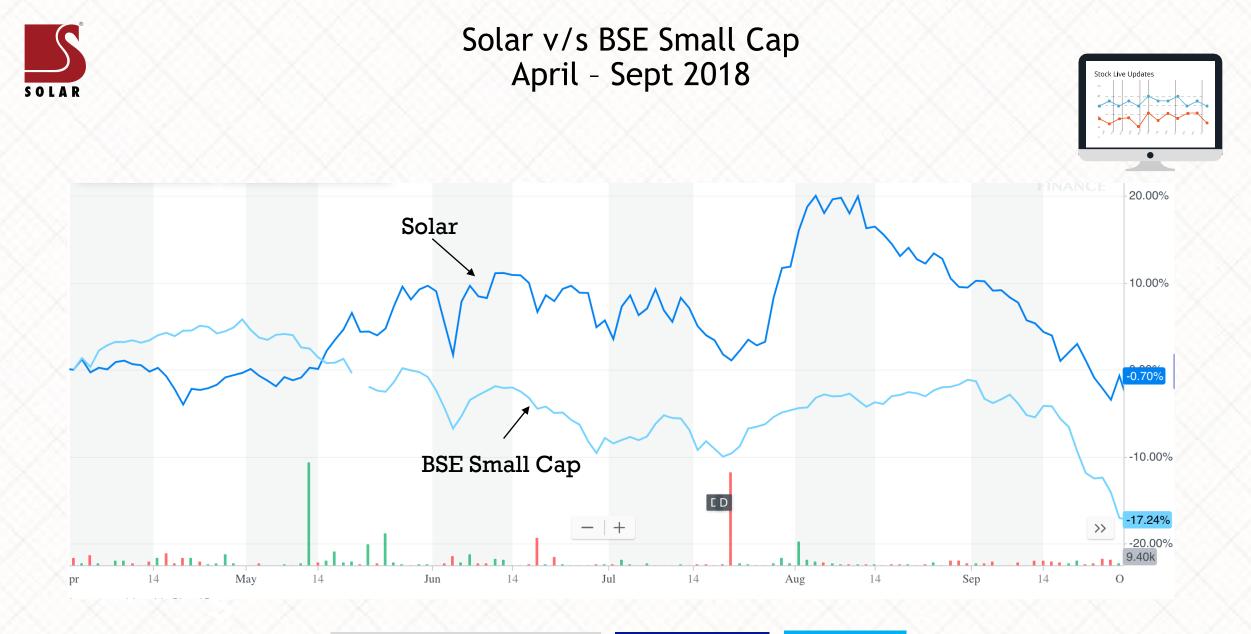
SCCL's Order Book

Bulk + Accessories valuing approx 327 Crs



Defence Order Book

As-on-date stands at 471 Crs.

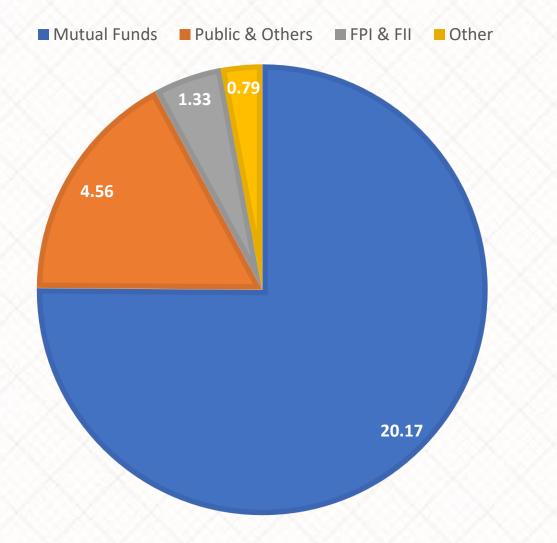


Percentage Returns -0.70%

% -17.24%



Shareholding as on 30.09.18





Thank You! Solar Industries India Limited