





Regd. Office : 39-A, Extension Street, Kaikattipudur, AVINASHI - 641 654, Tamil Nadu, India. Phone : +91-4296-714000 E-mail : spindia@s-p-apparels.com Web : www.s-p-apparels.com CIN No.: L18101TZ2005PLC012295

10th February, 2023

The Listing Department BSE Limited Phiroze Jeejeebhoy Towers, Dalal Street, Mumbai – 400 001. The Listing Department National Stock Exchange of India Limited 'Exchange Plaza', Bandra-Kurla Complex, Bandra (East), Mumbai – 400 051.

Scrip Code: 540048

Symbol: SPAL

Dear Sirs,

**Sub: Financial Presentation** 

Please find enclosed herewith the copy of Financial Presentation for Q 3 FY 23 results of the Company.

Kindly take the same on your records.

Thanking you,

For S.P.Apparels Limited,

K.Vinodhini Company Secretary and Compliance Officer

Encl: As above

# S.P.APPARELS LTD.

## **Investor Presentation**

9M & Q3 FY23 Results Update February 2023

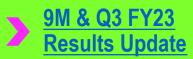
HIGH FIVE

0000000000



# S.P.APPARELS LTD.

# Contents





WHATEVER IT IS

DO IT

C

Financial Overview & Shareholding Structure

### Disclaimer

This presentation and the following discussion may contain "forward looking statements" by S.P. Apparels Limited ("SPAL" or the Company) that are not historical in nature. These forward looking statements, which may include statements relating to future results of operations, financial condition, business prospects, plans and objectives, are based on the current beliefs, assumptions, expectations, estimates, and projections of the management of SPAL about the business, industry and markets in which SPAL operates.

These statements are not guarantees of future performance, and are subject to known and unknown risks, uncertainties, and other factors, some of which are beyond SPAL's control and difficult to predict, that could cause actual results, performance or achievements to differ materially from those in the forward looking statements. Such statements are not, and should not be construed, as a representation as to future performance or achievements of SPAL.

In particular, such statements should not be regarded as a projection of future performance of SPAL. It should be noted that the actual performance or achievements of SPAL may vary significantly from such statements.



3





# 9M & Q3 FY23 Results Update

## 9M FY23 - Key Highlights



S.P.APPARELS LTD.



**30%** YoY

Growth in Total Revenue<sup>1</sup>



PAT stands at Rs.620 mn

74%
Capacity Utilisation

5

Stable operations in SP UK with revival in Retail – up by 72% YoY

**4.3%** YoY

Growth in Profit after Tax



Growth in Adj. EBITDA

Pieces exported up by 21% YoY



increase in Cash & Cash Equivalents YoY as on 9M FY23 (782 mn vs. 251 mn YoY)

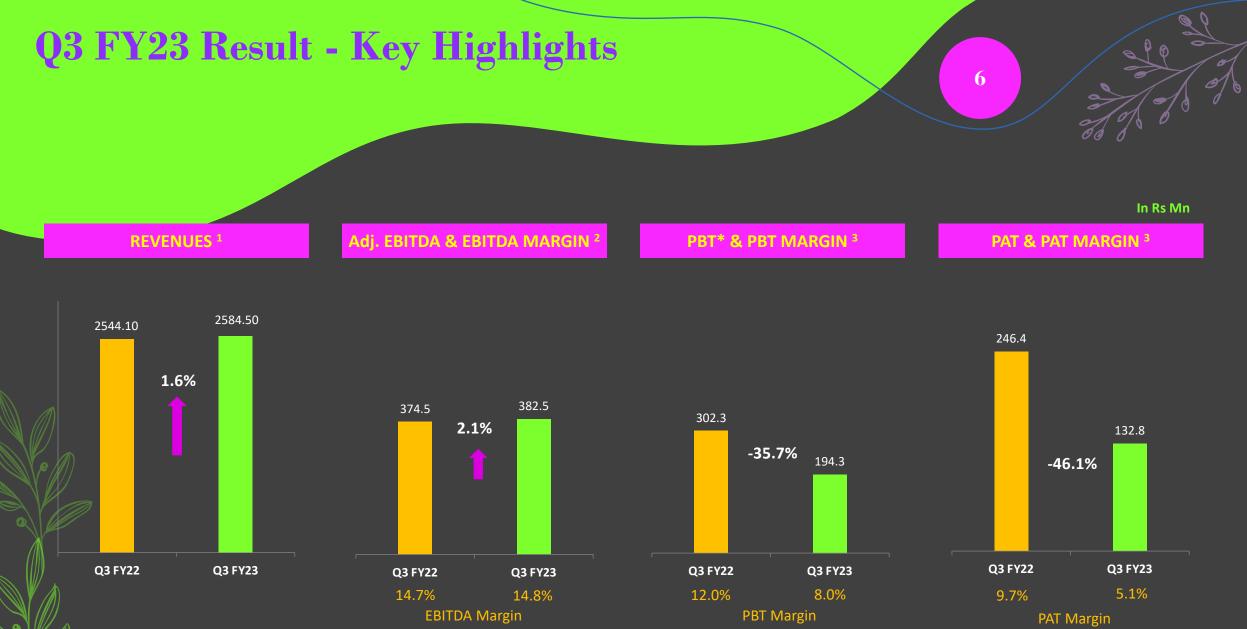


EPS increased by 4.5% YoY



Total revenues include realised gain on account of foreign exchange fluctuations (accounted in other income)

2. In addition to (1), EBITDA calculation excludes unrealised MTM gain / loss on account of foreign exchange fluctuations (accounted in other expenses)

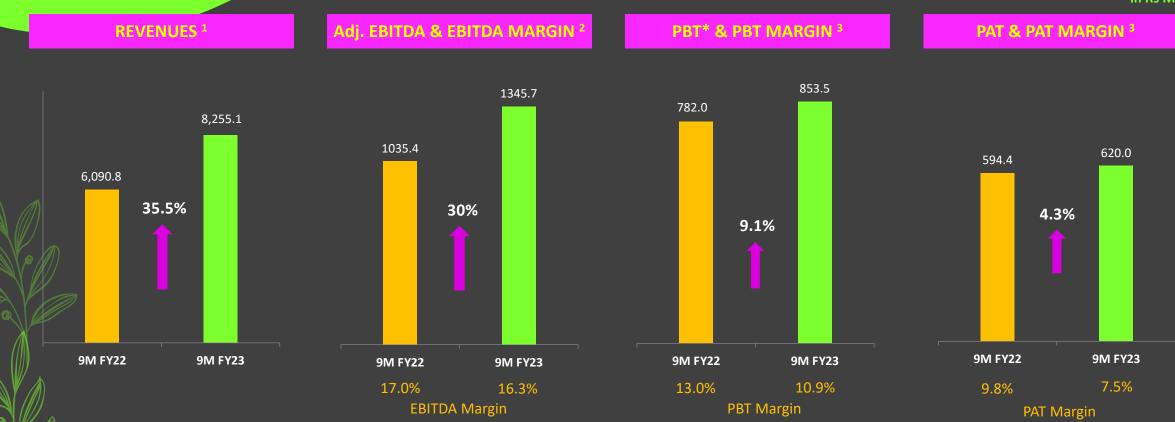


#### Notes:

- 1. Total revenues include realised gain on account of foreign exchange fluctuations (accounted in other income)
- 2. In addition to (1), EBITDA calculation excludes unrealised MTM gain / loss on account of foreign exchange fluctuations (accounted in other expenses)
- 3. PBT Margin = Reported PBT / Total Revenues<sup>1</sup>, PAT Margin = Reported PAT / Total Revenues<sup>1</sup>

## 9M FY23 Result - Key Highlights





#### Notes:

1. Total revenues include realised gain on account of foreign exchange fluctuations (accounted in other income)

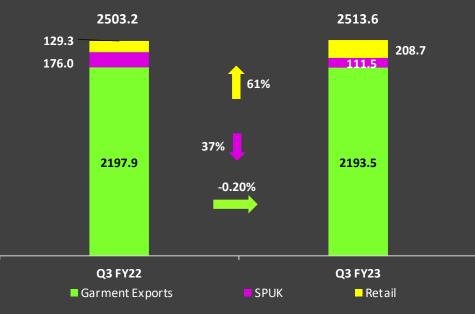
2. In addition to (1), EBITDA calculation excludes unrealised MTM gain / loss on account of foreign exchange fluctuations (accounted in other expenses)

3. PBT Margin = Reported PBT / Total Revenues <sup>1</sup>, PAT Margin = Reported PAT / Total Revenues <sup>1</sup>

## **Q3 FY23 – Division Wise Analysis**



#### Q3 FY23 YoY ANALYSIS - TOTAL REVENUE BREAKUP 1



DIVISION REVENUES SHARE	Q3 FY22	Q3 FY23
Garment Exports	87.8%	87.3%
SPUK	7.0%	4.4%
Retail	5.2%	8.3%

8

Adj. EBITDA MARGIN % <sup>2</sup>	Q3 FY22	Q3 FY23
Garment Exports	20.2%	17.70%
SPUK	3.6%	0.08%
Retail	-25.9%	-8.96%

#### Notes:

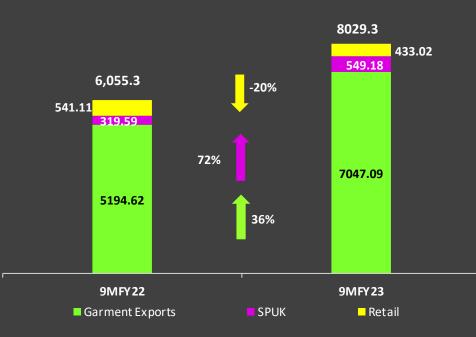
- 1. Total revenues include realised gain on account of foreign exchange fluctuations (accounted in other income)
- 2. In addition to (1), EBITDA calculation excludes unrealised MTM gain / loss on account of foreign exchange fluctuations (accounted in other expenses)



### 9M FY23 – Division Wise Analysis

#### In Rs Mn

9M FY23 YoY ANALYSIS - TOTAL REVENUE BREAKUP 1



DIVISION REVENUES SHARE	9M FY22	9M FY23
Garment Exports	85.8%	87.8%
SPUK	8.9%	5.4%
Retail	5.3%	6.8%

9

Adj. EBITDA MARGIN % <sup>2</sup>	9M FY22	9M FY23
Garment Exports	22.3%	18.4%
SPUK	2.7%	-7.6%
Retail	-16.8%	1.9%

#### Notes:

1. Total revenues include realised gain on account of foreign exchange fluctuations (accounted in other income)

2. In addition to (1), EBITDA calculation excludes unrealised MTM gain / loss on account of foreign exchange fluctuations (accounted in other expenses)



### 9M FY23 - Key Analysis

#### 9M FY23 total revenues<sup>1</sup> increased by 35.5% YoY to Rs 8,255 mn

- Revenues grew by 62% on a YoY basis in the Retail division due to traction in demand from existing customers
- Realisation per piece improved to 138.1

Notes:

#### 9M FY23 Adj. EBITDA<sup>2</sup> stands at Rs. 1345.7 mn. up by 30% YoY. Adj. EBITDA margins stood at 16.3%

 Higher EBITDA was primarily due to the benefit of operating leverage on the back of the increase in revenue along with increased efficiency and cost control measures

#### Volumes (mn pcs) & Net Sales Realisation in INR (NSR)

10



1. Total revenues include realised gain on account of foreign exchange fluctuations (accounted in other income)

2. In addition to (1), EBITDA calculation excludes unrealised MTM gain / loss on account of foreign exchange fluctuations (accounted in other expenses)

### 9M & Q3 FY23 Results -Consolidated Profit & Loss Statement



Particulars (In Rs Mn)	Q3 FY23	Q3 FY22	ΥοΥ%	9M FY23	9M FY22	ΥοΥ%
Revenue from Operations	2511.5	2503.1	0.3%	8027.2	6055.3	32.6%
Gain on account of Foreign Currency Fluctuations	73.0	41.0	78.0%	227.9	35.5	542.0%
Total Revenues	2584.5	2544.1	1.6%	8255.1	6090.8	35.5%
COGS	1085.8	1159.5	-6.4%	3616.8	2437.5	48.4%
Gross Profit	1498.7	1384.6	8.2%	4638.2	3653.3	27.0%
Gross Margin	58.0%	54.4%	359bps	56.2%	60.0%	-379bps
Employee Expenses	617.7	527.8	17.0%	1773.4	1372.3	29.2%
Other Expenses excl. MTM gain / loss on account of Foreign Currency Fluctuations	498.5	441.4	12.9%	1519.1	1245.7	22.0%
Adj. EBITDA	382.5	374.5	2.1%	1345.7	1035.4	30.0%
Adj. EBITDA Margin %	14.8%	14.7%	10bps	16.3%	17.0%	-70bps
MTM (Gain) / Loss on account of Foreign Currency Fluctuations	85.7	-11.5	-845.0%	90.0	-36.0	-349.7%
Depreciation	90.1	85.5	5.4%	269.8	255.9	5.4%
Finance Cost	15.1	36.5	-58.7%	144.0	82.1	75.4%
Other Income excl. Gain on account of Forex Fluctuations	2.8	38.3	-92.8%	11.6	48.6	-76.1%
PBT	194.3	302.3	-35.7%	853.5	782.0	9.1%
Tax Expense	61.5	55.9	10.1%	233.6	187.6	24.5%
PAT	132.8	246.4	-46.1%	620.0	594.4	4.3%
PAT Margin %	5.1%	9.7%	-456bps	7.5%	9.8%	-225bps
Earnings Per Share (EPS) In Rs.	5.2	9.6	-45.7%	24.2	23.1	4.5%

#### Notes:

- 1. Total revenues include realised gain on account of foreign exchange fluctuations (accounted in other income)
- In addition to (1), EBITDA calculation excludes unrealised MTM gain / loss on account of foreign exchange fluctuations (accounted in other expenses)
- PAT Margin = Reported PAT / Total Revenues<sup>1</sup>





# **Company Overview**

### **Brief Profile**

#### **BUSINESS OVERVIEW**

- SPAL is one of the leading manufacturers and exporters of knitted garments for infants and children in India.
- Provides end-to-end garment **\*\***manufacturing from Yarn to finished products including body suits, sleep suits, tops and bottoms.
- Strong promoter pedigree with more than **\*\***three decades of experience in textile and apparels industry.

#### **KEY STRENGTHS**

- SPAL is a specialized player in the highly - 🍫 - challenging infant & children wear knitted garment industry.
- Preferred vendor through long standing - 🎸 relationships with reputed international brands etc.
- Stringent quality compliance, superior in-- 🎸 house product development and certified testing laboratories.
- Demonstrated ability to setup integrated - 🎸 facilities to scale-up operations. Currently operating 18 facilities having close proximity to key raw materials & skilled labour.
- Advanced manufacturing machineries with latest technology and automation.

#### **FINANCIAL OVERVIEW \***

13

- **Reported Consolidated Revenues, EBITDA** ÷. and PAT were Rs 8,672 mn, Rs 1,528 mn and Rs 847 mn in FY22.
- Strong balance sheet with Net Debt to ÷ Equity ratio of 0.22x as on Mar-22.
- ÷. Improving profitability & return ratios over FY15 to FY22-
  - Reported PAT Margin: 1.7% to 9.8%
  - Cash Adjusted ROCE: 13.4% to 17.2%
  - ROE: 9.6% to 20.2%



#### Notes:

ROE = PAT before MI / Avg. Equity (Excl. preference shares) + MI (Cash adj. PAT) Cash Adj. ROCE = EBIT / Avg. Capital Employed (excl. cash & current investments),

### **Our Evolution**

#### 2004

Set-up of flagship factory at Avinashi

#### 2005

Commissioned dying plant at Perundurai

#### 2006

- Investment by NYLIM
- Investment in Joint Venture for manufacturing and marketing of "Crocodile" Brand

#### 2007-08

Amalgamation with Sri Balaji Bakkiam Spinning Mills

2004-2008 Expansion Phase

#### 2008-13

Streamlining of operations to integrate the factories, increase efficiencies and increase backward integration

#### 2014

Incorporation of SP Apparels UK to cater to increasing integration, get a closer-to-client presence, and develop new relationships

**Consolidation Phase** 

2008-2015

2016

Listed on BSE / NSE

14

 Repayment of Loans to reduce leverage

#### 2017-22

- Integration / expansion of manufacturing facilities to increase operational efficiency
- Expansion of Crocodile brand in unexplored states and cities in India



#### 1989

Started export operations as a partnership firm

#### 19<u>98</u>

Set-up manufacturing facility at Neelambur

#### 2003

Set-up first in-house embroidery facility at Thekkalur



**1989-2003** Bootstrap Phase



### Leading Exporter of Infant & Children Wear in India

15



#### SPAL IS A SPECIALIZED PLAYER IN THE HIGHLY CHALLENGING INFANT & CHILDREN WEAR KNITTED GARMENT INDUSTRY

#### **INDUSTRY'S UNIQUE CHALLENGES**



Labour intensive operations. Employee training & skill development. Employee occupational health & welfare.



Demands large variety and small batch size orders.
 Highly complex manufacturing.



Stringent safety and quality requirements in developed markets.

Severe restrictions on the use of chemicals, dyes, accessories and other additives to prevent any side-effects on infants and children.

#### **SPAL'S CORE COMPETENCIES**

- Demonstrated manufacturing excellence for over two decades
- Clear understanding of buyer preferences and specifications of knitted garments and embellished garments in infants and children category
- Ability to consistently deliver high quality products on timely basis
- Meeting stringent compliance requirements of international customers
- Long standing relationships with reputed global brands
- Company is working towards sustainable growth by continuously working on improving its ESG matrix



SPAL – EXPORTS VOLUMES SOLD IN MILLION



**Note:** Lower volumes in FY21 on account of Covid-19 related disruptions



### **Preferred Vendor To Reputed International Brands**



#### **Strong Pedigree**

Leading children wear manufacturer under the leadership of Mr. Sundararajan, CMD with more than 36 years of experience in apparel industry



#### **Brand Signatures**

More than 3 decades of expertise in infant and children wear. We are approved suppliers to almost all major children wear brands

#### **Integrated Manufacturing**

100% Backward integrated right from product development to garmenting helps us to give the best superior quality products to customers

#### **Location Advantage**

Located near Tirupur - hub for knitted children garments, convenient access to skilled labour, raw material and proximity to international port SPAL IS THE PREFERRED VENDOR FOR KNITTED GARMENTS FOR INFANTS AND CHILDREN TO REPUTED INTERNATIONAL BRANDS AND RETAILERS

16

## WHY SPAL?


- Expertise to concurrently manage multiple large orders with a diversified product range including body suits, sleep suits, tops and bottoms.
- Ethically, Environmentally and Socially compliant organization.
- No bulk returns from customers since inception.
- Ability to offer end-to-end garments manufacturing services from the design to the manufacture of the garments.



### **Strategically Located & Integrated Manufacturing Facilities**





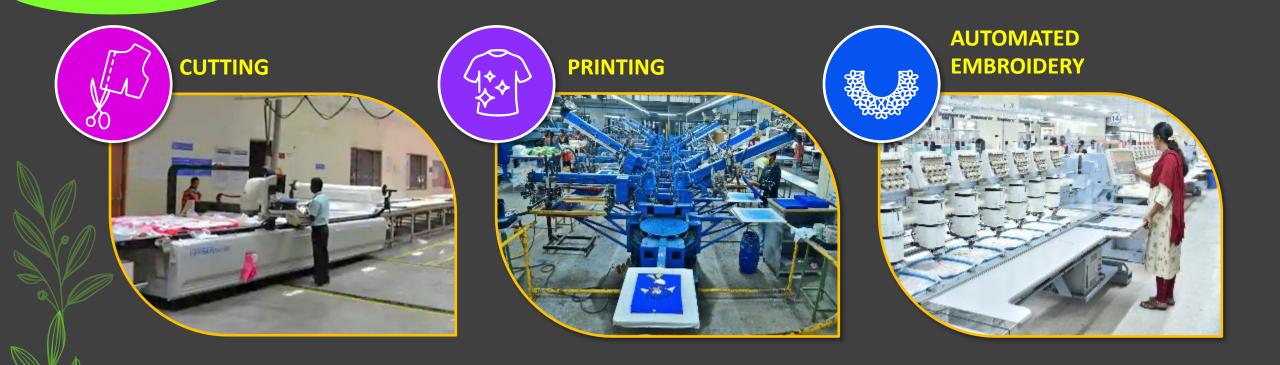




### **Strategically Located & Integrated Manufacturing Facilities**

18



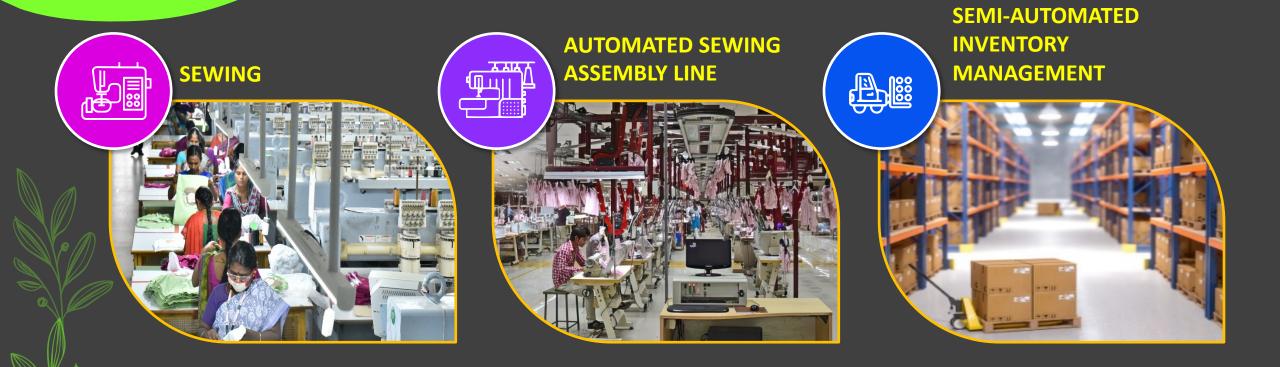




### **Strategically Located & Integrated Manufacturing Facilities**









## **Strong In-house Design Expertise**









#### STRONG DESIGN IS SPAL'S CORE COMPETENCY

- SPAL's core competency lies in understanding latest fashion and trends to suit the customers buying preferences.
- Dedicated in-house design and merchandising team of designers located at our Corporate Office in India and design consultants hired by our Subsidiary, SPUK.
- Use of latest technology for developing products and styles which are based on prevalent fashion trends.
- Design development, sampling and fitment form an integral part of our operations and are considered as an effective tool for converting customer's need into a finished product.







### **Stringent Quality Controls & Compliance**

21



- Strong adherence to the highest standards of quality, assurance and compliance.
- Stringent quality control checks consisting of inspection and testing of fabric, greige and processed yarn, trims, accessories, packing materials and of each piece of garment for metal bits/needle tips/sharp edges prior to packing.
- Exercise stringent Quality check at every stage of manufacturing.
- All individual pieces of garments are also physically inspected to ensure that no defective/damaged pieces are delivered to our customers.
- Internal rejection rate is low as compared to international standards.

### ACCREDITATIONS AND AWARDS FOR OUR MANUFACTURING FACILITY/ABILITY

Received laboratory accreditation ISO/IEC 17025:2005 by the National Accreditation Board for Testing and Calibration Authorities, Department of Science and Technology, India









TESCO 'F&F Gold Rated Supplier Award' 2013



Marks and Spencer award 2011



### **Qualified Management with Deep Understanding of Apparel Sector**

22





Mr P. Sundararajan Chairman and Managing Director

- Founder director of SPAL with 36 years of experience in the textile and apparel industry
- Bachelor of Science from the Bangalore University



Ms S. Latha Executive Director

Founder director of SPAL with 29 years of experience in the textile and apparel industry

#### Ms P.V. Jeeva,

Chief Executive Officer

- 35 years of experience in the textile and apparel industry
- Handles garments division and has been associated with SPAL since July, 1986
- Diploma in textile processing from GRG Polytechnic College, Coimbatore



#### Mr S. Chenduran Joint Managing Director

- Six years of experience in the textile and apparel industry
- MS in Business and Management from the University of Strathclyde

#### Mr V. Balaji, Chief Finance Officer

- 21 years of experience in the field of finance and accounts
- Associated with SPAL since May 2012
- Qualified Chartered Accountant
- Plays a key role in managing banking relationships to aid the company's growth



### Ms S. Shantha Joint Managing Director

- 7700 B.Tech (Textiles) graduate and MBA from
- B.Tech (Textiles) graduate and MBA from PSC Institute of Management.
- immense knowledge in marketing and textiles makes her contribution valuable to achieve the visions of the Company

### **Board Of Directors -Wide Spectrum of Experience**







Mr A.S. Anandkumar Independent Director

- 47 years of experience in banking
- Masters of Science from the University of Madras



Mrs H .Lakshmi Priya Independent Director

- 20+ years of experience in corporate advisory, contract documentation, private equity & venture capital
- BA, LLB (Hons) from National las School of India University, Bangalore in 1996 and is a member of the Bar council of Maharashtra and Goa since 1999



Mr C. R. Rajagopal Independent Director

- Core areas of expertise finance, private equity, mergers, acquisitions and reorganisations
- Chartered Accountant having 35+ years of experience



Mr V. Sakthivel Independent Director

- 44 years of experience in the fields of commerce and accountancy
- Qualified Chartered Accountant and Certified I.S. Auditor





## Financial Overview & Shareholding Structure

### **Financial Overview**

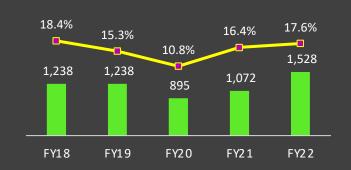
25



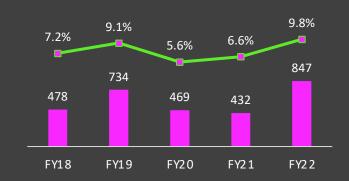
S.P.APPARELS LTD.



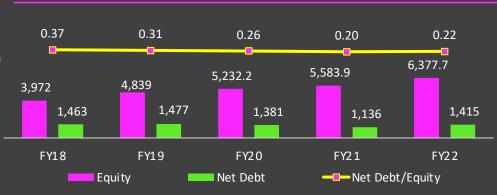
#### Adj. EBITDA & EBITDA MARGIN



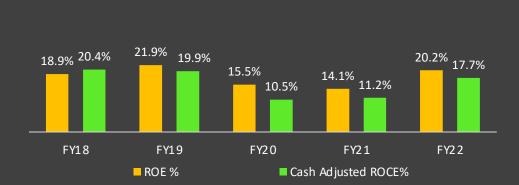
#### **PAT Before MI & PAT MARGIN**



#### **LEVERAGE ANALYSIS**



#### **RETURN METRICS**



#### Notes:

Net Debt = Total Debt – Cash & Current Investments, For FY 20 Long term debt includes right to use property obligation close to Rs. 360 Mn

#### Notes:

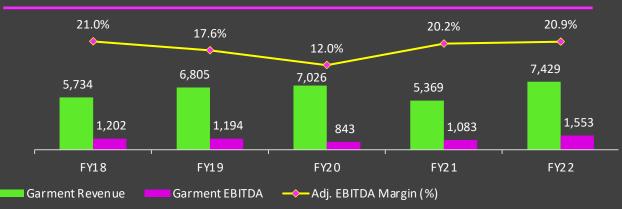
ROE = PAT before MI / Avg. Equity (Excl. preference shares) + MI (based on cash adjusted PAT) Cash Adj. ROCE = EBIT / Avg. Capital Employed (excl. cash & current investments),

### **Division-wise EBIDA Performance**



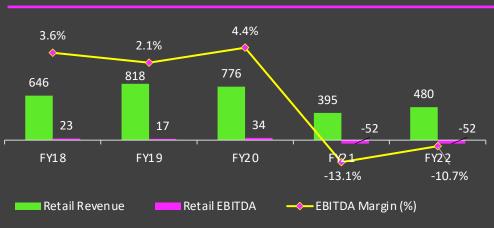


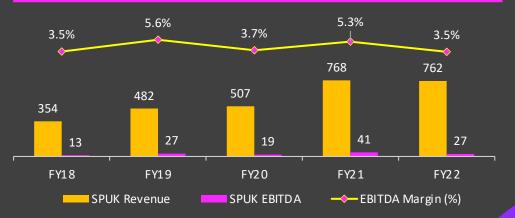
#### **GARMENT DIVISION**



**RETAIL DIVISION** 





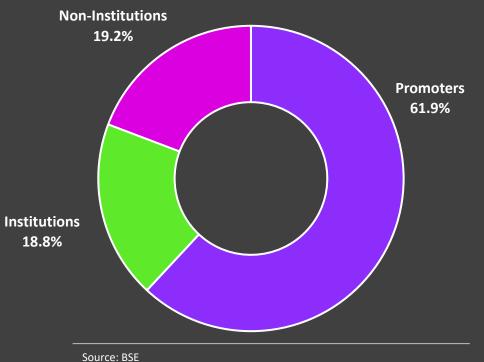


### **Shareholding Structure**





#### SHAREHOLDING PATTERN – 31<sup>st</sup> December 2022



#### **KEY SHAREHOLDERS – 31st December 2022**

DSP Small Cap Fund	8.37%
ICICI Prudential Mutual Fund	3.86%
UTI Mutual Fund	3.71%
Franklin India Smaller Companies Fund	1.09%





### **ب** S.P.APPARELS LTD.

### For Further Queries:

Mr. V. Balaji Chief Financial Officer Email: <u>balaji.v@spapparels.com</u>

www.s-p-apparels.com

### DICKENSON

maning

11

Mr. Manoj Saha, Mr. Chintan Mehta, Kinneri Saha IR Consultant

Email: s.p.apparels@dickensonworld.com Contact no: +91 9892183389/7506023955