

SQS India BFSI Limited
6A, Sixth Floor, Prince Infocity II
No. 283/3 & 283/4
Rajiv Gandhi Salai (OMR)
Kandanchayadi, Chennai 600096, India

Phone: +91 44 4392 3200 Fax: +91 44 4392 3258 info-india@sqs.com www.sqs-bfsi.com CIN: L64202TN1998PLC066604

SEC/SE/104/17-18 Chennai, 27 July, 2017

Corporate Relationship Department Bombay Stock Exchange Limited PJ Towers, Dalal Street Mumbai – 400001

Sub: Submission of Investor Presentation

Ref: Scrip Code: 533121

Dear Sir/Madam,

This is further to our letter no. SEC/SE/097/17-18 dated July 25, 2017 intimating the schedule of conference call with Analysts/Investors to be held on Friday, July 28, 2017. Please find attached the Investor presentation towards the same.

BFS

You are requested to take the above on record and oblige.

Thanking you,

Yours faithfully,

For SQS India BFSI Limited

S. Sampath Kumar

Company Secretary and Compliance Officer

FCS No.3838



SQS India BFSI Limited Earnings Presentation – Q1FY18

Safe Harbor



This presentation has been prepared by SQS India BFSI solely to provide information about the Company.

No representation or warranty, express or implied is made as to, and no reliance should be placed on, the fairness, accuracy, completeness or correctness of such information or opinions contained herein. None of the Company nor any of its respective affiliates, advisers or representatives, shall have any liability whatsoever (in negligence or otherwise) for any loss howsoever arising from any use of this presentation or its contents or otherwise arising in connection with this presentation.

The information contained in this presentation is only current as of its date. The Company may alter, modify or otherwise change in any manner the content of this presentation, without obligation to notify any person of such revision or changes. Certain statements made in this presentation may not be based on historical information or facts and may be "forward-looking statements", including those relating to the Company's general business plans and strategy, its future financial condition and growth prospects, and future developments in its industry and its competitive and regulatory environment. Actual results may differ materially from these forward-looking statements due to a number of factors, including future changes or developments in the Company's business, its competitive environment, information technology and political, economic, legal and social conditions in India.

Please note that this presentation is based on the publicly available information on SQS India BFSI including but not limited to Company's website and Annual Reports.

This communication is for general information purposes only, without regard to specific objectives, financial situations and needs of any particular person. Please note that investments in securities are subject to risks including loss of principal amount.

This presentation does not constitute an offer or invitation to purchase or subscribe for any shares in the Company and neither any part of it shall form the basis of or be relied upon in connection with any contract or commitment whatsoever.

Agenda



Performance Review

Consolidated Financial Summary

Operating Metrics

Consolidated Quarterly P&L

Consolidated Q1FY18 Q-o-Q Review



- The operating revenue was Rs 607 million in Q1FY18 as compared to Rs 575 million during the previous quarter; a growth of 5.6%. Operating revenue for the quarter includes Rs 19.7 million towards sale of SEIS Scrips.
- Total income was Rs 611 million in Q1FY18 as compared to Rs 576 million during the previous quarter; a growth of 6.0%.
- EBITDA stood at Rs 124 million with the margin at 20.5% in Q1FY18 as compared to Rs 119 million (margin at 20.8%) during the previous quarter.
- Profit after tax stood at Rs 90 million in Q1FY18 as compared to Rs 45 million in Q4FY17.
- Basic EPS was at Rs 8.43 compared to Rs 4.18 for Q4FY17.

Note: Prior Year financials are restated as per IND AS and are unaudited

Consolidated Q1FY18 Y-o-Y Review



- The operating revenue was Rs 607 million for Q1FY18 as compared to Rs 731 million in Q1FY17; a drop of 16.9%. Operating revenue for the quarter includes Rs 19.7 million towards sale of SEIS Scrips.
- Total income was Rs 611 million as compared to Rs 735 million in Q1FY17; a drop of 16.9%.
- Company reported EBITDA of Rs 124 million with the margin at 20.5% for Q1FY18 as compared to Rs 165 million (margin at 22.5%) in Q1FY17.
- Net profit stood at Rs 90 million for Q1FY18 as compared to Rs 92 million in Q1FY17.
- Basic EPS stood at Rs 8.43 as compared to Rs 8.64 for Q1FY17.
- The Company's net cash position improved to Rs 997 million during the quarter under review as compared to Rs 897 million in Q1FY17. Cash conversion ratio was at 105%.

Note: Prior Year financials are restated as per IND AS and are unaudited

Consolidated Financial Summary



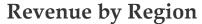
Particulars	Metrics —	30-Jun-17	31-Mar-17	QoQ Growth	30-Jun-16	YoY Growth
		Q1 FY18	Q4 FY17	202 310	Q1 FY17	101 0101111
Revenue	Total Revenue (INR M)	610.8	576.4	6.0%	734.8	-16.9 %
	Net Revenue (INR M)	607.4	575.3	5.6 %	731.2	-16.9 %
Profit	EBITDA (INR M)	124.2	119.4	4.0 %	164.7	-24.6 %
	PBT Before Forex Gain/Loss (INR M)	113.0	105.7	6.8%	157.7	-28.4%
	PBT (INR M)	141.1	68.0	107.3%	145.7	-3.2%
	PAT (INR M) (Before OCI)	90.1	44.6	101.9%	92.0	-2.1 %
	Total Comprehensive Income (INR M)	87.4	43.1	102.8%	90.5	-3.4%
Margin	EBITDA	20.5%	20.8%		22.5%	
	PBT Before Forex Gain/Loss	18.5%	18.3%		21.5%	
	PBT	23.1%	11.8%		19.8%	
	PAT (Before OCI)	14.8%	7.7%		12.5%	
	Total Comprehensive Income	14.3%	7.5%		12.3%	
EPS	Basic (Rs.)	8.4	4.2	101.6%	8.6	-2.5 %
	Diluted (Rs.)	8.4	4.2	101.6%	8.6	-2.2 %

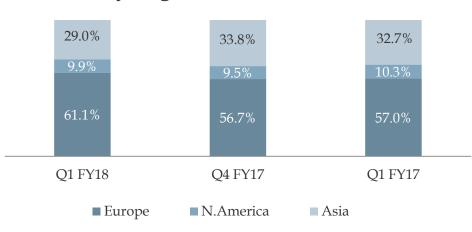
^{*}OCI refers to Other Comprehensive Income

Note: Prior Year financials are restated as per IND AS and are unaudited

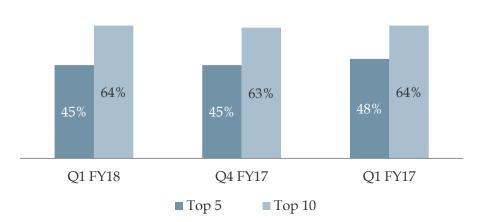
Operating Metrics



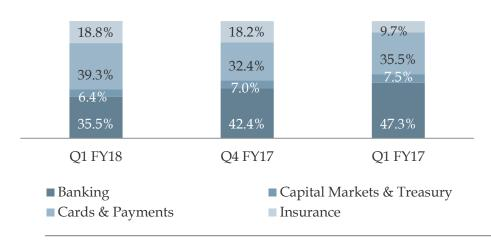




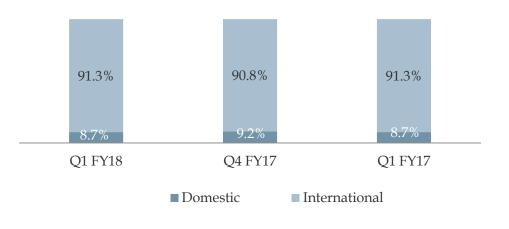
Client Concentration



Revenue by Practice



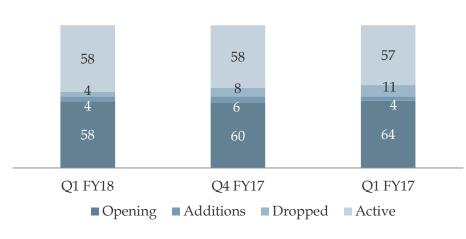
Revenue Distribution



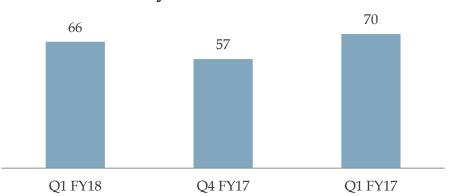
Operating Metrics



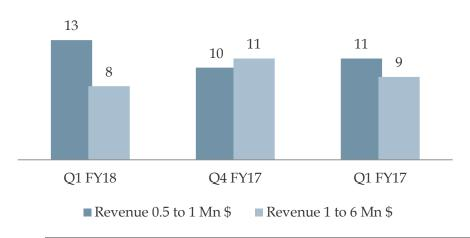
Clients Details



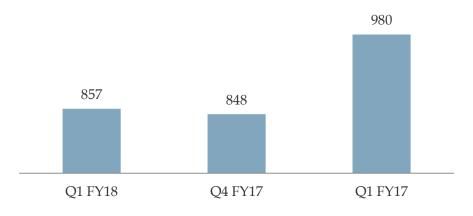
Debtors Days



Customer Profile (12m Rolling)



Employee Details



Consolidated Quarterly P & L



Sr No.	(All figures in INR Million except EPS)	30-Jun-17 Q1 FY18	31-Mar-17 Q4 FY17	QoQ Growth	30-Jun-16 Q1 FY17	YoY Growth
Net Sales / Income from Operation						
1	Income	607.4	575.3	6%	731.2	<i>-</i> 17%
2	Expenditure					
(a)	Employee Cost	392.1	351.1	12%	435.1	- 10%
(b)	Depreciation	14.3	14.1	2%	10.3	40%
(c)	Other Expenditure	91.0	104.8	-13%	131.4	-31%
(d)	Total Expenditure	497.5	469.9	6%	576.8	-14%
3	Profit from Operations before Other Income, Interest & Exceptional Items (1-2)	109.9	105.3	4%	154.5	-29%
4	Other Income	3.4	1.0	248%	3.6	- 5%
5	Profit before Interest and Exceptional Items (3+4)	113.3	106.3	7%	158.1	-28%
6	Interest	0.4	0.6		0.4	
7	Exchange Gain/(loss)	28.1	(37.7)		(12.0)	
8	Profit after Interest but before Exceptional Items (5-6+7)	141.1	68.0	107%	145.7	-3%
9	Exceptional Items					
10	Profit(+)/ Loss (-) from Ordinary Activities before Tax (8+9)	141.1	68.0	107%	145.7	-3%
11	Tax Expenses	50.9	23.4	118%	53.6	-5%
12	Net Profit(+)/ Loss (-) from Ordinary Activities after Tax (10-11)	90.1	44.6	102%	92.0	-2%
13	Extraordinary Items (net of tax expense Rs.)					
14	Net Profit(+)/ Loss (-) for the Period (12-13)	90.1	44.6	102%	92.0	-2%
15	Other Comprehensive Income	(2.7)	(1.5)		(1.5)	
16	Total Comprehensive Income for the period (14+15)	87.4	43.1	103%	90.5	-3%
17	Earnings Per Share (EPS) in Rs.					
(a)	Basic and diluted EPS before Extraordinary items (not annualized)	8.43	4.18	102%	8.64	-2%
(b)	Basic and diluted EPS after Extraordinary items (not annualized)	8.41	4.17	102%	8.60	-2%



India Chennai Registered Office/ Mailing address

SQS India BFSI Limited 6A, sixth floor, Prince Infocity II, No. 283/3 & 283/4, Rajiv Gandhi Salai (OMR), Kandanchavadi, Chennai - 600 096.

Tel: +91 44 4392 3200 Fax: +91 44 4392 3258

CIN No. L64202TN1998PLC066604

www.sqs-bfsi.com

For more information, please contact:

Ramaseshan K
SQS India BFSI Ltd.

Ramaseshan Kathan daraman@sgs.

Ramaseshan.Kothandaraman@sqs.com

Diwakar Pingle Christensen IR

dpingle@christensenir.com

© SQS India BFSI Ltd, All Rights reserved