

1st March, 2021

BSE Limited National Stock Exchange of India Limited

P J Towers, Exchange plaza,
Dalal Street, Bandra-Kurla Complex,

Mumbai – 400001 Bandra (E), Mumbai – 400051.

Scrip Code: 539254 Scrip Code: ADANITRANS

Dear Sir,

Sub: Intimation for participation in the Investors' Conference / Webinar.

Pursuant to Regulation 30 of the SEBI (Listing Obligations and Disclosure Requirements) Regulations, 2015, we hereby inform that the Company will participate in the interaction as per details given hereunder through Video Conferencing / Other Audio Visual Means:

Day & Date	Particulars	
Tuesday, 2 nd March, 2021	JP Morgan – Global EM Conference	

Please find enclosed herewith the investors' presentation to be deliberated at the said Conference / Webinar for your records.

Thanking you,

Yours faithfully,

For Adani Transmission Limited

Jaladhi Shukla Company Secretary

Encl: as above.



CONTENTS

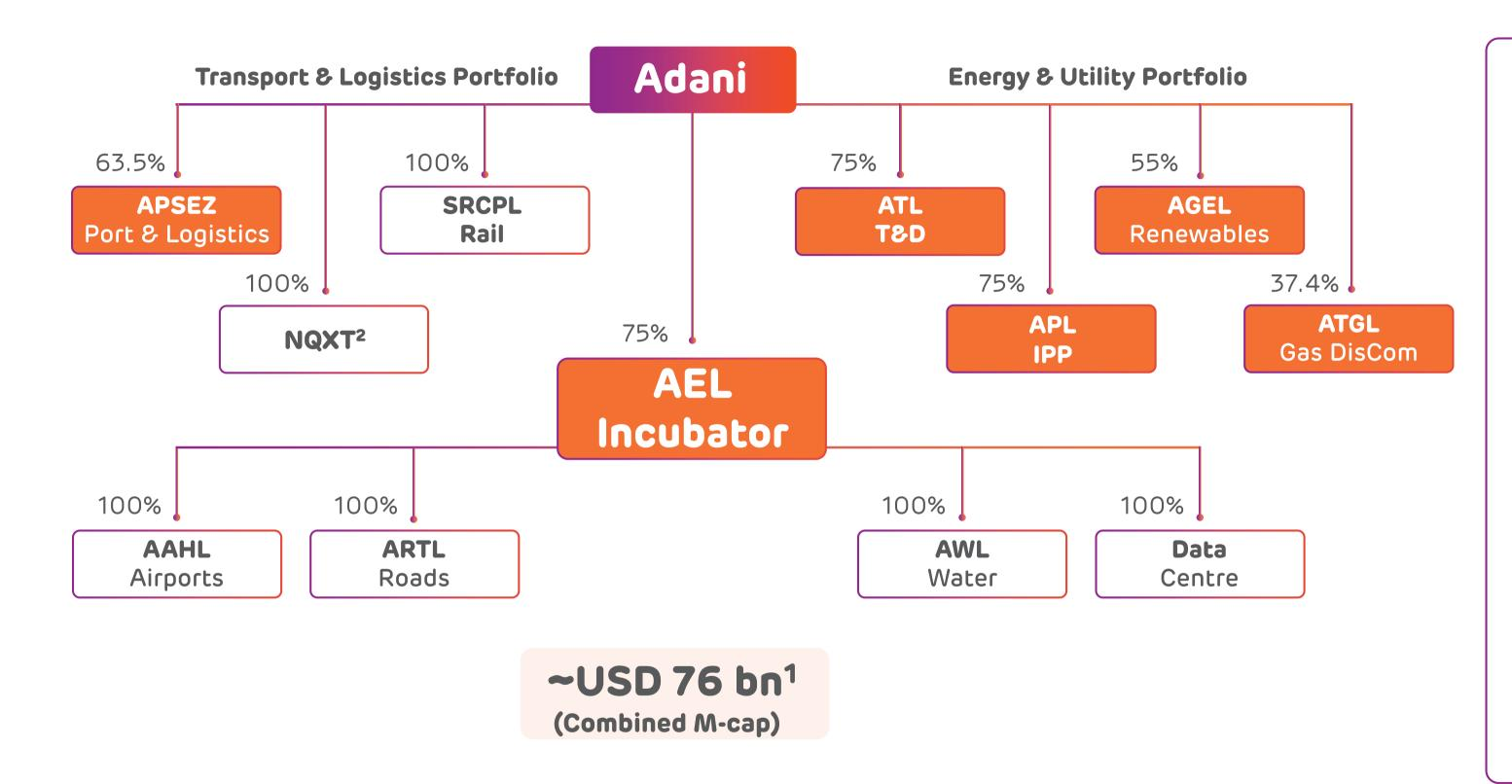
The state of the s		

04-07	Adani Group	04
09-12	Company Profile	09
14-18	ATL – Credit Story	14
20-25	ESG	20
27-28	Global Benchmarking	27
30-31	Investment Case and Focus Area	30
33	Regulatory Landscape	33
35-47	Annexure	35



Adani: A world class infrastructure & utility portfolio





Adani

Marked shift from B2B to B2C businesses -

AGL – Gas distribution network to serve key geographies across India

AEML – Electricity distribution network that powers the financial capital of India

Adani Airports — To operate, manage and develop eight airports in the country

Locked in Growth -

Transport & Logistics - Airports and Roads

Energy & Utility – Water and Data Centre

Opportunity identification, development and beneficiation is intrinsic to diversification and growth of the group

Notes:

^{1.} As on Feb 19, 2021, USD/INR – 72.6 | Note - Percentages denote promoter holding

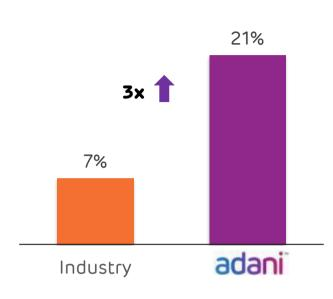
^{2.} NQXT – North Queensland Export Terminal | Light purple color represent public traded listed verticals

^{3.} ATGL - Adani Total Gas Ltd.

Adani: Decades long track record of industry best growth rates across sectors



Transmission Network (ckm)



2016	320,000 ckm	6,950 ckm
2020	423.000 ckm	14.837 ckm

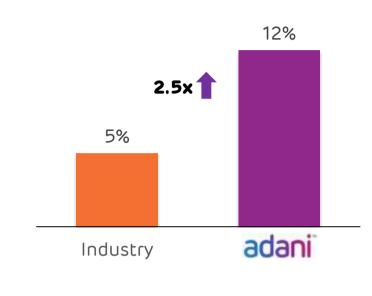


ATL

Highest availability among Peers

Op. EBITDA margin: 92%^{1,3,5} Next best peer margin: 89%

Port Cargo Throughput (MT)



2014	972 MT	113 MT
2020	1,339 MT	223 MT



APSEZ

Highest Margin among Peers globally

EBITDA margin: 70%^{1,2}
Next best peer margin: 55%

Renewable Capacity (GW)



14.2 GW⁶



AGEL

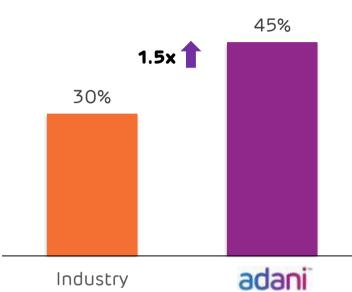
Worlds largest developer

114 GW

2020

EBITDA margin: 89%^{1,4} Next best peer margin: 53%

CGD⁸ (GAs⁹ covered)



2015	62 GAs	6 GAs
2020	228 GAs	38 GAs



ATGL

India's Largest private CGD business

EBITDA margin: 31%¹

Among the best in industry

Transformative model driving scale, growth and free cashflow

Adani: Repeatable, robust & proven transformative model of investment



Phase		Development			Post Operations
	Origination	Site Development	Construction	Operation	Capital Mgmt
Activity	 Analysis & market intelligence Viability analysis Strategic value 	 Site acquisition Concessions and regulatory agreements Investment case development 	 Engineering & design Sourcing & quality levels Equity & debt funding at project 	 Life cycle O&M planning Asset Management plan 	 Redesigning the capital structure of the asset Operational phase funding consistent with asset life
Performance	 India's Largest Commercial Port (at Mundra) Highest Margin among Peers 	 Longest Private HVDC Line in Asia (Mundra –	 Largest Single Location Private Thermal IPP (at Mundra) High declared capacity of 89%¹ 	 648 MW Ultra Mega Solar Power Plant (at Kamuthi, Tamil Nadu) Constructed and Commissioned in nine months 	In FY20 issued seven international bonds across the yield curve totalling~USD4Bn All listed entities maintain liquidity cover of 1.2x- 2x as a matter of policy.
					14% 33 31% 55% 47% 33 20% March 2016 March 202

Private Banks

Bonds

ATL: A platform well-positioned to leverage growth opportunities in T&D business



Development



Execution Prowess

Transmission Network of

15,487 ckt km¹;

Longest Private HVDC Line in Asia

Strategic Presence

Transmission - Present in 10 states with 22 transmission lines **Distribution** - Integrated utility catering to gateway city of Mumbai

Healthy pool mix

Transmission (FY20): **52%** of EBITDA - Central pool **48%** of EBITDA - State pool

Operations



Operating Efficiency and Strong Margins (9MFY21)

Robust network availability of ~99.87% and supply reliability of 99.99%

Transmission EBITDA Margin – **92%**Distribution EBITDA Margin – **28%**

Consumer-centricity

Integration of Customer and Technology enabling AEML as a supplier of choice **ESG**

Embedded ESG Framework for enhanced value creation

Equity Value Creation



ROE optimization via Efficiency-led Development

Development and O&M efficiencies resulted into savings of ~Rs.5 bn optimizing ROE at 55%

Capital Management

Re-designing capital structure though low cost capital and elongated maturity Self-funded growth model ensuring efficient capital churn

Every Rs. 1 bn of Equity Invested allows creation of Rs. 2.25 bn of Equity Employed



ATL: Manifesting Adani's Infrastructure Excellence in T&D business



Execution
Strength and Pan
India Presence





Pan-India network & only private sector co. to operate 500 KV HVDC in S-E Asia



AEML - One of the best-run 93-year old integrated utility catering to gateway city of Mumbai



3 million+Retail Electricity Households

Predictable and Annuity Returns





INR 314 Bn/ US\$ 4.3Bn

Total Regulated Asset base⁽¹⁾ (Fully built)



31 years/ 17 years

Avg. Residual Concession Life (Transmission/ Distribution)^(4,5)



52%/48%

ROA / TBCB Asset Base⁽²⁾

Robust Financial performance and strong Balance Sheet





92% (Transmission) 28% (Distribution)

EBITDA Margin (9M FY21)



99.87%

Availability (9MFY21)



INR 119 bn / US\$ 1.6 bn

Approved Tariff Order (Fully Built)⁽¹⁾

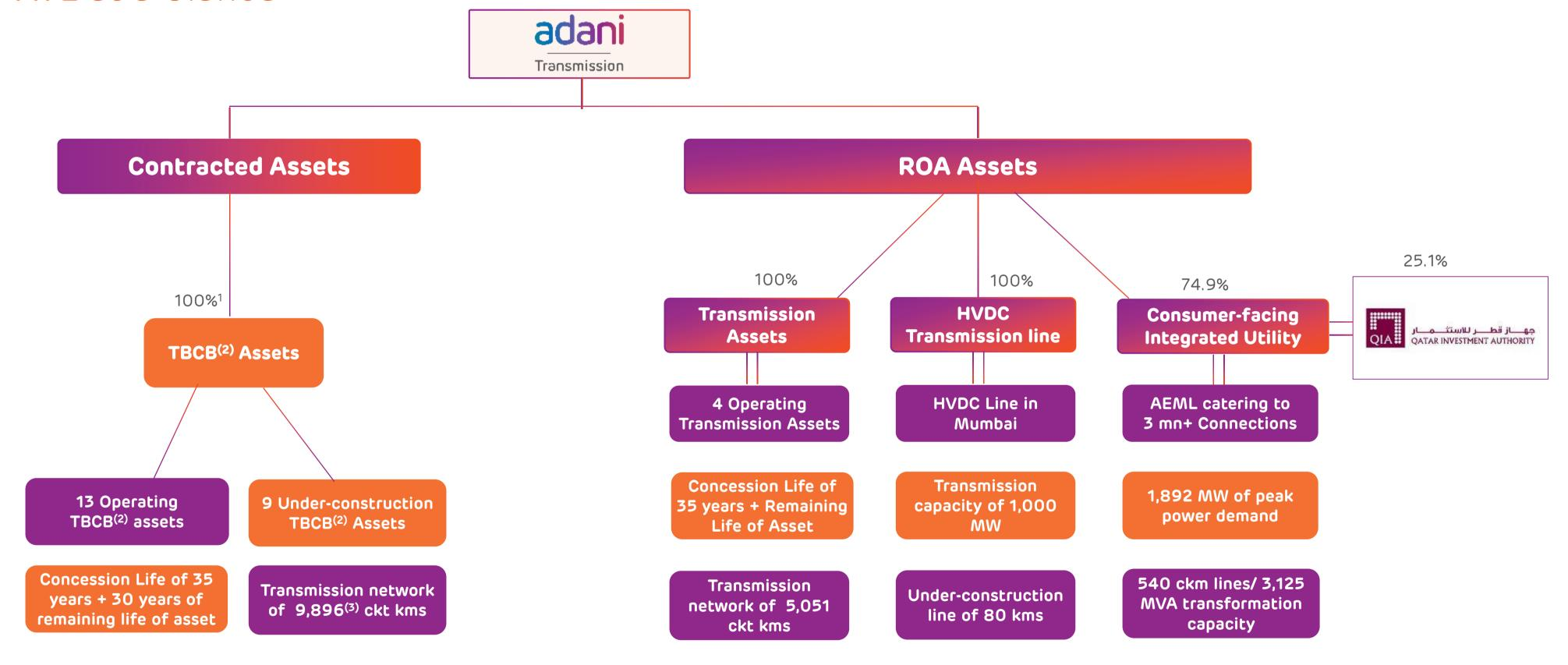


BBB-/Baa3

International Investment Grade Rating⁽⁵⁾

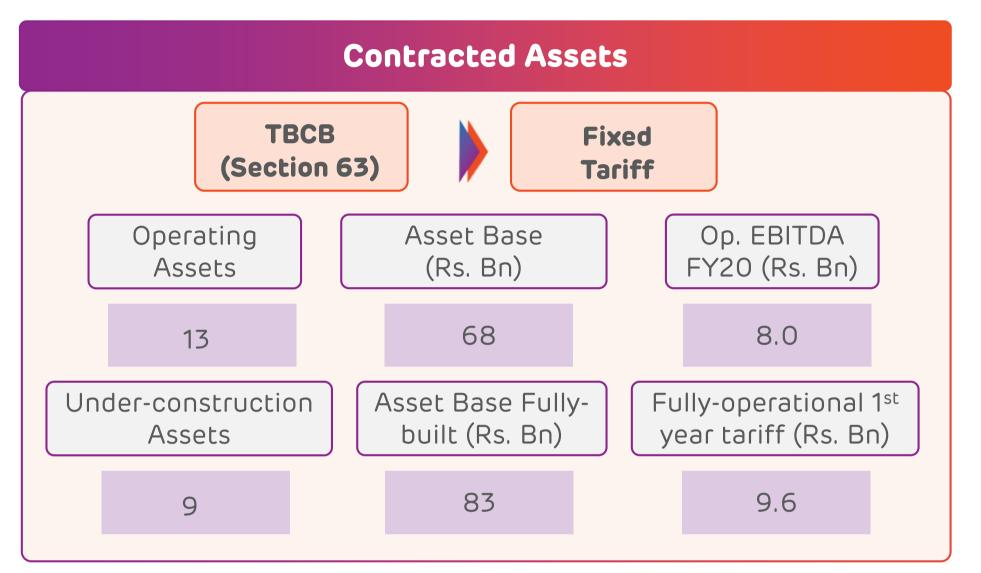


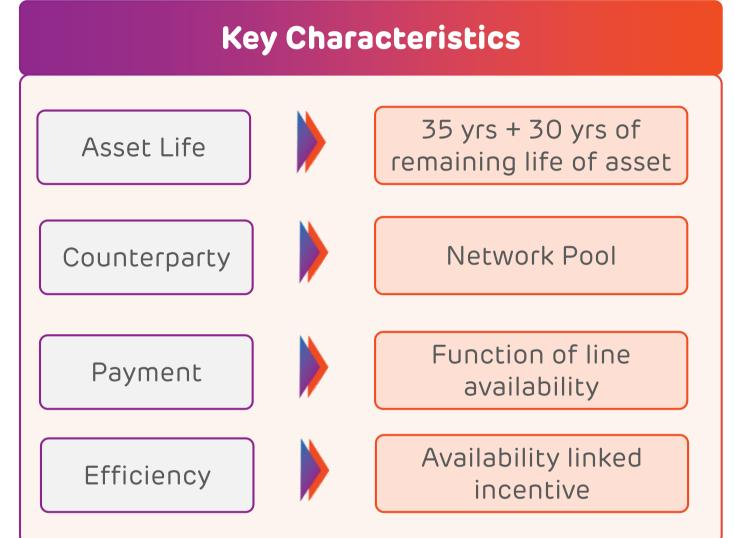
ATL at a Glance





Contracted Assets at a Glance





Stable Business Parameters

- Steady stream of cash flows
- No throughput risk in Transmission sector
- Payment pooling mechanism thus no counterparty risk
- Mature Regulatory bodies (EA 2003)

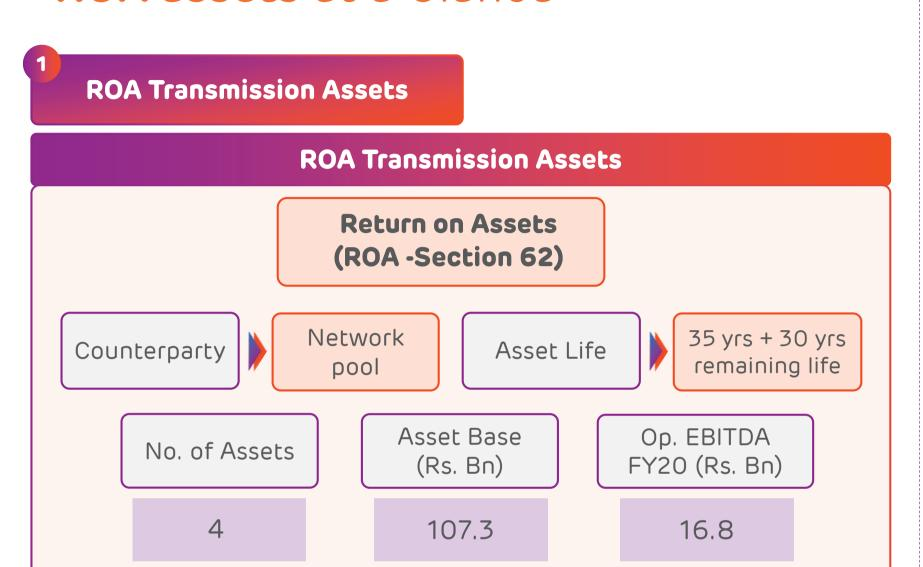
Growth levers

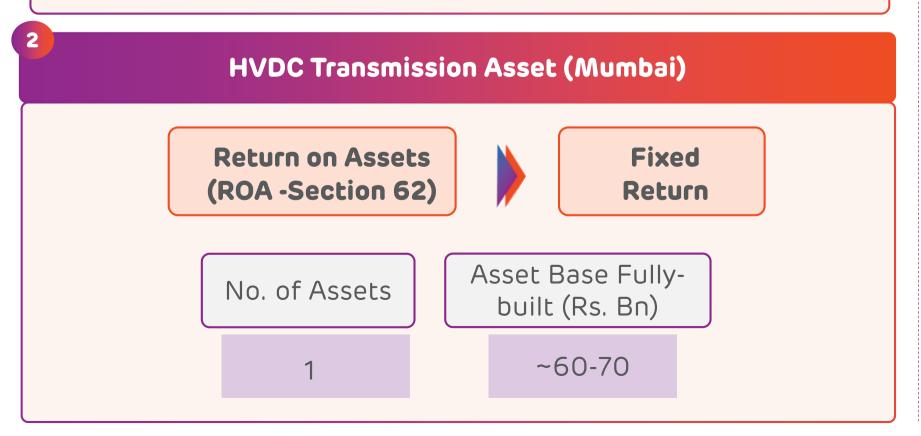
- 100% organic growth with robust underconstruction pipeline
- Market-share of 37% in FY20⁽¹⁾ with IRR threshold offers high growth potential in TBCB allocations





ROA assets at a Glance





Consumer-facing Integrated Utility (AEML)

Key Characteristics



Consumer Utility Asset Regulated Asset Base (RAB) and EBITDA

(Rs. Billion)	Generation	Transmission	Wires	Retail	Total
RAB FY20	8.1	12.3	40.1	1.9	62.4
EBITDA FY20	2.8	2.5	12.7	0.6	18.6

Stable Business Parameters

- Rate of Return Asset (the asset being the RAB) with no-to-minimal throughput risk (only Retail)
- 93-year old business with predictable and mature regulatory framework serving 3
 mn+ consumers in Gateway City of India
- Business with **inverse regulated capital structure** supported by revenue true-up and cost pass-through mechanisms
- Guided by three pillars of Reliability (Supply), Affordability (Power) and Sustainability (Aiming for 50% RE power by 2025)



ATL: Key Highlights and Objectives of Capital Management Program



Development De-risking

- Significantly reduced green-field risk (mature asset operator)
- No throughput risk in transmission business
- Lower gestation period and development efficiencies ensures efficient capital churn thus higher returns

Strategic Goals

- On-boarded QIA as a strategic partner emboldening the governance and value creation path
- Deleveraging and Capital De-risking through equity dilution
- Stepping towards sustainable growth through RE power (from 3% to 30% by FY23)

Capital Conservation

- Refinancing risk significantly minimized with debt maturity (>5 year) shifting from 12% in FY16 to 87% in H1FY21
- Weighted avg. cost of debt has come down from 10.9% in FY16 to 9.2% in H1FY21
- Stitched fully-funded capex program

Credit Quality

- Consistently maintained investment grade rating since 2016
- Steady performance on various credit metrics like Net Debt/EBITDA, debt service coverage, etc.
- Earnings growth and free cash flow generation to secure coverages

De-risking to drive lower risk premia and cost of capital

Significantly lowered its risk profile:

- High visibility of cash flows
- Robust growth pipeline through organic and in-organic route
- Commitment to maintain investmentgrade rating
- 2% of total debt profile with short-term maturity (<1 year)
- Fully tied-up capex program for longterm growth

Case Study: Development, O&M Efficiencies and Capital Management to create immense shareholder value

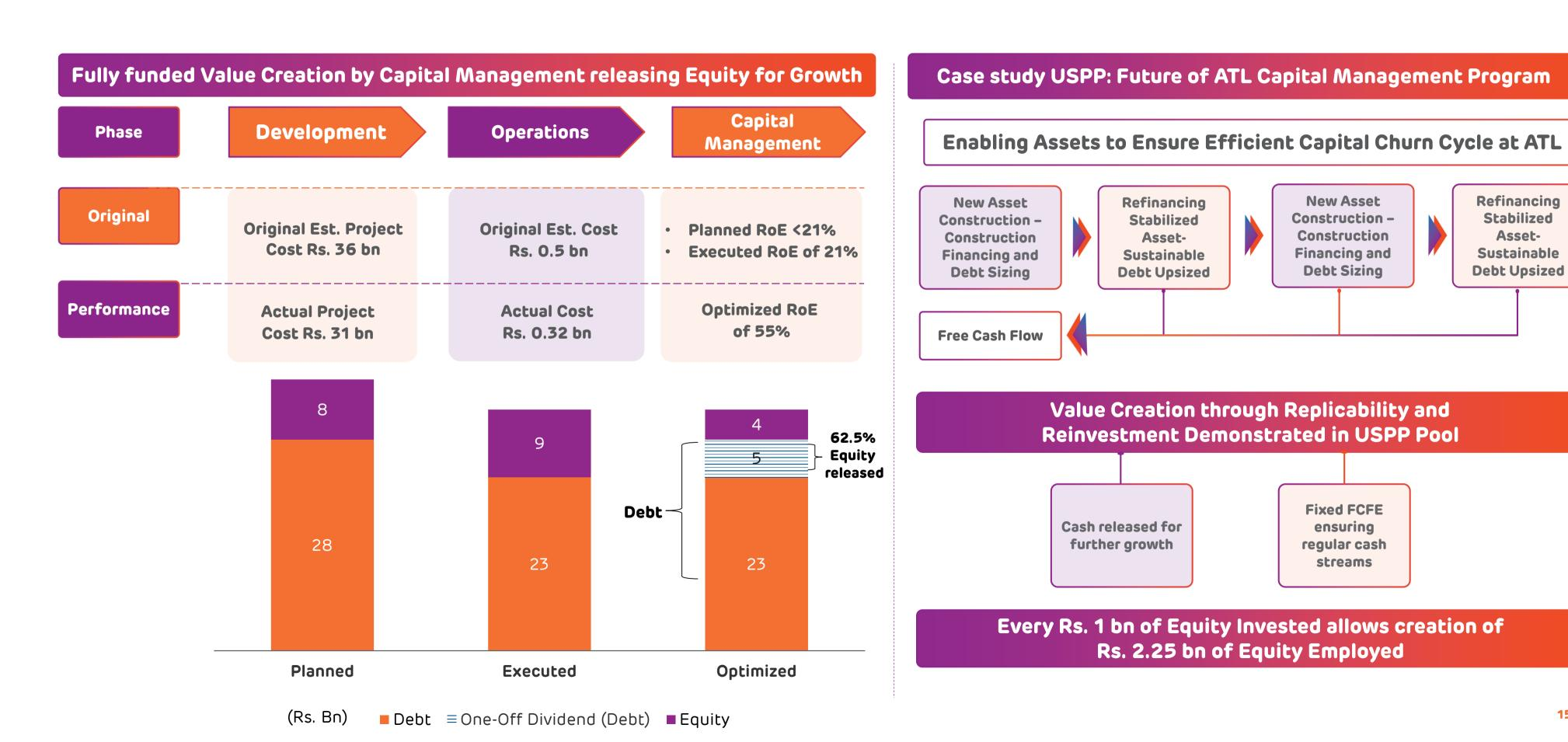


Refinancing

Stabilized

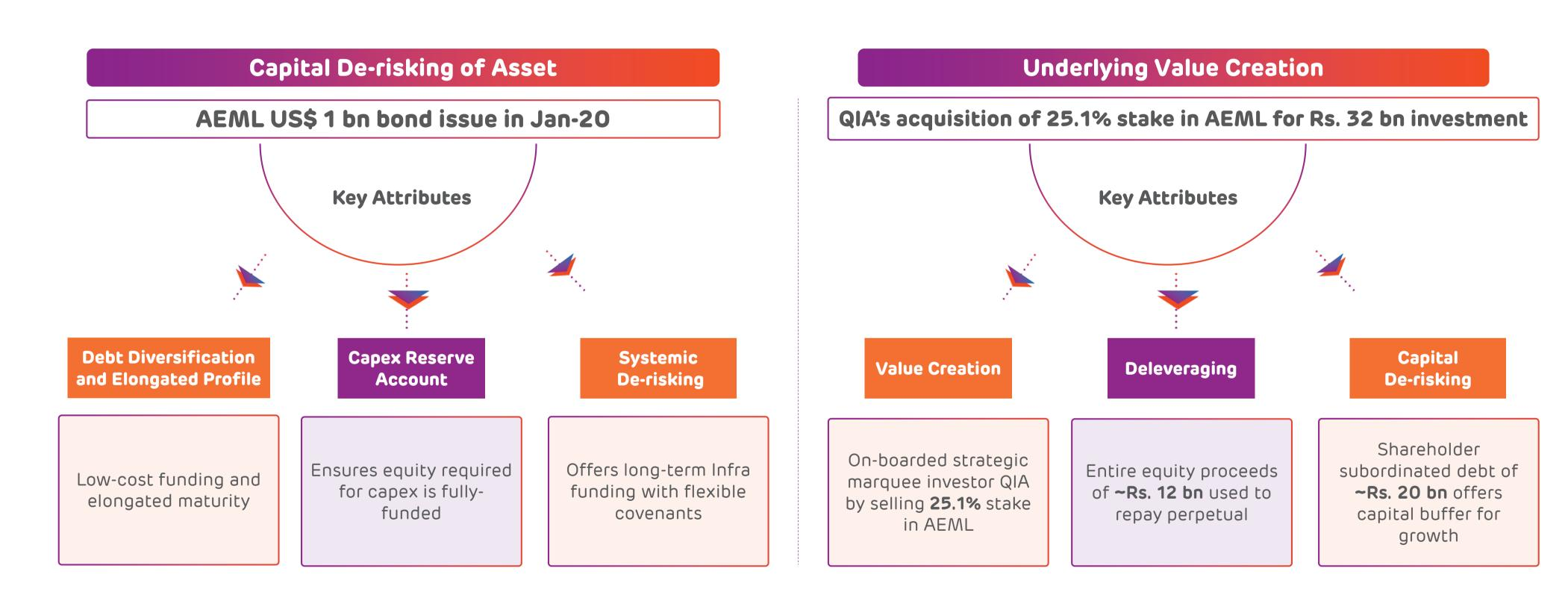
Asset-

Sustainable



AEML (Integrated Utility): Significant De-risking through Capital Management

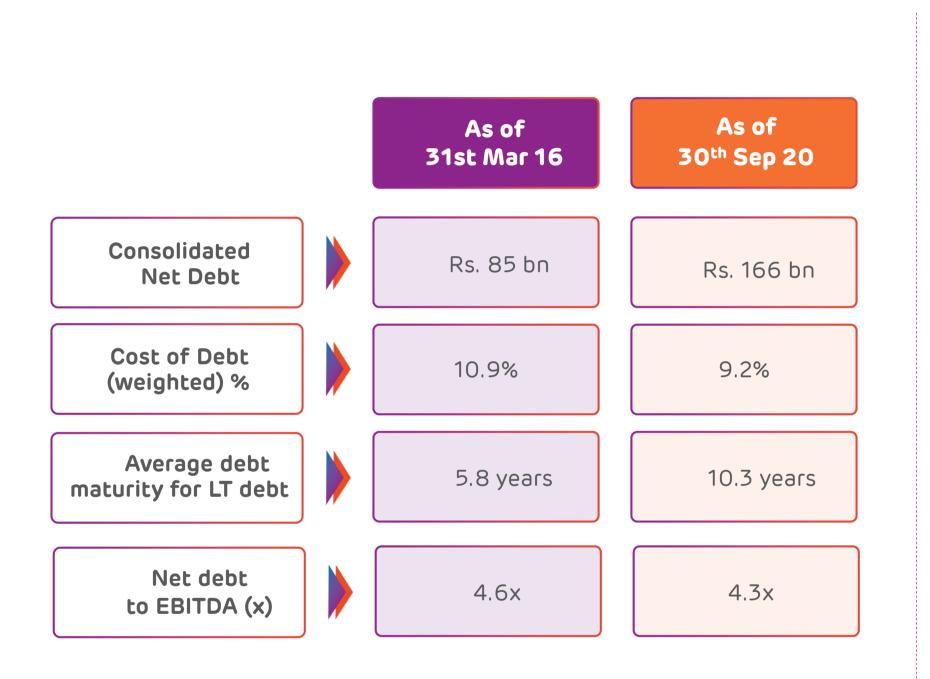


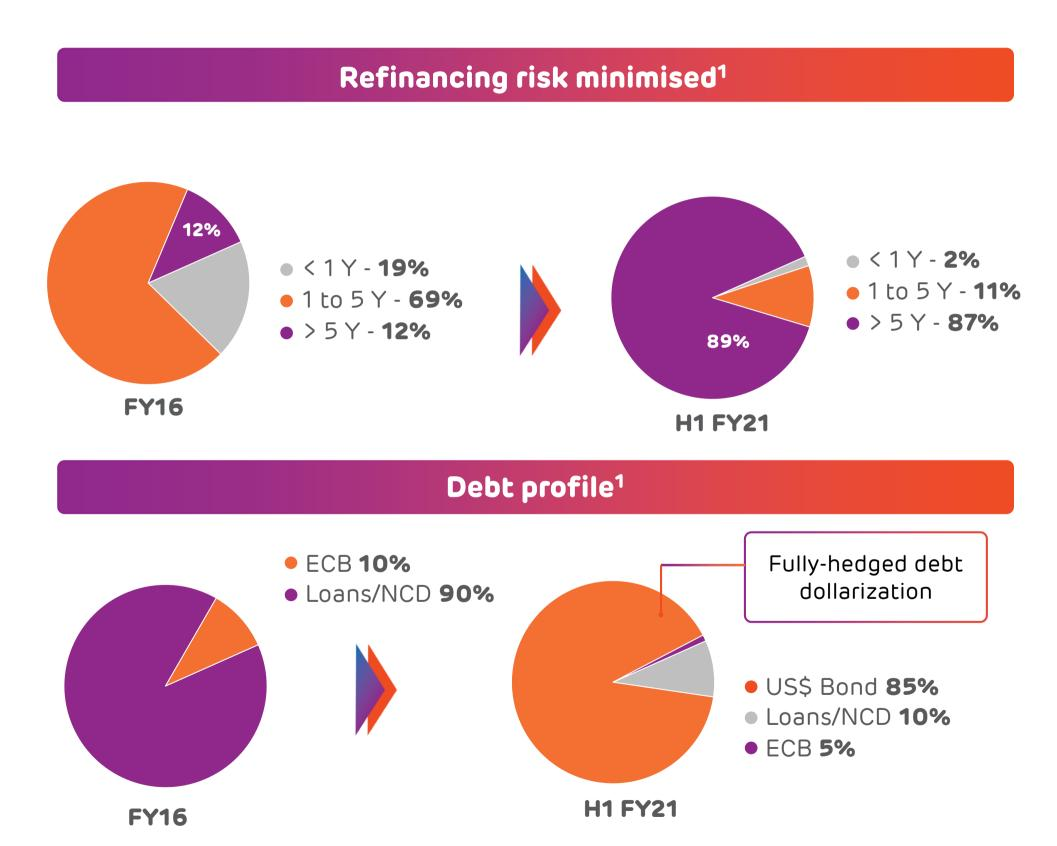


Rolling capex facility of \$400mn fully-suffice capex plan for next 10 years ensuring smooth execution path

ATL's Capital Management Program brings diversity and elongated maturity to firm's debt profile







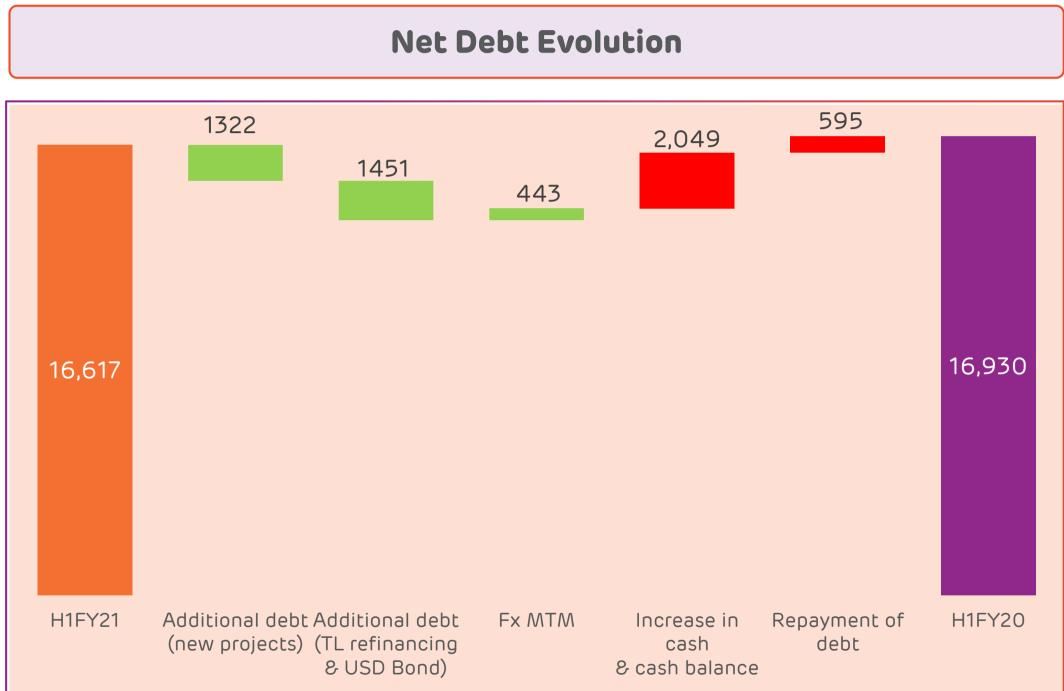
Notes: 1) Debt excludes perpetual equity and shareholder affiliate debt (sub debt)

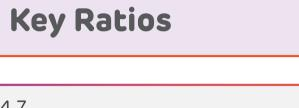
ATL: Debt Evolution and Key Ratios – H1 FY21

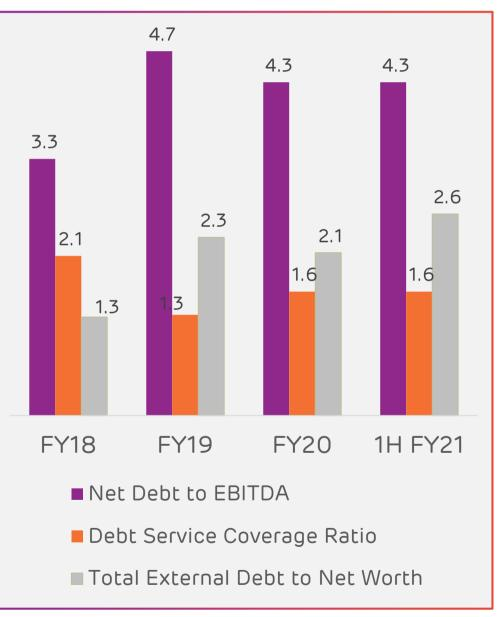


Cost of Debt: reduced by 38 bps vs. H1 FY20









Declining Cost of debt on the back of Robust Capital Management Program

^{1.} Net debt does not includes unsecured sub-debt from shareholder Rs. 2,080 Crs. and working capital of Rs.1,641 Cr. in H1FY21 and Rs. 771 Cr. in H1FY20. RAUA Loan is nil in H1FY21 and was Rs. 350 Cr. in H1FY20.

^{2.} Cash & Bank includes Investment in liquid mutual fund and Balances held as Margin Money or security against borrowings and market investment.

^{3.} Mark-to-market is an accounting entry; Forex exposure is fully hedged





ATL: ESG Quarterly Performance and Initiatives



ESG Performance (Q3 FY21)¹



71.70 % †
Auxiliary Power
Consumption



47.67 %
Scope 1 Emission



37.28% Solar Power Generation



1.835 MW Solar Panel



9 % †
Fresh Water
Withdrawal

ESG Initiatives during the year

- Three substations namely Mundra, Mahendargarh, Koradi achieved 'Single Use Plastic Free' Certification from Cll.
- ATL became signatory to India Business & Biodiversity Initiative (IBBI) for incorporation of Biodiversity management in business operations.
- ATL submitted first disclosure report on the action taken towards the 10-point declaration for integration of biodiversity into businesses.
- Completed rainwater harvesting at two substations Akola and Koradi

ESG Standing

- Received MSCI Rating Score with 'BBB rating'
- Engaging with S&P on extensive ESG Evaluation at ATL for Global ESG rating

ESG Focus Area

- Improve ESG ratings assigned by agencies such as FTSE, MSCI, DJSI
- Reduction of emission levels
- Zero tolerance for fatalities

ATL: Integrated ESG framework for enhanced value creation





Technological advancement for **minimal downtime during maintenance >** better availability **>** increased EBITDA

Renewable Power Procurement at below APPC > tariff reduction for 12 mn Mumbai consumers

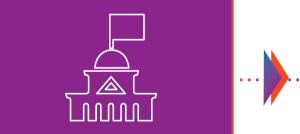
Reduction in pollution by fly ash utilization (~100% in FY20)



Better vendor management be development of local workforce to meet best industry practices

100% supply reliability for 12 mn Mumbai consumers > Consumers shifting to ATL's distribution business

24 x 7 consumer care availability better responsiveness lesser consumer attrition stable cash flows



Governance

- Bankruptcy Remote Structure
- Board Independence
- Related party transactions (RPT) as per covenanted structure

All the above factors led to the **highest international rating issuer in the transmission sector in India** leading to lower cost and larger pool of capital

TARGET BY SEP 2021

12x growth in renewable power procurement (from 3% of total power mix to 30%) by FY23

Strong focus on social uplift and safety through various community programs and safety initiatives

Bankruptcy remote structure to be implemented for all SPVs

RPT policy applicable to all subsidiaries

Independent directors at all subsidiaries' board and committees

The integrated ESG framework has resulted in access to larger pool of capital at reduced cost >> value accretive returns



ATL: Key ESG Metrics and Initiatives



CO2 emissions

- Scope 1 (TCO2e): 31,87,008
- Scope 2 (TCO2e): 24,509

Water

- Fresh Water (KL): 18,16,997
- Water recycled (KL): 2,04,494

Waste

- ~40 KL Waste generated of used oil
- 100% fly ash utilization at Dahanu

Land use (AEML - Dahanu)

- ~148 hectares of green belt
- Planted 2 Cr mangroves
- Afforestation of ~283 hectares

Social

Workforce and diversity

- Employee diversity
- 98,001 man-hours of training

Safety management

- Over 57,236 man-hours safety training
- Zero Accident Vision
- SafeEye, SafeConnect, SafeAlert

Customer engagement (AEML)

- Concessional tariff during religious festivals / community prayers
- 25 Payment options available
- Multilingual (4) service offerings
- 99.99% supply reliability
- Adoption of advanced technologies like SCADA, DMS, OMS and GIS

Communities

- Skilling for needy women through National Skill Training Institute (Women)
- Providing subsidized education
- Nurture women leaders from the community, who then become change makers

Governance

Structure and oversight

- Independent board
- Business Responsibility Policy

Code and values

- Code of conduct
- Whistle blower policy
- Anti-bribery and anti-slavery policy
- Remuneration policy

Transparency and reporting

- Material events policy
- Related Party Transactions
- Integrated Reporting framework

Cyber risks and systems

- Customer data protection
- Data privacy audit

Notes: TCO2e: Ton CO2 Equivalent

ESG: Environment awareness and Initiatives



Climate Awareness

ATL recognizes that below environment related factors matter to our business model

Resource Management

	10	echnology Dr
Climate Readiness	•	Increase in Rethe distribution
	•	Promotion of

Reduction in Carbon Footprint

Technology Driven:

• Increase in Renewable procurement for the distribution business

Carbon Emissions

- Promotion of Roof Top Solar at Mumbai
- Rooftop Solar power of 1.83 MW for aux consumption at all ATL substations

Resource Management

- **Water** Rainwater harvesting at substations
- **Land** Compact substations in distribution business (Elevated & Underground substations)

Waste Management

- **Fly ash** 100% fly ash utilization at Dahanu plant
- "5S" at all locations

Waste Management

Climate Alignment

- We are moving into the next stage of sustainability journey with more ambitious plans and targets related to Preserving environment and measuring GHG emissions
 - Evaluating & planning for climate change driven adversities
 - Efficient Energy Solutions for 12 mn Mumbai consuming population
- The company has aligned its business plan and is investing in below activities for sustainable growth
 - Research & Development for Design driven Efficiency
 - Biodiversity Management & Conservation
 - Optimization of water & energy consumption

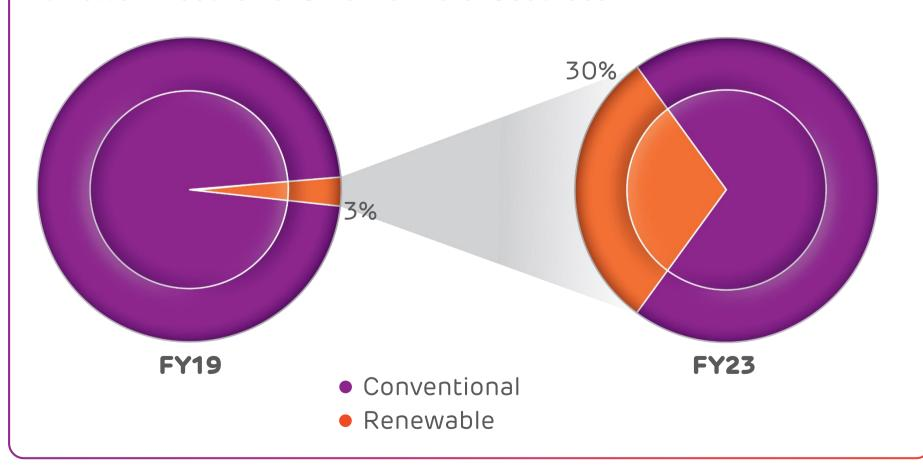


AEML: Initiatives towards reduction of carbon footprint

Renewable Power

- Targeted 30% of consumption from Renewable sources
- Committed to increasing share of renewable power procurement from current 3% to 30% by 2023 and 50% by 2025
- AEML has signed a hybrid (solar + wind) 700 MW PPA (approved by MERC)

% Power Procurement from different sources



Climate Awareness

Environmentally compliant generation at ADTPS

100% Fly ash utilization

Decarbonisation Capex at AEML in FY20

FGD 1st FGD installed in India

Washed Coal 100% mix of higher quality and cleaner washed coal

Oil Type RMU's AEML-D's Oil Type RMU Replacement approved by MERC

Transmission and Distribution

Ester Environment friendly Ester filled transformers

Switch gears
Oil Type Switch gears replaced by dry type
maintenance free switch gears

LED lamps for street lights reducing carbon footprint

Note: FGD - Flue Gas Desulphurization, MU - Million Units. DTPS - Dahanu Thermal Power Station; Source - Hybrid PPA

ESG: Governance - Journey so far and future glide path



We have charted a glide path to internalise global best practices of governance by September 2021

Journey so Far

Structure for 8 SPVs including AEML, with no cross securities nor cross guarantees

Internal Audit Framework

• Quarterly Audit conducted on 15 parameters across all subsidiaries, Key Issues highlighted, resolution timelines fixed

Compliance Framework

• IT enabled Compliance Management tool for automated monitoring and reporting to senior management

Policies

- RPT policy applicable at listed co.
- Anti Corruption for employees of all subsidiaries monitored by Vigilance officer

Board Constitution

- Listed Co. 3 independent directors
- Subsidiaries 5 SPVs incl. AEML have independent directors

Board Committees

- Audit committee with all 3 independent directors
- 4 out of 6 committees have independent directors

Senior Management Remuneration

• Industry benchmarked remuneration, optimal mix of fixed and performance linked pay for long term objectives

Target by SEP 2021

All transactions between ATL and its SPV's – with highest standards of Governance

Policies

RPT policy applicable to all subsidiaries



Board Constitution

• Independent directors at all subsidiaries' board

Board Committees

 All committees at listed co. and subsidiary level to have independent directors

To replicate ATL's governance model to the extent applicable to other group subsidiaries







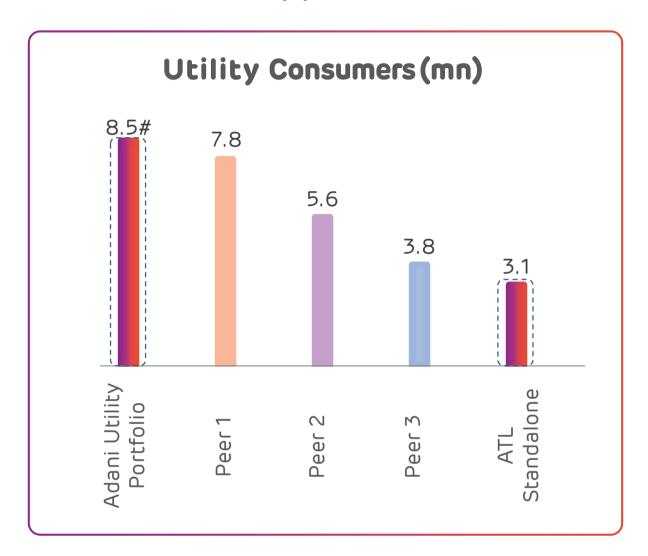


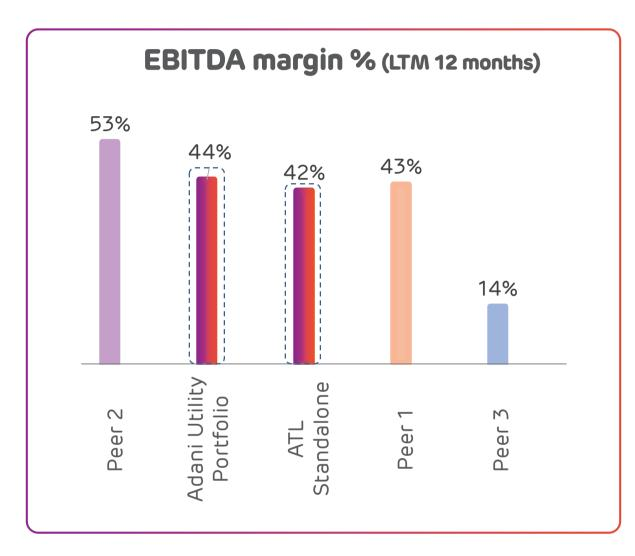


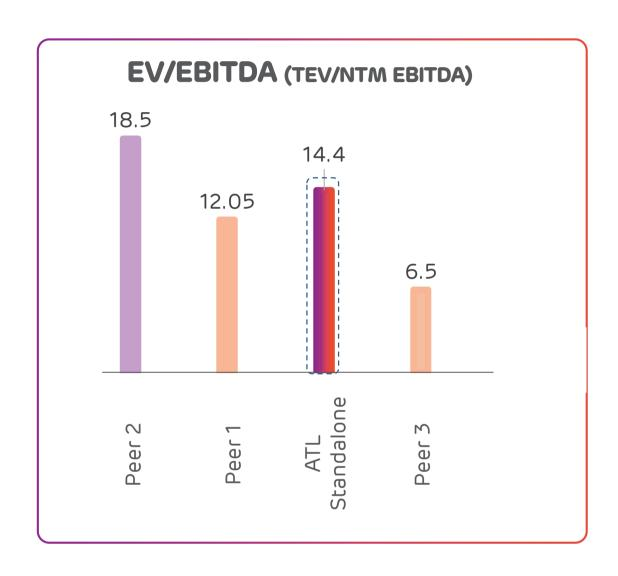
Global Benchmarking: Adani Utility Portfolio vs. Global Utility peers



ATL and Adani Utility portfolio fares in line or better on various metrics with global peers





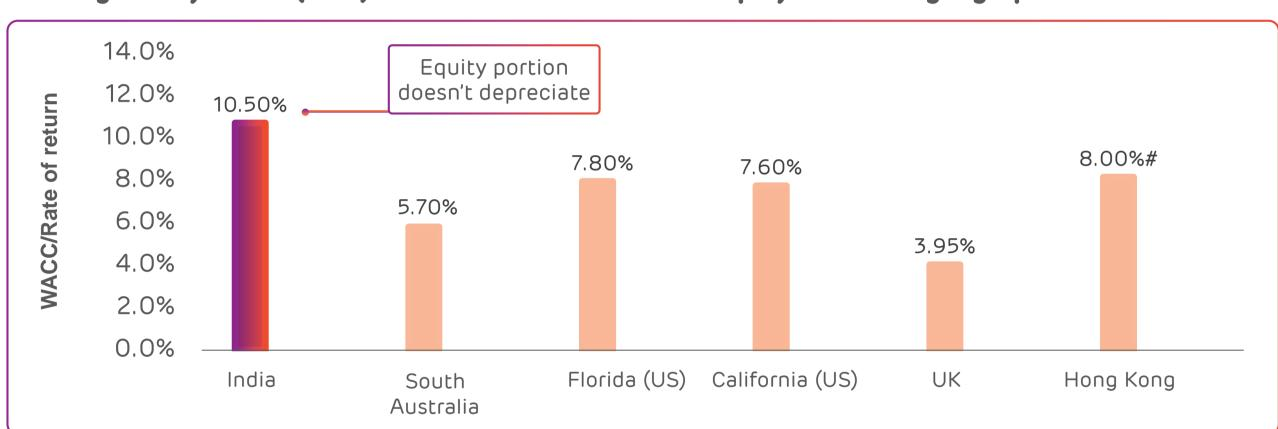


	Company	Credit Rating	ESG Rating (MSCI)
,	Peer 2	Baa2/BBB/BBB	AAA
	Peer 1	Baa1/BBB+/BBB+	А
Peer 3		Baa2	BBB
	ATL	Baa3/BBB-/BBB-	BBB



Global Benchmarking: Regulatory Framework

Regulatory return (ROA) framework for transmission players across geographies





Key Highlights

- ATL's rate of return will normalize over the period as our assets mature
- Our financing plan/capital management structure neutralizes a fall in equity returns through covenant structure like backstop, PLCR etc.
- Incentive/penalty over and above regulated return to encourage network efficiency
- AEML: 1.5%
- ATL: ~1.2%

Note: ATL return has been taken to represent India; Notional gearing for UK; #Based on ROA – Return on Average Net Fixed Assets irrespective of how they are financed; PLCR: Project Life Cover Ratio

Source: Australian Energy Regulator, Florida Public Service Commission, California Public Utilities Commission, OFGEM (UK), Scheme of Control Agreement Hong Kong



ATL: Compelling Investment Case



Stable & predictable cash-flows



- Predictable cash flow with contracted and regulated business
- Long term concession life (~35 years + 30 years of remaining asset life)
- ~52% sovereign-rated counterparties as of FY20

World-class
O&M practice



- Robust operational metrics line availability, supply reliability, distribution loss
- One of the lowest O&M cost through predictive maintenance and tech excellence

Robust Growth Opportunity



- ATL well positioned to capture significant portion of this growth opportunity (FY20 market share of 37%)
- Access to large opportunity pool in T&D space through greenfield, acquisitions, franchise opportunities etc.

Disciplined Capital Allocation



- Disciplined approach towards new project bidding; stringent IRR (returns) threshold
- Commitment to maintain strong credit profile and investment grade rating

ESG Focus



- ESG embedded in operations and committed to sustainable value-creation for all stakeholders
- Robust governance and disclosures (further strengthened by QIA onboarding)

Infrastructure lineage



- Pedigree of Adani Group: leader in infrastructure -transport, logistics, energy and utility space
- Proven track record of excellence in development & construction



ATL: Key Focus Areas FY21 and Beyond

Liquidity Management

- Focus on maintaining adequate liquidity cover to swiftly mitigate current uncertainties and any unpredictable scenario
- Fully covered in-terms of debt servicing for next 12 months by ensuring liquidity cover of >1.25x
- Sufficient cash balance and working capital lines tied-up
- CTU/STU Pooling mechanism is in place so don't see major delay in receivables on Transmission side.
- GOI has clarified in its recent order that Discoms continue to remain obligated to pay for power within 45 days of billing

Capital Management

- ATL continues to focus on freeing up its equity, reducing cost of debt and bringing in marquee partners to set global corporate practices.
- Continue to add diversity and elongated maturity to firm's debt profile
- Strong thrust on maintenance of IG rating by constantly improving liquidity ratios ensuring credit quality

Growth

- ATL well placed to capture future growth through multiple avenues:
 - Robust under-construction pipeline worth Rs. 150 bn (including Mumbai-HVDC project)
 - Strong growth potential through TBCB transmission projects
 - Acquisition, New License, Franchise and PPP Opportunities in T&D space
 - Capex plan of Rs. 95 bn to grow RAB at AEML by FY25

ESG Focus

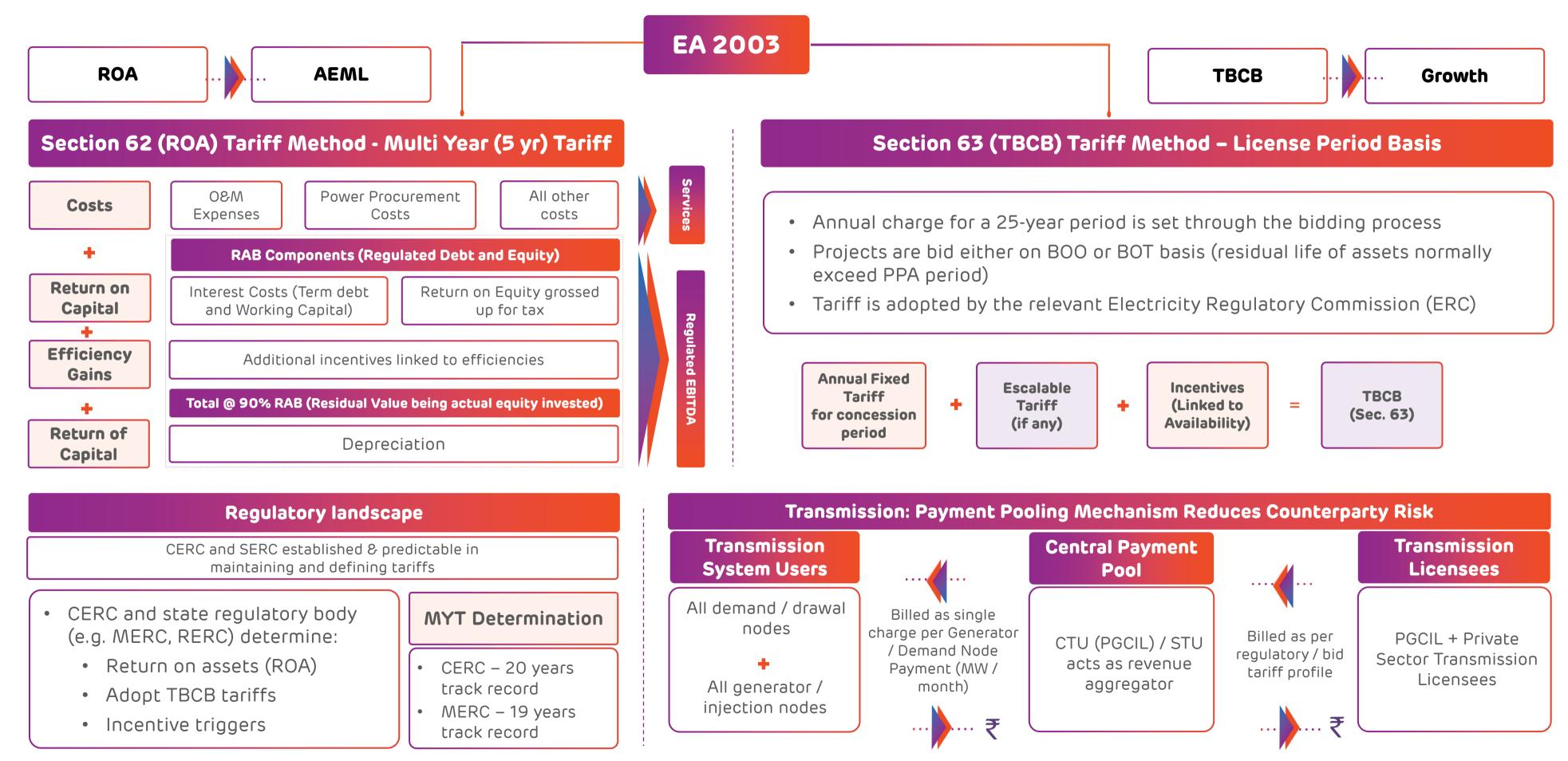
- Continue to maintain ESG focus and follow defined glide path
- Ensure Climate Awareness, Climate Readiness & Climate Alignment
- AEML has signed a hybrid (solar + wind) 700 MW PPA which has been approved by MERC
- Committed to increasing share of renewable power procurement from current 3% to 30% by 2023 and 50% by 2025 at AEML

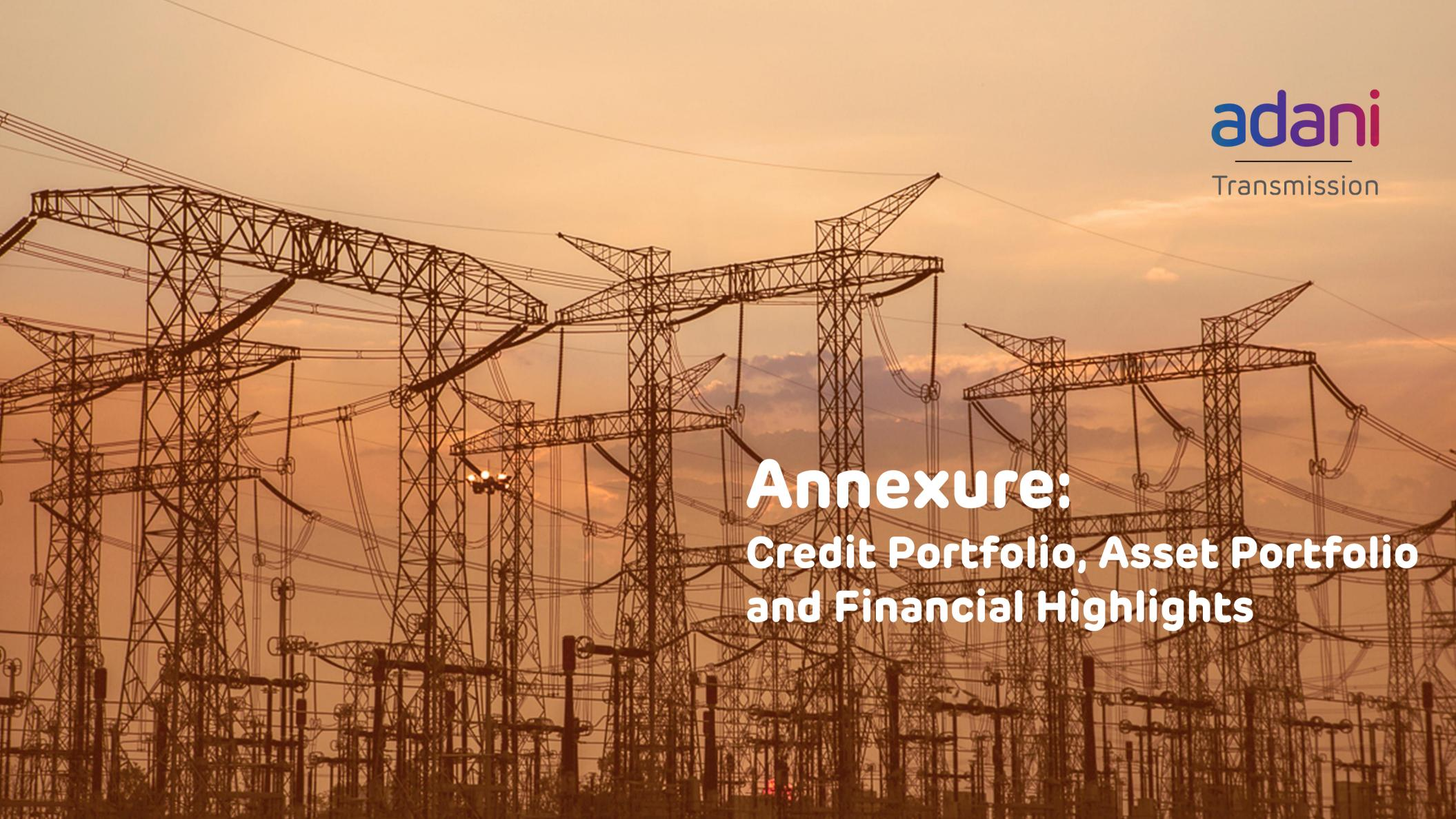


Regulatory Landscape

ATL: Regulatory Framework









ATL: Emulating Group's Core Infra Philosophy at every phase

Phase	Develo	ppment	Operations		Post Operations	
Pilase	Origination	Construction	O&M and Technology	Consumer Engagement	ent Capital Mgmt	
Activity	 Return based disciplined bidding strategy Healthy off-taker mix Moving towards benign fuel mix 	 In-house tailor-made design capabilities Strong vendor engagement 	 Remote operation of pan- India assets in progress for enhanced efficiency and higher availability High focus on supply reliability demonstrated by SAIDI, SAIFI and distribution losses 	 Time-bound Consumer Redressal Mechanism Consumer Data Analytics to improve process efficiency by integrating Consumer Service through Web, Chat- bot, Mobile App and Social Media 	 No Liquidity Risk: Tenor in line with concession period No Interest Rate Risk: Fixed Interest Rate for the full tenor Forex Risk: Foreign currency debt servicing to be fully hedged 	
Performance	~52% of total Transmission portfolio EBITDA with high quality sovereign equivalent off-takers	• Longest Private HVDC Line (± 500 DC) in Asia ~ 1,980 ckms from Mundra- Mohindergarh	 Availability higher than national avg. and AT&C losses well below national avg. Consistent improvement in AT&C losses, SAIDI and SAIFI metrics resulting into lower outage 	 AEML emerging as a 'supplier of choice' for consumers AEML a significant power off-taker under parallel licensing in Mumbai 	 Ops phase funding consister with asset life ATL only private sector transmission and distribution company in India with International IG Rating 	

Efficient project execution, high quality asset management, consumer-centricity translating to enhanced RoE & lower cost of capital



Adani: World-class Credit Portfolio Attracting Global Investors

Energy & Utility Portfolio

Company	Issue date	Issue Size (USD Mn.)	Coupon	Yield#	Maturity Date	Debt structure	Ratings
Transmission & C	istribution						
ATL - Obligor 1	Aug,16	500	4.00%	3.70%	3-Aug-2026	Bullet	BBB- (S&P, Fitch) / Baa3 (Moody's)
ATL - Obligor2	Nov,19	500	4.25%	4.00%	21-May-2036	Amortizing	BBB- (S&P, Fitch) / Baa3 (Moody's)
AEML	Jan,20	1000	3.95%	3.70%	12-Feb-2030	Bullet	BBB- (S&P, Fitch) / Baa3 (Moody's)
ATL - USPP^	Mar,20	400	5.20%	NA	11-Mar-2050	Amortizing	BBB- (Fitch) / Baa3 (Moody's)
Renewable							
AGEL – RG1	June,19	500	6.25%	5.60%	10-Dec-2024	Bullet	BB+ (S&P, Fitch)
AGEL – RG2	Oct,19	362.5	4.625%	4.40%	15-Oct-2039	Amortizing	BBB- (S&P, Fitch) / Baa3 (Moody's)

Transport & Logistics Portfolio

Company	Issue date	Issue Size (USD Mn.)	Coupon	Yield	Maturity Date	Debt structure	Ratings
	Jun, 17	500	4.00%	3.70%	30-Jul-2027	Bullet	BBB- (S&P, Fitch) / Baa3 (Moody's)
	Jun, 19	750	4.38%	4.00%	3-Jul-2029	Bullet	BBB- (S&P, Fitch) / Baa3 (Moody's)
4 DC E 7	Jul, 19	650	3.38%	3.20%	24-Jul-2024	Bullet	BBB- (S&P, Fitch) / Baa3 (Moody's)
APSEZ	Aug, 20	750	4.20%	3.90%	04-Aug-2027	Bullet	BBB- (S&P, Fitch) / Baa3 (Moody's)
	Dec, 20	300	3.0%	3.00%	16-Feb-2031	Amortizing	BBB- (S&P, Fitch) / Baa3 (Moody's)
	Feb, 21	500	3.1%	3.10%	2-Feb-2031	Bullet	BBB- (S&P, Fitch) / Baa3 (Moody's)

- Successfully raised ~USD 4.7 Bn in last 1.5 year and ~USD 7 bn in total
- The Group now offers bonds in entire yield curve (tenor ranging from 5 years to 30 years)
- #Yield data as of 01-02-2021 ^ATL USPP bonds are not listed

ATL: Capital Management Program Demonstrating Global Excellence



Highlights	Obligor 1 Obligor 2		USPP	AEML		
Asset	ATIL MEGP	TCL	STL, ATRL, CWRTL, RRWTL, PPP-8,9,10	AEML		
FY20 Operational EBITDA (Rs. Crs)	1,683		596	1,805		
Tenor	10 year	16.5 year	30 year	10 year		
Issue size (USD mn)	US\$ 500 mn	US\$ 500 mn	US\$ 400 mn	US\$ 1000 mn		
Refinance Risk / Bond Structure	Bullet debt Structure Amortizing debt structure		Amortizing debt structure	Bullet debt structure		
Counterparty Risk / Quality of earnings Risk	EBITDA: 45% from C projects 55% from State projects		EBITDA: 78% from Central projects; 22% from State projects	End users		
International Credit Rating	BBB- (S&P, Fitch)/ Baa3 (Moody's)	BBB- (S&P, Fitch)/ Baa3 (Moody's)	BBB- (Fitch)/ Baa3 (Moody's)	BBB- (S&P, Fitch)/Baa3 (Moody's)		
Robust Structural Protections	 Clean first ranking security Unique covenants linked to EBITDA performance providing credit quality protection over project life Standard project finance features Detailed reporting covenants 					

ATL is rated Investment Grade from FY16 and beyond



International- Obligor Group

Rating Agency	Facility	Rating/Outlook
Fitch	Dollar Bond	BBB-/Negative
S&P	Dollar Bond	BBB-/Stable
Moody's	Dollar Bond	Baa3/Negative

International - USPP

Rating Agency	Facility	Rating/Outlook	Underlying Rating
Fitch	Dollar Bond	BBB-/Negative	BBB
Moody's	Dollar Bond	Baa3/Negative	-

International- AEML

Rating Agency	Facility	Rating/Outlook
Fitch	Dollar Bond	BBB-/Negative
S&P	Dollar Bond	BBB-/Stable
Moody's	Dollar Bond	Baa3/Negative

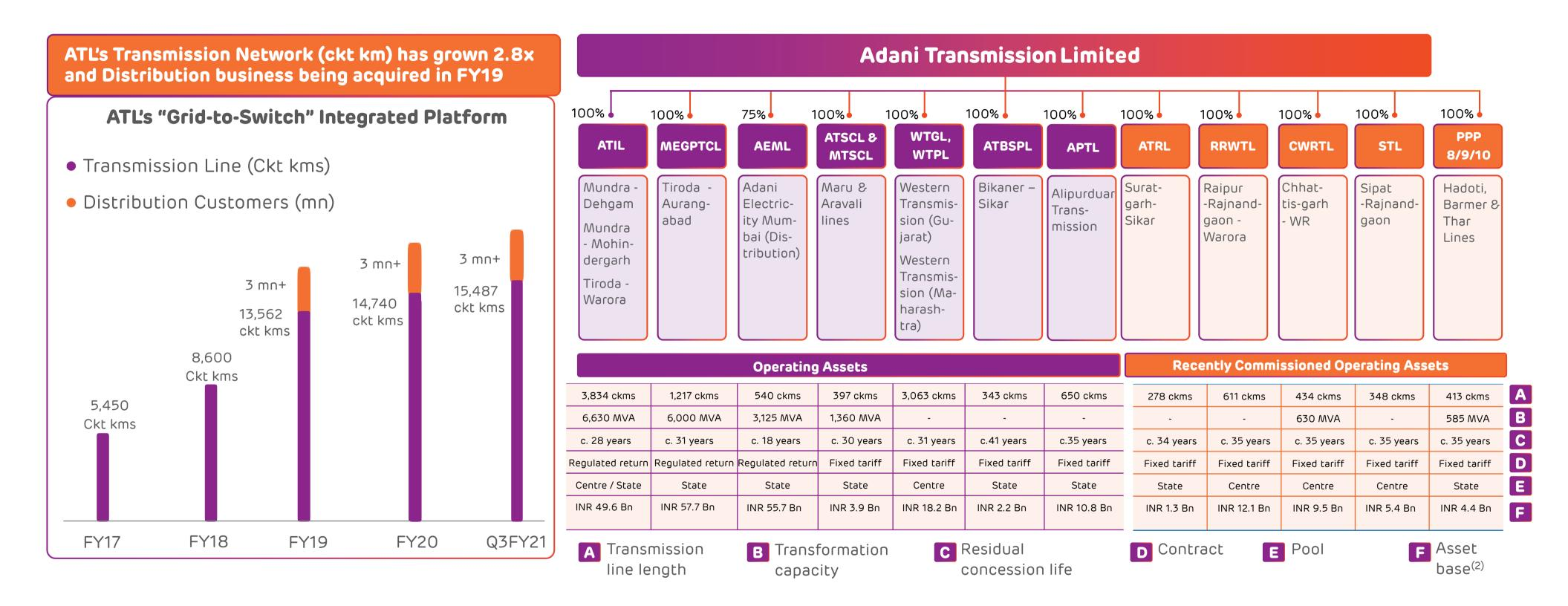
SPV Ratings - Domestic

Company	Rating Agency	Rating	Outlook
ATL	ICRA, India Ratings	AA+	Stable
AEML	India Ratings	AA+	Stable
WTGL	India Ratings	AA+	Stable
WTPL	India Ratings	AA+	Stable
MTSCL	CARE	Α	Stable
ATSCL	CARE	Α	Stable
ATBSPL*	India Ratings	AA-	Stable
FBTL	CARE	A-	Stable
NKTL	Brickwork	A-	Stable
OBTL	Brickwork	A-	Stable
APTL#	India Ratings	AA+	Stable

Notes: *ATBSPL rating is provisional; #APTL – Alipurduar Transmission Limited

ATL's Evolution and Operational Asset Portfolio

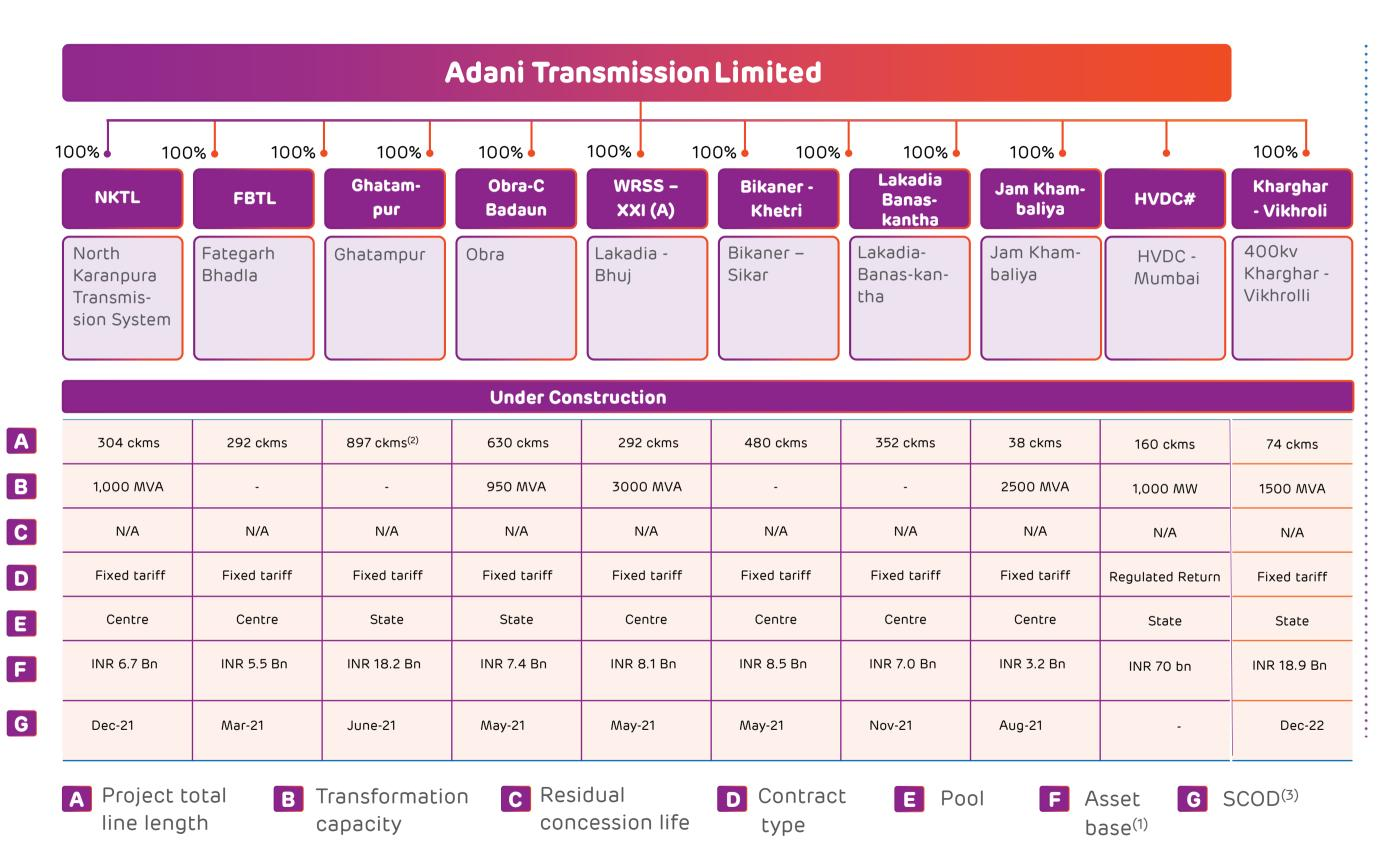




Notes: ATIL - Adani Transmission (India) Limited; MEGPTCL - Maharashtra Eastern Grid Power Transmission Dusiness); ATBSPL: Adani Transmission Bikaner Sikar Private Limited; STL - Sipat Transmission Limited; RRWLT - Raipur Rajnandgaon Warora Transmission United; CWTL - Chhattisgarh WR Transmission Limited; ATRL - Adani Transmission Service Company Limited; WRSS M - Western Region System Strengthening Scheme Maharashtra, WRSS G - Western Region System Strengthening Scheme Gujarat, (1) 74% in ATSCL with an option to acquire balance 26% in a manner consistent with Transmission Service Agreement and applicable consents; (2) Asset base for operational assets as of Dec-2020; Mumbai GTD / BSES - as per proposed funding plan.

ATL: Locked-in Growth from Under-construction Asset Portfolio







400 kV pooling station work at Fatehgarh 2 (FBTL Line)





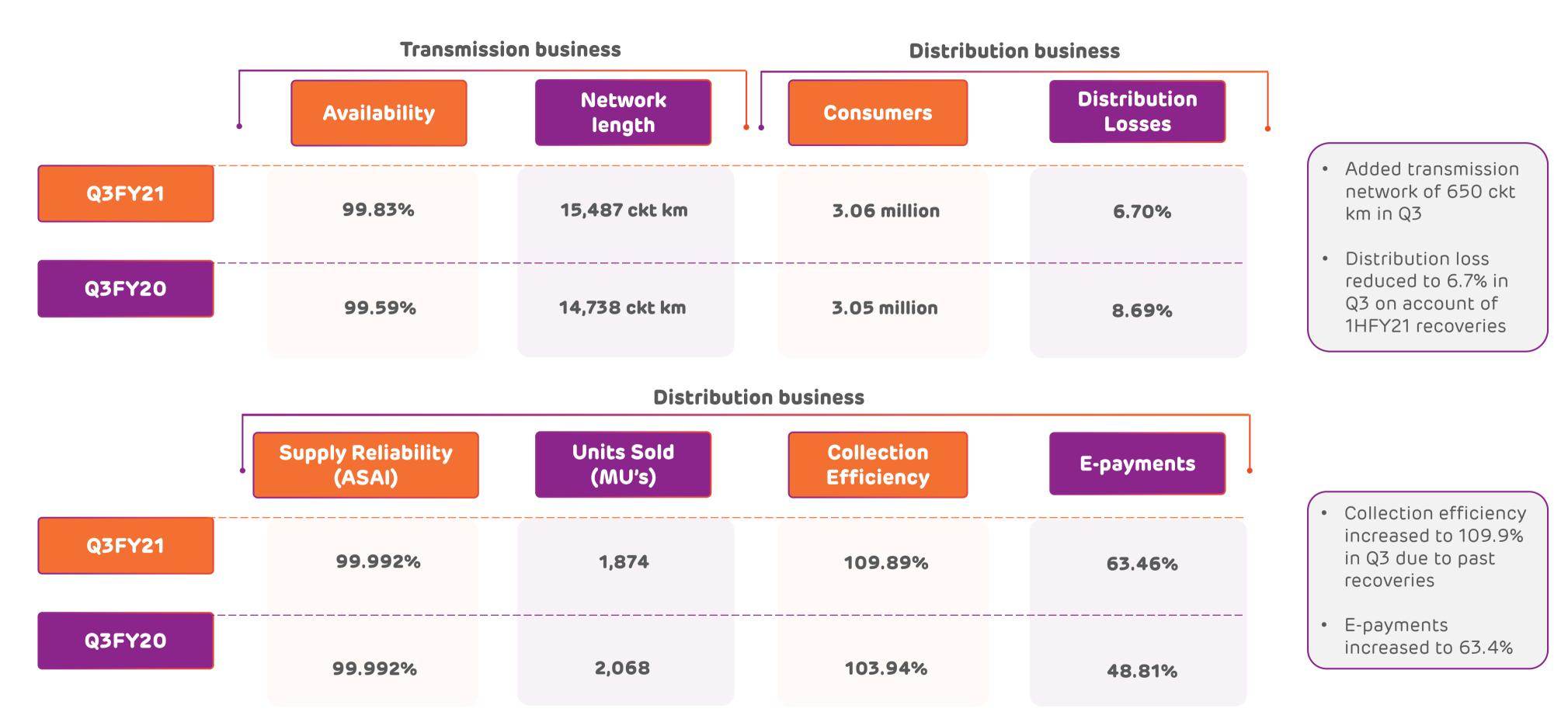
Completion of tower foundation work at North Karanpura-Chandwa (NKTL)



160 MVA ICT-2 foundation work at Badaun Sub-station (Obra line)

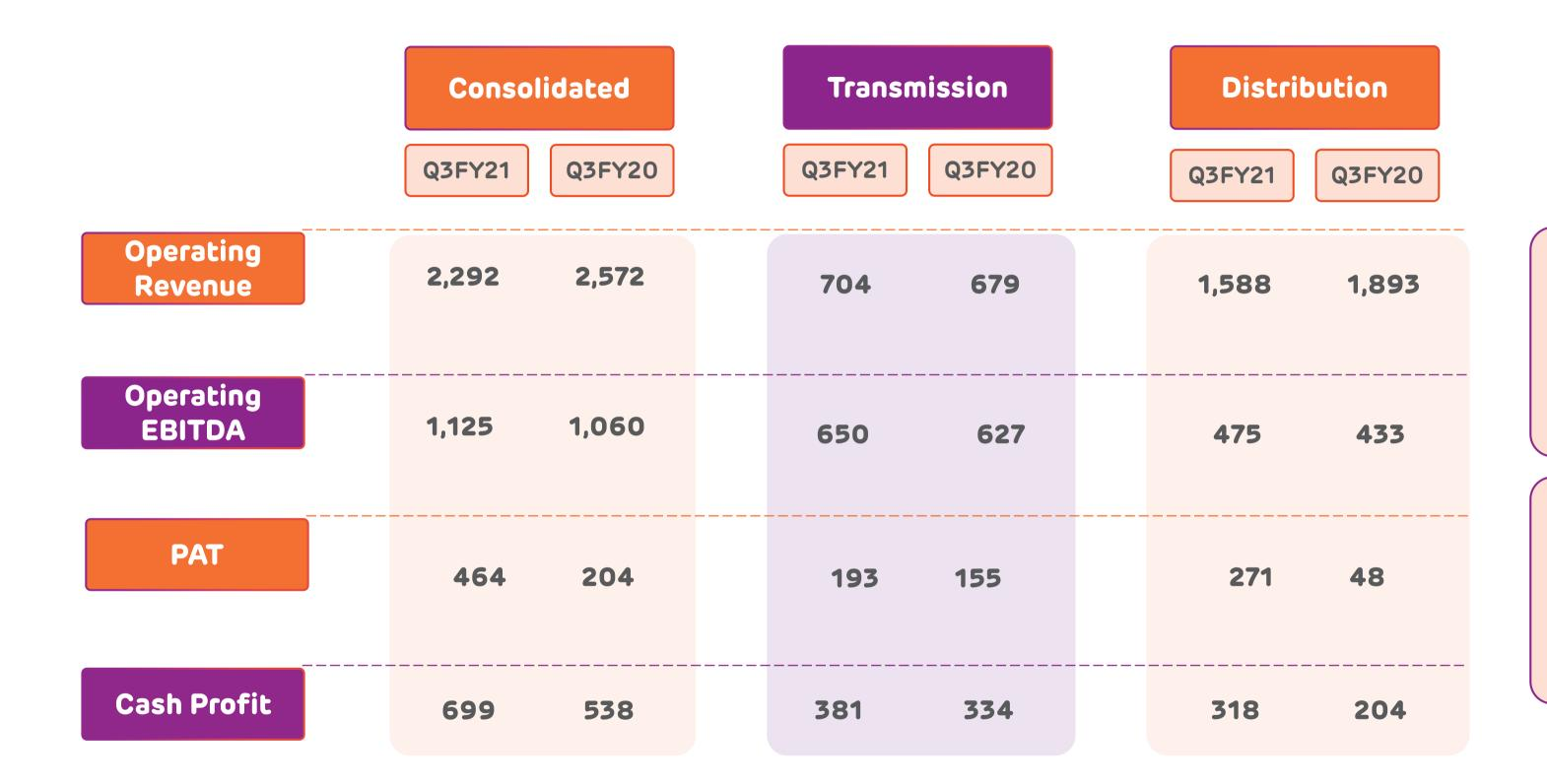
ATL: Q3FY21 - Operational Highlights: Snapshot





ATL: Q3FY21 Financial Highlights - Snapshot



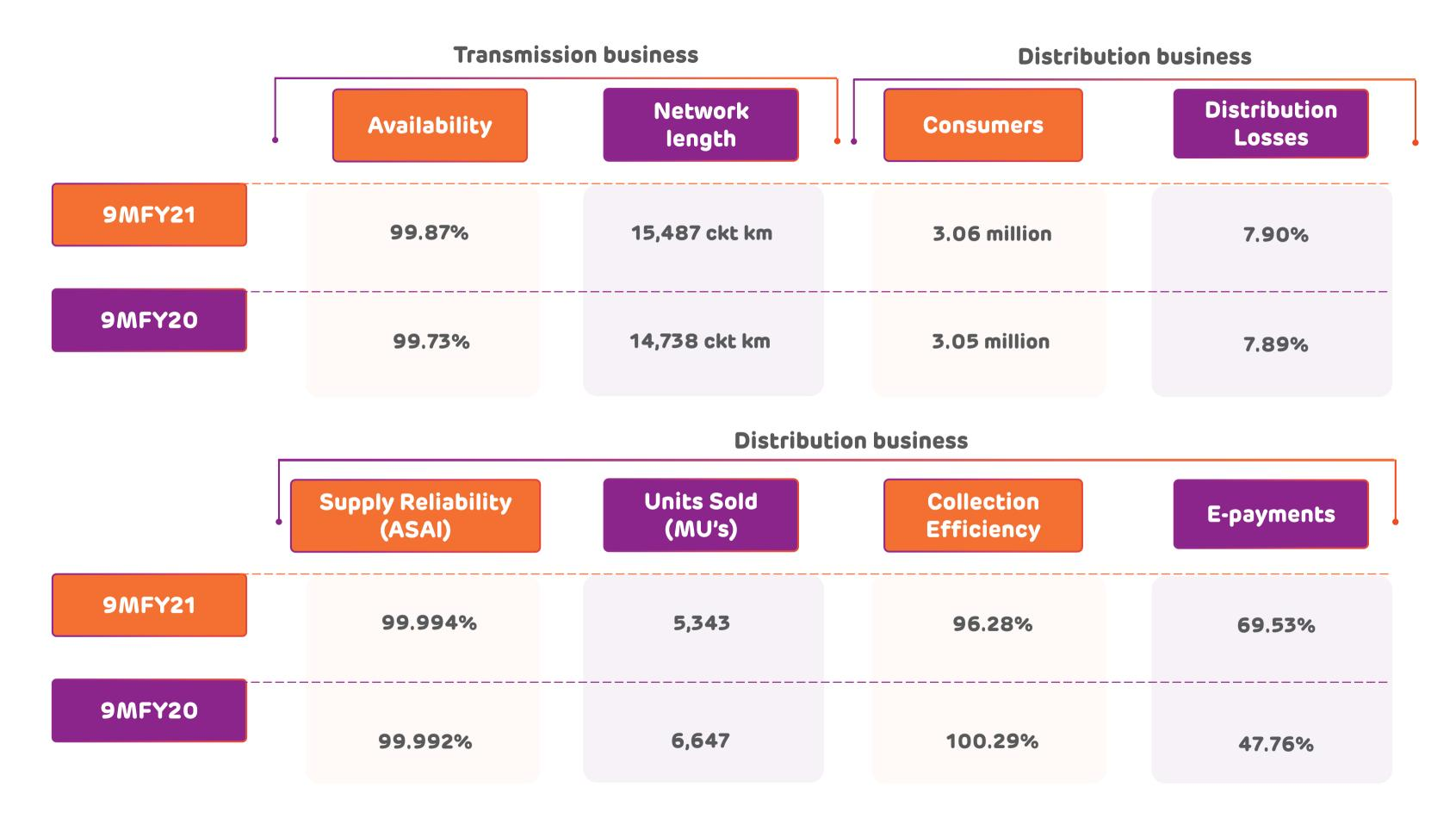


Transmission business performance is broadly insulated from current disruptions resulting into strong performance

Distribution business saw drop in revenue driven by lower power demand, however EBITDA increased by 10% yoy

ATL: 9MFY21 - Operational Highlights: Snapshot





ATL: 9MFY21 Financial Highlights – Snapshot



	Consol	Consolidated		Transm	nission	Distrib	oution
	9MFY21	9MFY20		9MFY21	9MFY20	9MFY21	9MFY20
Operating Revenue	6,564	8,017		2,072	2,021	4,492	5,996
Operating EBITDA	3,196	3,180		1,917	1,864	1,279	1,315
PAT	1033	648		845	471	188	177
Cash Profit	2,290	1,593		1,453	996	837	597

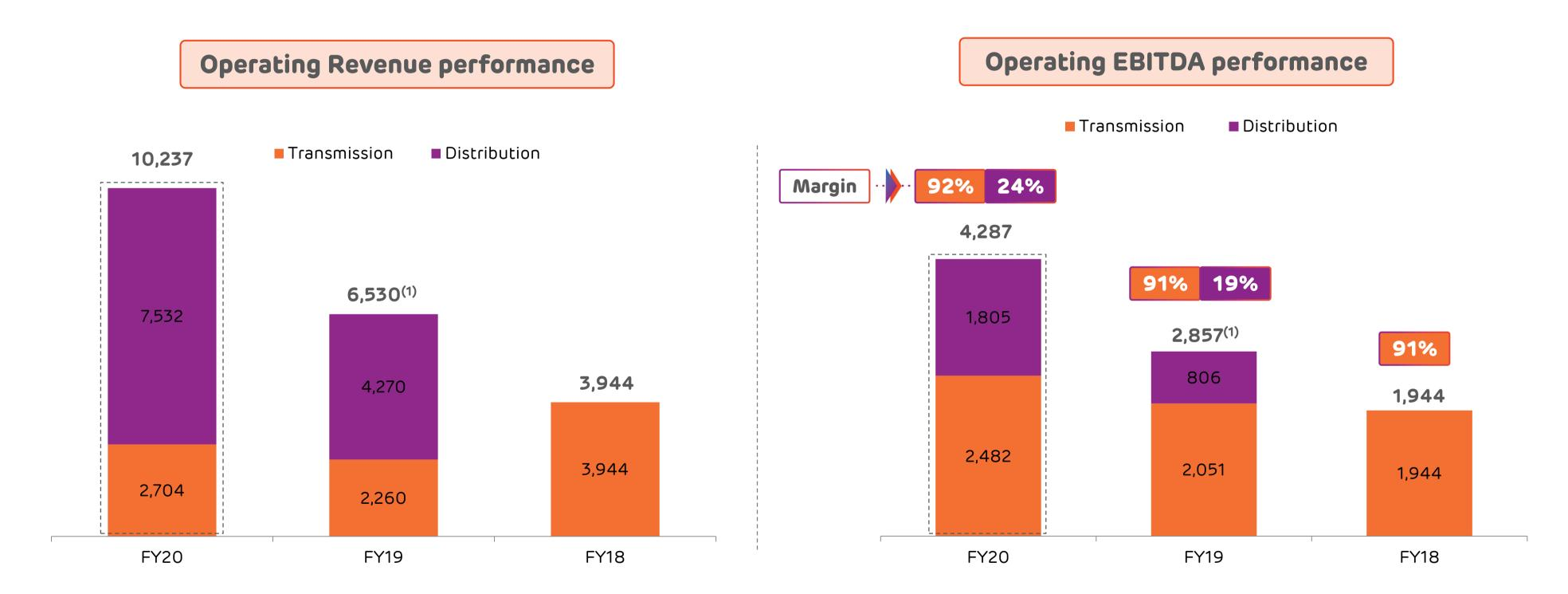
Transmission business performance is broadly insulated from current disruptions resulting into strong performance

Distribution business saw drop in revenue driven by lower power demand, however, EBITDA remained largely unaffected



ATL: Revenue and EBITDA trend (FY18-FY20)

(In Rs. Crores)



Continue to deliver strong EBITDA performance



ATL OG - Profit and Loss Summary (FY17-FY20)

Particulars (US\$ mn)	FY20	FY19	FY18	FY17
Revenue from Operations	281	264	451	311
Revenue from sale of traded goods	121	119	127	113
Other Income	37	32	21	12
Finance Costs	112	106	126	139
Depreciation & Amortization	80	80	87	84
Purchase of stock-in-trade	121	118	127	113
Operating and Other Expenses	34	29	28	19
Profit (Loss) Before Tax	93	81	231	81
Tax Expense	16	18	50	17
Net Profit (Loss)	77	64	181	63
Operational EBITDA (1)	250	250	266	280
Operational EBITDA Margin ⁽¹⁾	88.93%	90.3%	91.6%	94.0%



ATL OG - Balance Sheet (FY17-FY20)

Particulars (US\$ mn)	FY20	FY19	FY18	FY17
Tangible Assets	1,071	1,158	1,341	1,371
Long-Term Loans and Advances	20	23	19	17
Other Non-current Assets	797	884	699	87
Cash and Bank Balances	167	29	88	56
Other Current Assets	357	236	174	235
Total Assets	2,412	2,330	2,321	1,766
Shareholders' Funds	1,098	1,086	913	442
Long Term Borrowings	1,108	902	1,053	1,052
Other Long Term Liabilities	132	126	143	59
Short Term Borrowings	28	158	157	137
Trade Payables	21	8	5	4
Other Current Liabilities	24	50	50	72
Total Equity and Liabilities	2,412	2,330	2,321	1,766



Legal Disclaimer

The information contained in this presentation is provided by Adani Transmission Limited (together with its subsidiaries, the "Company" or "ATL") to you solely for your reference and for information purposes only. This presentation is highly confidential and is being given solely for your information and your use, and may not be retained by you or copied, reproduced or redistributed to any other person in any manner nor any part thereof may be (i) used or relied upon by any other party or for any other purpose; (ii) copied, photocopied, duplicated or otherwise reproduced in any form or by any means; or (iii) re-circulated, redistributed, passed on, published in any media, website or otherwise disseminated, to any other person, in any form or manner, in part or as a whole, without the prior written consent of the Company. Any unauthorized use, disclosure or public dissemination of information contained herein is prohibited. This presentation does not purport to be a complete description of the markets' conditions or developments referred to in the material. Certain statements made in this presentation may not be based on historical information or facts and may be "forward-looking statements," including those relating to general business plans and strategy of Adani Transmission Limited ("ATL"), their future outlook and growth prospects, and future developments in their businesses and their competitive and regulatory environment, and statements which contain words or phrases such as 'will', 'expected to', etc., or similar expressions or variations of such expressions. Actual results may differ materially from these forward-looking statements due to a number of factors, including future changes or developments in their business, their competitive environment, their ability to implement their strategies and initiatives and respond to technological changes and political, economic, regulatory and social conditions in India. This presentation is for private circulation only and does not constitute a prospectus, offering circular or offering memorandum or an offer, or a solicitation of any offer, to purchase or sell, any shares and should not be considered as a recommendation that any investor should subscribe for or purchase any of ATL's shares. Neither this presentation nor any other documentation or information (or any part thereof) delivered or supplied under, or in relation, to the shares shall be deemed to constitute an offer of or an invitation by or on behalf of ATL. ATL, as such, makes no representation or warranty, express or implied, as to, and does not accept any responsibility or liability with respect to, the fairness, accuracy, completeness or correctness of any information or opinions contained herein. The information contained in this presentation, unless otherwise specified is only current as of the date of this presentation. This presentation is for general information purposes only, without regard to any specific objectives, financial situations or informational needs of any particular person. This presentation should not be used as a basis for any investment decision or be relied upon in connection with, any contract, commitment or investment decision whatsoever. This presentation does not constitute financial, legal, tax or other product advice. Potential investors must make their own assessment of the relevance, accuracy and adequacy of the information contained in this presentation and must make such independent investigation as they may consider necessary or appropriate for such purpose. The statements contained in this presentation speak only as at the date as of which they are made, and the Company expressly disclaims any obligation or undertaking to supplement, amend or disseminate any updates or revisions to any statements contained

herein to reflect any change in events, conditions or circumstances on which any such statements are based. Neither the Company nor any of its respective affiliates, its board of directors, its management, advisers or representatives, including any lead managers and their affiliates, or any other persons that may participate in any offering of securities of the Company, shall have any responsibility or liability whatsoever (in negligence or otherwise) for any loss howsoever arising from any use of this presentation or its contents or otherwise arising in connection with this presentation. ATL assumes no responsibility to publicly amend, modify or revise any forward looking statements, on the basis of any subsequent development, information or events, or otherwise. Unless otherwise stated in this document, the information contained herein is based on management information and estimates. The information contained herein is subject to change without notice and past performance is not indicative of future results. ATL may alter, modify or otherwise change in any manner the content of this presentation, without obligation to notify any person of such revision or changes. Certain statements made in this presentation may be "forward looking statements" for purposes of laws and regulations of India and other than India. These statements include descriptions regarding the intent, belief or current expectations of the Company or its directors and officers with respect to the results of operations and financial condition, general business plans and strategy, the industry in which the Company operates and the competitive and regulatory environment of the Company. These statements can be recognized by the use of words such as "expects," "plans," "will," "estimates," "projects," "targets," or other words of similar meaning. Such forward-looking statements are not guarantees of future performance and involve risks and uncertainties, and actual results may differ from those in such forward-looking statements as a result of various factors and assumptions, including future changes or developments in the Company's business, its competitive environment, information technology and political, economic, legal, regulatory and social conditions in India, which the Company believes to be reasonable in light of its operating experience in recent years. The Company does not undertake to revise any forward-looking statement that may be made from time to time by or on behalf of the Company. Please note that the past performance of the Company is not, and should not be considered as, indicative of future results. No person is authorized to give any information or to make any representation not contained in and not consistent with this presentation and, if given or made, such information or representation must not be relied upon as having been authorized by or on behalf of ATL.. This presentation does not constitute an offer or invitation to purchase or subscribe for any securities in any jurisdiction, including the United States. No part of its should form the basis of or be relied upon in connection with any investment decision or any contract or commitment to purchase or subscribe for any securities. None of our securities may be offered or sold in the United States, without registration under the U.S. Securities Act of 1933, as amended, or pursuant to an exemption from registration, therefrom. This presentation is confidential and may not be copied or disseminated, in whole or in part, and in any manner. This presentation contains translations of certain Rupees amounts into U.S. dollar amounts at specified rates solely for the convenience of the reader.

Investor Relations:

MR. VIJIL JAIN

Investor Relations

✓ Vijil. Jain@adani.com

+91 79 2555 7947

MR. MANDAR DHAVLE

Investor Relations

Mandar.Dhavle@adani.com

+91 79 2555 8494





Thank You