



Regd. Office: JSW Centre, Bandra Kurla Complex, Bandra (East)

Mumbai - 400 051. Phone : 022-42861000

Fax : 022-42863000 CIN: U45200MH2006PLC161268

Website: www.jsw.in
Email id: infra.mumbai@jsw.in

May 21, 2024

To,

| BSE Limited | National Stock Exchange of India Limited | | |
|--------------------------|--|--|--|
| Phiroze Jeejebhoy Towers | "Exchange Plaza" | | |
| Dalal Street | Bandra-Kurla Complex, Bandra (East) | | |
| Mumbai - 400 001 | Mumbai - 400051 | | |
| Scrip Code (BSE): 543994 | Symbol: JSWINFRA | | |

Sub: Disclosure of Information under Regulation 30 of the SEBI (Listing Obligations and Disclosure Requirements) Regulations, 2015 ("SEBI Listing Regulations") - Investor Presentation.

Dear Sir/Ma'am,

Pursuant to Regulation 30 of the SEBI Listing Regulations, our investor presentation is attached. Further, the investor presentation will also be available on the Company's website at https://www.jsw.in/infrastructure/jswinfrastructure-investor-presentation

This is for your information and record.

Thanking you,

Yours sincerely, For JSW Infrastructure Limited

Gazal Qureshi **Company Secretary and Compliance Officer**

India International Exchange (IFSC) Limited Unit No. 101, 1st Floor, Signature Building No. 13B, Road 1C Zone 1, Gift SEZ, Gift City Gandhinagar- 382355

Scrip code (India INX): 1100026



Forward Looking and Cautionary Statement



This presentation has been prepared by JSW Infrastructure (the "Company") based upon information available in the public domain solely for information purposes without regard to any specific objectives, financial situations or informational needs of any particular person. This presentation should not be construed as legal, tax, investment or other advice. This presentation is strictly confidential, being given solely for your information and for your use, and may not be copied, distributed or disseminated, directly or indirectly, in any manner. Furthermore, no person is authorized to give any information or make any representation which is not contained in, or is inconsistent with, this presentation. Any such extraneous or inconsistent information or representation, if given or made, should not be relied upon as having been authorized by or on behalf of the Company.

This presentation contains statements that constitute forward-looking statements that represent the intent, belief or current expectations of the Company or its directors and officers with respect to the results of operations and financial condition of the Company. These forward-looking statements can be recognized by the use of words such as "expects," "plans," "will," "estimates," "projects," or other words of similar meaning. These statements are necessarily subjective and involve known and unknown risks, uncertainties and other important factors that could cause our actual results, performance or achievements or industry results to differ materially from any future results, performance or achievement described in or implied by such statements; and are not guarantees of future performance and actual results may differ from those specified in such forward-looking statements as a result of various factors and assumptions. The risks and uncertainties relating to these statements include, but are not limited to, (i) fluctuations in earnings, (ii) the Company's ability to manage growth, (iii) competition, (iv) government policies and regulations, and (v) political, economic, legal and social conditions in India. The Company does not undertake any obligation to revise or update any forward-looking statement to reflect events or circumstances after the date such statements were made, or to reflect the occurrence of unanticipated events. Given these risks, uncertainties and other factors, viewers of this presentation are cautioned not to place undue reliance on these forward-looking statements.

The information contained in this presentation is only current as of its date and has not been independently verified. The Company may alter, modify or otherwise change in any manner the contents of this presentation, without obligation to notify any person of such revision or changes. No representation, warranty, guarantee or undertaking, express or implied, is or will be made as to, and no reliance should be placed on, the accuracy, completeness, correctness or fairness of the information, estimates, projections and opinions contained in this presentation. None of the Company or any of its affiliates, advisers or representatives accept any liability whatsoever for any loss howsoever arising from any information presented or contained in this presentation. Please note that the past performance of the Company is not, and should not be considered as, indicative of future results. Potential investors must make their own assessment of the relevance, accuracy and adequacy of the information contained in this presentation and must make such independent investigation as they may consider necessary or appropriate for such purpose. Such information and opinions are in all events not current after the date of this presentation.

The Potential investors shall be in compliance with the applicable Insider Trading Regulations, with respect to the Company in reference to the information provided under this presentation.





Agenda

JSW Infrastructure- An Overview

Indian Economy & Strong Fundamentals of Port Sector

Growth Strategy and Business Update

FY24 Operational & Financial Performance

Robust Financials and Strong Balance Sheet

Sustainability

To Conclude

Appendix



JSW Group Overview



Amongst India's leading Conglomerates with a turnover of US\$24 Bn¹



Infrastructure

- Second largest private port operator in India -170 mtpa capacity
- Strategically located Ports and Terminals on the west and east coast of India
- Equity listing in Oct 2023, current market cap of ~US\$6.8 Bn



JSW Energy

- Power producer with locked-in generation capacity of 13.3 GW Growing to 20 GW by 2030 or earlier along with 40 GWh/5GW of Energy Storage capacity
- Market Cap: ~US\$12.5 Bn



Paints

- Capacity of 160,000 klpa
- India's new age Paints company offering a path-breaking Any Colour at One Price
- State-of-the-art Facilities in Maharashtra and Karnataka



Sports

- Supporting Indian sports ecosystem
- Teams Owned: Bengaluru FC, Delhi Capitals, Haryana Steelers





- Steel
- India's leading integrated steel producer
- Crude steel capacity of 36.2² mtpa, growing to 43.5 mtpa by Sep 2027 and targeting 51.5 mtpa by FY31
- Market Cap: ~US\$26 Bn



Cement

- Capacity of 20.6 mtpa, growing to 25 mtpa
- World's #1 Eco friendly cement company
- Targeting 50 mtpa capacity by FY30



Ventures

 Early-stage institutional venture capital fund investing in technology—led startups at pre-series A and series A stages

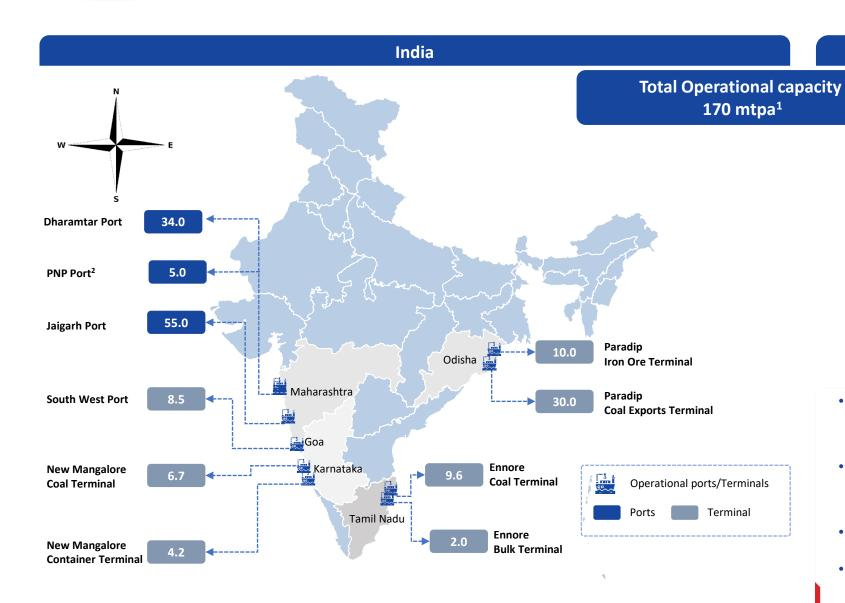


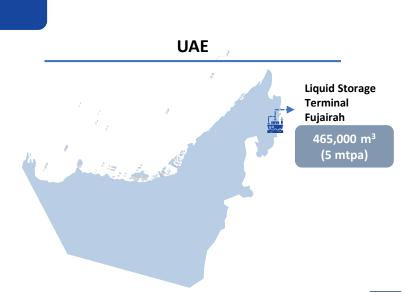
Foundation

- Social development arm of JSW Group
- Footprint across 11 states and 15 districts
- Positively impacts more than a million lives across India

JSW Infrastructure: Strategically Located Assets







International

- O&M contracts at two dry bulk terminals in Fujairah (24 mtpa) and Dibba (17 mtpa) in UAE
- Locational advantage enhances sticky cargo profile that leads to lower transportation costs
- Strategic presence on West and East coasts of India
- Diversified presence ensures good connectivity to industrial hinterlands and mineral rich belts

Well Equipped Ports and Terminals with Multi-Modal Evacuation Channels



Majority of the ports have the natural advantage of a deep draft, permitting direct berthing of larger vessels like cape size and post panamax vessels, and multi modal evacuation channels enabling us to provide customized supply chain solutions

West Coast

Jaigarh Port



- · Berth Length: 2,319 meters
- Draft: 17.5 meters
- Capacity: 55.00 mtpa

New Mangalore Container Terminal



- · Berth Length: 350 meters
- Draft: 14 meters
- Capacity: 4.20 mtpa¹

Dharamtar Port



- Berth Length: 771 meters
- Draft: 5.0 mt. at berth pocket, 3.5 mt. at Amba river channel
- Capacity: 34.00 mtpa

South West Port



- Berth Length: 450 meters
- Draft: 14 meters
- Capacity: 8.50 mtpa

New Mangalore Coal Terminal



- · Berth Length: 315 meters
- · Draft: 14 meters
- Capacity: 6.73 mtpa

PNP Port²



- Riverine Port with draft of 3.5 meters
- Capacity: 5.00 mtpa

East Coast

Paradip Iron Ore Terminal



- · Berth Length: 370 meters
- · Draft: 16 meters
- Capacity: 10.00 mtpa

Ennore Coal Terminal



- Berth Length: 348 meters
- Draft: 16 meters
- · Capacity: 9.6 mtpa

Paradip Coal Exports Terminal



- Berth Length: 686 meters
- Draft: 15 meters
- Capacity: 30.00 mtpa

Ennore Bulk Terminal



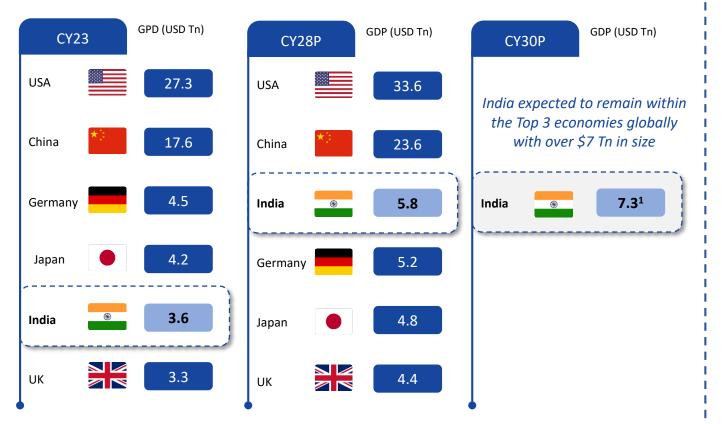
- Berth Length: 270 meters
- Draft: 14.5 meters
- Capacity: 2.00 mtpa



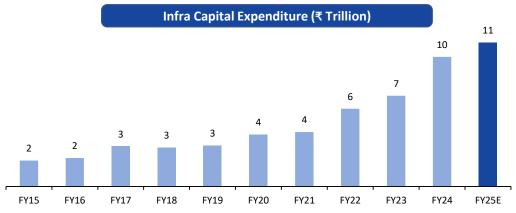
Indian Economy Poised to Grow



India on Track to be 3rd Largest Economy with a Size Of \$7 Tn+



Government's Thrust on Infra Capex



Flagship Govt. programs to drive large scale infra improvements



• National Infrastructure Pipeline

\$1.1 Trillion + investment planned from FY19-25 to develop infrastructure



Bharatmala

65,000 kms+ of highways connecting 550 districts



Sagarmala

\$100 Bn+ planned for port modernization



UDAN

100 new airports planned



PM Gatishakti

Multi-model connectivity project worth \$1.2Tn

Indian Port Sector - Strong Fundamentals





7,500+ km of coastline and 5,000 km of navigable waterways



Maritime routes contribute 95% of India's trade volume



India has 12 major and 200+ non-major ports with a capacity of ~2,600 mtpa



Aspiration to Quadruple port capacity to 10,000 mtpa by 2047



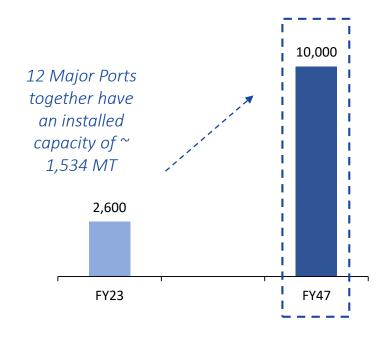
Maritime India Vision (MIV) 2030 has identified key interventions across 4 areas to Develop best-in-class Port infrastructure

- Brownfield capacity augmentation;
- Developing world-class Mega Ports;
- Development of a transshipment hub in Southern India; and infrastructure modernization



Adoption of the Landlord Model: Huge Opportunity for the Pan India Private Terminal Operators: Total Capacity 12 major ports is ~1,534 mtpa

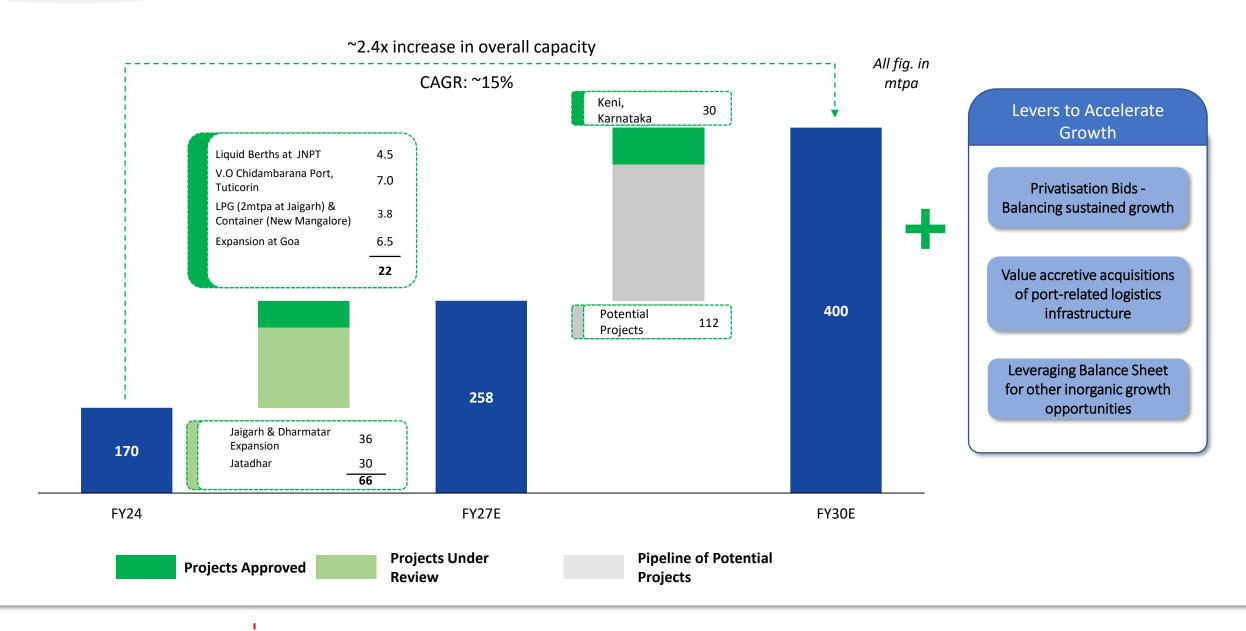
Port capacity to Quadruple to 10,000 mtpa by 2047





2030 Road Map for Growth and Value Creation





Acquisition of 465,000 Cubic Meter Liquid Storage Terminal at Fujairah, UAE



Value Accretive Acquisition

JSW Infrastructure through its wholly owned subsidiary **JSW Terminal Middle East FZE**, has executed a Share Purchase agreement with MPT Commodities Ltd (part of the Mercuria Group) to acquire the 465,000 Cubic Meter Liquid Storage Facility.

Transaction details and update

- Total Enterprise Value of \$187m
- Consummated acquisition in December 2023
- Revenue and EBITDA accretion from Q4 FY24





Foray into the lucrative liquid storage business at Fujairah Port Hub



Increase in non-bulk Portfolio



Operational & Value Accretive Assets



Increase of Third- party revenue

Greenfield Port Development at Keni, Karnataka





- Winning bidder for development of greenfield port at Keni in Karnataka
- · Concession agreement signed with Karnataka Maritime Board



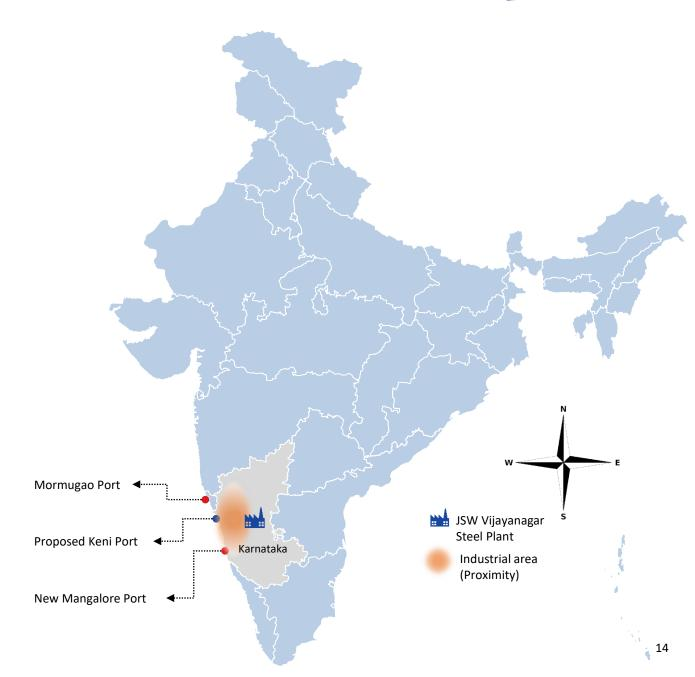
Keni Port is located strategically between two operational Major Ports viz. Mormugao Port in the north and New Mangalore Port in the south.



Envisaged as an all-weather, greenfield, multi-cargo, direct berthing, deep-water commercial port for handling all types of the cargoes on the west coast in North Karnataka region.



Capex estimated for the Project is ₹4,119 Crore with an initial capacity of 30 mtpa.



Acquisition of Majority Stake in PNP Port



Strategic Transaction

JSW Infrastructure has signed SPA, through its subsidiary, JSW Dharamatar Port, with SP Port Maintenance (a Shapoorji Pallonji Group Company) to acquire majority shareholding of PNP Maritime Services (PNP Port)

Transaction details

 The purchase consideration is ₹270 Crores towards 50% of PNP port share capital plus an additional one share



Strategic location- Opposite to company's Dharamatar Port, twenty nautical miles from Mumbai Anchorage and well-connected with Rail and Road





Operational and potential to expand
The current capacity of 5 mtpa and potential to expand to
19 mtpa



Increase of Third-party Cargo

Expected to strengthen company's position to provide Hub & Spoke model services to customers, thereby saving substantially in the logistics costs.

Winner of concession bids



Projects won through Public Private Partnership (PPP) mode

North Cargo Berth-III at V.O. Chidambaranar Port (Tuticorin)

- Permissible Draft- 14.2 meters
- Cargo Capacity -7 mtpa
- Permissible Cargo Dry Bulk: Coal, Limestone,
 Gypsum, Rock Phosphate & Copper Concentrate
- Capex ~₹ 600 crore

Key advantages

- Rich hinterland, increase in Cargo profile
- Leverage the operational capabilities of handling bulk products and increase cargo share on the East Coast

Liquid Berths (LB3 & LB4) at Jawaharlal Nehru (JN) Port

- Permissible Draft- 14.8 meters (LB3) and 11.8 meters (LB4)
- Cargo Capacity 4.5 mtpa
- All types of liquid cargo except LNG and LPG
- Capex ~ ₹100 crore

Key advantages

- Synergy with other assets in the region
- Increase in a liquid portfolio with minimal investment
- Ready-to-use assets with minimal gestation



FY 2024 - A Year of Delivering Promises





• Total Cargo Handled 106 MT (+15% YoY), EBITDA at ₹2,234 Crore (+24% YoY) and net profit of ₹1,161 Crore (+55% YoY)



• Successful equity listing in October 2023, the current market cap of ~US\$6.1bn, Dividend of ₹0.55*/share



- Acquisition of 465,000 Cubic Meter Liquid Storage Terminal at Fujairah, UAE
- Acquired majority stake in PNP port



• Concession agreement signed with Karnataka Maritime Board for development of 30 mtpa greenfield port at Keni, Karnataka



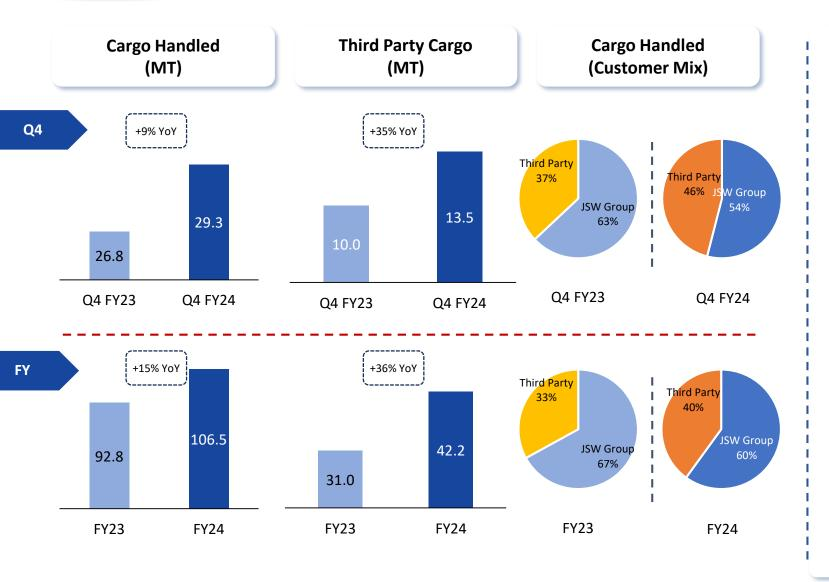
- Emerged as a winner bid for a 7 mtpa dry bulk terminal in Tuticorin through PPP mode
- Signed concession agreement with Jawaharlal Nehru Port Authority for the two liquid berths of 4.5 mtpa



Net debt/EBITDA of 0.03x: Strong balance sheets to pursue value-accretive organic and inorganic growth

Q4 & FY 2024: Operational Performance





Key Drivers – Q4 FY24

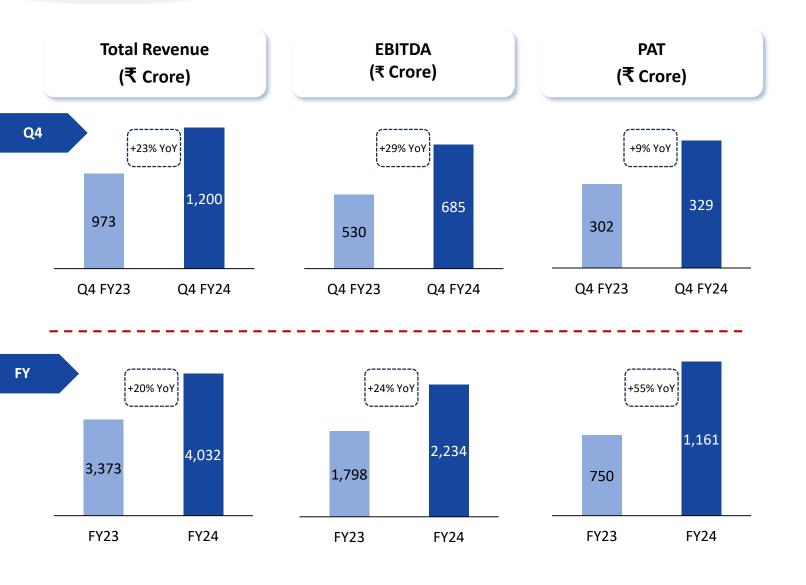
- Total Cargo Handled of 29.3 MT in Q4 FY24, growth of 9% YoY
 - Increase in capacity utilization at the Paradip Coal Terminal and Ennore Coal Terminal
 - Newly acquired assets (PNP and Liquid Terminal,UAE) also contributed to growth
- Increase in the share of the third-party cargo in the overall customer mix, the third-party cargo volume stood at 46% in Q4 vs 37% a year ago

Key Drivers – FY24

- Total Cargo Handled of 106 MT in FY24, a growth of 15%
 YoY
 - Increase in capacity utilization at the Iron ore and Coal Terminals of Paradip
- Increase in the share of the third-party cargo in the overall customer mix, the third-party cargo volume stood at 40% in FY24 vs 33% a year ago

Q4 & FY 2024: Consolidated Financial Performance





Key Drivers- Q4 FY24

- Revenue growth is primarily driven by an increase in Cargo volume
- EBITDA growth on the back of increased revenue

Key Drivers- FY24

- Revenue growth is primarily driven by an increase in Cargo volume
- EBITDA growth on the back of increased revenue and cost control

Key Performance Indicators- FY24







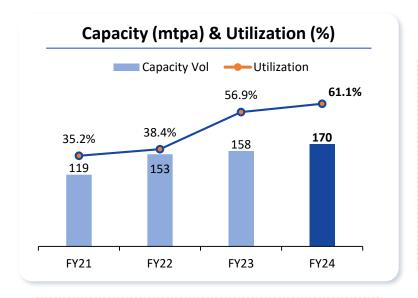


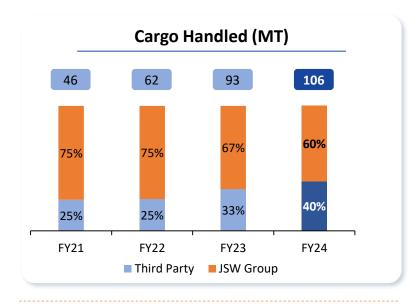


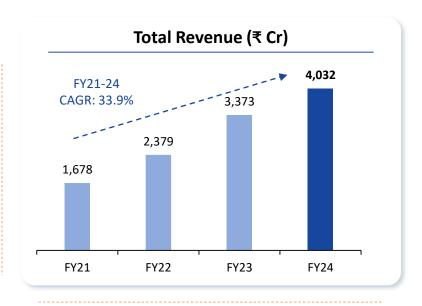


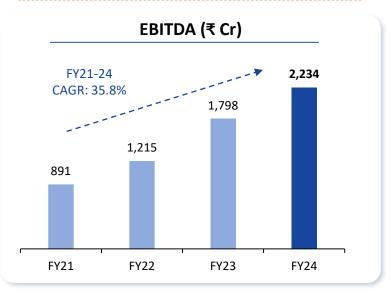
Robust Operational and Financial Metrics

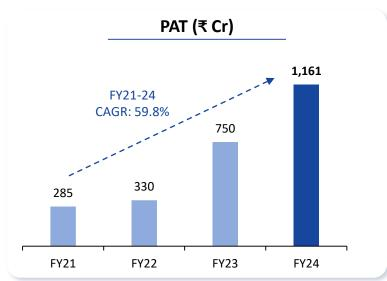


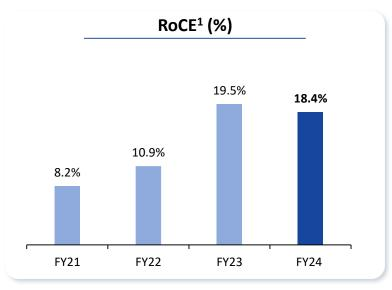








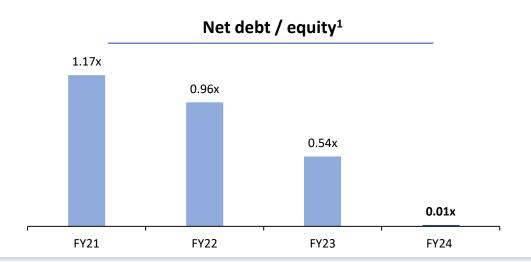


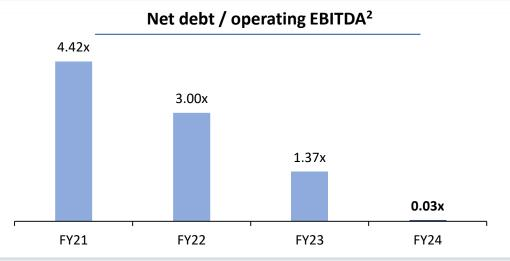


Strong Balance Sheet



Well-Positioned to Pursue Growth Opportunities





Raised capital at competitive rates



In January 2022, issued a USD 400 million 4.95% sustainability-linked senior secured notes due in 2029



International Ratings

✓ Fitch: BB+ / Positive

✓ Moody's: Ba1/Stable



Domestic Ratings

✓ CARE AA+/ Stable



Sustainability Strategy



16 Focus Areas



Climate Change:

- Aligned with India's Nationally Determined Contributions targets for reduction in Emission Intensity as per Paris Accord
- 15% reduction in CO₂e emission intensity by 2025-26 (vs. base year 2020-21)
- 35% reduction in CO₂e emission intensity by 2030-31 (vs. base year 2020-21)



Biodiversity: No Net Loss for Biodiversity



Waste Water: Strive for Zero Liquid Discharge



Water Resources: Reduction in fresh water consumption



Waste: Strive for 100% solid waste utilization



Making our World a Better Place



Social Sustainability



Local Considerations



Indigenous People



Human Rights



Labour Practices & Employment



Employee Health, Safety & Wellbeing



Air Emissions



Business Ethics



Heritage



Aligned to
National &
International
Frameworks













Governance and Oversight By Board-level Business Responsibility and Sustainability Committee

Independent Directors

Mrs. Ameeta Chatterjee



Mr. Nirmal Kumar Jain



Executive Directors

Mr. Arun Maheshwari



Mr. Lalit Singhvi



Reporting









FY 2020

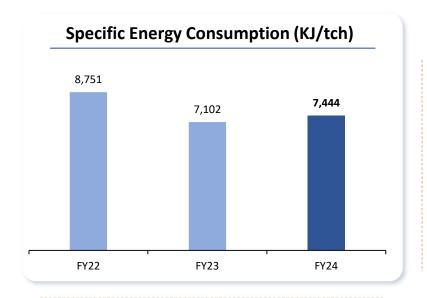
FY 2021

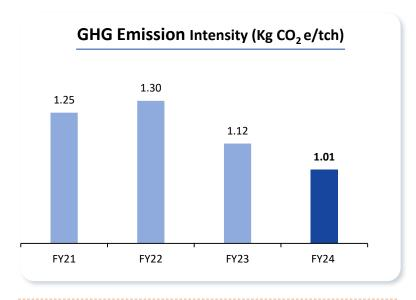
FY 2022

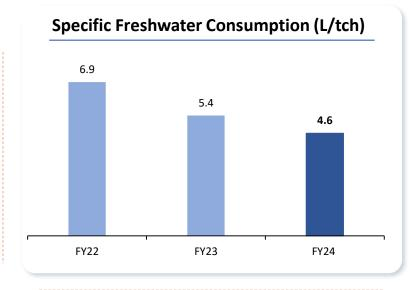
FY 2023

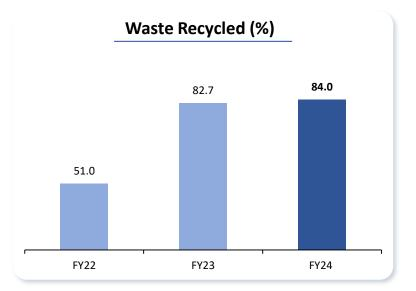
Sustainability - Key Performance Indicators

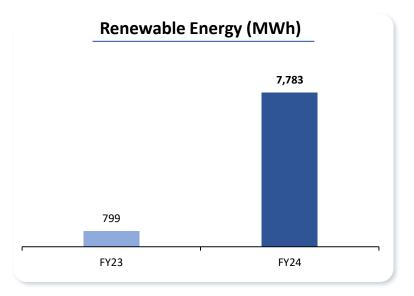












Our Commitment to Society



Key Intervention Areas

























supplies in Ennore

To Conclude





JSW Infrastructure is the second largest private port operator in India with 170 mtpa capacity



Strategically located assets with well equipped Ports and Terminals with Multi-Modal Evacuation Channels



Well placed to reap the benefits of the growing Indian economy, massive infra build, strong cargo growth potential and limited competition in the sector



Growth Strategy of low-cost brownfield expansion, developing high-margin greenfield ports with clear visibility of group Cargo and benefits of Government's Privatization drive



Track record of Robust Operational and Financial Metrics



Strong balance sheet to pursue value-accretive organic and inorganic growth



Key information- Cargo Handled



| | | Cargo Handled | |
|--|-----------------------|---------------|-------|
| Legal Entity | | (MT) | |
| | Particulars | FY23 | FY24 |
| JSW Infrastructure Limited | Standalone | 2.7 | 2.7 |
| JSW Jaigarh Port Limited | Jaigarh Port | 20.2 | 21.5 |
| JSW Dharamtar Port Private Limited | Dahramtar Port | 24.0 | 25.1 |
| South West Port Limited | Goa | 7.1 | 7.2 |
| JSW Paradip Terminal Private Limited | Paradip, Iron Ore | 9.5 | 12.4 |
| Paradip East Quay Coal Terminal Limited | Paradip, Coal Exports | 12.0 | 16.8 |
| Ennore Coal Terminal Private Limited | Ennore Coal | 8.7 | 9.3 |
| Ennore Bulk Terminal Private Limited | Ennore Bulk | 1.9 | 1.5 |
| Mangalore Coal Terminal Private Limited | Mangalore Coal | 4.5 | 4.8 |
| JSW Mangalore Container Terminal Private Limited | Mangalore Container | 2.2 | 2.6 |
| PNP Port | | | 1.3 |
| MROTC | Liquid Terminal UAE | | 1.4 |
| Total Cargo Handled | | 92.8 | 106.5 |

