

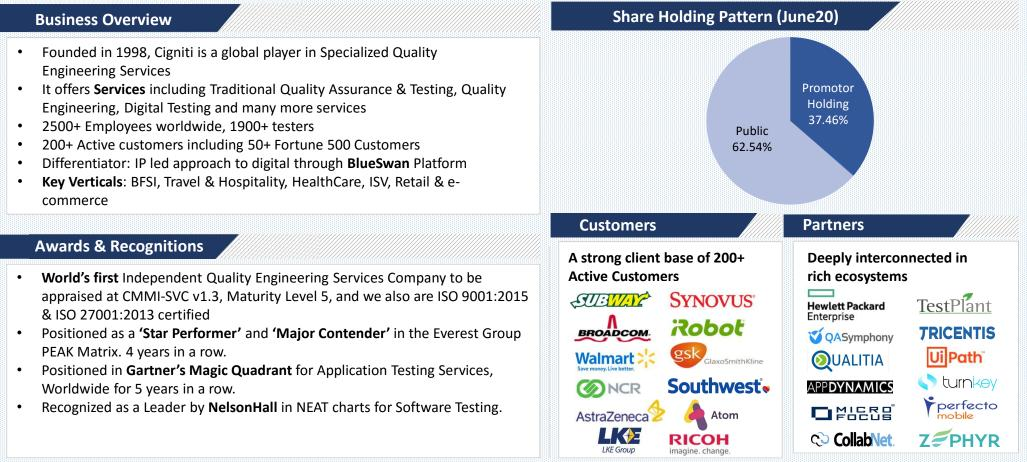
Cigniti Technologies Ltd. Investor Update

Q1-FY21



Cigniti: Business Overview & Key Metrics

Cigniti is a globally recognized player in Specialized Quality Engineering Services and an emerging leader with Digital offerings



Cigniti: A Global Leader in Specialized Quality Engineering Services



Financial C	Overview
Business Metrics Q1FY21	Business Metrics FY20
Revenues: 218.40 Cr	Revenues: 871.97 Cr
EBITDA: 36.05 Cr	EBITDA: 128.69 Cr
PAT: 29.11 Cr	PAT: 121.60 Cr.

Company Overview

Awards & Recognitions

Headquartered in Hyderabad, India, Cigniti is North America's largest Independent Quality Engineering Services company with operations in 13 countries. It offers wide variety of QA testing services including Testing Advisory & consulting leveraging IP (BlueSwan) for Digital transformation.



Q1FY21 Operational Highlights

- The Company's Consolidated Revenue from operations for the quarter under consideration stood at Rs 218.40 crore as against Rs 207.58 crore in Q1FY20.
- EBIDTA for the June quarter was at Rs 36.05 crore and EBIDTA margin stood at 16.5%.
- The company's Net Profit for Q1FY21 stood at Rs 29.11 crore as against Net Profit of Rs 29.26 crore in Q4FY20.
- Other income includes Net foreign exchange gain of Rs.
 2.26 Cr. for the quarter ended June 30, 2020



Cigniti's Core Service Offerings for Large Enterprise Clients



- Performance Engineering
- Service Virtualization
- Test Data Management
- Tools Streamlining
- End to End Automation
- DevOps Enablement
- Test Environment Management
- Resiliency and Reliability Testing

Quality Assurance and Traditional Offerings

- Security Testing
- Functional Testing
- Test Automation
- Globalization Testing
- Performance Testing
- Compatibility Testing
- Regression Testing

₿ť

Digital and Next Generation Offerings



Cign

- IoT Assurance
- Cloud Assurance
- Omni and Multi-Channel Testing
- Al testing
- Blockchain Testin
- Robotics Automation
- Mobile Testing
- Customer Experience Testing



Board Members



Led by Dedicated Promoters & Managed by Professional Leadership Team





C V Subramanyam, Chairman and Managing Director

- In 1998, Mr. Subramanyam founded Chakkilam Infotech Pvt. Ltd. as an IT services company providing IT solutions
- Successfully took the company public in 2004
- Holds a Bachelors in Commerce and Law and Post Graduate Diploma in Business Management



Srikanth Chakkilam, Chief Executive Officer, Cigniti Technologies Inc.

- Drives client acquisition strategies, provides oversight to Sales, sets business targets, and maintains the P&L and related activities
- Key decision maker in the vision and growth of Cigniti & plays a vital role in evaluating, analyzing & deciding Cigniti's pursuits related to inorganic growth
- Focused to build a highly successful, impactful and ethical business in all forms
- Has an MS from the University of Southern California

Krishnan Venkatachary, CFO

- Mr. Krishnan brings to Cigniti over 25 years of experience spanning global financial operations. Is a qualified ACA, ACS and FCMA
- Previous experience: Yashoda Hospitals, Flagstone Underwriting Support Services, VisualSoft Technologies, Baan Info Systems

Raghu Krovvidy, EVP – Delivery, Process & ESG



- Mr. Raghu manages Global Delivery on a day to day basis across all GEOs and verticals for Cigniti
- Previous experience: 20+ years. Accenture, AppLabs, IRIS Digital & NIIT

Rajesh Sarangapani, VP – Delivery, Practices



- Mr. Rajesh manages technology COE's and Innovation. Over 20 Years of experience in software testing
- Previous experience: Accenture, AppLabs, Amundi Pioneer, Virtusa & Baan



Pradeep G, CTO & President (North America West)

- Mr. Pradeep as CTO is responsible for revenue targets and business growth for Cigniti's NA West operations. He is an industry thought leader in software testing with over 15 years of experience
- Previous experience: Cognizant Technology Solutions, HTC Global services

Jagdish Kumar, SVP – ICT



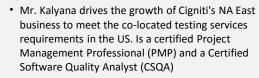
- Jagdish heads ICT function at Cigniti. Over 25 years of experience in various global roles spanning IT Strategy & others
- Previous experience: JDA, OpenText, BaaN, HCL

Subhendu Pattnaik, AVP – Marketing & IST



- Subhendu heads Global Marketing & Demand Generation. 15+ years of experience & proven track record in leading 360-degree Marketing
- Previous experience: Infosys, Tata BSS, FINO, Mindfire

Kalyana Rao Konda, President (North America East)



• Previous experience: AppLabs, Virtusa, and Baan

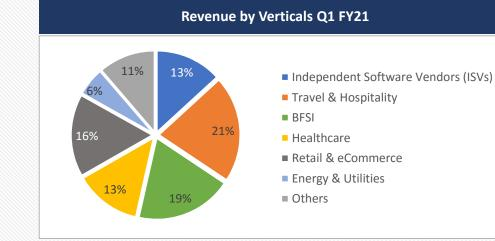
Nanda Padmaraju, SVP – ROW

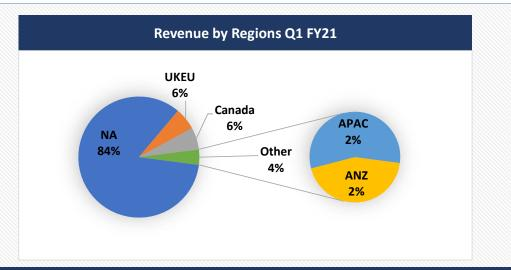


- Mr. Nanda heads sales for the UK and EU regions. Brings in more than 18 years of global IT expertise along with strong financial acumen
- Previous experience: AppLabs, Satyam Computer, IBM & Sharp Protech

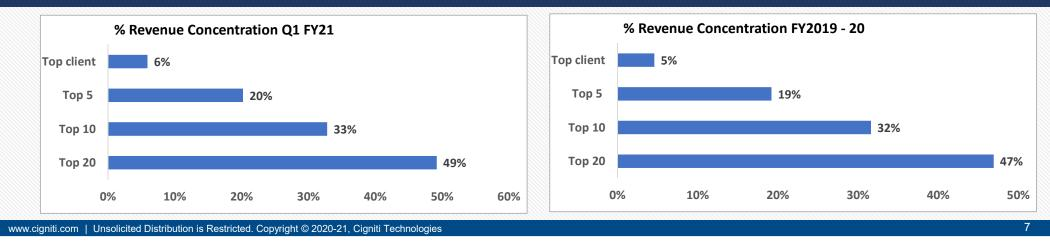


Diversified Client base Leading to Better Stability



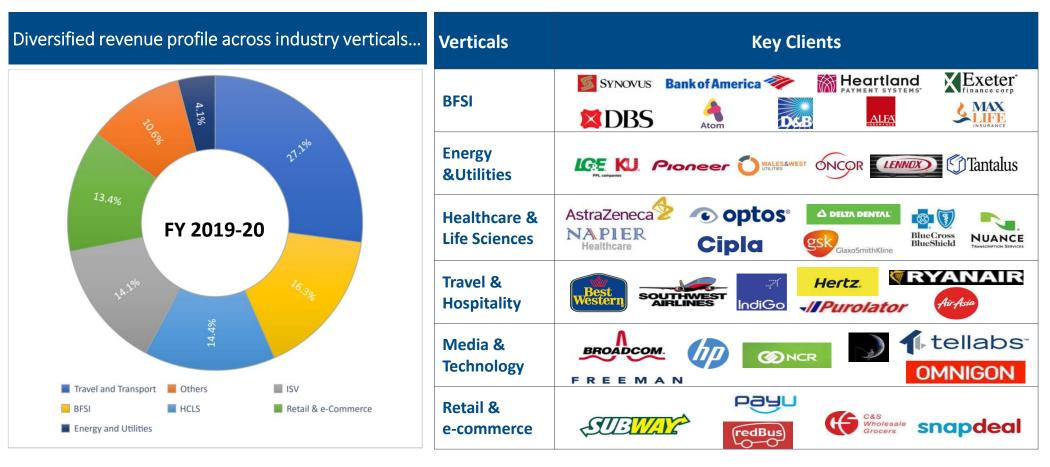


The revenue concentration in top accounts has decreased significantly from FY18 to FY20, implying higher revenue stability in future



Marquee Clients Across Industry Verticals

In high-spend Industry verticals, Cigniti has marquee clients.



Cigni



Financial Highlights Q1FY21- Consolidated

(in Millions)	Q1FY21	Q4FY20	Q1FY20	Q-o-Q	Ү-о-Ү
Income					
Revenue from operations	2,184	2,330	2,076	(6%)	5%
Revenue from operations (\$M)	29.25	32.27	29.84		
Expenses					
Employee benefit expense	1,311	1,355	1,266	(3%)	4%
Other expenses	513	660	493	(22%)	4%
EBITDA	360	315	317	14%	14%
% EBITDA	16.5%	13.5%	15.2%		
Depreciation & Amortisation	30	30	29	1%	6%
EBIT	330	285	288	16%	15%
Other Income(Expense)	23	47	40	(50%)	(28%)
Finance Income	25	20		(27%)	228%
Finance Costs	16	20	21	(19%)	(21%)
PBT	363	332	307	9%	18%
Tax*	72	39	22	81%	221%
PAT	291	293	285	(1%)	2%
EPS (Basic)	10.45	10.5	10.3		

* All the brought forward losses has been exhausted as of date; Company has made tax provision as per normal rates.



Financial Highlights FY20

(in Millions)	FY20	FY19	Y-o-Y
Income			
Revenue from operations	8,720	8,161	7%
Revenue from operations (\$M)	124	117	
Expenses			
Employee benefit expense	5,190	4,754	9%
Other expenses	2,243	2,080	8%
EBITDA	1,287	1,327	(3%)
% EBITDA	14.8%	16.2%	
Depreciation & Amortisation	115	31	265%
EBIT	1,172	1,296	(10%)
Other Income(Expense)	158	264	(40%)
Finance Income	58	8	636%
Finance Costs	80	146	(45%)
РВТ	1,308	1,422	(8%)
Тах	92	-52	NM
PAT	1,216	1,474	(17%)
EPS (Basic)	43.87	53.62	

All values are in INR Million

www.cigniti.com | Unsolicited Distribution is Restricted. Copyright © 2020-21, Cigniti Technologies

10



Cigniti's Income statement

(in Millions)	FY16	FY17	FY18	FY19	FY20
ncome					
Revenue from operations	5,948	6,193	6,933	8,161	8,720
Revenue from operations (\$M)	90	94	108	117	124
Expenses					
Employee benefit expense	3,937	4,513	4,701	4,754	5,190
Other expenses	1,032	1,900	1,715	2,080	2,243
EBITDA	979	-221	517	1,327	1,287
% EBITDA	16.5%	-3.6%	7.5%	16.2%	1,287
Depreciation & Amort	113	170	27	31	115
EBIT	867	-390	490	1,296	1,172
Other Income	33	3	7	264	158
Finance Income	-	-	2	8	58
Finance costs	60	161	170	146	80
PBT (before exceptional items)	840	-548	320	1,422	1,308
Exceptional items	-	-3,321	-	-	-
РВТ	840	-3,869	329	1,422	1,308
Tax	344	79	8	-52	92
PAT	497	-3,948	322	1,474	1,216
EPS (Basic)	19.9	-151.1	12.1	53.6	43.87

www.cigniti.com | Unsolicited Distribution is Restricted. Copyright © 2020-21, Cigniti Technologies

11



Cigniti's Balance Sheet

	2016	2017	2018	2019	2020
Property Plant & equipment	285	88	69	136	172
Right-to-use asset	-	-	-	-	299
Goodwill	549	549	549	549	549
Capital WIP	643	-	-	-	-
Other intangible assets	581	-	-	-	-
Financial assets					
Loans	38	35	34	42	51
Other non-financial assets	-	2	2	-	35
Deferred tax assets net	10	50	-	-	-
Other non current assets	1,251	15	14	-	-
Sub total	3,357	739	667	727	1,10
Current assets					
Financial assets					
Investment	-	-	-	-	489
Loans	5	170	178	10	7
Trade receivables	1,115	1,035	1,147	1,237	1,64
Cash and cash equivalent	40	158	179	615	76
Other Bank balances	2	4	4	1	795
Other current financial assets	2	1	121	313	490
Current tax assets net	19	14	3	45	26
Other current assets	1,624	159	82	127	166
Sub total	2,806	1,540	1,714	2,348	3,69
Total	6,163	2,279	2,380	3 <i>,</i> 075	4,79

All values are in INR Million

	2016	2017	2018	2019	2020
Equity & Liabilities					
Equity share capital	255	265	272	277	278
Other equity	3,126	-673	-204	1,231	2,394
Sub total	3,381	-408	69	1,507	2,672
Non-current liabilities					
Financial liabilities					
Lease Obligation	-	-	-	-	295
Borrowings	-	204	148	-	-
Long term provisions	28	52	65	75	90
Deferred tax liability	24	-	-	-	-
Sub total	52	256	213	75	385
0					
Current liabilities					
Financial liabilities					
Short term borrowings	1,184	1,188	1,110	737	838
Trade payables	992	523	542	562	601
Lease Obligation	-	-	-	-	82
Other current financial liabilities	-	62	65	22	14
Short term provisions	12	15	18	29	29
Current tax liability, net	364	291	162	11	49
Other current liabilities	178	351	201	132	129
Subtotal	2,731	2,431	2,099	1,493	1,742
Total	6,163	2,279	2,380	3,075	4,799

Disclaimer



This presentation is strictly confidential and may not be copied, published, distributed or transmitted. The information in this presentation is being provided by Cigniti Technologies Ltd. (also referred to as 'Company'). By attending a meeting where this presentation is made, or by reading this presentation material, you agree to be bound by following limitations:

The information in this presentation has been prepared for use in presentations by Company for information purposes only and does not constitute, or should be regarded as, or form part of any offer, invitation, inducement or advertisement to sell or issue, or any solicitation or any offer to purchase or subscribe for, any securities of the Company in any jurisdiction, including the United States and India, nor shall it, or the fact of its distribution form the basis of, or be relied on in connection with, any investment decision or any contract or commitment to purchase or subscribe for any securities of the Company in any jurisdiction, including the United States and India. This presentation does not constitute a recommendation by the Company or any other party to sell or buy any securities of the Company.

This presentation and its contents are not and should not be construed as a prospectus or an offer document, including as defined under the Companies Act, 2013, to the extent notified and in force) or an offer document under the Securities and Exchange Board of India (Issue of Capital and Disclosure Requirements) Regulations, 2009 as amended).

This presentation and its contents are strictly confidential to the recipient and should not be further distributed, re-transmitted, published or reproduced, in whole or in part, or disclosed by recipients directly or indirectly to any other person or press, for any purposes. In particular, this presentation is not for publication or distribution or release in any country where such distribution may lead to a breach of any law or regulatory requirement. No person is authorized to give any information or to make any representation not contained in or inconsistent with this presentation or and if given or made, such information or representation must not be relied upon as having been authorized by us. Receipt of this presentation constitutes an express agreement to be bound by such confidentiality and the other terms set out herein. Any failure to comply with this restriction may constitute a violation of applicable securities laws.

This presentation and the information contained herein does not constitute or form part of any offer for sale or subscription of or solicitation or invitation of any offer to buy or subscribe for any securities of the Company, nor should it or any part of it form the basis of, or be relied on in connection with, any contract or commitment whatsoever.

No representation or warranty, express or implied, is made as to, and no reliance should be placed on, the fairness, accuracy, completeness or correctness of the information or opinions contained in this presentation. Neither Company nor any of its affiliates, advisors or representatives shall have any responsibility or liability whatsoever (for negligence or otherwise) for any loss howsoever arising from any use of this presentation or its contents or otherwise arising in connection with this presentation. The information set out herein may be subject to updating, completion, revision, verification and amendment and such information may change materially. This presentation is based on the economic, regulatory, market and other conditions as in effect on the date hereof. It should be understood that subsequent developments may affect the information contained in this presentation, which neither Company nor its affiliates, advisors or representatives are under an obligation to update, revise or affirm.

This presentation contains forward-looking statements based on the currently held beliefs and assumptions of the management of the Company, which are expressed in good faith and, in their opinion, reasonable. Forward-looking statements involve known and unknown risks, uncertainties and other factors, which may cause the actual results, financial condition, performance, or achievements of the Company or industry results, to differ materially from the results, financial condition, performance or achievements expressed or implied by such forward-looking statements. The risks and uncertainties relating to these statements include, but are not limited to, risks and uncertainties regarding expansion plans and the benefits there from, fluctuations in our earnings, our ability to manage growth and implement strategies, competition in our business including those factors which may affect our cost advantage, wage increases in India, our ability to attract and retain highly skilled professionals, our ability to win new contracts, changes in technology, availability of financing, our ability to successfully complete and integrate our expansion plans, liabilities, political instability and general economic conditions affecting our industry. Unless otherwise indicated, the information contained herein is preliminary and indicative and is based on management information, current plans and estimates. Industry and market-related information is obtained or derived from industry publications and other sources and has not been verified by us. Given these risks, uncertainties and other factors, recipients of this document are cautioned not to place undue reliance on these forward-looking statements. The Company disclaims any obligation to update these forward-looking statements to reflect future events or developments.

This presentation is not an offer for sale of securities in the UNITED STATES or elsewhere.





India

Hyderabad

Cigniti Technologies Ltd. 6th Floor, ORION Block, "The V" (Ascendas) Plot #17 Software Units Layout Madhapur, Hyderabad-500081

US

Cigniti Technologies Inc. 433 E Las Colinas Blvd, Suite 1300, Irving, TX 75039

Australia

Cigniti Technologies (Australia) Pty Ltd Level 9, 401 Collins Street VIC 3000 Australia

Canada

Cigniti Technologies Canada Inc 2000 Argentia Road, Plaza 4, Suite 302, Mississauga, Ontario L5N 1W1.

US

630 Freedom Business Center, 3rd Floor, King of Prussia, PA 19406

UK

Cigniti Technologies (UK) Limited 30 Churchill Place, London, E14 5RE

South Africa

Cigniti Technologies Ltd. Ballyclare Place, 14 Ballyclare Drive, Bryanston 2021

UAE

Cigniti Technologies Ltd. 2W 403b PO Box – 54756 Dubai Airport Freezone Dubai, United Arab Emirates