

DWARIKESH SUGAR INDUSTRIES LIMITED

Corp. off.; 511, Maker Chambers V, 221, Nariman Point, Mumbai – 400021. Tel.: 2283 2486, 2204 2945, Fax : 2204 7288 E Mail : dsilbom@dwarikesh.com Website : www.dwarikesh.com, CIN : L15421UP1993PLC018642

REF: DSIL/2020-21/022 June 11, 2020

Corporate Relationship Department

BSE Limited

Phiroze Jeejeebhoy Towers

Dalal Street, Fort, Mumbai - 400 001

Fax: 22723 2082 /3132

National Stock Exchange of India Limited

"Exchange Plaza"

Bandra – Kurla Complex,

Bandra [E], Mumbai - 400 051

Scrip Code - 532610 Scrip Code - DWARKESH

<u>Sub: Disclosure under regulation 30 of SEBI (Listing Obligations & Disclosure Requirements)</u>
<u>Regulations, 2015 - Investor Presentation</u>

Dear Sir,

Pursuant to Regulation 30 - Schedule III - Part A - Item no.15 of SEBI (Listing Obligations & Disclosure Requirements) Regulations, 2015, we are enclosing herewith Investor Presentation for quarter and year ended March 31, 2020 for the purpose of making disclosures under Regulation 30 of SEBI (Listing Obligations & Disclosure Requirements) Regulations, 2015 to the stock exchange(s).


Kindly take the same on record.

Thanking you, Yours Sincerely

Sd/-

B J Maheshwari Managing Director & CS cum CCO

DIN: 00002075



Dwarikesh Sugar Industries Limited

Investor Update- Q4 & FY20

Safe Harbour Statement

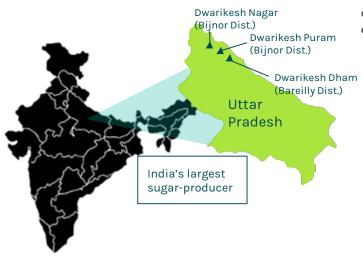
This presentation and the accompanying slides (the "Presentation"), which have been prepared by Dwarikesh Sugar Industries Ltd (the "Company"), have been prepared solely for information purposes and do not constitute any offer, recommendation or invitation to purchase or subscribe for any securities, and shall not form the basis or be relied on in connection with any contract or binding commitment whatsoever. No offering of securities of the Company will be made except by means of a statutory offering document containing detailed information about the Company.

This Presentation has been prepared by the Company based on information and data which the Company considers reliable, but the Company makes no representation or warranty, express or implied, whatsoever, and no reliance shall be placed on, the truth, accuracy, completeness, fairness and reasonableness of the contents of this Presentation. This Presentation may not be all inclusive and may not contain all of the information that you may consider material. Any liability in respect of the contents of, or any omission from, this Presentation is expressly excluded.

This presentation contains certain forward looking statements concerning the Company's future business prospects and business profitability, which are subject to a number of risks and uncertainties and the actual results could materially differ from those in such forward looking statements. The risks and uncertainties relating to these statements include, but are not limited to, risks and uncertainties regarding fluctuations in earnings, our ability to manage growth, competition (both domestic and international), economic growth in India and abroad, ability to attract and retain highly skilled professionals, time and cost overruns on contracts, our ability to manage our international operations, government policies and actions regulations, interest and other fiscal costs generally prevailing in the economy. The Company does not undertake to make any announcement in case any of these forward looking statements become materially incorrect in future or update any forward looking statements made from time to time by or on behalf of the Company.



At a Glance

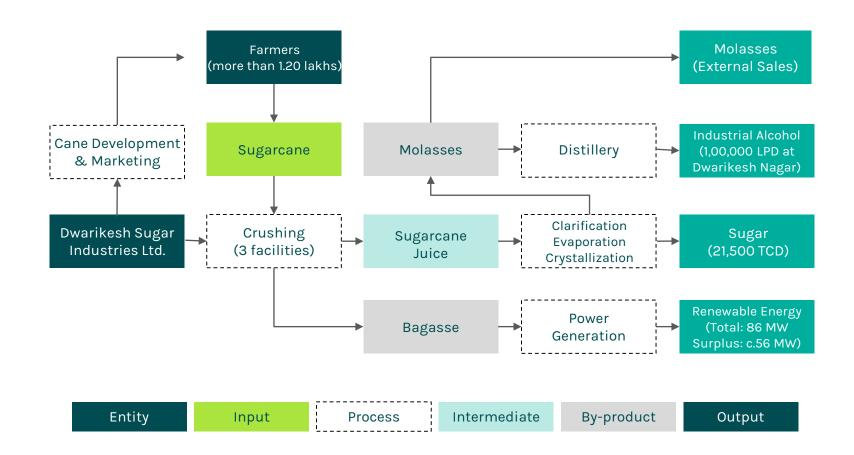


- 3 Plants located in UP-India's largest sugar producing state
- 2 Plants located in Bijnor District a District with focused concentration on cane production on highly fertile & well-irrigated land
- Plant at Bareilly the low-lying Ganges plains district with fertile alluvial soil
- Access to large, clearly defined cane-producing areas in the region
- All the three plants are well connected with major sugar consuming markets of the country, the Bareilly plant being located on the National Highway itself

Capacity (Dec 31, 2018)	Dwarikesh Nagar	Dwarikesh Puram	Dwarikesh Dham	Aggregate
Sugar (TCD)	6,500	7,500	7,500	21,500
Cogeneration (MW)	17	33	36	86 (Surplus: c. 56)
Distillery (LPD)	1,30,000	-	-	1,00,000

Note: TCD stands for tonnes of cane per day, MW stands for Megawatts, LPD stands for litres per day; SS stands for Sugar Season defined as 12 months period ending September 30 of the particular year;

Operations Overview



Key Management Personnel



Mr. G. R. Morarka

- Founder and Promoter
- Executive Chairman
- Commerce graduate & ICWA Inter
 - Received Indira Gandhi Priyadarshini Award for Management', 'Bhamasha Award', 'Indira Gandhi Sadbhayna Award' & 'Swami Krishnanad Saraswati Purashkar'



Mr. Vijay S. Banka

- Managing Director
- **Oualified Chartered** Accountant
- Associated with the company since 2007
- Over three decades of experience in Finance and Strategy



Mr. B. J. Maheshwari

- Managing Director, Company Secretary cum Chief Compliance Officer
- Associated with the company since 1994
- Over three decades of experience in Legal, Taxation, Secretarial & Administrative matters

Priyanka Morarka President - Corporate Affairs K.P. Singh Vice President - Works

R. K. Gupta Vice President - Works

Alok Lohia

Chief Financial Officer

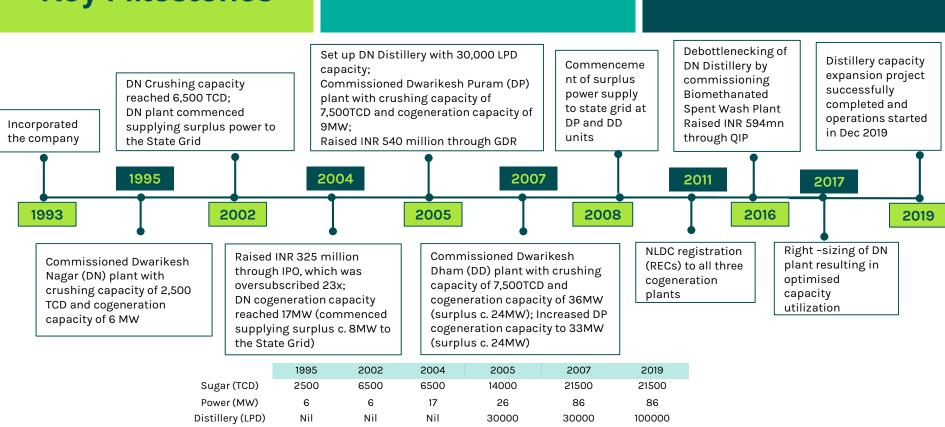
Salil S. Arya

Group Compliance Officer

Rajendra S. Thakur Chief General Manager - Works

Surendra P. Singh Chief General Manager - Cane

Key Milestones



To know more about our story, please watch our documentary at https://www.youtube.com/watch?v=_kCF2PAZHqI

Business Strategy

We are currently one of the most efficient integrated sugar companies in Uttar Pradesh. We plan to further improve on our performance matrices while continuing with our best practices

Focus on cost control through plant efficiencies & logistics management

Reduce leverage through a combination of prudent financial management and prepayment/repayment of debt

Cost Control

Cane **Development**

Deleveraging

Continue educating farmers on best farming practices, high yield / sugar content seeds, pesticides etc.

Making timely payment to farmers to incentivize increase in area under sugarcane

Through continuous improvements in operating parameters, research and development and continuous farmer engagement

Operating **Efficiently**

Strong Relationship with Farmers

Cane Development

- Dedicated cane department to supervise cane development and procurement
- 'Kisan Sewa Kendra' for promotion of high yield seed varieties (e.g.: Co 0238) and more efficient pesticides
- Monitoring harvesting program to obtain desired quality and quantity of cane
- Soil testing laboratory to study the most efficient usage of land
- Demonstration plots, in arrangement with farmers having roadside fields, to attract other farmers to adopt the best agricultural practices
- Autumn planting, to compensate for the loss of ratoon, giving higher yield and better recovery
- Fertilizer and other input subsidies to farmers

Increased Farmer Bonding

- Associated with more than 1.20 lakh farmer families
- Purchased sugarcane of INR 10,529.10 million in FY20 from farmers in our reserved area providing impetus to rural economy
- Dedicated web portal for farmers giving them access to their calendar, payment status, survey details and loan position
- Regular farmer interaction through 'Kisan Goshthi' and 'Nukkad Natak'

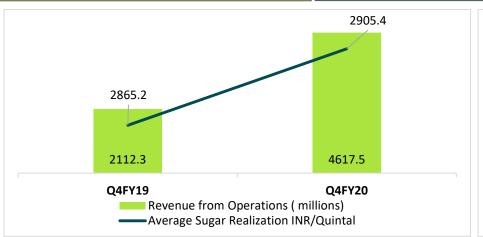


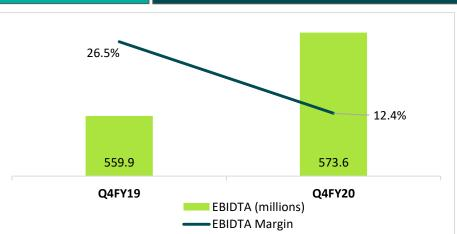
Performance Highlights

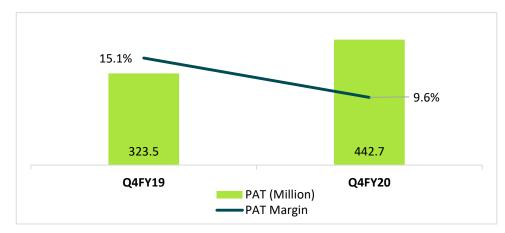
In INR million	Q4FY20	Q4FY19	FY20	FY19
Total Income	4632.1	2140.9	13415.3	11202.2
EBIDTA	573.6	559.9	1414.7	1651.5
PAT	442.7	323.5	734.5	951.1

In INR	Q4FY20	Q4FY19	FY20	FY19
EPS	2.35	1.72	3.90	5.05

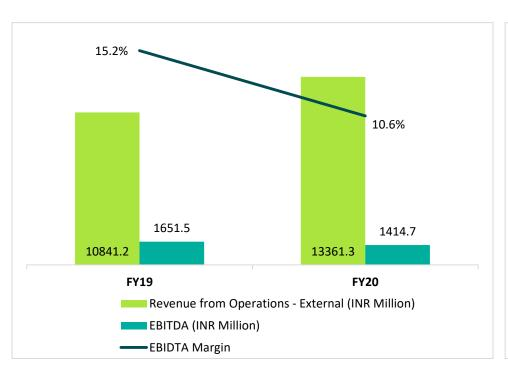
Quarterly Trends

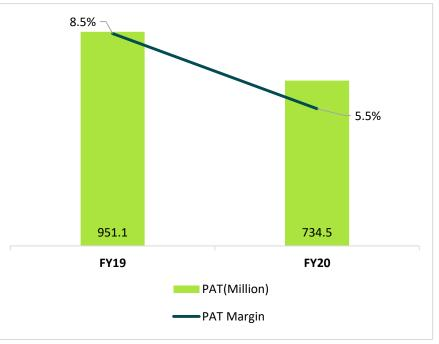






FY20 Trends



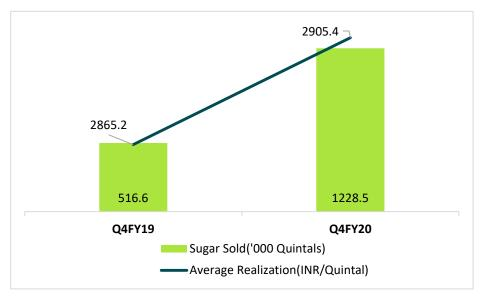


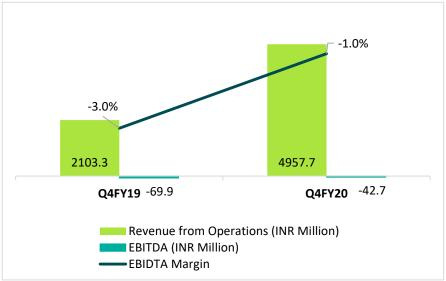
Summary Financials

	FY 2020	FY 2019
INCOME		
Revenue from operations (including excise Duty)	13361.3	10841.2
Other income	54.0	361.0
Total Revenue	13415.3	11202.2
<u>EXPENDITURE</u>		
Cost of material consumed	11157.3	10905.1
Changes in inventories of finished goods, work in-progress and stock-in-trade	-864.6	-2915.4
Employees benefit expense	787.8	708.4
Finance Cost	330.3	212.6
Depreciation and amortization expense	368.7	329.5
Other expense	920.1	852.6
Total expenses	12699.6	10092.8
Profit / (loss) before taxes	715.7	1109.4
Tax expense	-18.8	158.4
Profit for the period	734.5	951.0
Other Comprehensive Income/(loss) net of taxes	-79.4	26.8
Total Comprehensive Income	655.1	977.8

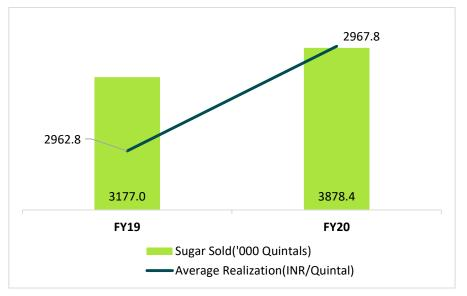


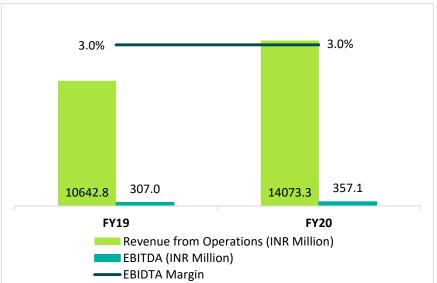
Sugar - Quarter Performance



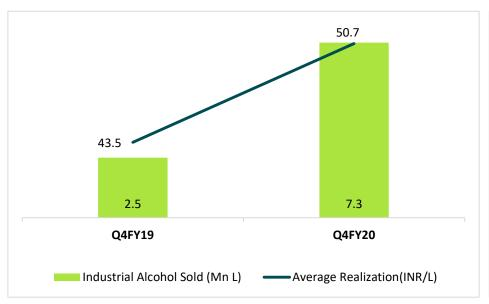


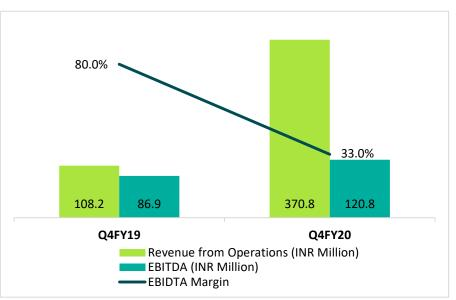
Sugar – FY Performance





Distillery - Quarter Performance

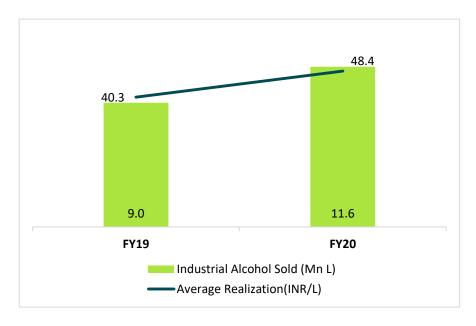


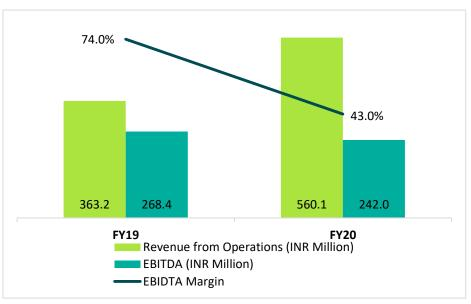


Salient Features:

•Products include rectified spirit and ethanol

Distillery – FY20 Performance

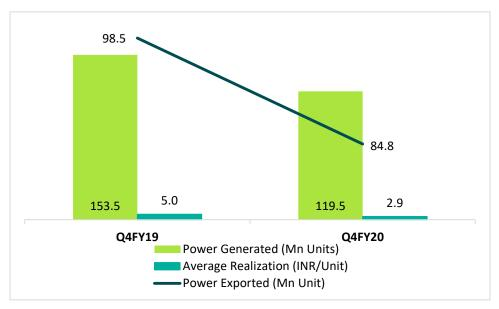


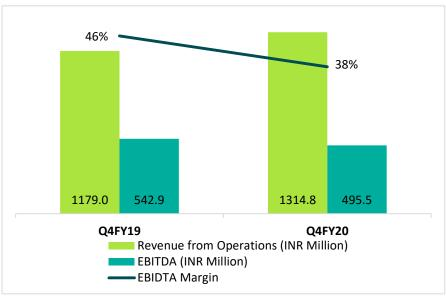


Salient Features:

•Products include rectified spirit and ethanol

Cogeneration – Quarterly Performance

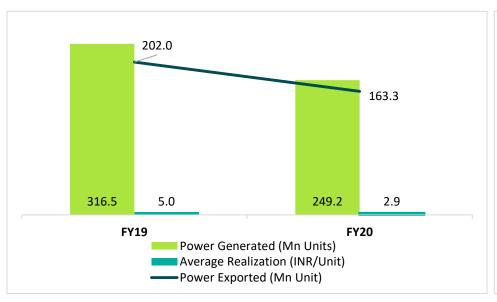


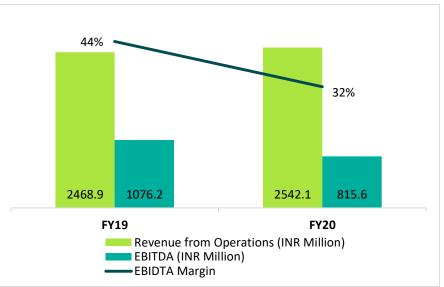


Salient Features:

- •Generation Capacity: 86 MW; Exportable capacity: approx. 56 MW
- •Cogeneration capacity utilization is low during off-season as the Company has a policy of not having large bagasse inventory

Cogeneration – FY20 Performance







Dwarikesh Nagar Facility (Bijnor District)

Sugar Plant Overview



Bagasse Silos & Feeders of Boiler



Distillation House & Multi-Effect Evaporator



Continuous Pan




Dwarikesh Puram Facility (Bijnor District)

Juice Evaporator



Cogeneration Control Panel



Centrifugal Station



Switch Yard



Dwarikesh Dham Facility (Bareilly District)

Facility Overview



Pan Station



24 MW TG Set




Clarification Section



Dwarikesh Nagar Facility (Bijnor District)

100KLPD New Distillery Installed



Thank you

Vijay S. Banka

Managing Director Dwarikesh Sugar Industries Limited

Email: vsbanka@dwarikesh.com

Kailash G. Yevale

Adfactors PR Private Limited Tel: 022 67574347

Email: kailash.yevale@adfactorspr.com