



#### 14th February, 2019

The National Stock Exchange of India Limited Exchange Plaza, 5th Floor Plot No. C/1, G Block Bandra Kurla Complex Bandra (E)

Mumbai- 400 051

**NSE Symbol: HAVELLS** 

BSE Limited
Phiroze Jeejeebhoy Towers
Dalal Street
Mumbai- 400 001

**Scrip Code: 517354** 

#### Sub: Intimation of Schedule of Analyst Meet

Dear Sir,

In terms of Regulation 30 and other applicable provisions of the SEBI (Listing Obligations and Disclosure Requirements) Regulations, 2015 read with corresponding circulars and notifications issued thereunder, it is hereby informed that the management of the Company, Havells India Limited, shall be participating in the Investor Conference, scheduled as follows:-

Name of the Organizer: Kotak Securities Limited

Place: Mumbai

Date: 18th February, 2019

Also enclosed is a copy of the Investor Presentation which would be used in the above conference.

This is for your information and records.

Thanking you.

Yours faithfully,

for Havells India Limited

(Sanjay Kumar Gupta) Company Secretary

Encl: as above







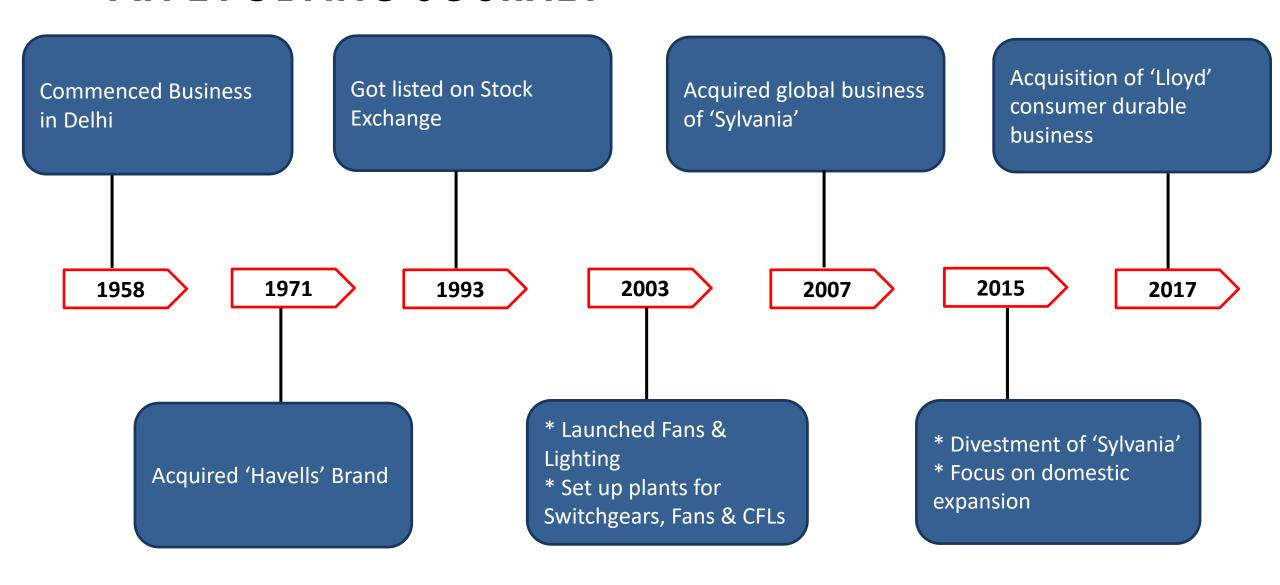




# **HAVELLS INDIA LIMITED**

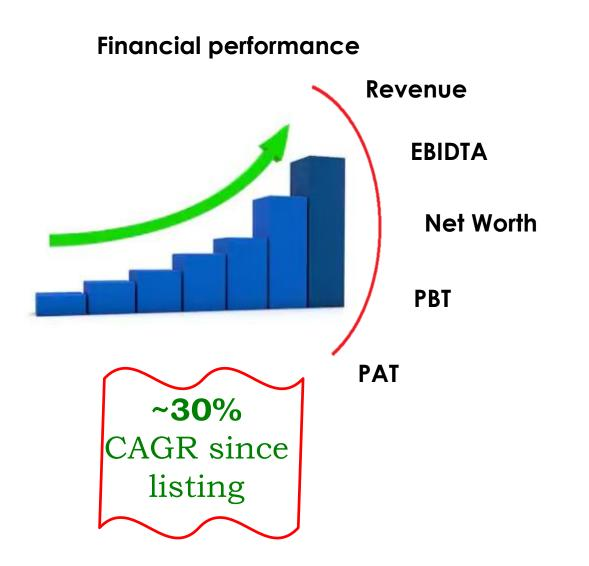
February 2019

# AN EVOLVING JOURNEY





# **CONSISTENT DELIVERY**



#### Market capitalization



~38% CAGR since listing



# **KEY MILESTONES**

- > Leverage channel by expanding product portfolio
  - ✓ Industrial to a consumer company
- Manufacturing
  - ✓ Large scale manufacturing with high standards of quality assurance
  - ✓ ~90% in-house
- National Advertising and uniform discounting
  - ✓ Disproportionate ad spend on 'non-consumer' products
- Mass to 'mass premium'
  - ✓ Steady premiumisation
- Acquisition of Sylvania and pragmatic exit
  - ✓ Changing industry dynamics and capital allocation
- Lloyd Acquisition
  - ✓ Entry into high potential Large Consumer Durables
  - ✓ Aligned with 'Deeper into Homes'





















# MOVING AHEAD



- 20 Product verticals
- Serving ~70%
   electric sockets

# **DEEPER INTO HOMES**



# **EXPANDING CONSUMER FUNNEL**

#### **Electricals**

Size: ~ Rs. 45,000 crores CAGR (2018-23): ~12%

#### **Home Appliances**


Size: ~ Rs. 70,000 crores CAGR (2018-23): ~15%

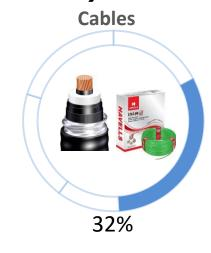


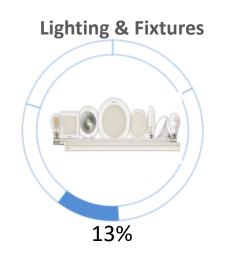


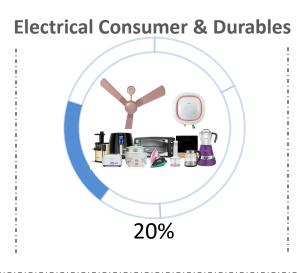
# **SEGMENTS**

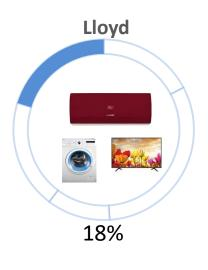
#### Revenue Mix (9M FY19)





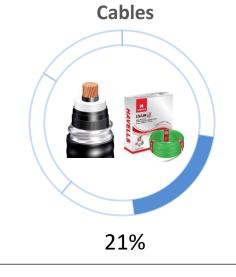


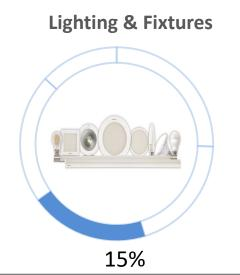


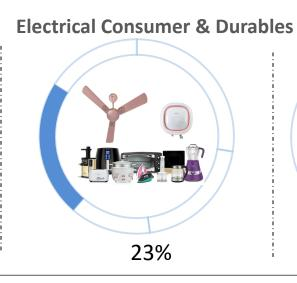


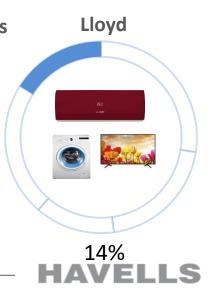
#### Contribution Margin Mix (9M FY19)











## **FAVOURABLE MACRO LEVERS**



#### **Urbanization**

To be 40% by 2030 from 34% currently

Investment on infrastructure and housing will be key focus area



#### **Electrification**

High degree of focus on electrification, electrification now reaching semi urban and rural



#### Aspirational shift for brands

Consumer preference accelerating for branded products

Regulatory measures viz GST narrowing gap with unorganised sector



#### **Young Demography**

Growing middle class across urban, semi urban.

Nuclearization of families, better standard of living and global exposure



# HAVELLS ELECTRICAL

# MARKET SHARE: TOP 3 ACROSS CATEGORIES

		Product	Indicative Market Size (Rs. in crores)	Indicative Market Share	Indicative Rank	Organized Penetration Level	Peers
	chgears	MCB Switches*	2,200	27-28%	#1	High	Legrand, Schneider
	Swit	Switches*	2,200	14-15%	#3	Medium	Panasonic (Anchor), Legrand
	Cable	Domestic	8,000	16%	#3	Low	Finolex, Polycab
	مم	Industrial	12,000	10%	#3	Medium	Polycab, KEI
	Lighting	Lighting & Fixtures	6,500	10-14%	# 2-4	Medium	Philips, Crompton, Bajaj, Wipro
		Fans	6,900	16%	#3	High	Crompton, Orient, Usha
	ECD	Water Heaters	1,400	15%	# 2	Low	Racold, AO Smith
		Other Appliances	5,200	2-3%	-	Low	Bajaj, Philips
	* Premiu	m modular plate switches					HAVELLS



#### **CONSISTENT NEW PRODUCT INTRODUCTIONS**

2012: Water Heaters







2016: Air Coolers























### CHANNEL EXPANSION- DEEPER PENETRATION

**Proximity to Consumer – Transition towards Rural & Semi-Urban Cities** 

**TOWN PENETRATION – 25K ABOVE POPULATION** 

**RETAILER - COUNT** 





Direct Dealers

~130,000 Retailers

~250,000 Electricians

- > Havells' major penetration is in Metro, Tier I & II Towns
- Rural sector and Tier III & below towns key penetration opportunity











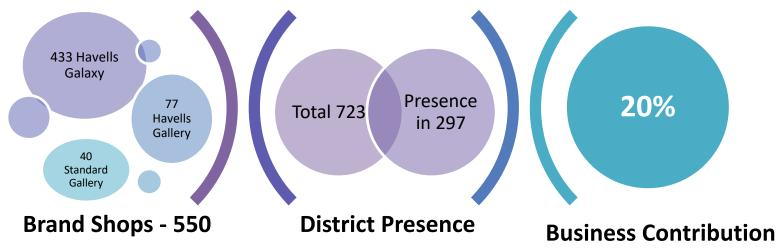


#### **CHANNEL EXPANSION**

- ➤ Grow inclusively:
  - ✓ MBOs
  - ✓ Brand stores
  - ✓ Organized retail chains
  - ✓ Canteen Stores
  - ✓ Projects & Enterprise Business
  - ✓ E-commerce



#### Largest Brand Shop channel in electrical industry







(Ex Cable)

### RESEARCH AND DEVELOPMENT

**IOT Smart Homes** 

**Trend Setter** 



Develop solutions



(2015 onwards)



First Mover

Self development from ground zero (2000-2015)

**Fast Follower** 

JVs and alliances (Upto 1990s)

- > Fast catcher to thought leadership
- > R&D spend to increase from 1% to 3% of net revenue
- > Intelligent hardware, embedded software
- > Products to solution

**Maturity** 

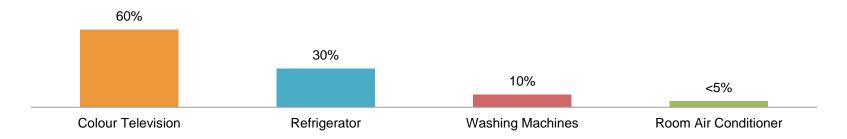


**Time** 




### HIGH GROWTH POTENTIAL INDUSTRY

#### Low Penetration



#### Each Product Group Expected To Grow At Double Digit

**Washing Machines** Refrigerator **Room Air Conditioner Colour Television** 13,200 \_\_ 33,700 23,800 15.0% 60,000 7,000 17,700 12.9% 9.9% 30,000 → 10,500 3,937 6,549 9,649 2011 2016 2021E 2011 2016 2021E 2011 2016 2021E 2016 2021E



INR Cr











CAGR



# MASS PREMIUM POSITIONING

#### Air Conditioner Market in India **LED TV Market in India Key Players Other Players** Other Players **Key Players** # GENERAL SONY SAMSUNG Johnson // **Controls** MITSUBISHI ELECTRIC **Premium Premium** HITACHI It's Hard To Stop A Trane. SAMSUNG Whirlpool **Panasonic** Carrier **TOSHIBA** SHARP VOLTAS Haier **Mass-Premium Mass-Premium** SHARP nspired livina **Panasonic** VIDEOCON Haier INTEX SANSUI **MITASHI** VIDEOCON Cronax **Economy** ONIDA INTEC **Economy** <u>a</u> Kelvinator © Electrolux INTEX VESTAR

**HAVELLS** 

### LLOYD WELL PLACED IN CONSUMER DURABLES MARKET



FY18 Gross sales of c.INR 2,000 Cr



Gained 3% share in LED TV segment of India in

~ 5 years



600+

Service centers pan India



Gained 13% share in AC segment of India in

~ 7 years



Innovative and aggressive in brand building initiatives, created a strong connect



6 decades

of brand vintage in AC segment



Among top three AC players in the country



10,000+ Display points pan India



Presence across 450+ cities













### **LLOYD-AN EVOLVING JOURNEY**

- > An exciting 18 months journey
- Favourable demand demographics to drive long term industry growth
- Investing behind brand, manufacturing, people and distribution to extend Lloyd positioning
- Leveraging Havells connect and trust
- Industry headwinds and disruptions in last year. Doesn't







**Lloyd AC Plant** 





diminish medium term outlook



# **FINANCIALS**











# STANDALONE FINANCIALS

Financial highlights			in millions of Rupee
	FY17	FY18	9M FY19
Net Revenue	61,353	81,385	73,057
Growth %	14%	33%**	30%**
EBIDTA %	13.4%	12.9%	11.9%
PBT % before exceptions	13.5%	12.3%	11.6%
PAT% before exceptions*	9.7%	8.6%	8.0%
CAPEX (incl. intangibles)	2,386	15,962	2,849
ROCE %	27%	30%	32%
Net Worth	32,736	37,392	40,384
Net Working Capital	5,274	3,131	9,079
Cash & Bank	19,375	15,262	10,835

<sup>\*</sup>PAT for FY18 and FY17 was 8.8% and 8.8% including exceptional items



<sup>\*\*</sup> Ex-Lloyd excise adjusted growth in FY18 and 9M FY19 was 13% and 27% respectively

### **GROWTH WITH RESPONSIBILTY**

#### **Havells Mid-Day Meals Program**



Serving 60,000+ students daily

#### Sanitation



Built over 3,500 biotoilets in 500+ schools

#### **DOW JONES SUSTAINABILITY INDEX-2018**

Overall Ranking				
Rank	Company			
1	Signify NV			
2	Schneider Electric SE			
3	Legrand SA			
4	Prysmian SpA			
5	OSRAM Licht AG			
6	Fuji Electric Co Ltd.			
7	Havells India Limited			

Ranked 7th globally in the **Electrical Components & Equipment Industry** 

#### **SUSTAINABILITY**



are zero water discharge



9 of 12 manufacturing plants Generated 6% of clean energy from roof top plants



**Energy intensity** reduced by 40% from FY16 to **FY18** 



99% of waste recycled / reused



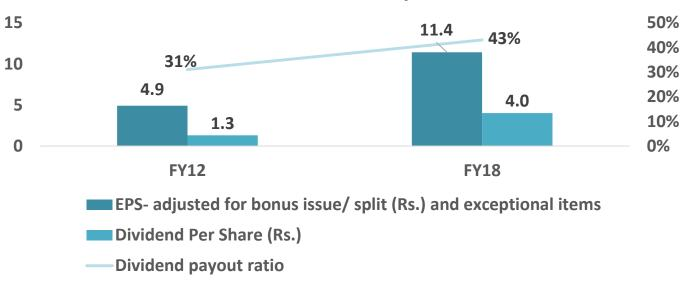
**GHG** emissions reduced by 38% from **FY16 to FY18** 



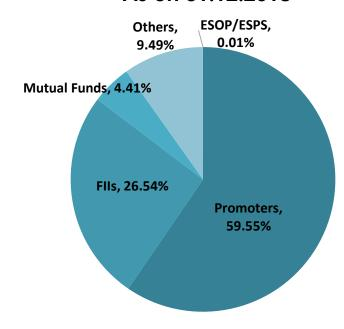
# BENCHMARKING WITH THE BEST CORPORATE, FINANCIAL AND Shareholding

- Promoters- single business focus
- Transparent and detailed communication to shareholders
- Committed to high standards of corporate and shareholder governance

#### **EPS, DPS & Dividend Payout Ratio**



#### Shareholding Pattern As on 31.12.2018



- Corporate Governance
   CGR 2+ rating by CARE
- Maintaining dividend pay-out of ~44%, stated policy of 30% to 50%



#### **SUMMARY**

- India represents large untapped opportunity with lower penetration, higher unorganized sector & growing electrification
- Havells preparing for future with constant products expansion, deepening market reach
   & brand reinforcement
- > Organic leverage with opportunistic acquisition to drive growth
- Strengthening management bandwidth to lead ambitious growth plan
- > Native business acumen, market connect and ethics remain core values















INDIA: ELECTRIFIED BY HAVELLS