THERMAX LIMITED THERMAX HOUSE, 14 MUMBAI - PUNE ROAD, WAKDEWADI, PUNE 411 003, INDIA
TEL.: +91 20 25542122, 25542263
FAX: +91 20 25541226 Website : www.thermaxglobal.com
IT PAN - AAACT 3910D Customer Care : 18002090115 (India Toll Free)



February 4, 2022

To **The Secretary BSE Limited PJ Towers, Dalal Street Mumbai: 400 001**

National Stock Exchange of India Limited Exchange Plaza, C-1, Block G, Bandra Kurla Complex, Bandra (E) Mumbai – 400 051

Company Scrip Code: 500411

Company Scrip Code: THERMAX EQ

Sub: <u>Regulation 30 of SEBI (Listing Obligations & Disclosure Requirements)</u> <u>Regulations, 2015- Investor Presentation</u>

Dear Sir,

In terms of the SEBI (Listing Obligations and Disclosure Requirements) Regulations, 2015 and other applicable provisions if any, please find enclosed the Investor Presentation for the quarter ended December 31, 2021.

You are requested to take note of the same.

Thanking you,

Yours faithfully, For **THERMAX LIMITED**

Janhavi Khele Company Secretary Membership No: A20601

Encl: As above

Thermax Limited – Investor Presentation Q3 FY21-22

Energy | Environment | Chemical | Services

Our Vision

To be a globally respected highperformance organisation offering sustainable solutions in energy and the environment



THERMAX

This presentation includes forward-looking information and statements including statements concerning the outlook for our businesses. These statements are based on current expectations, estimates and projections about the factors that may affect our future performance, including global economic conditions, and the economic conditions of the regions and industries that are major markets for Thermax. These expectations, estimates and projections are generally identifiable by statements containing words such as "expects", "believes", "estimates", "targets", "plans", "outlook" or similar expressions.

There are numerous risks and uncertainties, many of which are beyond our control, that could cause our actual results to differ materially from the forward-looking information and statements made in this presentation and which could affect our ability to achieve any or all of our stated targets. The important factors that could cause such differences include, among others:

- business risks associated with the volatile global economic environment and political conditions
- costs associated with compliance activities
- market acceptance of new products and services
- changes in governmental regulations and currency exchange rates, and
- such other factors as may be discussed from time to time in Thermax Ltd.'s filings with the Securities and Exchange Board of India (SEBI), including its Annual Report

Disclaimer




Business Highlights - Energy



Cooling the Pharmaceutical Process in Ireland

Meeting Process Heating Needs of a Food Major



Commissioned a chiller at a pharma major in Ireland for process cooling application.



Thermic fluid heater installed at a food major in central India for packaged food processing.

Supplying Power and

Steam to a Sugar Plant

TBWES has commissioned 200 TPH bi-drum travelling grate boiler firing green fuel for sugar plant in Thailand meeting steam and power needs through co-generation power plant.

Fueling Steam for Petrochemical Major



TBWES concluded an EPC order for two lignin fired boiler packages generating 47 TPH steam for refinery processes with one of the leading refineries in India.

Business Highlights - Environment



Helping a Pharma and Food Major to Manage Particulate Emissions

Commissioned common wall electrostatic precipitator (ESP) for a reputed Food and Pharma company.

Preparing Fuel for a Steel Major



Commissioned coal preparation plant (CPP) of capacity 80 TPH for a steel major in India.





Thermax has set up an ETP recycling plant and a WTP for a major pharma company in Pune, India.

Treating Water for an Oil & Gas Major



Commissioned a raw water treatment plant for an oil & gas major in India.

Energy | Environment | Chemical | Services

www.thermaxglobal.com

Business Highlights - Environment



Removing SO_x Emissions from the Exhaust of a Power Plant



Bagged Rs. 830 crore order to set up flue gas desulphurisation systems from an Indian power private sector company.

Installing Bag Filters for a Cement Company



Thermax upgraded existing bag filter to RABH with 6 units of modules, addition to existing 10 units for a cement major in India.

Recovering Heat for a Metal Company



Waste heat recovery boiler (WHRB) ESP for a leading mining and metals company.

Cleaning the Exhaust for a Pharma Company



14 TPH boiler scrubber for pharma company.

www.thermaxglobal.com


Business Highlights - Chemical



Digitalising Chemical Solutions by use of IoT



Decolorising Sugar



Substantial orders for ion exchange resins for applications such as sugar decolourisation, heavy metal removal and MEG processing.


Note: MEG - mono ethylene glycol

Growth in Construction Chemicals



83% Y-O-Y growth seen in construction chemicals business.

Helping Steel Major to **Reduce Freshwater** Consumption



Repeat order for water treatment chemicals from a steel major.

Digital Solutions

Thermax Edge™

THERMAX

Thermax Edge[™], our customer portal is a customised platform, bringing the breadth of Thermax's services at your fingertips! Focusing on Transparency, Convenience and Guidance, it provides a one-stop solution for all your business needs.





Glimpse of a Thermax Edge™ Portal

Thermax Edge™ Launch video

Features of Thermax Edge™

- Asset and Spare History
- Spare and Service Recommendations
- Order Spares and Services
- Connect with Asset Specific Service Engineer
- Enquiry, Order, Complaint Tracking
- Access Case Studies and Knowledge Articles



- A customer can request a spare or service at the click of a button.
- Reach out to our dedicated representative for your request and get your job done in minimal turnaround time.
- Track your orders and enquiries in real time.

HERMAN EDGE

Guidance

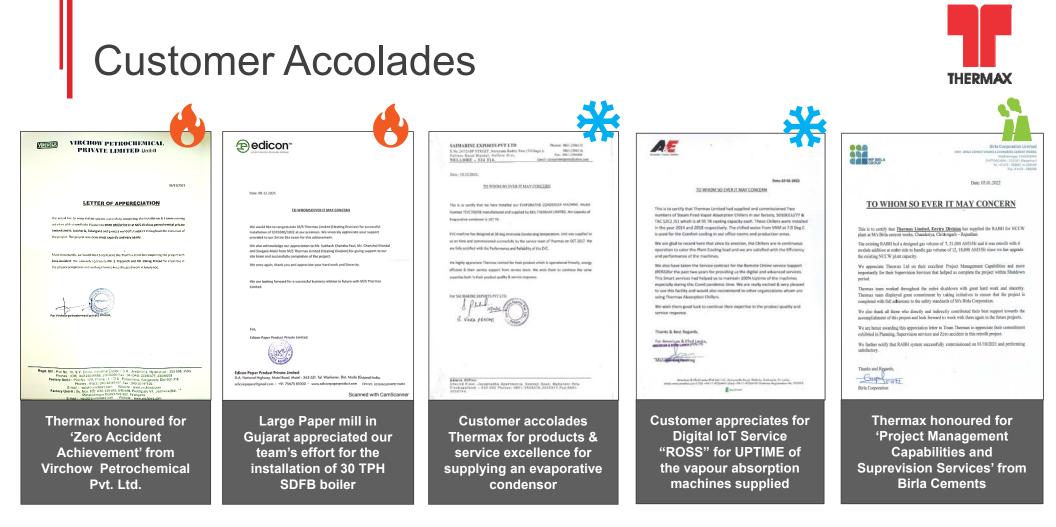
- The customer portal helps you stay informed about your areas of interest and make good business decisions.
- Thermax Edge provides you with smart recommendations on the life of your spares and expert guidance on preventive maintenance during a shutdown.

www.thermaxglobal.com

Transparency

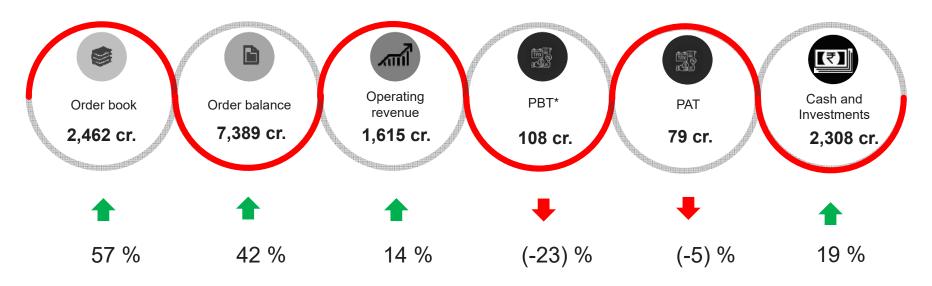
- Thermax's customer portal allows you to see all the installed assets in one place.
- Helps customers track asset history and life of spares.
- Control and monitor your operations with ease.

Energy | Environment | Chemical | Services



Thermax Q3 FY2021-22 Results

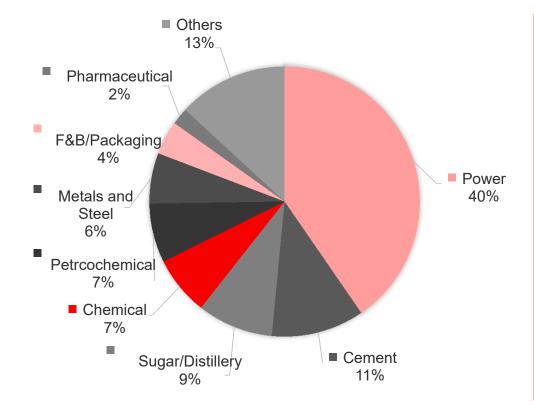




Current quarters margin were impacted by higher commodity and freight cost



Q3 - Order Book Status





- Record order booking of Rs. 2,462 crore on the backdrop of project finalisations
- Bagged Rs. 830 crore order to set up flue gas desulphurisation systems for their three units of 660 MW capacity from an Indian power private sector company
- Received orders from Cement and Sugar industries to meet their needs for sustainable energy



Consolidated Performance Summary by Segment

_	Order	Booking	Order Balance				
Segment	Q3, 2022	YOY% Change	YTD Dec 2021	YOY% Change			
Energy	1,163	(10) % 🔻	4,921	37 % 🔺			
Environment	1,135	558 % 🔺	2,344	53 % 🔺			
Chemical	163	60 % 🔺	123	55 % 🔺			
Total	2,462	57 % 🔺	7,389	42 % 🔺			

Note: Values are in Rs. crore



Consolidated Performance Indicators

Q2, 2022	Performance Indicator	Q3, 2022	Q3, 2021	
1,856	Order Booking	2,462	1,565	
6,516	Order Balance	7,389	5,208	
1,469	Revenue	1,615	1,411	
114	Profit Before Tax and Exceptional (PBT)	108	141	
7.8%	PBT before Exceptional %	6.7%	10.0%	
-	Exceptional Item	-	- 27.88	
114	114 Profit Before Tax (PBT)		113	
7.8% PBT %		6.7%	8.0%	
88	Profit After Tax (PAT)	79	83	
6%	PAT %	4.9%	5.9%	

Note: Values are in Rs. crore and ratios are in %

Business Performance Summary



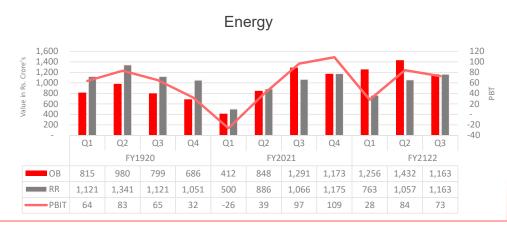
	For Q3	B, FY202	21-22	For Q3, FY2020-21		YTD Dec 21			YTD Dec 20			
Segments	Revenue	PBIT	PBIT %	Revenue	PBIT	PBIT %	Revenue	PBIT	PBIT %	Revenue	PBIT	PBIT %
Energy	1,163	73	6.3%	1,066	97	9.1%	2,983	185	6.2 %	2,452	109	4.4 %
Environment	339	11	3.2%	253	18	7.1%	832	20	2.4 %	492	18	3.6 %
Chemical	155	17	11.0%	111	29	26.1%	407	59	14.4 %	310	81	26.2 %

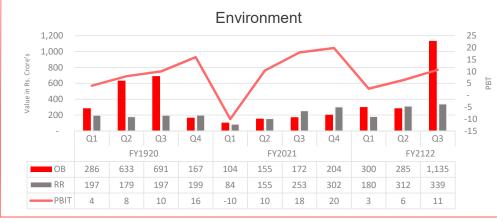
PBIT - Segment PBIT before exceptional & Unallocated Overheads

Energy | Environment | Chemical | Services

Business Segment Wise - Quarterly Trend





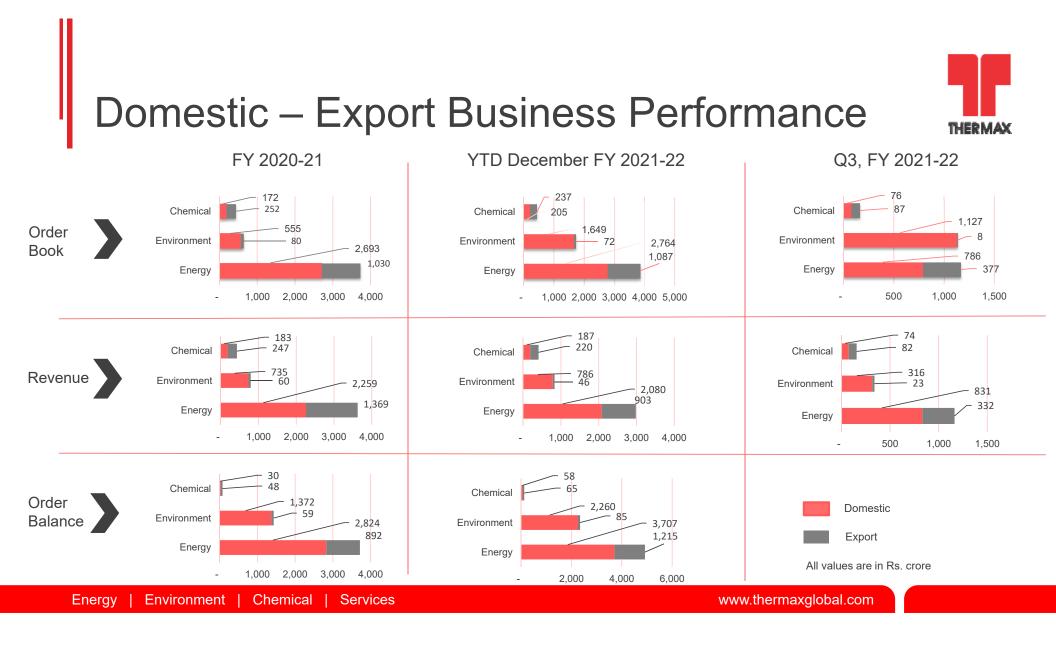


Chemical 20 8 /alue in Rs. Crore's Q1 Q2 Q3 Q4 Q1 Q2 Q3 Q4 Q1 Q2 Q3 FY2122 FY1920 FY2021 OB RR - PBIT

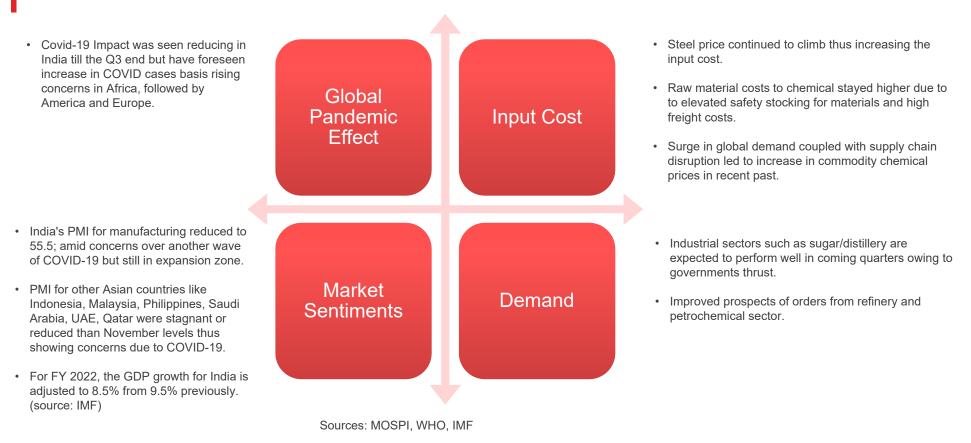
OB	Order Booking
RR	Revenue Recognition
PBIT	Segment PBIT before exceptional & Unallocated Overheads

Energy | Environment | Chemical | Services

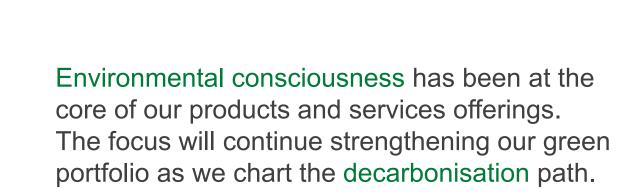
www.thermaxglobal.com



Environment and Industry Outlook











For more information about Thermax:

Contact Us Thermax Limited Thermax House 14, Mumbai – Pune Road Wakdewadi, Pune 411003, India

visit: www.thermaxglobal.com





Energy | Environment | Chemical | Services