



SPL/Stock Exchanges/2023-2024/55

The Manager, Listing Department, National Stock Exchange Limited, 'Exchange Plaza', C-1, Block-G Bandra Kurla Complex Bandra (E), Mumbai-400051. Scrip Code: SAH February 09, 2024

The Secretary, BSE Limited Phiroze Jeejeebhoy Towers, Dalal Street, Mumbai-400001. Scrip code: 543743

**Subject:** Regulation 30 of Securities and Exchange Board of India (LODR) Regulations, 2015 – **Submission of Business Update/Earning Release**.

Dear Sir/ Madam,

Pursuant to Regulation 30 of Securities Exchange Board of India (Listing Obligations and Disclosures Requirements), 2015, we Submit herewith the Business Update/Earning Release with respect to Unaudited Financial results of the Company for the quarter and nine months ended on December 31, 2023.

The presentation is being made available on the Company's website <u>www.sahpolymers.com</u>.

You are requested to take the above information on your record.

Thanking you,

Yours faithfully, For **SAH POLYMERS LIMITED** 

Hakim Sadiq Ali Tidiwala Whole time Director DIN:00119156

Encl :as above



AN ISO 9001:2015 Reg. No. RQ91/7969 Regd. Office& Factory: E 260-261, Mewar Industrial Area, Madri, Udaipur-313003 (Rajasthan) Tel : 0294-2490242, 9983349242, Tele/Fax : 0294-2490534 E-mail : info@sahpolymers.com

## **SAH POLYMERS LIMITED**

## SAH POLYMERS LIMITED

Manufacturer & Exporter of Flexible Intermediate Bulk Containers (FIBCs), Polypropylene Woven Bags, BOPP Laminated Bags

## Q3 & 9M - FY24 : Earnings Update



https://www.linkedin.com/company/sahpolymers/



				and and the second	
TALE ALL IN CASES OF CASES AND	111 111 1	1911011			

https://sahpolymers.com/

## Disclaimer

This presentation and the accompanying slides (the "Presentation"), which have been prepared by Sah Polymers Limited (the "Company"), have been prepared solely for information purposes and do not constitute any offer, recommendation or invitation to purchase or subscribe for any securities, and shall not form the basis or be relied on in connection with any contract or binding commitment whatsoever. No offering of securities of the Company will be made except by means of a statutory offering document containing detailed information about the Company.

This Presentation has been prepared by the Company based on information and data which the Company considers reliable, but the Company makes no representation or warranty, express or implied, whatsoever, and no reliance shall be placed on, the truth, accuracy, completeness, fairness and reasonableness of the contents of this Presentation. This Presentation may not be all inclusive and may not contain all of the information that you may consider material. Any liability in respect of the contents of, or any omission from, this Presentation is expressly excluded.

This presentation contains certain forward-looking statements concerning the Company's future business prospects and business profitability, which are subject to a number of risks and uncertainties and the actual results could materially differ from those in such forward-looking statements. The risks and uncertainties relating to these statements include but are not limited to, risks and uncertainties regarding fluctuations in earnings, our ability to manage growth, competition (both domestic and international), economic growth in India and abroad, ability to attract and retain highly skilled professionals, time and cost overruns on contracts, our ability to manage our international operations, government policies and actions regulations, interest and other fiscal costs generally prevailing in the economy. The Company does not undertake to make any announcement in case any of these forward-looking statements become materially incorrect in the future or update any forward-looking statements made from time to time by or on behalf of the Company.







## Key Highlights - Q3 & 9M FY24 - Consolidated

### **Financial Performance (Q3 FY24):**

- Total Income stood at ₹ 26.84 Cr., YoY growth of 18.87%
- EBITDA stood at ₹ 1.68 Cr., with YoY change of -25.67%
- PBT stood at ₹ 0.14 Cr., with a YoY change of -89.15%
- Net profit stood to ₹ 0.07 Cr., with YoY change of -92.76%

### **Financial Performance (9M FY24):**

## Key Highlights - Q3 & 9M FY24 - Standalone

### **Financial Performance (Q3 FY24):**

- Total Income stood at ₹ 26.21Cr., YoY growth of 49.53%
- EBITDA stood at ₹ 1.45 Cr., with YoY change of -20.65%
- PBT stood at ₹ 0.06 Cr., with a YoY change of -94.17%
- Net profit stood to ₹ 0.05 Cr., with YoY change of -94.12%

### **Financial Performance (9M FY24):**

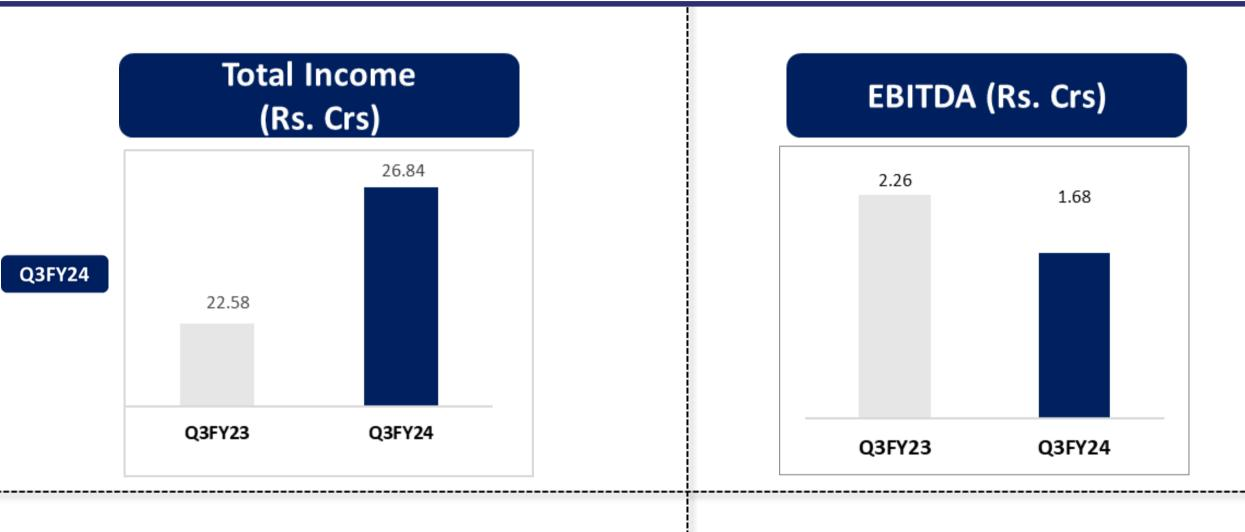


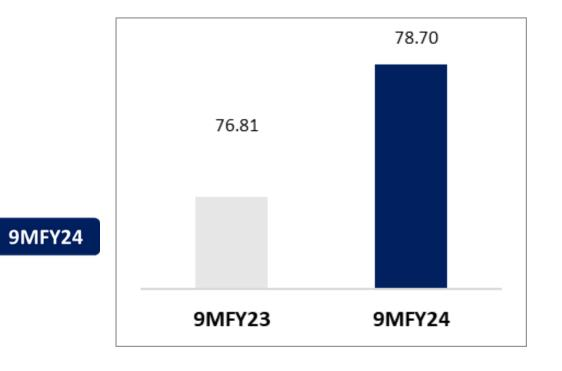


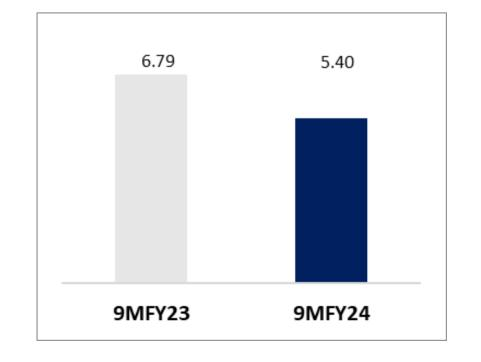
• Total Income stood at ₹ 78.70 Cr., YoY growth of 2.46% • EBITDA stood at ₹ 5.40 Cr., with YoY change of -20.54% • PBT stood at ₹ 1.18 Cr., with a YoY change of -73.40% • Net profit stood to ₹ 0.80 Cr., with YoY change of -76.17%


• Total Income stood at ₹ 73.06 Cr., YoY growth of 6.38% • EBITDA stood at ₹ 4.56 Cr., with YoY change of -14.24% • PBT stood at ₹ 0.73 Cr., with a YoY change of -78.28% • Net profit stood to ₹ 0.58 Cr., with YoY change of -76.59%

## Key Performing Metrics- Q3 & 9M FY24 - Consolidated





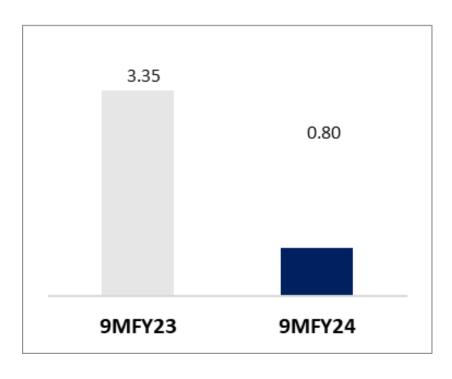




SAH

**POLYMERS** 

LIMITED



## Management Comments

Commenting on the performance of the quarter and nine-months ended 31st December 2023

### Mr. Murtaza Ali Moti (Whole-time Director) said:

### **Financial Highlights:**

Quarter ended December 31, 2023:

- Sah Polymers Limited recorded a quarter with total revenue of ₹ 26.84 Cr., an increase of 18.87% compared to the same quarter last year on a consolidated basis.
- EBITDA for the quarter was ₹ 1.68 Cr and Net Profit for the quarter stood at ₹ 0.07 Cr.

The decline in EBITDA and profits was due to the impact of highly volatile raw material prices and the ongoing Red Sea crisis which has impacted our export shipments.

### **Operational Highlights:**

We are strategically entering the food and pharma grade bulk packaging market and the geo textile market. These markets command superior quality products and also provide scope for better margins. Our focus will remain on improving our capabilities, cost reduction, new product development and sustainable growth.

At Sah Polymers, we are striving to improve everyday and we are excited to write the next chapter of our journey.

Thank you once again for your support.





Mr. Murtaza Ali Moti (Whole-time Director)

## Consolidated Profit & Loss Statement

Profit & Loss (Rs. Crs)	Q3 FY24	Q3 FY23	YOY	9M FY24	9M FY23	YoY
Revenue from Operations	25.95	21.87		76.78	75.51	
Other Income	0.89	0.71		1.92	1.30	
Total Income	26.84	22.58	18.87%	78.70	76.81	2.46%
Cost of Material Consumed	12.89	7.27		45.83	41.72	
Purchases of Stock-in-Trade	4.19	5.58		7.62	5.59	
Changes in Inventories	(1.51)	0.57		(7.88)	0.21	
Employee Benefit Expenses	2.09	1.87		5.59	5.23	
Other Expenses	7.50	5.03		22.14	17.28	
EBITDA	1.68	2.26	(25.67%)	5.40	6.79	(20.54%)
EBITDA Margin	6.26%	10.01%	(375 bps)	6.86%	8.85%	(199 bps)
Depreciation	0.61	0.29		1.76	0.87	
Finance Cost	0.93	0.70		2.46	1.50	
Exceptional Item (Gain) / Loss	-	-		-	-	
Profit before Tax	0.14	1.27	(89.15%)	1.18	4.43	(73.40%)
PBT Margin	0.51%	5.62%	(511 bps)	1.50%	5.76%	(427 bps)
Тах	0.06	0.26		0.38	1.08	
Profit After Tax	0.07	1.01	(92.76%)	0.80	3.35	(76.17%)
PAT Margin	0.27%	4.48%	(421 bps)	1.01%	4.36%	(335 bps)
EPS (in Rs.)	0.03	0.65		0.31	2.15	



## Standalone Profit & Loss Statement

Profit & Loss (Rs. Crs)	Q3 FY24	Q3 FY23	YOY	9M FY24	9M FY23	YoY
Revenue from Operations	25.32	17.00		71.26	67.61	
Other Income	0.89	0.53		1.80	1.07	
Total Income	26.21	17.53	49.53%	73.06	68.68	6.38%
Cost of Material Consumed	15.82	2.57		43.86	31.43	
Purchases of Stock-in-Trade	0.41	8.50		4.77	16.26	
Changes in Inventories	0.10	0.75		(4.43)	0.36	
Employee Benefit Expenses	1.12	0.67		3.50	1.88	
Other Expenses	7.30	3.21		20.80	13.43	
EBITDA	1.45	1.83	(20.65%)	4.56	5.32	(14.24%)
EBITDA Margin	5.54%	10.45%	(490 bps)	6.24%	7.75%	(150 bps)
Depreciation	0.56	0.23		1.59	0.68	
Finance Cost	0.84	0.58		2.24	1.29	
Exceptional Item (Gain) / Loss	-	-		-	-	
Profit before Tax	0.06	1.02	(94.17%)	0.73	3.36	(78.28%)
PBT Margin	0.23%	5.81%	(558 bps)	1.00%	4.89%	(389 bps)
Тах	0.01	0.23		0.15	0.88	
Profit After Tax	0.05	0.79	(94.12%)	0.58	2.48	(76.59%)
PAT Margin	0.18%	4.50%	(432 bps)	0.79%	3.60%	(281 bps)
EPS (in Rs.)	0.02	0.51		0.22	1.59	







## **Business Updates**

### **Export Market**

 Sah has successfully expanded its market reach by exporting its products to **30+ countries** around the world.

### **Domestic Market**

- Total States catered as on Dec'23 9 States
  & 1Union territory
- Total Customers as on Dec'23 **75+ Customers**
- Total Cities as on Dec'23 23 Cities

### **Production Capacity**

- Total Consolidated Capacity as of Dec'23: \*9,120 MTPA.
- Dispatched Quantity for Q3 FY24 : \*\*1,823 MT.
- Dispatched Quantity for the nine months ended Dec'23: \*\***5,357 MT.**

\* Note: Total Consolidated capacity includes 7,920 MT of Sah & 1,200 MT of Fibcorp. \*\*Note: Total Dispatch quantity is combined of both Sah and Fibcorp together.

### SAH POLYMERS LIMITED

### Strategic/Inorganic Growth Transactions



Actively seeking/evaluating companies, in India and abroad, to make strategic investments and expand the footprint, presence, capacities, business, etc

## **Research & Development**



### **Revenue Split**

- Revenue from Exports (%) : **54%**
- Revenue from Domestic (%) : **46%**



## About the Company



Incorporated in 1992, Sah Polymers Limited (SAH) is engaged in the manufacturing of packaging bags that find application in diverse industries including Agro Pesticides, Basic Drugs, Cement, Chemicals, Fertilizers, Food Products, Textile, Ceramic, Steel, among others.

SAH's manufacturing facility is located at Udaipur, Rajasthan with an installed capacity of 3,960 MT per annum. The Company has also started commercial production in a new manufacturing facility with a capacity of 3,960 MT per annum to manufacture new variants of FIBC bags on 25th January 2023



SAH is a Del Credere Associate & Consignment Stockist of Indian Oil Corporation Limited (IOCL) and also operates a Dealer **Operated Polymer Warehouse (DOPW) of IOCL for their polymer division.** 



SAH has domestic Presence across 9 states and 1 union territory with long term business relationships; Internationally SAH has supplied its products in 30+ countries covering regions of Africa, Middle East, Europe, USA, Australia and the Caribbean;

SAH is a proud member of the renowned FIBCA (FIBC Association of USA) and also a proud member of iFIBCA (Indian FIBC Association);

SAH got listed on NSE and BSE on 12th January 2023.



## Fibcorp Polyweave - Subsidiary Company

- Involved in the business of Manufacturing and Exporting FIBC since July 2017
- Manufactures entire range of FIBC from Simple builder bags to complex C panel and circular baffle bags
- Strong export customer base in 18+ countries across the globe.
- Recognized as Star Export House by the Government of India.
- Driven by a strong team of experienced and knowledgeable professionals and workers across critical production departments.

Fibcorp Polyweave Private Limited, a subsidiary of Sah Polymers post the acquisition of a controlling stake in January 2022, is in the process of amalgamation with the parent Company.

This strategic decision will further integrate the operations of both Companies.



Allow for cost optimization

Offer cross-selling opportunities within each other's clientele

Fortify presence in global markets





# Thank You



**More Information** 



https://sahpolymers.com/



corporate@sahpolymers.com



E- 260-261, Mewar Industrial Area, Opp. UCCI, Madri, Udaipur, Rajasthan India.

