Tel: +91 (22) 50433000 | Web: www.hul.co.in | CIN: L15140MH1933PLC002030



20th October, 2020

Stock Code BSE: 500696

NSE: HINDUNILVR ISIN: INE030A01027

BSE Limited,
Corporate Relationship Department,
2nd Floor, New Trading Wing,
Rotunda Building, P.J. Towers,
Dalal Street,
Mumbai – 400 001

Dear Sir,

National Stock Exchange of India Ltd Exchange Plaza, 5th Floor, Plot No. C/1, G Block, Bandra – Kurla Complex, Bandra (E), Mumbai – 400 051

#### **Sub: Investor Presentation**

This is further to our letter dated 7th October, 2020, intimating a presentation to be made to Analysts / Investors on Unaudited Standalone and Consolidated Financial Results of the Company for the quarter and half year ended 30th September, 2020 after the Board Meeting.

Pursuant to the Regulation 30 of the Securities and Exchange Board of India (Listing Obligations and Disclosure Requirements) Regulations, 2015, we are enclosing herewith a copy of the presentation to Analysts / Investors on Unaudited Standalone and Consolidated Financial Results of the Company for the quarter and half year ended 30th September, 2020.

Please take the above information on record.


Thanking You.

Yours faithfully, For Hindustan Unilever Limited

#### Dev Bajpai

Executive Director, Legal & Corporate Affairs and Company Secretary
DIN:00050516 / FCS No: F3354

# HINDUSTAN UNILEVER LIMITED SQ'20 Results Presentation





20th October, 2020

Sensitivity: Public

#### Safe Harbor Statement

This Release / Communication, except for the historical information, may contain statements, including the words or phrases such as 'expects, anticipates, intends, will, would, undertakes, aims, estimates, contemplates, seeks to, objective, goal, projects, should' and similar expressions or variations of these expressions or negatives of these terms indicating future performance or results, financial or otherwise, which are forward looking statements. These forward looking statements are based on certain expectations, assumptions, anticipated developments and other factors which are not limited to, risk and uncertainties regarding fluctuations in earnings, market growth, intense competition and the pricing environment in the market, consumption level, ability to maintain and manage key customer relationship and supply chain sources and those factors which may affect our ability to implement business strategies successfully, namely changes in regulatory environments, political instability, change in international oil prices and input costs and new or changed priorities of the trade. The Company, therefore, cannot guarantee that the forward-looking statements made herein shall be realized. The Company, based on changes as stated above, may alter, amend, modify or make necessary corrective changes in any manner to any such forward looking statement contained herein or make written or oral forward looking statements as may be required from time to time on the basis of subsequent developments and events. The Company does not undertake any obligation to update forward looking statements that may be made from time to time by or on behalf of the Company to reflect the events or circumstances after the date hereof.



# Sanjiv Mehta Chairman & Managing Director



Hindustan Unilever Limited

20th October, 2020

Sensitivity: Public

# Our strategy is serving us well

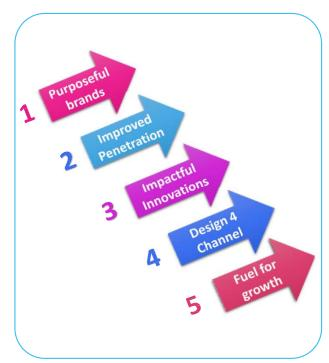
#### **Guiding framework**



#### 4G growth model



#### Fundamentals of growth





# Operating environment

#### Sequential easing



Economic activities picking up

#### Rural performing better



Good monsoon | Higher MSPs |
Govt support | Demand relocation

# Commodity and currency volatility continues

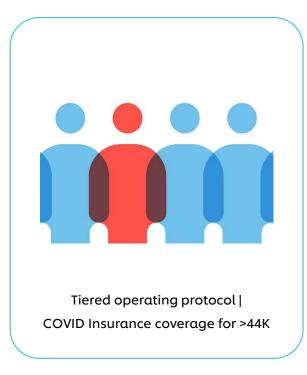


#### **Progressively improving**



# People #1 priority

#### Safety



#### Wellbeing



#### Morale



We look after our people and they look after our business



# Resilience and agility in operations















# Sharpening our execution edge

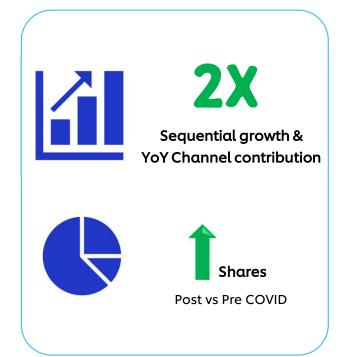
# Stepping up coverage and assortment

# Effective Coverage\* 1.1X X Jun'20 exit Sep'20 exit X Jun'20 exit Sep'20 exit

#### Digitizing general trade



#### Accelerating e-commerce





# Repurposing our brands





# Dialling up consumer-relevant innovations



100+ innovation-led SKUs launched in last 6 months



# Contributing to communities # HULStandsWithTheNation



**Soap donations** 



Health support



**UNICEF** campaign



Supporting essential workers



**Food distribution** 



**BMC** campaign

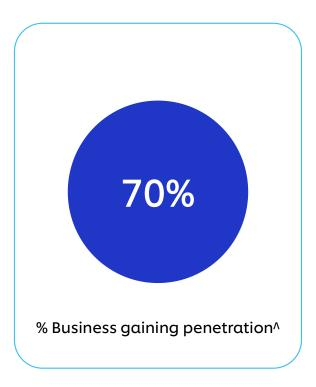


₹ 100 cr. Pledge; 70% already deployed

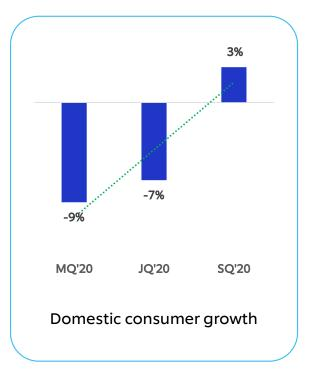


## SQ'20: Growth competitive & profitable

#### **Strong fundamentals**



#### Sequential step-up




#### Health, Hygiene and **Nutrition outperform**





# Srinivas Phatak Chief Financial Officer

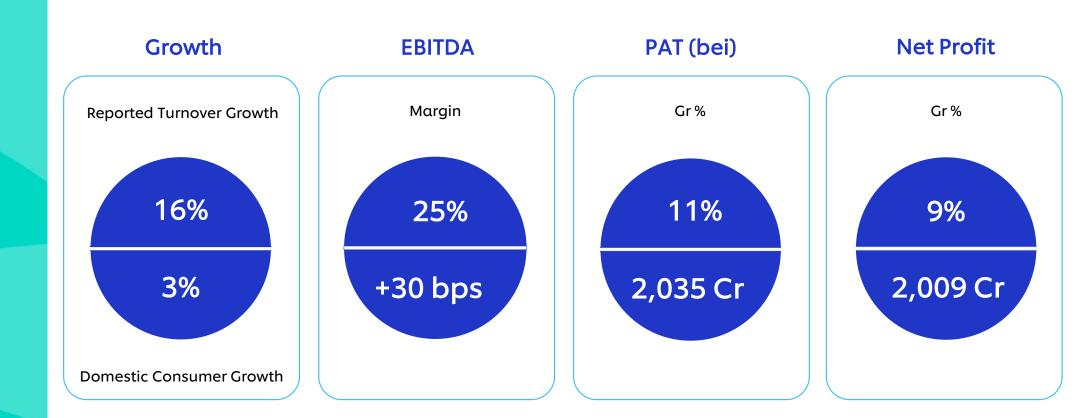




20th October, 2020

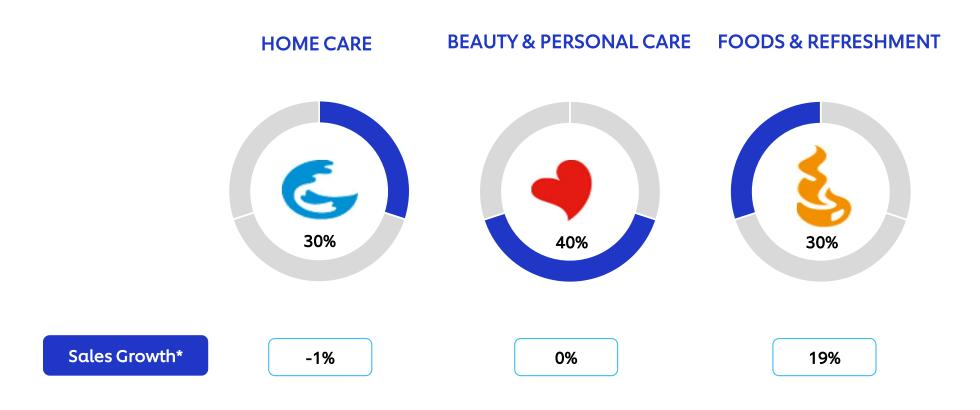
Sensitivity: Public

# SQ'20: Growth competitive and profitable





## Foods & Refreshment accelerates; HC & BPC stabilize





#### **Home Care**

Portfolio of purposeful brands well positioned




- Household Care: Double digit growth across segments, penetration gains continue
  - Innovation intensity stepped up cater to 'clean living' needs
  - Domex range expanded pan India
- □ Fabric Wash: Lower commodity prices passed on; category consumption impacted due to confined living
  - Liquids market development continues to yield good results
- Purifiers: Recovers well, led by strong execution in e-commerce



### **Beauty & Personal Care**

Good performance in Skin Cleansing, Hair and Oral; Skin Care revives




- Skin Cleansing: Double digit growth led by Lifebuoy, Lux performs well
  - Penetration led gains drive strong growth in handwash
     & sanitizers
  - VWash off to good a start
- ☐ Oral Care: Double-digit growth led by Close Up
- ☐ Hair Care: Double-digit growth. Broad-based performance across brands; communications repurposed to drive relevance and build salience
- Skin Care: Essentials portfolio resilient and growing.
  Glow and Lovely successfully on shelves with inclusive beauty commitment
  - Lower 'winter sell-in' given muted trade sentiments and liquidity constraints



#### Foods & Refreshment

High growth momentum sustained



- **Foods:** 'In-home consumption' trend aids double digit portfolio growth
  - Both Kissan and Knorr seeing strong consumer traction
- ☐ Beverages: Tea and coffee continue to outperform
  - Tea: Double digit growth across brands; unprecedented tea inflation managed well
- Nutrition: Competitive performance; disrupted supply lines now fully restored
  - Boost goes national
  - Horlicks celebrates the confidence that empowers children
- ☐ Ice Cream, Food Solutions & Vending: Out-of-home consumption loss continues to impact performance



### Health, Hygiene & Nutrition accelerate

#### Health, Hygiene & Nutrition

# SQ'20 USG + 10% Dove c.80%\* CLINIC PLUS+ closeup Skin Cleansing, Home Care, Hair Care, Oral Care, Packaged Foods, Tea, Coffee

#### Discretionary



#### Out of home





# Playing all lines of P&L to deliver profitable growth

Net Revenue Management

Savings

Competitive investments Synergies from Nutrition



Calibrated pricing | Trade spends rationalised



Sharper choices | Fixed to variable cost



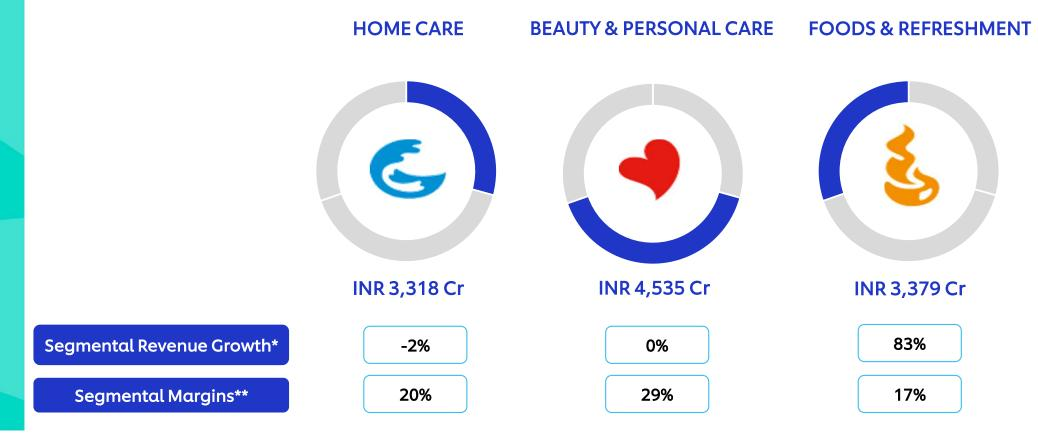
Heightened intensity | Brand Reach & SOVs sustained



Procurement | A&P | Overheads



# Segmental Performance





# SQ'20: Results Summary

Rs. Crores

Particulars	SQ'20	SQ'19	Growth %
Sales	11,276	9,708	16%*
EBITDA	2,869	2,443	17%
Other Income (Net)	122	149	
Exceptional Items – Credit / (Charge)	(81)	(47)	
PBT	2,661	2,308	15%
Tax	652	460	
PAT bei	2,035	1,832	11%
Net Profit	2,009	1,848	9%

- \*Domestic Consumer Growth at 3%
- Exceptional items include costs related to restructuring and integration of Nutrition business



# First Half F.Y. 2020-21: Results Summary

Rs. Crores

Particulars	FH 20-21	FH 19-20	Growth %
Sales	21,682	19,692	10%*
EBITDA	5,513	5,090	8%
PAT bei	3,908	3,583	9%
Net Profit	3,890	3,603	8%

- \*Domestic Consumer Growth at -2%
- Exceptional items include costs related to restructuring and Nutrition business merger and integration



# Interim dividend: Proposed Rs.14 per share

Particulars	F.Y. 2020-21	F.Y. 2019-20
Dividend per share (Rs.)	14.0	11.0
No. of shares (Crores)	235	216
Total Dividend (Rs. Crores)	3,289	2,381



# Looking ahead

#### Near-term outlook

- ☐ Cautious Optimism: The worst is possibly behind us; business picking up momentum
- ☐ Demand : Rural growths looking resilient and need to sustain. Urban demand outlook uncertain
- ☐ Inflation in select categories to continue; gross margins likely to remain under pressure

#### Organizational strengths



Brand portfolio



Talent & capabilities



Organizational speed and agility

#### **Key metrics**



Competitive volume-led growth



Absolute profit



Cash delivery



# For more information and updates

#### Visit our website

# Investor Relations September Quarter 2020 results Hindustan Unilever Will release its financial results for September Quarter 2020 on Tuesday, 20th October, 2020. September Quarter 2020 results Hindustan Unilever Limited S0'20 Results: 20® October 2020 So'20 Results: 20® October 2020 MERE GLON STANIEL IAS IN THE DEFINITION

