

#### Mahindra & Mahindra Ltd.

Mahindra Towers, Dr. G. M. Bhosale Marg, Worli, Mumbai 400 018 India

> Tel: +91 22 2490 1441 Fax: +91 22 2490 0833 www.mahindra.com

REF:NS:SEC: 16<sup>th</sup> May, 2024

National Stock Exchange of India Limited "Exchange Plaza", 5th Floor, Plot No.C/1, G Block Bandra-Kurla Complex Bandra (East), Mumbai 400051.

BSE Limited Phiroze Jeejeebhoy Towers, Dalal Street, Fort, Mumbai 400001.

Bourse de Luxembourg Societe de la Bourse de Luxembourg Societe Anonyme/R.C.B. 6222, B.P. 165, L-2011 Luxembourg. London Stock Exchange Plc 10 Paternoster Square London EC4M 7LS.

Dear Sirs.

Sub: Presentation at the Press/Analyst Meet

We are enclosing a presentation being made at the Press/Analyst Meet today.

Kindly take the same on record.

Yours faithfully, For MAHINDRA & MAHINDRA LIMITED

NARAYAN SHANKAR COMPANY SECRETARY

Encl.: as above



# **Key Messages**

#### Delivered strong performance

F24 Standalone PAT ... 1 48%\*

F24 Consolidated PAT ... 1 25%#

#### Despite challenges

Stress in rural ... farm industry *√* 7%

Tech M ... *PAT* ✓ 52%

#### Living our purpose

Sustainability ... EP100 achieved in Auto, >100% water positive group

Women empowerment ... creating skilling platform

#### Meaningful progress on being 'Future-Ready'

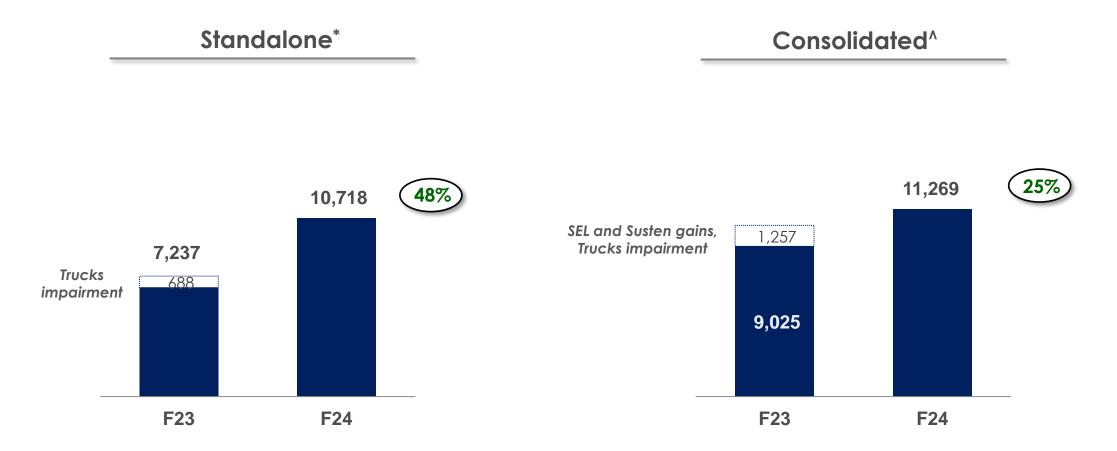
Talent ... leadership pipeline, strengthened brand as employer

Technology ... GenAl early adoption in customer facing processes

# **F24: Financial Performance**

**Profit after Tax** 





<sup>\*</sup> Standalone PAT includes "M&M profits" plus "dividends from all listed & unlisted subsidiaries / associates / JVs"

<sup>^</sup> Consolidated PAT includes "M&M profits" plus "share of subsidiaries / associates / JVs PAT"

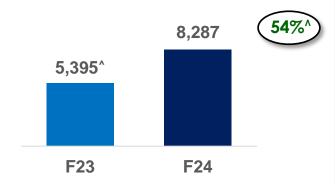
# **Consolidated PAT: Key Drivers**

Rs cr.

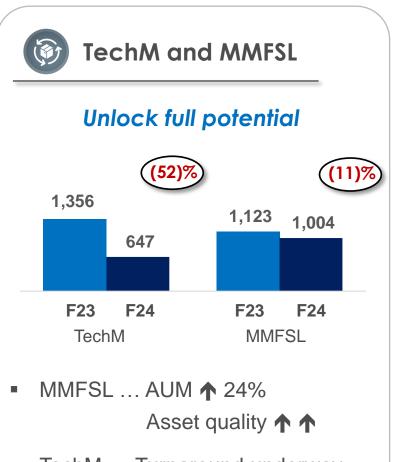


#### **Auto and Farm**

#### Capitalize on market leadership



- Market share gains, volume growth
- Operating leverage in Auto
- Robust cash generation



TechM ... Turnaround underway



- Susten ... 2 Gwp bids won
- Real Estate ... Presales ↑ 2x#
- LMM ... e3w vols **↑** 4x\*

# Capitalize on market leadership



#### Auto

- No 1 SUV player ... revenue ↑ 36%
- LCV share gains ... ↑ 350 bps in <3.5T
- Strong margin performance ... ↑ 190 bps\*#

	F24	VPY
SUV rev. market share	20.4%	130 bps
LCV (<3.5T) market share	49.0%\$	350 bps

PAT (Rs cr.)	4,714	2.5x#
\ /	•	



#### Farm

- Resilient performance amidst industry decline
- Successful global launch ... OJA
- Strong cash generation ... ↑ 22% vs PY<sup>^</sup>

	F24	VPY
Market share	41.6%	40 bps
FM Revenue (Rs cr.)	866	32%

DAT (Do or )	2 572	2%~
PAT (Rs cr.)	3,573	<b>2</b> 70

<sup>\*</sup> Margin denotes standalone Auto segment PBIT; excluding CY LMM transfer gain # excluding PY Trucks impairment

<sup>\$</sup> Bolero Max Pickup 2T classified under LCV 2-3.5T.

<sup>^</sup> Cash generation denotes EBITDA + working capital changes for standalone Farm segment ~ excluding PY gain on SEL

# Unlock full potential



#### **MMFSL**

- AUM crosses 100K cr. milestone
- All time low GS3 ... credit costs per guidance
- Tougher interest rate environment

	F24	VPY
GS3%	3.4%	110 bps
AUM	103K cr.	24%

PAT (Rs cr.)*	1,760	(11)%



#### **Tech Mahindra**

- Turnaround initiated ... 2-3 year journey
- Demand cycle continues to be muted
- Operational rigor in focus

	F24	VPY
TCV (\$m)	1,880	(35)%
EBIT Margin	6.1%	(530) bps
PAT (Rs cr.)	2.358	(52)%

# **Listed Growth Gems**



#### Logistics

- Growth in 3PL, Mobility
- B2B Express ... service levels ↑; focus on volume, efficiencies
- PAT variance ... B2B Express

	F24	VPY
Revenue	5,506	7%
EBITDA Margin*	6.4%	25 bps



#### Hospitality

- Robust occupancy of 85%
- Member additions ↑ 15% ...
   upgrades ↑ 16%
- HCRO performance ... flat vs PY

	F24	VPY
Room inventory	5,327	8%
Total members	298K	6%



#### Real estate

- Highest ever residential sales
- Launch of 8 new residential projects
- GDV acquired ... ↑ 4x

	F24	VPY	
Residential presales	2,328	28%	
GDV acquired	4,400	4x	

# F24: Cash Flow

STANDALONE M&M + MEAL + LMM Co

Rs cr.

	Auto	Farm	Services	Total
Opening Balance				15,238
+ Operating cash (incl. monetization, dividend)	8,279	4,147	2,549	14,975
- Capex	(3,903)	(1,026)		(4,929)
- EV: MEAL + LMM Co net# : PE funds raised	(3,001) 1,600			(3,001) 1,600
- Investments	(446)	(92)	(260)	(798)
Net cash generation	2,530	3,029	2,288	7,847
- ICDs / funding for group cos\$				91
- Borrowings and finance cost				(3,516)
- Dividend payout				(2,021)
Closing Balance <sup>®</sup>				17,639

<sup>#</sup> EV MEAL + LMM Co net denotes capex and operating cash at MEAL and LMM Co. PE funds raised denote investments by external investors into MEAL and LMM Co. \$ denotes ICDs / funding of MOICML and Susten

<sup>&</sup>lt;sup>®</sup> Includes cash, cash equivalents and treasury investments held by M&M, MEAL and LMM Co

# F22 - F24: Net cash generation

STANDALONE M&M + MEAL + LMM Co

Rs cr.

	Auto	Farm	Services	Total
Operating cash (incl. monetization, dividend)	20,136	9,623	7,501	37,261
Deployment	(13,725)	(3,247)	(585)	(17,558)
Capex	(9,101)	(2,632)		(11,733)
EV: MEAL + LMM Co net&	(4,042)			(4,042)
: PE funds raised	2,000			2,000
Investments				
Restructuring	(1,212)			(1,212)
Ongoing	(1,370)	(615)	(585)	(2,570)
Net cash generations	6,411	6,376	6,916	19,703

#### Cash generation by Services ~7,000 cr.

# F25 - F27: Cash deployment

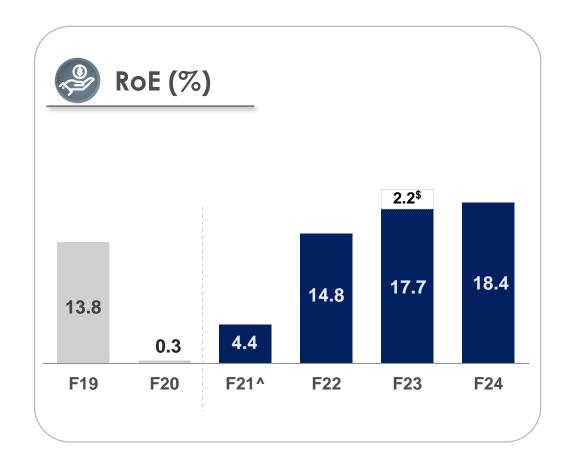
#### STANDALONE M&M + MEAL + LMM Co

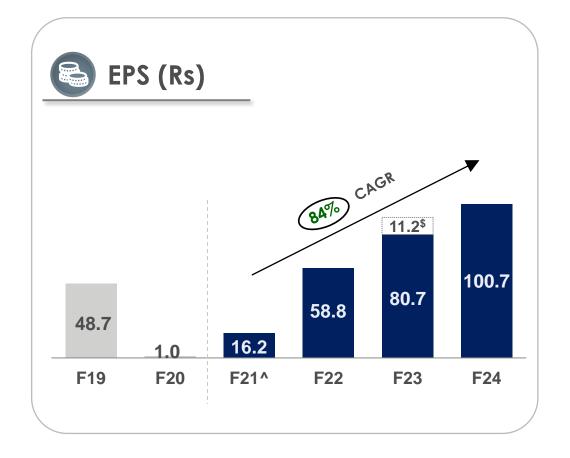


	Auto	Farm	Services	Total	
Deployment	(27,000)	(5,000)	(5,000)	(37,000)	
Capex – ICE	(14,000)			(14,000)	
EV – MEAL net	(12,000)			(12,000)	
Capex – Farm		(5,000)		(5,000)	
Investments	(1,000)		(5,000)	(6,000)	
`	(Excl cell localization) (MMFSL, Growth gems)				

- M&M Board has approved an investment of 12K cr. in MEAL to fund our EV journey over the next 3 years
- M&M and Auto division expect to generate sufficient operating cash to satisfy our capital investment needs
- Therefore, M&M and BII have mutually agreed to extend the timeframe for the final tranche of BII's planned investment of 725 cr., and will jointly assess whether additional investment is required by Dec 31, 2024
- BII has invested 1,200 cr. and Temasek has invested 300 cr. so far in MEAL. Temasek will invest balance 900 cr. per agreed timelines

# Consistent delivery on commitments











**EXPLORE THE IMPOSSIBLE** 

## **AUTO HIGHLIGHTS**

Q4

**F24** 

VOLUMES\*: 215k

14% YoY



VOLUMES\*: 825k

18% YoY

**SUV REVENUE MS 20.4%** 

1 80 bps YoY

#1 in SUV Revenue MS

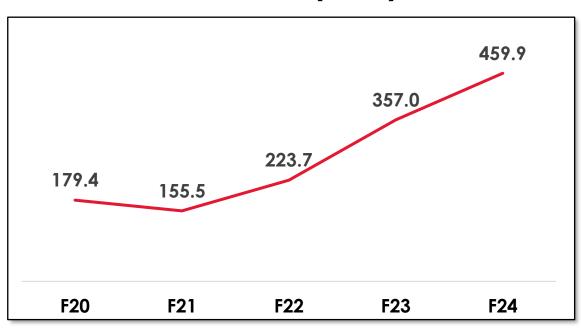
**SUV REVENUE MS 20.4%** 

130 bps YoY

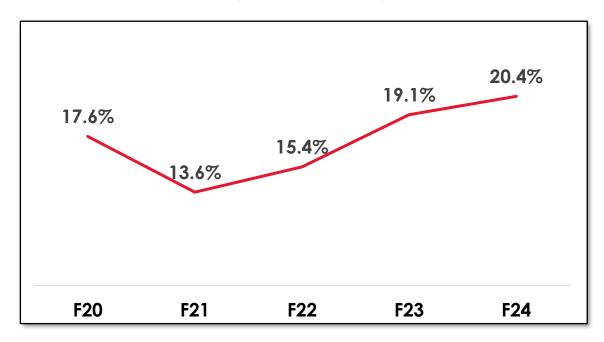
#1 in SUV Revenue MS

## MARKET LEADERSHIP IN SUV

#### VOLUMES ('000s)



#### **REVENUE MARKET SHARE**



#2 in Volume MS for F24

#1 in Revenue MS for F23 & F24

## **UV PERFORMANCE & PIPELINE**

Open Bookings: ~220k\*



~48k new bookings p.m.

~42k billings p.m.

Cancellations ~10% p.m.

# XUV 3XO

OPPORTUNITY TO BE # 1/ # 2 IN 3 YEARS



# **XUV 3XO: RIGHT TO WIN**

**Great Pricing for a Great Product** 

STANDOUT DESIGN

SUV COMMAND SEATING

SAFE COCOON

DRIVE OF YOUR LIFE

RIDE OF YOUR LIFE

SPACE WHERE IT COUNTS

&

**SCI – FI TECHNOLOGY** 





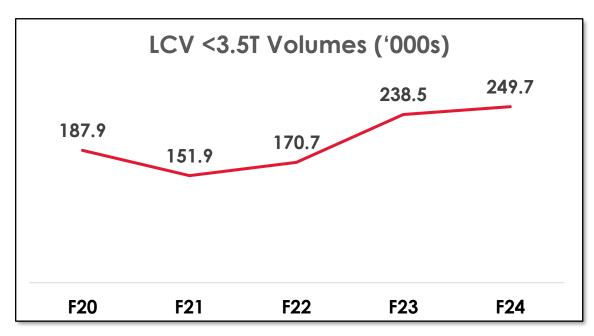
# 50,000 BOOKINGS IN 60 MINUTES

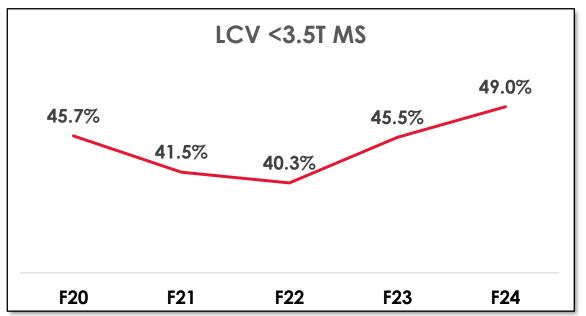




## #1 IN LCV <3.5T

#### F24 MS 49.0%, gain of 3.5% YoY

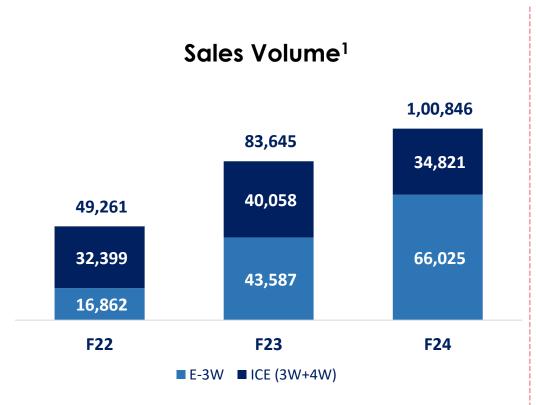




In F24 numbers Bolero Max Pickup 2T variant has been classified under LCV 2-3.5T. In SIAM it is classified under LCV 3.5 to 7.5T, since its GVW is slightly higher than 3.5T

#### LAST MILE MOBILITY

# Crossed 100,000 sales, first time ever in F24 4X growth in E-3W in 2 years with 58.7% MS for F24



- In F24, our EV 3W portfolio grew by 51% over F23
- L5<sup>2</sup> electrification is at 11.3% in F24<sup>3</sup>
- Strong focus in product upgrades with better TCO and overall customer value proposition
- Launch of Treo Metal body
- Continuous scale up in dealer network: 40 LMM exclusive
   Dealers/Outlets added

<sup>&</sup>lt;sup>1</sup>Domestic volume

<sup>&</sup>lt;sup>2</sup> L5 Category: As per CMVR

<sup>&</sup>lt;sup>3</sup> As per SIAM

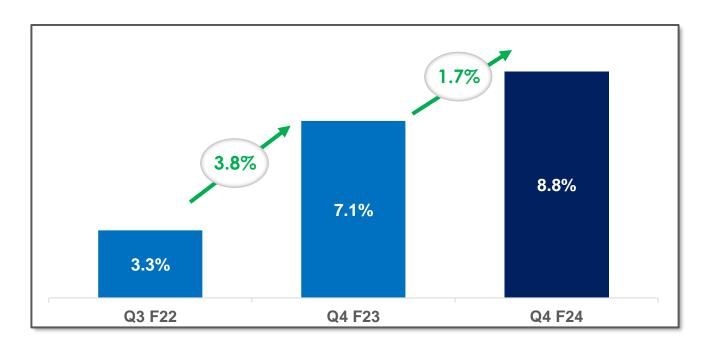
## **AUTO CONSO FINANCIALS**



<sup>\*</sup>F23 PBIT before MTBD Impairment of Rs 897 cr.

## **AUTO MARGIN IMPROVEMENT CONTINUES**

#### **Auto Standalone PBIT%**



Against 3% medium term margin improvement committed in Q3 F22, we have achieved margin improvement of 5.5%

## **AUTO 2025 COMMITMENTS<sup>1</sup>: UPDATES**



**Revenue Growth** 

Achieved 3-year CAGR of 43.1% in F24



Leadership in SUV segment

#1 in SUV Revenue MS in F23 and F24



Leadership in LCV<3.5T

New MaXX Pikup portfolio launched, 49.0% MS in LCV<3.5T (7.5% gain vs F21)



**Pioneering E-SUVs** 

BEV planned for launch starting Q4 F25



Scale IO Revenue 2.5x by F26

Scorpio-N: 6.2% MS<sup>2</sup> in South Africa XUV700: 5.0% MS<sup>2</sup> in Australia



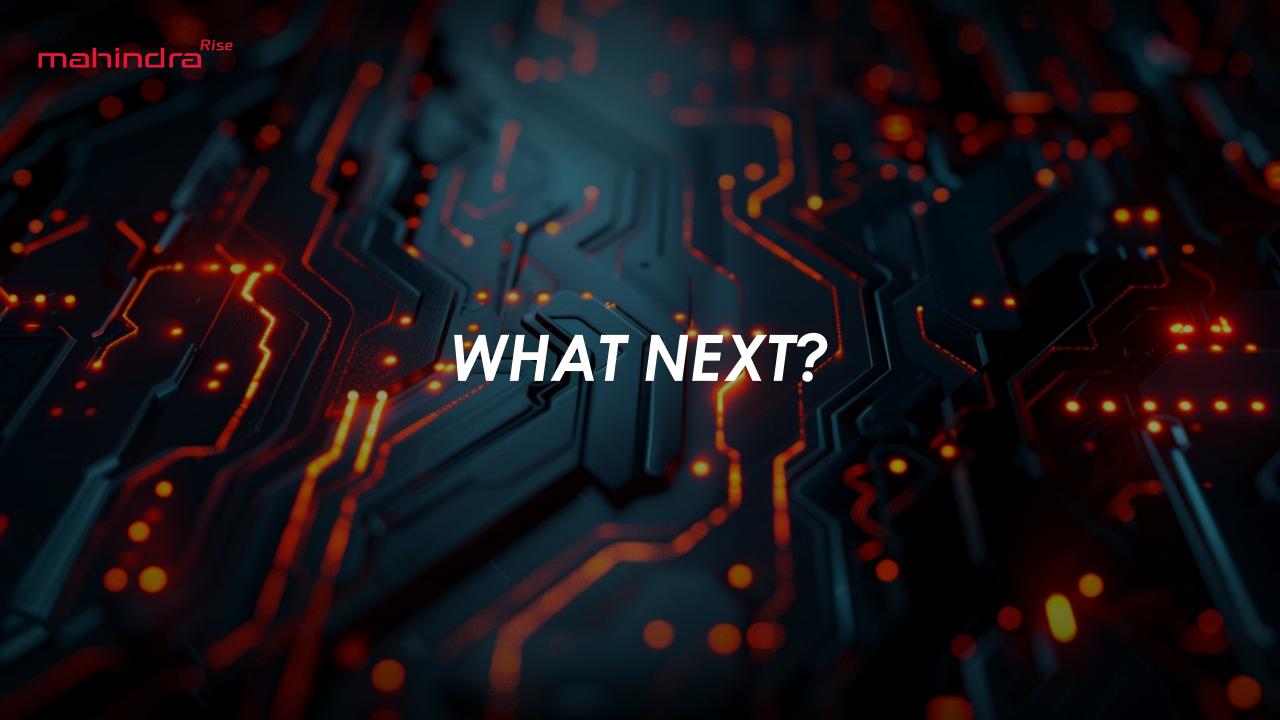
Top of Brand Affinity & CSAT

SUV Brand Power<sup>3</sup>: #1 in F23 & F24



**Deliver ROCE of 18%++** 

**F24 ROCE at 42%** 



#### **AUTO: PRODUCT PORTFOLIO**

9\* 7 7\*
ICE SUVs BEVs LCVs

## **COMING YOUR WAY BY 2030!**

#### **AUTO: CAPACITY PLANNING**

Per Month Capacity	F20 Exit	F23 Exit	F24 Exit	F25 Exit	F26 Exit
	Capacity	Capacity	Capacity	Capacity	Capacity
Overall SUVs Capacity	19K	39k	49k	64k	72k

#### • F25 Exit capacity includes:

- Increase in SUV capacity (THAR 5D, XUV3XO/4OO): 5K
- EV capacity: 10K
- Additional 8k EV capacity by F26 end
- 3.5X+ expected capacity in F26 over F20

## **AUTO: INVESTMENT PLAN FOR F25 – F27 CYCLE**

Rs cr.

AUTO	F25-F27
SUV ICE	8,500
CV (incl. EV & MTBD)	4,000
Sustenance	1,500
Auto Total	14,000
Investment in MEAL	12,000
Investments for New Products & Capacity (Auto + MEAL)	26,000
Investment in other Subs	1,000
Total Auto investment plan	27,000



## **FARM HIGHLIGHTS**

Q4

**F24** 

**VOLUMES: 71k** 

↓ 20% YoY



**VOLUMES: 375k** 

**↓** 7.2% YoY

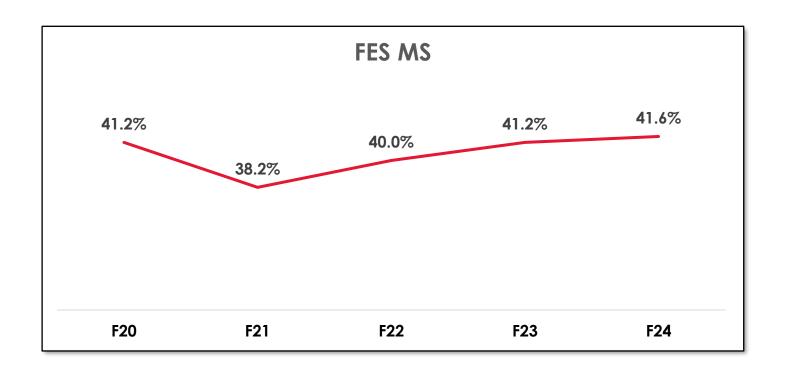
MARKET SHARE 39.4%

130 bps YoY

MARKET SHARE 41.6%

1 40 bps YoY

## **BUILDING DOMESTIC FORTRESS**



Successful Launches
OJA, Target & Naya Swaraj

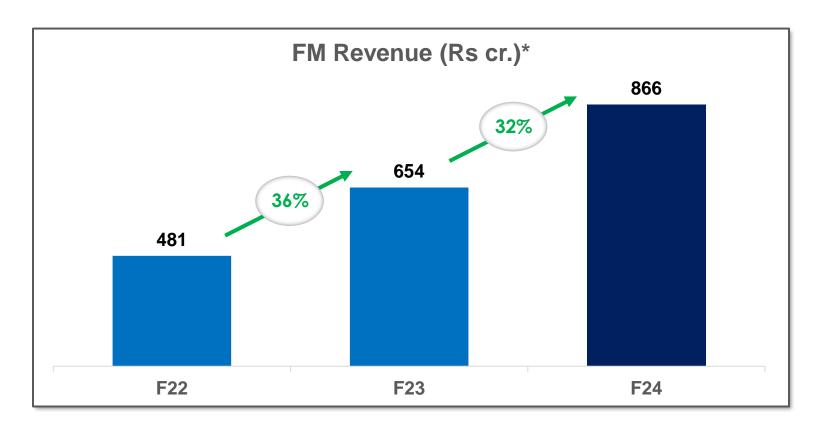
20-30 HP Market Share
Gain of 12.8%\* MS on account
of OJA & Target







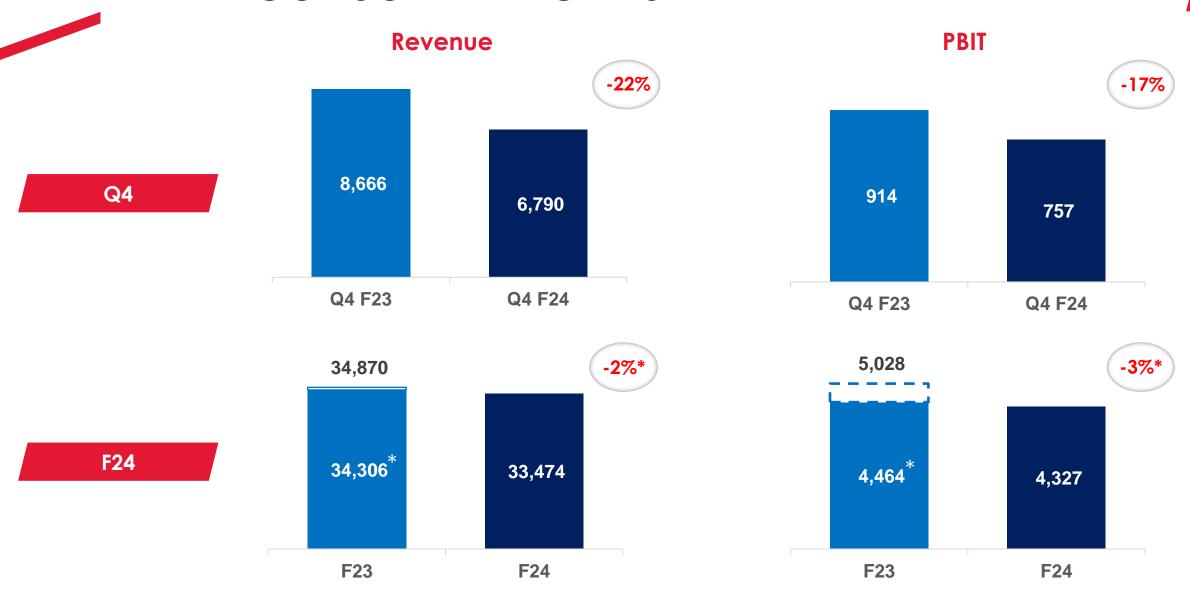
## FARM MACHINERY - SCALING UP FOR QUANTUM GROWTH



- Revenue: Q4 F24 Rs 225 cr. (44% YoY Growth); F24 Rs 866 cr. (32% YoY Growth)
- Export Growth: Product launch in North America market: Rotary tillers, Loaders & Backhoes
- Rotavators: #2 with 20.3% MS in F24 (16.5% in F23)
- Rice Transplanter: #1 in rice transplanter (62% YoY volume growth)

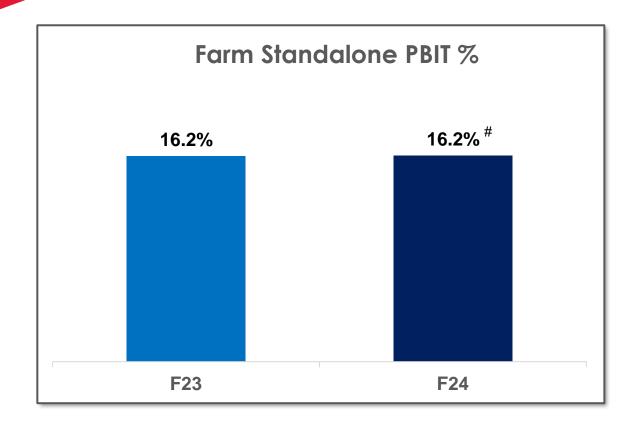
## FARM CONSO FINANCIALS

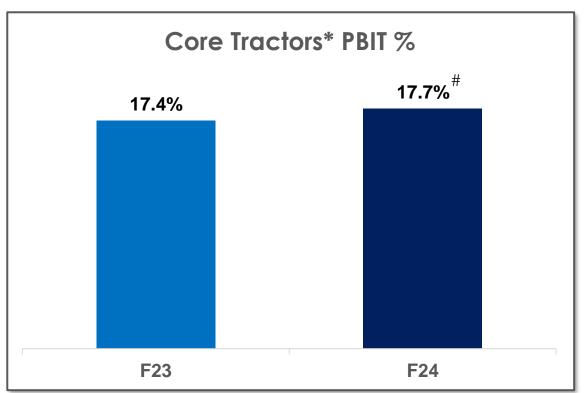
Rs cr.



Nos are after hyper inflation accounting for Turkey companies
\*Revenue & PBIT before SEL investment reval. gains of Rs 564 cr. in F23
PBIT is net of intercompany eliminations, stock reserve and after share of profit from JV/ Associates

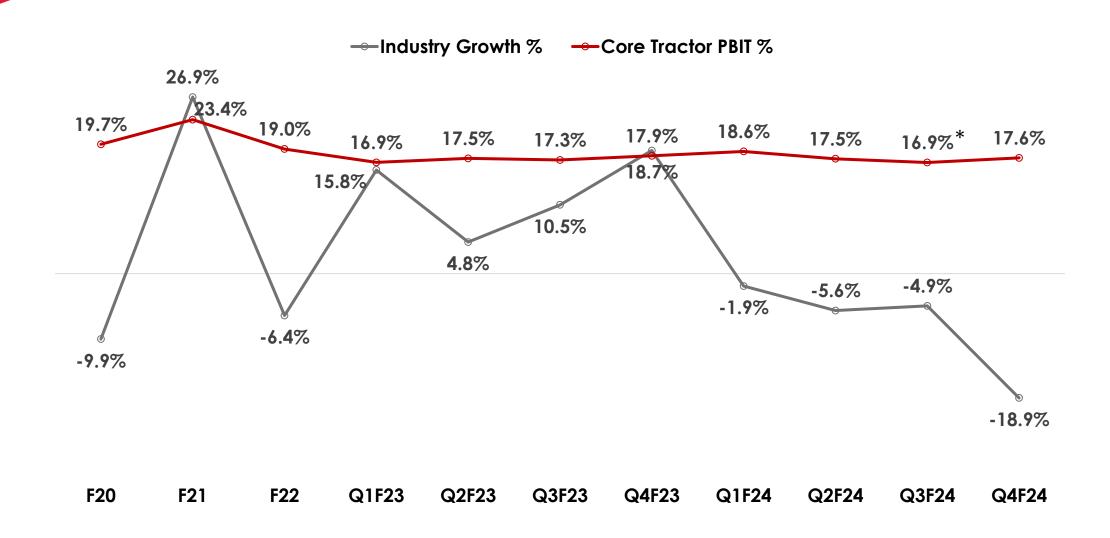
### **FARM MARGINS**





#0.2% one-time impact of World Cup sponsorship in F24

#### STABILITY IN VOLATILITY



<sup>\* 0.7%</sup> one-time impact of World Cup sponsorship in Q3 F24

### FARM 2025 COMMITMENTS<sup>1</sup>: UPDATES



**Revenue Growth** 

Achieved 3-year CAGR of 10.5% in F24



**Grow Market share in Tractors** 

Successful launch of OJA, Target & Naya Swaraj; 3.4% MS gain in last 3 years



Quantum growth in FM

Achieved 2-year CAGR of 34% in F24



Significantly grow IO: 1.6x by F26

OJA US launch, SEA Regional office started, Europe entry in CY 2025




Pioneering technology leadership

> 50k tractors with telematics kits deployed Launched India's first intelligent harvester



**Deliver ROCE of 18%++** 

**F24 ROCE at 47%** 



#### POSITIVE DEVELOPMENTS IN TRACTOR INDUSTRY FOR F25

- IMD expects monsoon to be 'Above Normal' at 106% of LPA
- Farm output expected to recover, agri export likely to see robust growth
- Govt focus on infra development, agri and rural spending with agri credit availability
- Positive benefit of Navratra festival shift likely in Q1 F25 and Q4 F25
- Watch out for:
  - Continuing El Nino conditions till May leading to concerns on muted Rabi output & associated income
  - National election in peak season months of Q1 F25

#### FARM: INVESTMENT PLAN TO BRING EXCITING NEW PRODUCTS

FARM	F25-F27
New Product	2,800
Capacity	700
Regulatory & Sustenance*	1,500
Total Farm investment plan	5,000

#### **SUMMARY**



- F24 Revenue: Rs 76k+ cr. & PBIT: Rs 6k+ cr.
- 480 bps margin improvement in 2 years (F24 vs F22)
- SUV Revenue MS: #1 in F23 & F24
- LCV < 3.5T: 49.0% MS in F24</li>
- 23 product launches by 2030
- Rs 27k cr. capex + investments in F25 F27



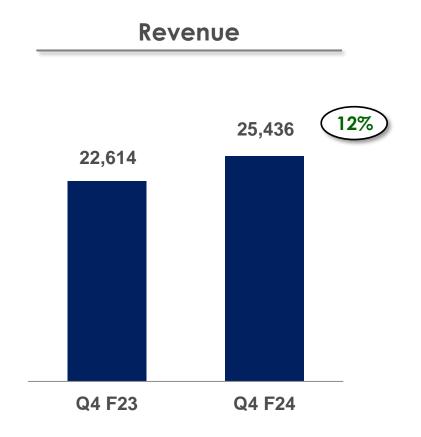
- F24 Revenue: Rs 33k+ cr. & PBIT: Rs 4.3k+ cr.
- 3.4% MS gain in last 3 years
- 32% YoY FM Revenue growth
- Successful launch of OJA, Target & Naya Swaraj
- Rs 5k cr. capex + investments in F25 F27

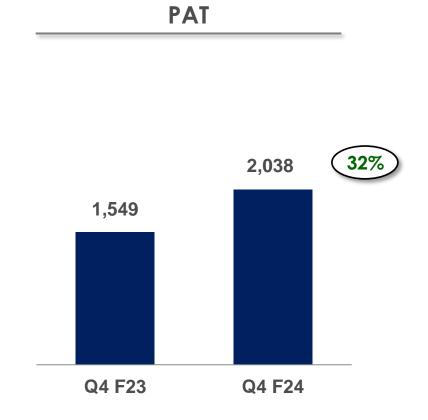


# **Q4 F24: Financial Performance**

STANDALONE M&M

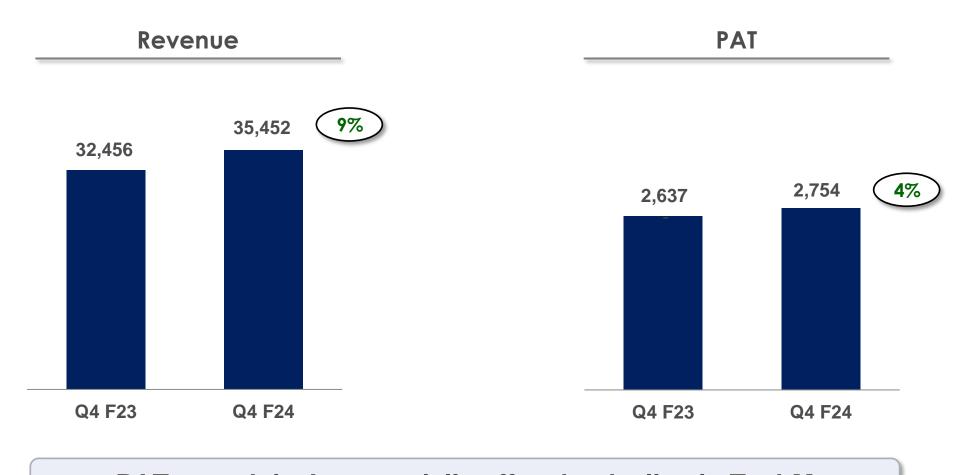






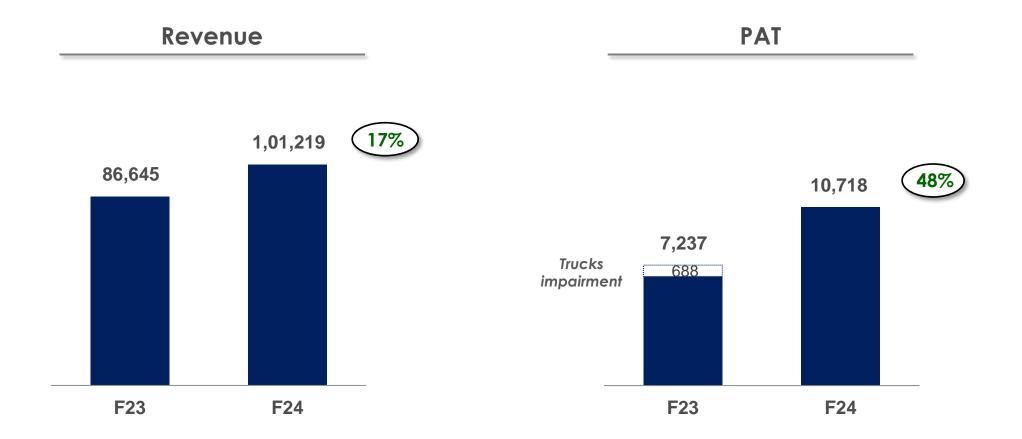
# **Q4 F24: Financial Performance**

**CONSOLIDATED M&M** 



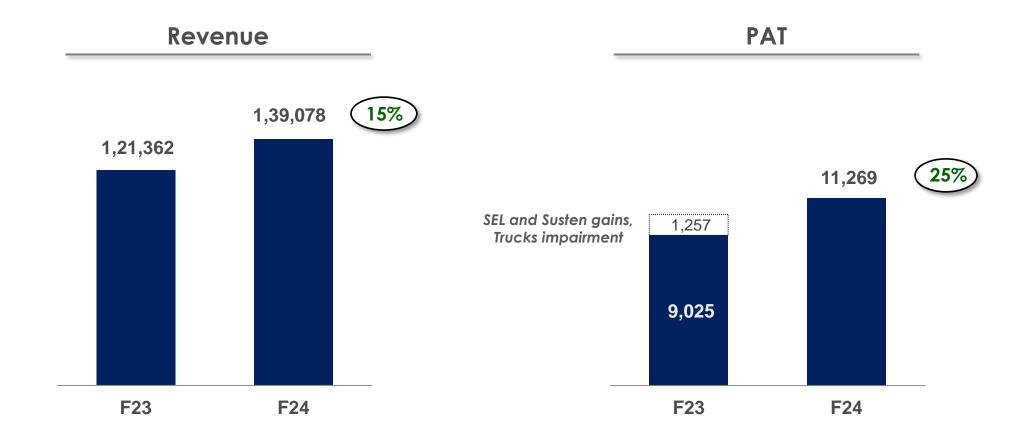
## **F24: Financial Performance**

STANDALONE M&M



## **F24: Financial Performance**

**CONSOLIDATED M&M** 

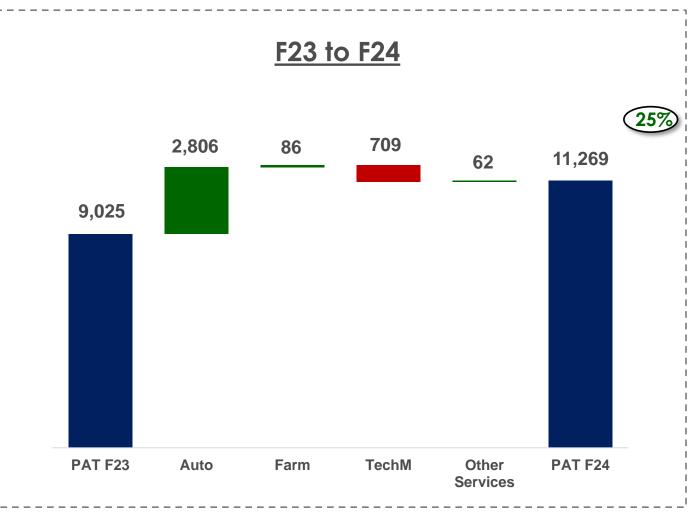


## **F24: PAT**

#### **CONSOLIDATED M&M**

Rs	cr.	

		F23	F24
	Auto	1,908	4,714
6 <b>7</b> 6	Farm	3,487	3,573
	Services	3,630	2,982
	TechM	1,356	647
	MMFSL	1,123	1,004
	Growth Gems & Invt	1,151	1,331
	Total	9 025*	11,269
	Tolul	9,025*	11,207



<sup>\*</sup> Excluding PY gains on SEL and Susten net of PY Trucks impairment

