

G R INFRAPROJECTS LIMITED

(Formerly known as G.R. Agarwal Builders and Developers Limited)

CIN: L45201GJ1995PLC098652

19th May 2023

To, **BSE Limited**Phiroze Jeejeebhoy Towers

Dalal Street, Fort

Mumbai – 400001 **Scrip Code: 543317**

National Stock Exchange of India Limited Exchange Plaza, Plot No. C-1 G Block, Bandra-Kurla Complex, Bandra(E) Mumbai -400051 Symbol: GRINFRA

Sub: Investor Presentation on the financial results for the quarter and year ended 31st March 2023.

Dear Sir,

Please find enclosed herewith copy of Investor Presentation on the Audited Financial Results of the Company for the quarter and year ended 31st March 2023. The above information is also being uploaded on the Company's website at www.grinfra.com.

This is for your information and record.

Thanking you,

Yours sincerely,
For G R Infraprojects Limited

Sudhir Mutha
Company Secretary
ICSI Membership No. ACS18857

Enclosed: As above.

CORPORATE OFFICE:

2nd Floor, Novus Tower Plot No. 18, Sector-18 Gurugram, Haryana-122015, India Ph.: +91-124-6435000 **HEAD OFFICE:**

GR House, Hiran Magri, Sector-11 Udaipur, Rajasthan-313002, India Ph.: +91-294-2487370, 2483033 **REGISTERED OFFICE:**

Revenue Block No. 223 Old Survey No. 384/1, 384/2, Paiki and 384/3, Khata No. 464, Kochariya Ahmedabad, Gujarat-382220, India ISO 9001:2015 Reg. No.:RQ91/6251 ISO 14001:2015 Reg. No.:RE91/11130 ISO 45001:2018 Reg. No.:ROH91/11131

Email: info@grinfra.com | Website: www.grinfra.com





G R Infraprojects Limited
Getting People Places, Faster

Company Presentation

Quarter 4 - Financial Year 23



Context





Disclaimer (1/2)

This presentation is issued by G R Infraprojects Limited (the "Company") for general information purposes only, without regard to specific objectives, suitability, financial situations and needs of any particular person. This presentation does not constitute or form part of any offer or invitation or inducement to sell or issue, or any solicitation of any offer to purchase or subscribe for, any securities of the Company or its subsidiaries or its joint ventures, nor shall it or any part of it or the fact of its distribution form the basis of, or be relied on in connection with, any contract or commitment therefor. No person is authorized to give any information or to make any representation not contained in or inconsistent with this presentation and if given or made, such information or representation must not be relied upon as having been authorized by any person.

This presentation may include statements which may constitute forward-looking statements. All statements that address expectations or projections about the future, including, but not limited to, statements about the strategy for growth, business development, market position, expenditures, and financial results, are forward looking statements. Forward looking statements are based on certain assumptions and expectations of future events. This presentation should not be relied upon as a recommendation or forecast by the Company. Please note that the past performance of the Company, its subsidiaries, its joint ventures and its associates, as applicable, is not, and should not be considered as, indicative of future results. The Company cannot guarantee that these assumptions and expectations are accurate or will be realised. The actual results, performance or achievements, could thus differ materially from those projected in any such forward-looking statements. The Company does not undertake to revise any forward-looking statement that may be made from time to time by or on behalf of the Company. Given these risks, uncertainties and other factors, viewers of this presentation are cautioned not to place undue reliance on these forward-looking statements.

This presentation may not be copied or disseminated, in whole or in part, and in any manner or for any purpose. No person is authorized to give any information or to make any representation not contained in or inconsistent with this presentation and if given or made, such information or representation must not be relied upon as having been authorized by any person. Failure to comply with this restriction may constitute a violation of applicable laws.



Disclaimer (2/2)

The information contained in these materials has not been independently verified. None of the Company, its subsidiaries, its joint ventures, its directors or affiliates or associates, as applicable, nor any of its or their respective employees, advisers or representatives or any other person accepts any responsibility or liability whatsoever, whether arising in tort, contract or otherwise, for any errors, omissions or inaccuracies in such information or opinions or for any loss, cost or damage suffered or incurred howsoever arising, directly or indirectly, from any use of this document or its contents or otherwise in connection with this document, and makes no representation or warranty, express or implied, for the contents of this document including its accuracy, fairness, completeness or verification or for any other statement made or purported to be made by any of them, or on behalf of them, and nothing in this presentation shall be relied upon as a promise or representation in this respect, whether as to the past or the future. The information and opinions contained in this presentation are current, and if not stated otherwise, as of the date of this presentation. The Company undertakes no obligation to update or revise any information or the opinions expressed in this presentation as a result of new information, future events or otherwise. Any opinions or information expressed in this presentation are subject to change without notice.

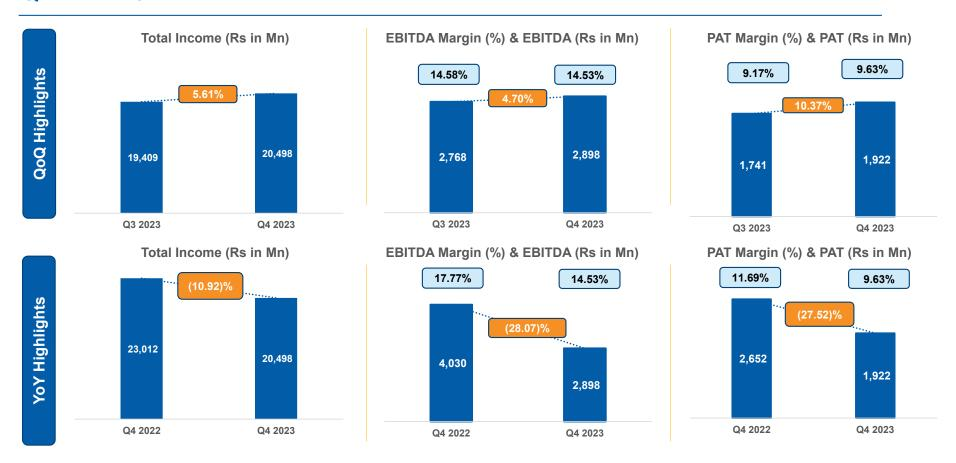
This presentation is not intended for distribution or publication in the United States (including its territories and possessions, any state of the United States and the District of Columbia). Neither this document nor any part or copy of it may be distributed, directly or indirectly, in the United States. The distribution of this document in certain jurisdictions may be restricted by law and persons in to whose possession this presentation comes should inform themselves about and observe any such restrictions. By reviewing this presentation, you agree to be bound by the foregoing limitations. You further represent and agree that you are located outside the United States, and you are permitted under the laws of your jurisdiction to receive this presentation.

This presentation is not an offer to sell or a solicitation of any offer to buy the securities of the Company in the United States or in any other jurisdiction where such offer or sale would be unlawful. Securities may not be offered, sold, resold, pledged, delivered, distributed or transferred, directly or indirectly, in to or within the United States absent registration under the Securities Act of 1933, as amended ("the Securities Act"), except pursuant to an exemption from, or in a transaction not subject to, the registration requirements of the Securities Act and in compliance with any applicable securities laws of any state or other jurisdiction of the United States. The Company's securities have not been and will not be registered under the Securities Act.





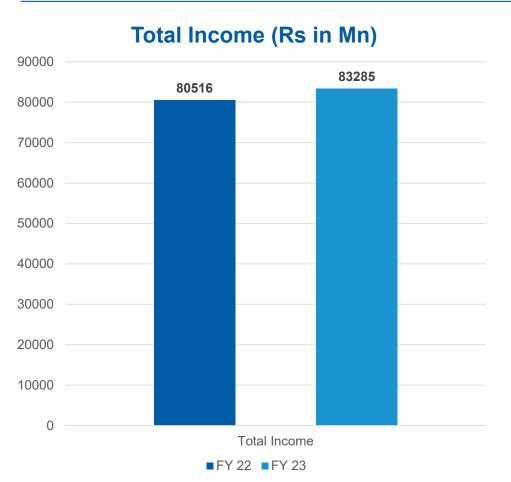
Q4 - FY 23

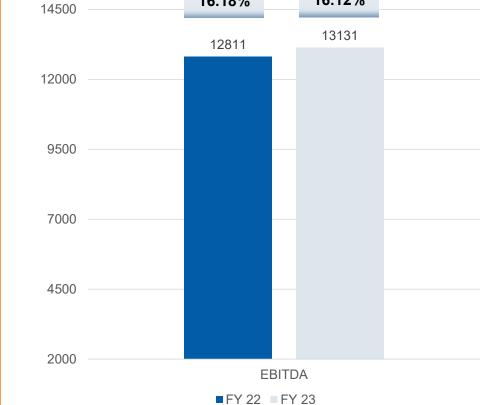


Note: 1) Q4 FY 23, includes bonus/gst claim amount of Rs 102.83 Mn (Q3 FY 23 Rs 27.07 Mn and Q4 FY 22 Rs. 825.13 Mn). Note: 2) All data on a Standalone basis.



Financial Year 23





EBITDA (Rs in Mn)

16.12%

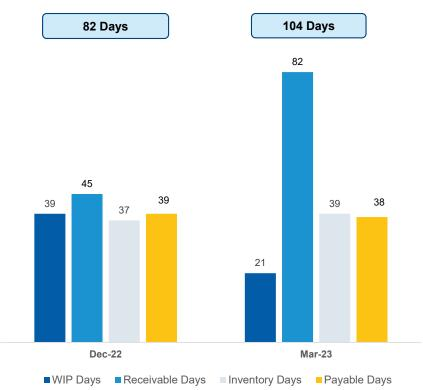
16.18%

Note: 1) All data on a Standalone basis.

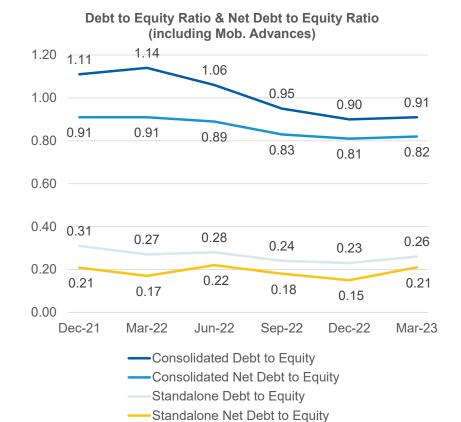
Q4 FY 23







Receivable include the amount due from SPVs amounting to Rs. 6793.02 Mn for Q3 FY 23 and Rs. 14428.89 Mn for Q4 FY 23





Standalone Profit and Loss Statement (Rs in Millions)

	А	В	С	D	Е
Particulars	Q4 FY 22-23	Q3 FY 22-23	Q4 FY 21-22	YE Mar 23	YE Mar 22
Income					
Revenue from operations	19,949.20	18,988.11	22,680.76	81,475.88	79,191.75
Other income	549.17	421.33	331.25	1,809.01	1,324.02
Total income	20,498.37	19,409.44	23,012.01	83,284.89	80,515.77
Expenses					
Cost of materials consumed	517.66	494.01	1,085.30	2,318.51	3,150.68
Civil construction costs	14,574.45	13,755.11	15,720.03	58,124.41	56,410.71
Changes in inventories	49.61	32.78	30.82	-11.40	-61.82
Employee benefits expense	1,567.16	1,536.40	1,562.79	6,472.48	5,864.16
Other expense	290.42	350.14	202.10	1,235.98	822.82
CSR expense	51.44	51.20	50.12	205.04	194.65
EBITDA INR (net of other income)	2,898.46	2,768.47	4,029.60	13,130.86	12,810.55
EBITDA %	14.53%	14.58%	17.77%	16.12%	16.18%
Loss on sale of investment in subsidiaries	-	+	-	-	30.83
Finance costs	269.12	248.13	273.03	1,022.20	1,268.67
Depreciation and amortisation expense	589.89	612.46	617.38	2,456.52	2,816.30
Profit before tax	2,588.62	2,329.21	3,470.44	11,461.15	10,018.77
Tax expenses	666.56	587.77	818.52	2,943.47	2,410.62
Profit after tax	1,922.06	1,741.44	2,651.92	8,517.68	7,608.15



Consolidated Profit and Loss Statement (Rs in Millions)

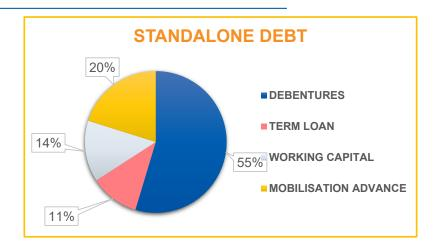
	А	В	С	D	Е
Particulars	Q4 FY 22-23	Q3 FY 22-23	Q4 FY 21-22	YE Mar 23	YE Mar 22
Income					
Revenue from operations	24,611.23	21,918.79	23,961.12	94,815.15	84,583.48
Other income	308.34	174.16	182.44	872.95	666.18
Total income	24,919.57	22,092.95	24,143.56	95,688.10	85,249.66
Expenses					
Cost of materials consumed	517.66	494.01	1,085.30	2,318.51	3,150.68
Civil construction costs	15,233.96	13,485.39	15,795.07	58,694.87	56,665.04
Changes in inventories	49.61	32.78	30.82	-11.40	-61.82
Employee benefits expense	1,568.60	1,527.96	1,563.98	6,477.06	5,868.90
Other expense	485.07	378.09	348.77	1,592.98	1,411.60
CSR expense	51.71	51.99	50.12	206.10	194.65
EBITDA INR (net of other income)	6,704.62	5,948.57	5,087.06	25,537.03	17,354.43
EBITDA %	27.24%	27.14%	21.23%	26.93%	20.52%
Loss on sale of investment in subsidiaries	-	-	-	-	13.33
Finance costs	1,210.71	1,171.98	1,077.97	4,430.11	4,202.58
Depreciation and amortisation expense	589.89	612.46	617.38	2,456.52	2,816.30
Profit before tax	5,212.36	4,338.29	3,574.15	19,523.35	10,988.40
Tax expenses	1,315.52	1,101.74	808.59	4,979.08	2,669.27
Profit after tax	3,896.84	3,236.55	2,765.56	14,544.27	8,319.13

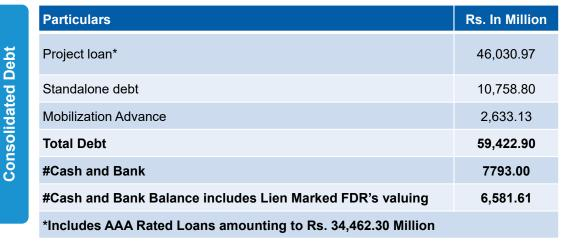
Standalone Debt

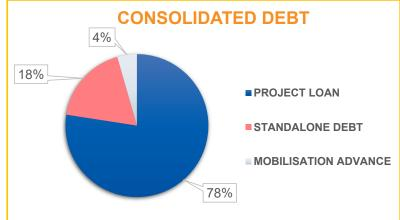
GRIL

Debt Breakup (Fund Based) as on March 31, 2023

Particulars	Rs. In Million
Debentures	7,365.27
Term Loan	1,509.20
Working Capital	1884.33
Mobilization Advance	2,716.12
Total Debt	13,474.92
#Cash and Bank	2,418.07
#Cash and Bank includes Lien Marked FDR's valuing	2,149.24
#Cash and Bank includes Lien Marked FDR's valuing	2,149.24









Development during the Year – Projects won

S. No.	Name of the Project	Award Status	Bid Project Cost (Rs. In Mn.)
1	Development, Operation and Maintenance of Ropeway from Gaurikund to Kedarnath in the State of Uttarakhand on Hybrid Annuity Mode	L1	18750.00
2	Development, Operation and Maintenance of Ropeway from Govind Ghat – Ghangaria Hemkund Sahib in the State of Uttarakhand on Hybrid Annuity Mode.	L1	17380.00
3	Development, Operation and Maintenance of Multi Modal Logistics Park (M MLP) Indore near Pithampur, in Dhar District in the State of Madhya Prad esh through Public Private Partnership on Design, Build, Finance, Operate and Transfer (DBFOT) basis.	Awarded	7581.00
4	Construction of 6-lane Greenfield Varanasi-Ranchi-Kolkata Highway from Anarbansalea village to Sagrampur village (From KM. 151+200 to KM. 184+700, Pkg-7, Total Length = 33.50 Km) under Bharatmala Pariyojana in the state of Bihar on Hybrid Annuity Mode (Package 7).	Awarded	12483.70
5	Construction of Tunnel work between Km. 153.0 to 180.0 (Adenigarh – Purunakatak) consisting of Tunnel-T4, T5, T6 & T7 (Apx. Length of 7.492 Km) & allied works of Khurda-Bolangir new rail line project in east coast railway	Awarded	5875.90
6	Six laning of Surat – Nashik – Ahmednagar – Solapur – MH/KNT Border Greenfield stretch [Package – XIV from Km 512.000 (Hasapur) to Km 548.400 (Badadal)] in the State of Maharashtra to be executed on Hybrid Annuity Mode under Bharatmala Pariyojana.	Awarded	8721.70
7	Construction of Civil Works for LOT-4: Comprising Head Race Tunnels including Intake, Pressure Shafts, Penstocks, Power House & Transformer Cavern, Tail Race Tunnels, Pothead Yard, Adits etc. for Dibang Multipurpose Project 2880 MW (12 X 240 MW), Arunachal Pradesh, India	L1	36371.20
8	Four laning of NH 530B from Devinagar Bypass (End) (Existing Km. 208.00 0 of NH 530B/ Design Km. 66.000) to Kasganj Bypass (End) (Existing Km. 1 50.100 of NH 530B/ Design Km. 123.100) in the state of Uttar Pradesh on Hybrid Annuity mode.	Awarded	12268.70



Development during the Year – Projects won

S. No.	Name of the Project	Award Status	Bid Project Cost (Rs. In Mn.)
9	Construction of 4/6 lane Bypass for Belagavi city from km 11.773 (km 11 Goa side of NH-4A) to km. 46.253 (km 516 Pune side of NH-4) (design length 34.480 km) in the State of Karnataka on HAM Mode Package 1.		8973.70
10	4 Lane with Paved Shoulders from Design Ch. 182.300 to Design Ch. 228.500 in Belgaum – Hungund – Raichur Section of NH 748A (Ext. SH-20) in the State of Karnataka on Hybrid Annuity Mode under NH(O) (Package-5).		7164.70
11	Construction of 4 lane with Paved Shoulders from Design Ch. 228.500 to Design Ch. 273.400 in Belgaum - Hungund - Raichur Section of NH-748A (Ext. SH-20) on Hybrid Annuity Mode (Package-6) under NH (O).		7407.70
12	Construction of 4-lane Access Controlled Greenfield Highway section of NH-163G (Warangal-Khammam) from Venkatpur village in Warangal District at Design Ch. 150.240 Km to Thallasenkesa village in Mahabubabed District at Design Ch. 189.650 Km (total length 39.410 Km) under other Economic Corridor (NH(O)) programme on Hybrid Annuity Mode in the State of Telangana (Package-II).	Awarded	8478.70
	Total	1,51,457.00	

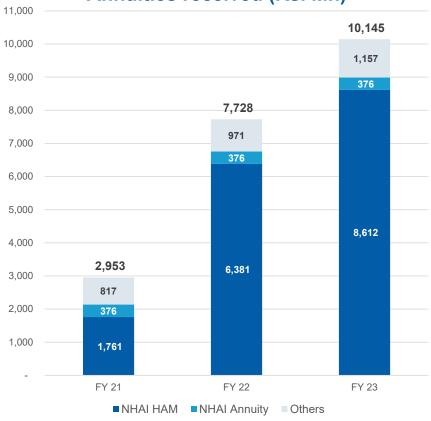


Annuities received since FY 21 till FY 23

(Rs. In Millions)

Type of Project	FY21	FY22	FY23
NHAI HAM	1,761	6,381	8,612
NHAI Annuity	376	376	376
Others	817	971	1,157
Total	2,953	7,728	10,145

Annuities received (Rs. Mn)





Portfolio of Road / Transmission Projects (Operational)





Reengus-Sikar (BoT)	
Nagaur-Mukundgarh (HAM)	
Phagwara-Rupnagar (HAM)	
Porbandar-Dwarka (HAM)	
Handia-Varanasi (HAM)	
Akkalkot-Solapur (HAM)	
Sangli-Solapur (HAM)	
Gundugolanu-Devarapalli (HAM)	
Dwarka-Devariya (HAM)	
Aligarh-Kanpur (HAM)	



Portfolio of Road / Transmission Projects* (Under Construction)



Shirsad-Masvan (HAM)

Bilaspur-Urga (HAM)

Galgalia-Bahadurganj (HAM)

Bahadurganj-Araria (HAM)

Amritsar Bathinda Corridor (HAM)

Ludhiana-Rupnagar (HAM)

Ujjain-Badnawar (HAM)

Anjar Bhuj (HAM)

Madanapalli-Pileru (HAM)

Bandikui-Jaipur Corridor (HAM)

Govindpur-Rajura (HAM)

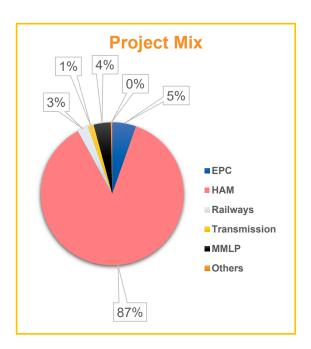
Transmission system in Rajgarh*

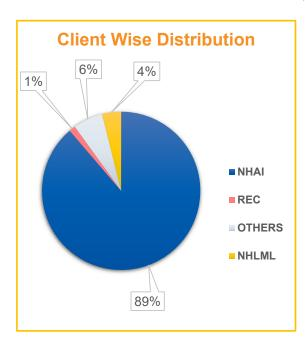


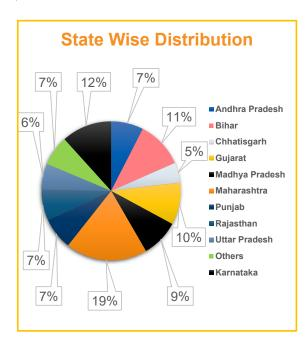


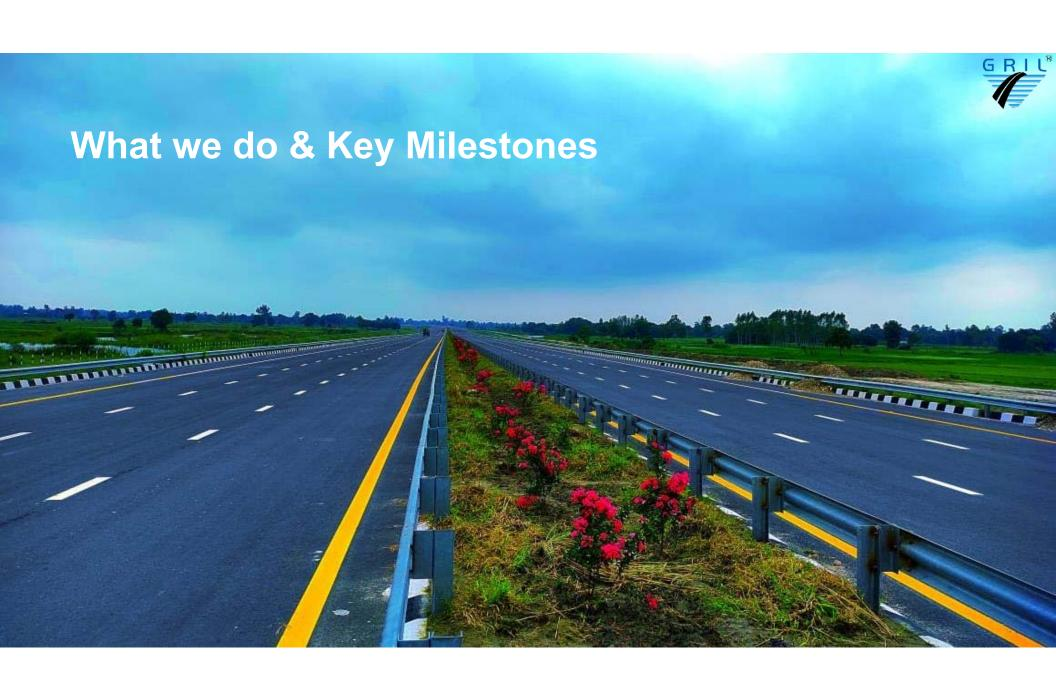


Order book as on 31st March 2023 is Rs 1,95,294.46 Million











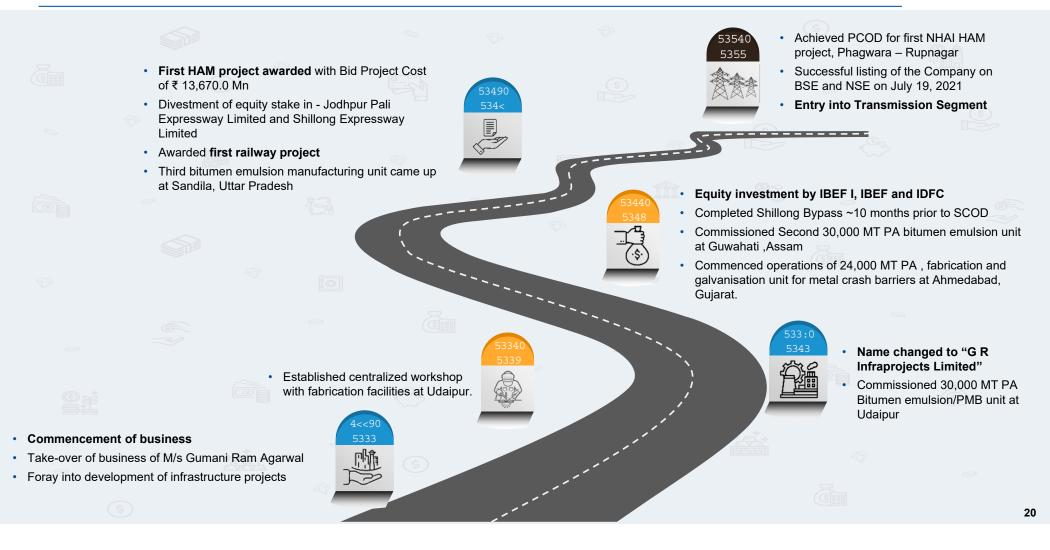




WORK



Key Milestones





Overview – GRIL Snapshot

An Integrated EPC Company, with proven track record of timely project execution over last 25 years.









8000+ plant & equipment



16,000+ employees



Dedicated repair & maintenance workshop



Rating AA (Stable)
CRISIL & CARE

GRIL

Our Clients





















ಬೆಂಗಳೂರು ಮೆಟ್ರೋ ರೈಲ್ ನಿಗಮ ನಿಯಮಿತ BANGALORE METRO RAIL CORPORATION LIMITED







Committed to growth, with purpose



Construction

We understand the nations need, design it through perfection and build it to dreams

Finance & Governance

We drive business performance through disciplined financial management and governance





Environment

We show our care for the environment through CSR initiatives

Communities & People

We bring benefits to all communities that work with us and nurture a place to grow



Strong Board with diverse experience





Vinod Kumar Agarwal : Chairman and Wholetime Director

He has over 25 years of experience in the road construction industry. He has been a Director on our Board since incorporation of our Company and has been instrumental in the growth of our Company. He looks after the strategy and policy formulation for our Company and liaises with various departments of the Government and also manages various processes in our Company.



Ajendra Kumar Agarwal : Managing Director

He holds a bachelor's degree in civil engineering from Jodhpur University and has experience of over 25 years in the road construction industry. He is responsible to administer the overall functioning of our Company. He heads the in-house design team and is actively involved in continuous value engineering using the latest specifications and methodologies.



Vikas Agarwal : Wholetime Director

He holds a bachelor's degree in commerce from Mohanlal Sukhadia University, Udaipur. He has over 15 years of experience in the road construction industry. He is responsible to look after the functioning of running projects and plays an instrumental role in digital transformation of our Company.



Kalpana Gupta: Non-Executive Independent Director

She is an associate of the Indian Institute of Bankers. In addition, she has been certified by the National Institute of Securities Markets for the completion of the securities markets foundation certification examination, mutual fund distributors certification examination, and the retirement adviser certification examination. She has prior experience of over 34 years in the banking sector and was most recently associated with Punjab National Bank as general manager.

Strong Board with diverse experience





Rajendra Kumar Jain : Non- Executive Independent Director

He holds a bachelor's degree in commerce from Rajasthan University and a master's degree in commerce (specialising in business administration) from Maharshi Dayanand Saraswati University, Ajmer. He is also a fellow of the Institute of Company Secretaries of India. He has over 17 years of experience as a practicing company secretary.



Desh Raj Dogra: Non-Executive Independent Director

He holds a bachelor's and a master's degree in science from Himachal Pradesh University and a master's degree in business administration from University of Delhi. He is also a certificated associate of the Indian Institute of Bankers and has over 37 years of experience in the financial sector, mainly in the areas of banking and credit rating. He was associated with Dena Bank for 15 years and has retired as a Managing Director and Chief Executive Officer of CARE Ratings.



Rajan Malhotra: Non-Executive Independent Director

He is aged 66 years, qualified as B.Tech (Mech.) and has over 42 years of experience in the Engineering and Construction Industry. He has worked with L& T for over 40 years, in various capacities, in India Brief Profile and overseas. He was Advisor to the MD & CEO, in his last appointment, before he took retirement. He had headed Larsen & Toubro's construction business for Northern India, based in Delhi. Mr. Malhotra also looked after corporate affairs for the company's business in Delhi.



Chander Khamesra: Non-Executive Independent Director

He holds a bachelor's degree in commerce and a master's degree in business administration (executive) from the Mohanlal Sukhadia University, Udaipur. He has 21 years of experience in the jewellery industry. In addition to our Company, he is currently on the board of directors of Mayura Jewels (India) Private Limited.

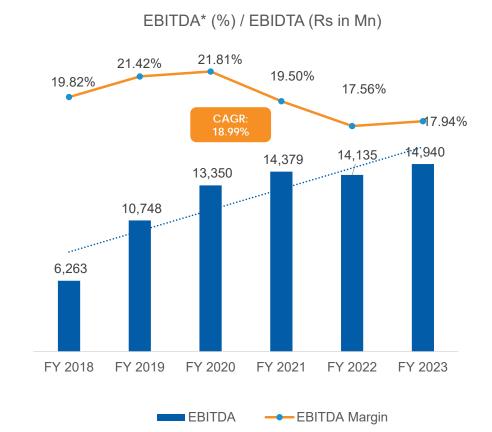




Overview- Historical Financial Data



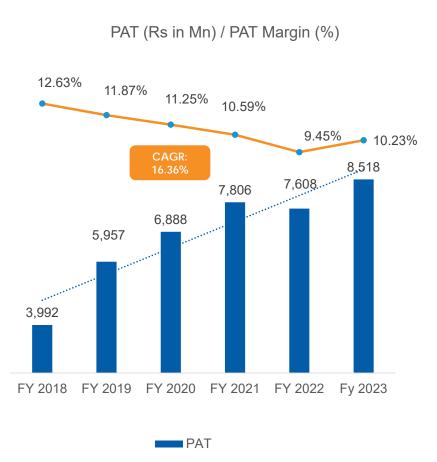




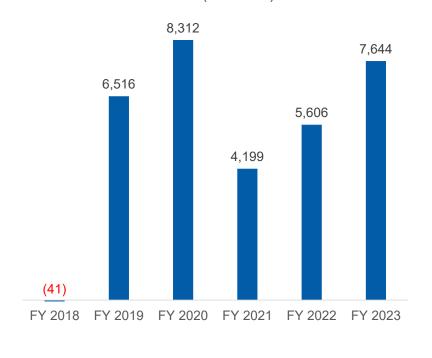
*Margin has been calculated basis total income All data on Standalone basis



Overview- Historical Financial Data



Net Cash Flow (Used In)/ from operating Activities (Rs in Mn)



■ Net Cash From Operating Activities

*Margin has been calculated basis total income

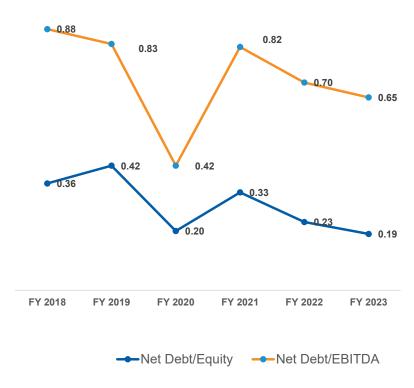
All data on Standalone basis



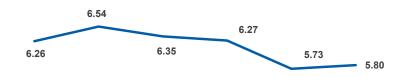
29

Overview- Historical Financial Data

Net Debt/ Equity & Net Debt /EBITDA



Fixed Assets Turnover Ratio





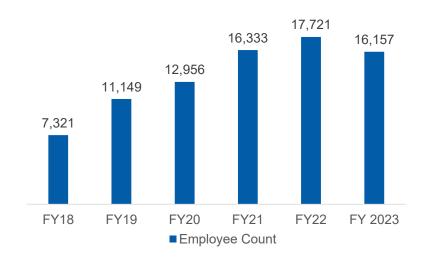
All data on Standalone basis



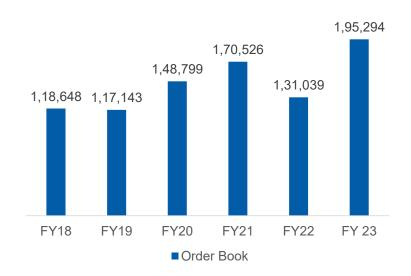
30

Overview- Historical Operational Data

Employee Count



Order Book* (Rs.in Mn)



*excluding GST



Strong focus on Quality Execution



Design and engineering (Centralized): Continuous improvements are made on the designs in coordination with the Project Management Team (PMT)



Manufacturing (In-house across the country): Supply is synchronized with site progress and product specifications are finalized by PMT



Service Delivery Excellence



Quality control (ISO 9001:2015, ISO 140001:2015 & ISO 45001:2018 certifications): Coordinates with quality team to rectify defects at the earliest



Procurement (Centralized): Procurement manager on-site conveys the material requirements to the PMT and central procurement team



Supply logistics (In-house with GPS tracking and diagnostic tools): Ensures timely delivery of materials in coordination with PMT



On-site Project Management Team: Transfers information on material, manpower, current progress and other aspects to the PMT

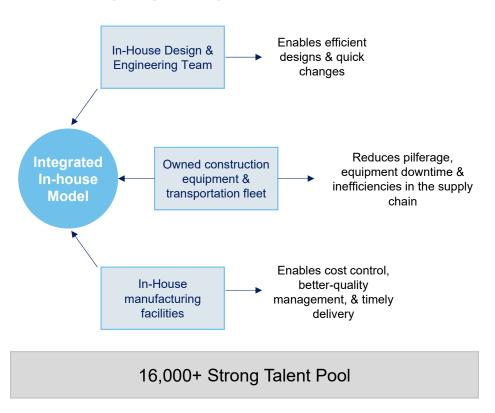


Integration of technology at every step of construction, strong planning & monitoring, clearly defined processes, and digital project management ensures robust **Corporate Governance**.

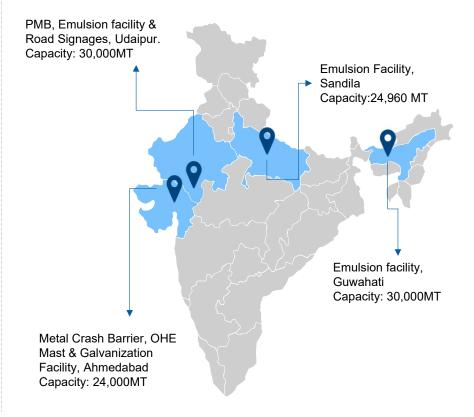



Leveraging operating efficiencies from vertical integration

THREE KEY STEPS IN VALUE CHAIN



IN-HOUSE MANUFACTURING FACILITIES



























G R Infraprojects LimitedGetting People Places, Faster

Company Presentation

Thank You

Anand Rathi, CFO
G R Infraprojects Limited
Second Floor, Novus Tower,
Plot No.18, Sector-18, Gurugram,
Haryana-122015, +91 124 643 5000