



Date: February 08, 2024

BSE Limited 25<sup>th</sup> Floor, P. J. Towers, Dalal Street, MUMBAI – 400 001 National Stock Exchange of India Limited Exchange Plaza, Bandra Kurla Complex,

Bandra (E),

MUMBAI - 400 051

(Company Code: 505714) (Company Code: GABRIEL)

Sub: Disclosure under Regulation 30(2) of SEBI (Listing Obligations and Disclosure Requirements)

Regulations, 2015 ("SEBI Listing Regulations")

Dear Sirs,

We are enclosing herewith the Investors/Result presentation for the quarter ended December 31, 2023, in terms of Regulation 30(2) of SEBI Listing Regulations.

We request you to take the above information on record and kindly acknowledge the receipt.

Thanking you,

Yours faithfully,

For Gabriel India Limited

Nilesh Jain Company Secretary


Encl: a/a

Email Id: secretarial@gabriel.co.in

Registered Office: Gabriel India Limited 29th Milestone, Pune-Nashik Highway, Taluka Khed, Village Kuruli, Distt. Pune 410 501 Maharashtra India T: +91 2135 610700, 610757 www.gabrielindia.com CIN: L34101PN1961PLC015735



# **Gabriel India Ltd.**





### **SAFE HARBOR**

This presentation and the accompanying slides (the "Presentation"), has been prepared by Gabriel India Limited (the "Company"), solely for information purposes and do not constitute any offer, recommendation or invitation to purchase or subscribe for any securities, and shall not form the basis or be relied on in connection with any contract or binding commitment whatsoever. No offering of securities of the Company will be made except by means of a statutory offering document containing detailed information about the Company.

This Presentation has been prepared by the Company based on information and data which the Company considers reliable, but the Company makes no representation or warranty, express or implied, whatsoever, and no reliance shall be placed on, the truth, accuracy, completeness, fairness and reasonableness of the contents of this Presentation. This Presentation may not be all inclusive and may not contain all of the information that you may consider material. Any liability in respect of the contents of, or any omission from, this Presentation is expressly excluded.

Certain matters discussed in this Presentation may contain statements regarding the Company's market opportunity and business prospects that are individually and collectively forward-looking statements. Such forward-looking statements are not guarantees of future performance and are subject to known and unknown risks, uncertainties and assumptions that are difficult to predict. These risks and uncertainties include, but are not limited to, the performance of the Indian economy and of the economies of various international markets, the performance of the auto ancillary industry in India and world-wide, competition, the company's ability to successfully implement its strategy, the Company's future levels of growth and expansion, technological implementation, changes and advancements, changes in revenue, income or cash flows, the Company's market preferences and its exposure to market risks, as well as other risks. The Company's actual results, levels of activity, performance or achievements could differ materially and adversely from results expressed in or implied by this Presentation. The Company assumes no obligation to update any forward-looking information contained in this Presentation. Any forward-looking statements and projections made by third parties included in this Presentation are not adopted by the Company and the Company is not responsible for such third-party statements and projections.



## **TABLE OF CONTENTS**

1 Q3 & 9M FY24 Result Update

- 2 Corporate Overview
- 3 Business Overview

4 Strategy Going Forward

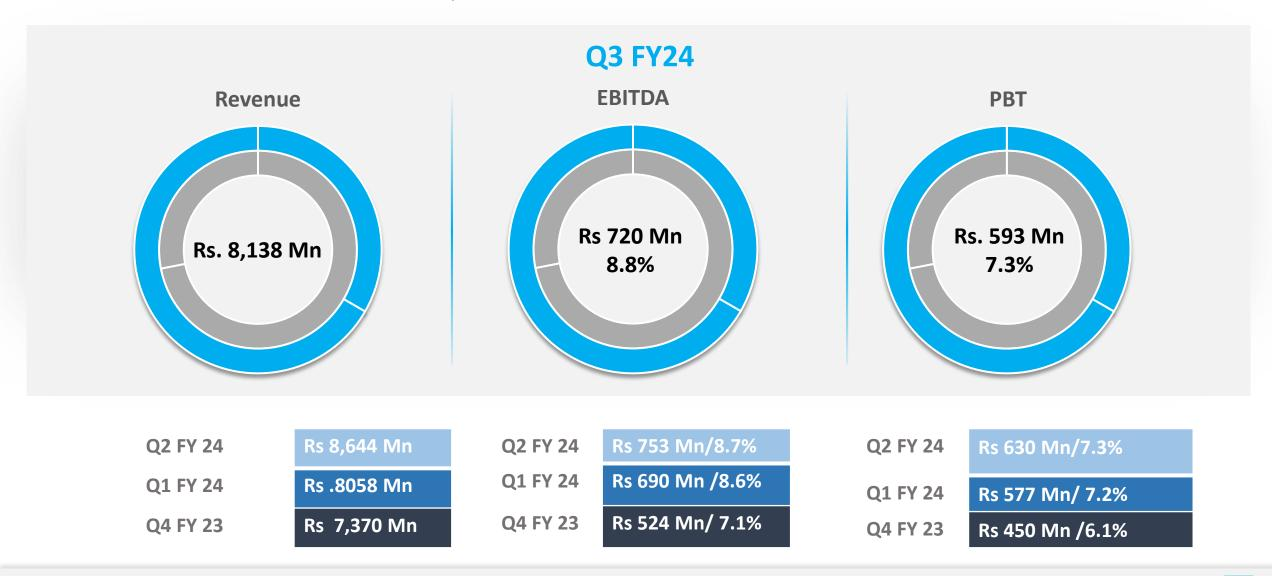




Q3 & 9M FY24 Result Update



# FINANCIAL HIGHLIGHTS – Q3 FY24





# FINANCIAL HIGHLIGHTS – Q3 FY24

#### Revenue

Rs. 8,138 Mn

Q3 FY'23: 7,110 Mn (+14.6%)

Q2 FY'24: 8,644 Mn (-5.8%)

#### **EBITDA**

Rs. 720 Mn (8.8%)

Q3 FY'23: 514 Mn (+40.08%) Q2 FY'24: 753 Mn (-4.38%)

#### **PBT**

Rs. 593 Mn (7.3%)

Q3 FY'23: 392 Mn (+51.2%)

Q2 FY'24: 630 Mn (-5.8%)

#### **Balance Sheet**

Net Cash position of Rs. 2138 Mn

#### **Cash Flow**

Cash Flow from operations to the tune of Rs. 266 Mn as compared to Rs. 231 Mn inflow in Q2 FY24

### Capex

Capex incurred during the period Rs. 172 Mn



## FINANCIAL HIGHLIGHTS – 9M FY24

#### Revenue

Rs. 24,840 Mn

As compared to Rs. 22,348Mn in 9M FY23 (Y-o-Y 11.1%)

#### **EBITDA**

Rs. 2,162 Mn (8.7%)

As compared to Rs. 1,613 Mn in 9M FY23 (Y-o-Y 34.0%)

#### **PBT**

Rs. 1,800 Mn (7.2%)

As compared to Rs. 1329 Mn in 9M FY23 (Y-o-Y 35.4%)

### **Balance Sheet**

Net Cash position of Rs. 2,138 Mn

#### **Cash Flow**

Cash Flow from operations to the tune of Rs. 983 Mn as compared to Rs. 213 Mn inflow in 9M FY23

### Capex

Capex incurred during the period Rs. 500.2 Mn



## **FINANCIAL TRACK RECORD**

P&L (Rs. Mn)	Q3 FY24	Q3 FY23	YoY	Q2 FY24	QoQ
Revenue from Operations	8,138	7,110	14.5%	8,644	-5.9%
Gross Margin (%)	25.5%	24.4%	1.1%	24.7%	0.8%
EBITDA Margin (%)	8.8%	7.2%	1.6%	8.7%	0.1%
Net Margin (%)	5.3%	4.1%	1.2%	5.4%	-0.1%

FY23	FY22	YoY
29,717	23,320	27.4%
23.7%	23.4%	0.3%
7.2%	6.3%	0.9%
4.5%	3.8%	0.7%

Balance Sheet (Rs. Mn)	9MFY24	9MFY23	FY23	FY22
Net worth	9,560	8,380	8,703	7,668
Gross Debt	100	115	112	129
Liquid Investments	2138	2,172	2,984	2,791
Fixed Assets	4,678	4,271	4,407	4,027

<b>Key Performance Indicators</b>	Q3 FY24	FY23	FY22
Net Working Capital (days)	24	18	17
ROIC (%)	32.1%	31.3%	26.1%
Cash Flow from Operations Inflow/(Outflow)	266	1,364	950

### **Comparison Highlights**

### QoQ

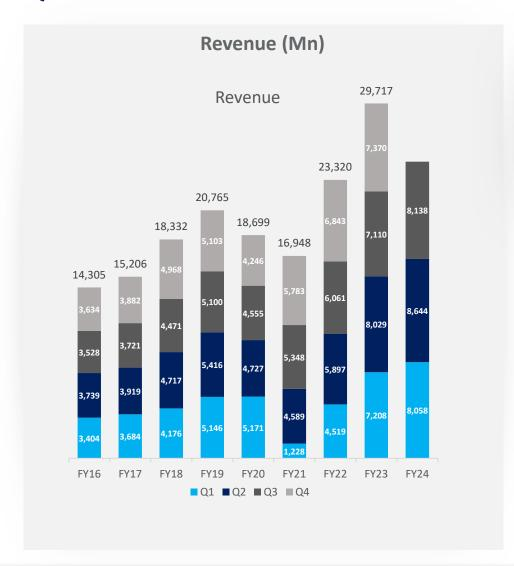
- Revenue: Decr. By 506 Mn
  OEM Sales Mix decrease By 0.9%
- Gross Margin Decr. By -66 Mn Core 90 Saving
- **EBITDA Margin decr. By -33 Mn**
- Net Margin Decr By -39 MN

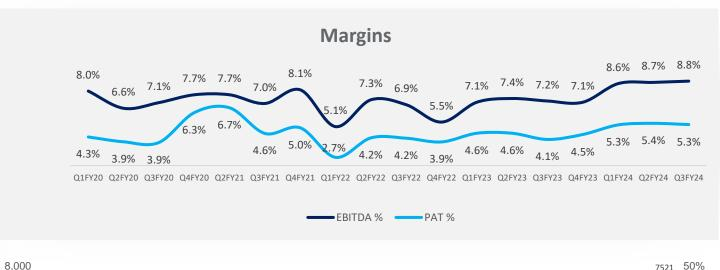
#### YoY

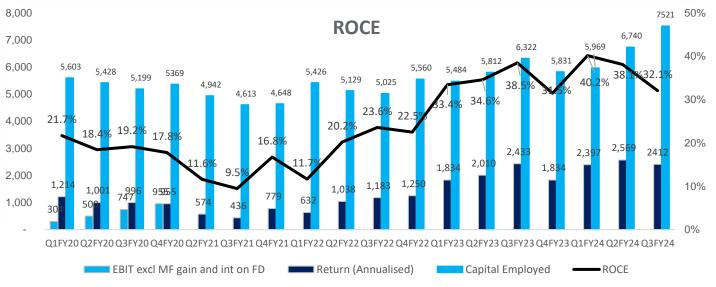
- Revenue: Incr. By 1028 Mn
- OEM Sales Mix increase By 2.7%
- Gross Margin Incr. By 339 Mn Core 90 Saving
- EBITDA Margin incr. By 206 Mn
- Net Margin Incr. By 138 MN



## **QUARTERLY PERFORMANCE TREND**









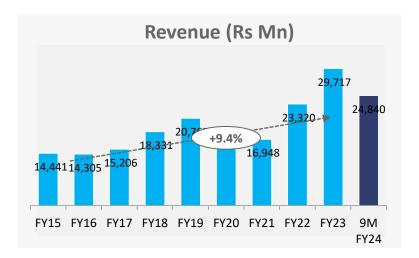
## **PROFIT & LOSS STATEMENT**

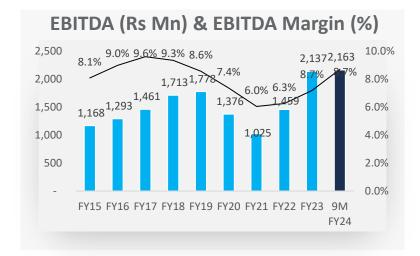
Doubles I Do May	O2 FV24	02 FV22	VoV	02 FV24	0.00	EV/22	EV/22	
Particulars (Rs. Mn)	Q3 FY24	Q3 FY23	YoY	Q2 FY24	Q-o-Q	FY23	FY22	Y-o-Y
Revenue from Operations	8,138	7,110	14.5%	8,644	-5.9%	29,717	23,320	27.4%
Raw Material	6,066	5,377		6,507		22,688	17,863	
Employee Expenses	522	473		542		1,831	1,597	
Other Expenses	830	745		843		3,061	2,401	
EBITDA	720	514	40.1%	753	-4.3%	2,137	1,459	46.4%
Other Income	28	18		31		174	262	
Interest	10	13		10		46	43	
Depreciation	144	127		141		486	414	
PBT	593	392	51.3%	630	-5.8%	1,779	1,265	40.7%
Tax	164	101		161		456	369	
PAT	429	291	47.5%	470	-8.4%	1,324	895	47.9%
EPS	3.0	2.0		3.3		9.2	6.2	

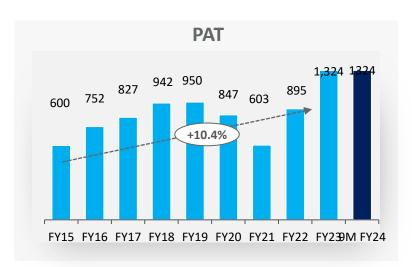
Note: Foreign Exchange Fluctuation(Net) is part of other Income.

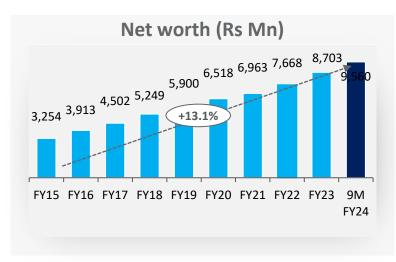


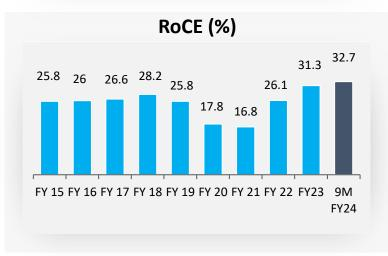
### FINANCIAL TRACK RECORD

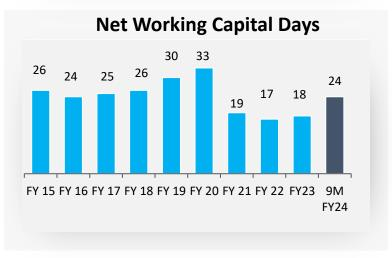








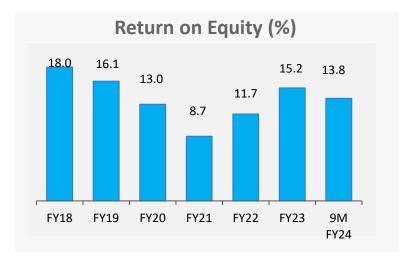


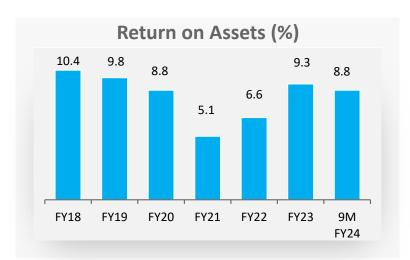


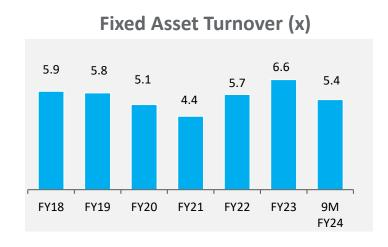
^Note: Financials for FY17-23 as per IND-AS

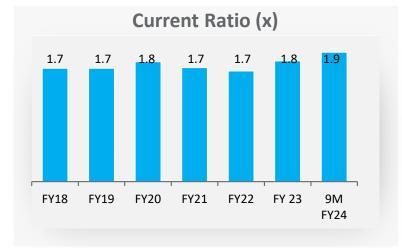


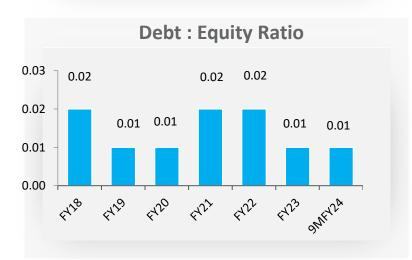
### **KEY RATIOS**

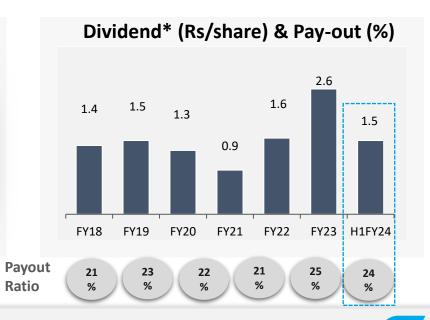






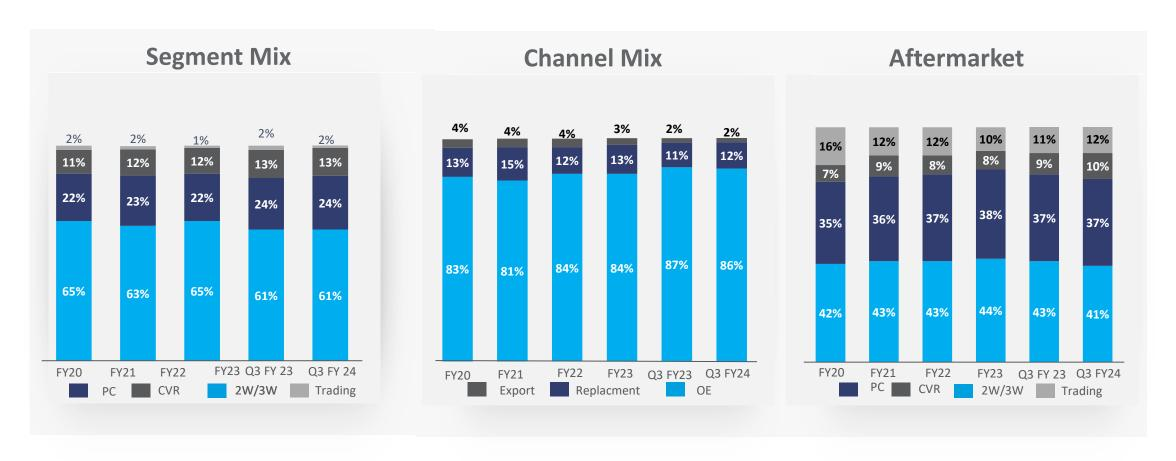








# **REVENUE MIX (INC. TRADING)**





### **BALANCE SHEET**

Assets (Rs. Mn.)	Dec-23	Sep-23	Mar-23	Mar-22
Non-current assets	5,386	5,180	4,857	4,458
Current assets	9,635	10,122	9,423	9,073
Total Assets	15,021	15,302	14,280	13,531

Equity and Liabilities (Rs. Mn.)	Dec-23	Sep-23	Mar-23	Mar-22
Equity	9,560	9,347	8,703	7,668
Non-Current Liabilities	514	346	384	403
<b>Current liabilities</b>	4,947	5,609	5,193	5,460
Total Equity and Liabilities	15,021	15,302	14,280	13,531

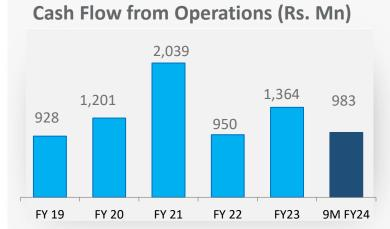
- Net Cash stood at Rs 2,138 Mn at the end of Dec.23
- Net Working Capital Days at 24 as compared to 18 last year
- Capex for 9MFY24 to the tune of Rs. 500.2 Mn

### **Capex for FY23**

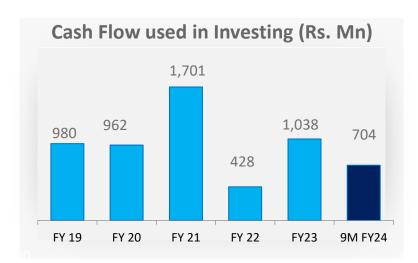
- Hosur NEST, Fanuc Robo Drill, Damping Force Testing, Electro Dynamic damper, Washer spring feed Assembly, Sustainability
- Chakan Expansion Spinning Machine, Chrome grinder Machine, Chennai Land
- Khandsa Expansion for MSIL



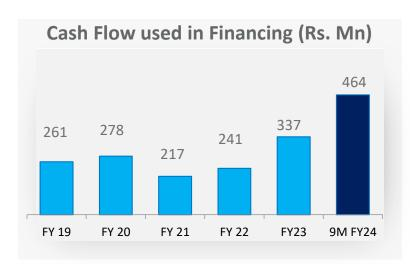
### **CASH FLOWS**

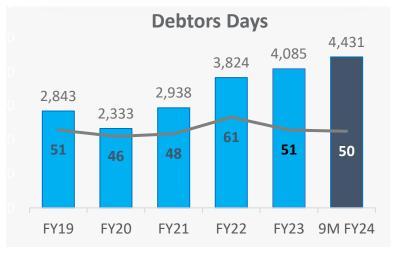








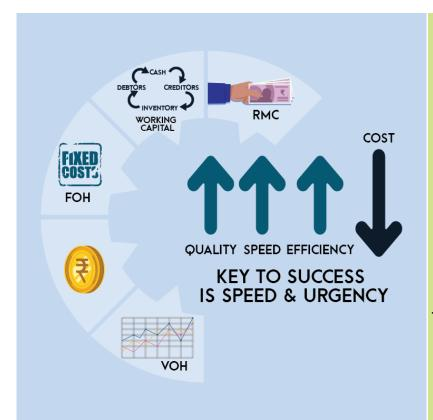


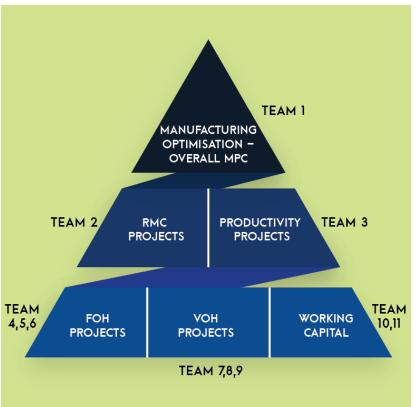


FY 21 - Days calculation basis 274 days (July 20 to Mar 21)



# **CORE 90 (COST REDUCTION IN 90 DAYS)**







### **CORE 90 COST REDUCTION DRIVE**



### **VISION 2025**





# **OUR STRATEGIC BUSINESS DRIVERS**



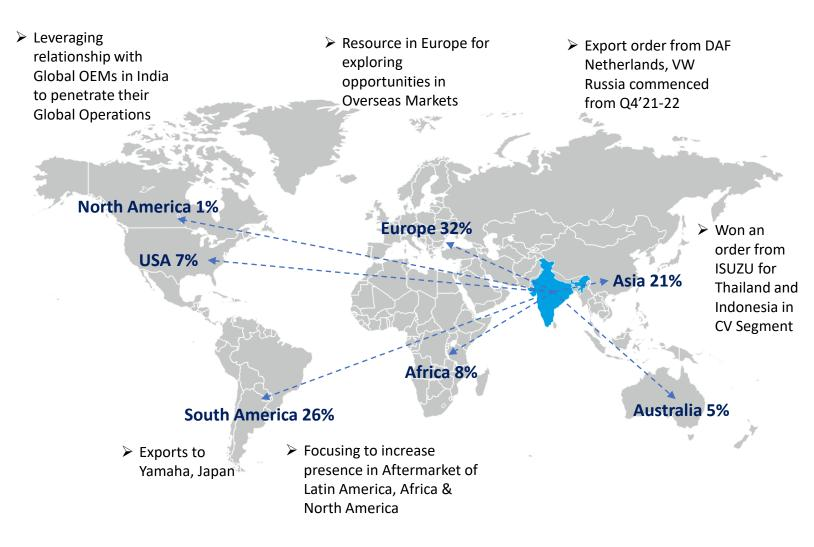


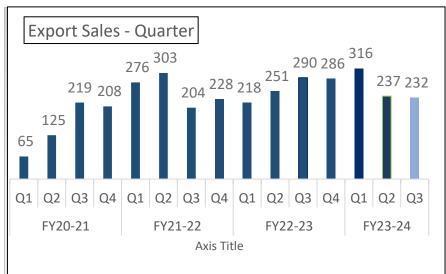


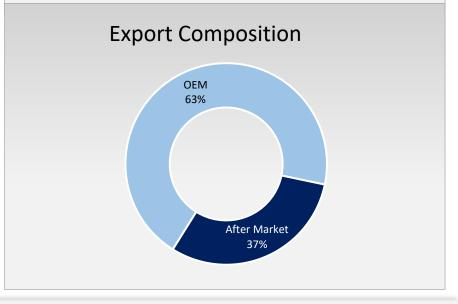




### **CREATING GLOBAL PRESENCE THROUGH EXPORTS**









# **OUR STRATEGIC BUSINESS DRIVERS**











# YTD SEGMENT PERFORMANCE – 2W&3W (INCL. AM)

#### **Performance**

• The main drivers of growth included initiatives to enhance market share with key customers like TVS, Bajaj and EV OEM, increased focus on developing new products in EV and premium category, and the notable acceptance of end products in the market.

#### **Recent Launches**

- Ather Rizta
- OLA S1 Air/S1X/S1X+/Gen2
- Gogoro PUZ, Ather 450S, TICM Montra L5

### **Market Update**

- As per SIAM data, the 2W sales grew by 19 % YoY and 3W grew by 13.4%
   YoY respectively in Q3 FY23-24 compared to Q3 FY22-23
- In 2W segment, Scooters grew by 25.4%, Motorcycles grew by 16.3% & Mopeds grew by 23.7% in Q3 FY23-24 compared to Q3 FY22-23.

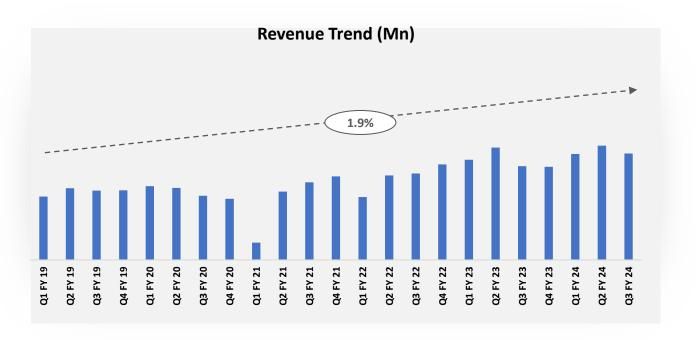
### **Future Development**

- EV OLA M/c, Ather ,River, TICM, Lectrix
- 2W- TVS, REM, Suzuki, Bajaj, Piaggio
- 3W Bajaj, TVS,

#### **Top 3 Customers**

TVS Motors, Yamaha, Bajaj Auto







# GABRIEL INDIA LTD: WELL- ENTRENCHED AMONGST ALL 2W/3W EV PLAYERS







**AMPERE** 

By GREAVES















#### **GIL Presence Top Selling Models**

Ola S1 Pro

TVS iQube



Bajaj Chetak



Ather 450x



Ampere Magnus EX



Joy e-bike Glob

Source: zecat.in/ev-sales-report-december-2023

21.37%

Highest EV Sales in Uttar Pradesh in the month of Dec'23

Source: jmkresearch.com

**73%** 

**GIL SOB** 2W sales Q3, FY 23-24) **7%** 

**GIL SOB** 3W sales Q3, FY 23-24) 40%

GIL growth - EV-2W Q3 FY24 w.r.t Q3 FY23 60%

GIL growth - EV-3W Q3 FY24 w.r.t Q3 FY23



# YTD SEGMENT PERFORMANCE - PASSENGER VEHICLES(INCL. AM)

#### **Performance**

- Growth in UV/Van segment at 34 % against market growth of 26%
- Degrowth in Passenger car segment at 5% against market degrowth of -17%

#### **New Program**

- Maruti Suzuki: Jimny
- Stellantis: Electric Citroen C3

### **Market Update**

 As per SIAM data, the sale of Passenger Vehicles grew by 26 % in Q3 FY24 over the same period last year

### **Future Development**

VW (1), TML (4), Stellantis (2), MSIL (3)

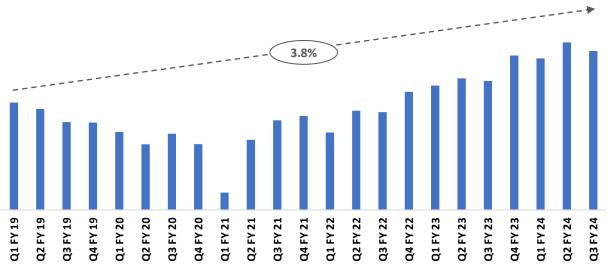
### **Top 3 Customers**

Maruti Suzuki, Volkswagen, Mahindra & Mahindra

25% % to Total Sales

24% Market Share







### **GABRIEL PRESENCE: UTILITY VEHICLES**

Chakan & Khandsa Manufacturing Facility:

**R&D** Centre: Pune

Product Portfolio: McPherson struts,

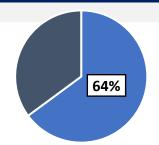
Gas Shock Absorbers.

**Steering Dampers** 

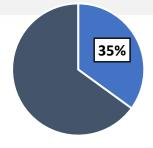
Commenced the technology of FSD (Frequency Selective Damping) in damper supplies for key customers

Share of Utility Vehicle sales in Gabriel Passenger Vehicle business ~65%

Gabriel India Share of **Business in Total Utility** Vehicle Sales `35%



Utility Vehilce



■ SOB - GIL ■ Others



Volkswagen Taigun



Mahindra XUV 700



Suzuki Brezza (New)



Skoda Kushaq





Toyota Hyryder



Mahindra Thar



Mahindra Bolero



Suzuki Grand Vitara



Suzuki Jimny



# YTD SEGMENT PERFORMANCE – COMMERCIAL VEHICLES (INCL. AM & RAILWAYS)

#### **Performance**

CV segment grew by in Q3 FY24 as compared to Q3 FY23

### **New Program**

Mahindra – UPP -G1 , E Jeeto & 3W , TML – Coral , 55T (High Damping force Dampers) , VECV Titan LCV EV Dampers , TVS – 4W

### **Market Update**

- As per SIAM data, the overall commercial vehicles segment grew by 6% in Q3 FY24 as compared to Q3 FY23
- Medium & Heavy Commercial Vehicles (M&HCVs) sales grew by 4% YoY and Light Commercial Vehicles (LCVs) grew by 9% YoY in Q3 FY24

### **Future Development**

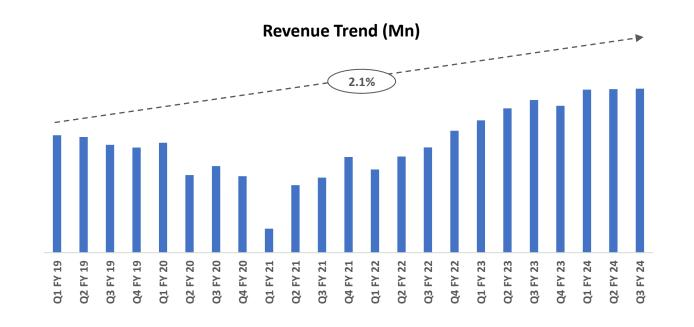
- Fuso Japan , New EV customers & Volvo
- DAF Axle Dampers (High Damping force Dampers)

### **Top 3 Customers**

• Tata Motors, Mahindra & Mahindra, Ashok Leyland

11% % to Total Sales

89% Market Share





## **GABRIEL PRESENCE- RAILWAYS**

### **Damper for Various Bogie of Railroad**

Manufacturing Facility: Chakan, Pune

R&D Centre: Pune


Product Portfolio: Damper for Rajdhani/Shatabdi Coach, ICF

Conventional coach, EMU/MEMU Coach &

**Diesel Locomotive** 

1<sup>st</sup> Indigenous Company to develop damper for Rajdhani/ Shatabdi Coach(LHB)

& Vande Bharat Coach



### **New Damper Introduced**







**ELECTRIC LOCOMOTIVE** 

# **Key Railway Customers**





















### **AFTERMARKET**

# Strong Brand Equity

- Brand "Gabriel" synonymous with shock absorbers
- Leadership since 62 years with market share > 40%

# **Extensive Distribution Network**

- 10 CFA locations & 700+ dealer network
- ~25,000 + retail outlets supported by effective sales force
- Present in the aftermarket segment across six continents

### Recent Highlights

- Achieved 3% growth over Q3 22-23. Sale Q3 (23-24) - 1042 MINR
- Achieved 8% growth over YTD
   Dec 22-23. Sale YTD Dec (23-24)
   3208 MINR
- Completed successfully 4 IT Enablement projects

# Widest Product Range

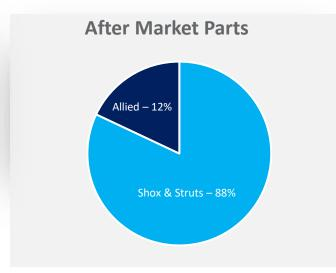
- Only Company present in all the segments i.e. TW, PC, CV
   Railways
- Launched 269 SKU's YTD Dec 23-24.
- More than 1312 SKUs launched in last 5 years
- Continuous focus on expanding Product Portfolio

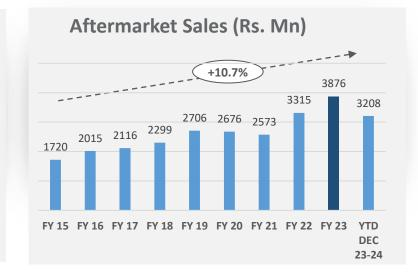
# **Presence Through Allied Products**

- Leveraging Brand
   Gabriel & Distribution
   Network for Allied
   products.
- 20 New Product lines launched successfully in recent years & 1 NPL are in pipeline.

#### **Focus Areas & Outlook**

- Develop more products for the core segment
- Increase sales through national channels
- Major focus in B & C class towns
- Leveraging Brand Gabriel by launching new product lines
- Emphasis on Elite Workshop Programme in 23-24 to strengthen the brand
- 4 IT projects Successfully implemented, 2 are in pipeline.
   Target to become 100% IT enabled in next 2 years
- Focus on Latin American & African markets for Quantum growth in Export's sales







# **OUR STRATEGIC BUSINESS DRIVERS**











# **MERGER & ACQUISITION**

Product diversification is one of the important levers in both de-risking our business and also improving shareholders value



- Gabriel India is the flagship of the ANAND
  Group. From being a single-product company in
  1961, Gabriel India has transformed itself to
  become the most-trusted ride control products
  brand in India.
- Gabriel is also the leading manufacturer of shock absorbers for new generation vehicles in the 2 & 3-wheeler segment in India, including EVs.






 Founded in the Netherlands in 1946, with over 700 life patents and a global market share of approximately 25%, Inalfa Roof Systems is a \$1.5 billion company, leading in roof systems technology and solutions, delivering roof systems to almost every major car and truck manufacturer in the world.



# **IGSSPL PLANT READINESS**










# **OUR STRATEGIC BUSINESS DRIVERS**











# GABRIEL EUROPE ENGINEERING CENTRE (GEEC)

- **Competence Centre for knowledge transfer and training**
- Centre of Excellence aiming to become Best in Class on Global Suspension Market
  Joint development of Gabriel Next Generation Technologies with GIL R&D and global external partners
- Located at Thor Park in Genk, Belgium





## GABRIEL PUNE TECH CENTRE: "IGBC" CERTIFIED GREEN BUILDING







# GABRIEL TECH CENTRE: POWERING OUR FUTURE, DRIVING POSSIBILITIES



Chakan

<u>Technology Collaboration:</u>







Hosur

### <u>Technology Collaboration:</u>

Yamaha Motor Hydraulic System Company Limited (formerly SOQI), Japan

- ➤ In-house facility for customers for ride tuning of vehicles
- Advanced damper technology for the enhanced user experience
- CO2 footprint reduction through product light weighting and use of green technologies
- Virtual analysis for structural durability assessment of components
- Implementation of product life cycle management (PLM) to increase the reuse of existing components & to improve productivity
- NVH measurement and reduction techniques to address noise issues in the new generation vehicles




### **ACHIEVING ENGINEERING EXCELLENCE**

Designed & Developed Remote
Canister Shock Absorber

Shock Absorbers with Floating Piston

Shock Absorber with Hollow Piston Rod

Robotic Assembly line



Laser Welding Technology, Friction Welding Technology, Water based Autophoretic Paint System

Adjustable Electronic-Hydraulic Shock Absorber for a leading SUV vehicle in Aftermarket

Zero Discharge Chrome Plating

Shock Absorbers for High Speed Railway Trains – LHB & Vande Bharat Coaches

### **Many Firsts**



## **AWARDS AND ACCOLADES**



Award from **Bajaj** for Platinum Rating for Delivery and Quality



# **AWARDS AND ACCOLADES**



Won **CII TCM Award** in "**Manufacturing Champion**" Merit Category



Won **CII TCM Award** in "Sustainability Champion" Merit Category





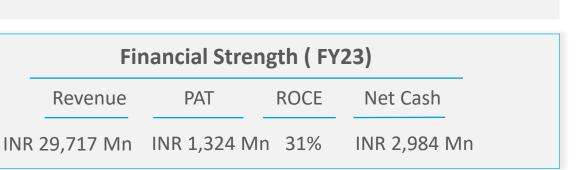
**Corporate Overview** 



# **GABRIEL AT A GLANCE**

#### **Corporate Profile**

- Incorporated in 1961
- Pioneer of Ride Control Products in India with state-of-the-art integrated operations
- Strong R&D focus, employing 60 specialists, highest in the industry
- Experienced, professional management team and Board of Directors
- Marquee clientele across all vehicle segments
- Market Leadership in Aftermarket
- Impetus on Sustainability and Environment: 1,726 MT reduction in carbon footprint since FY12. 12% of power from renewable sources from 0% in FY14
- Consistent dividend track record since FY 85-86







## **Key Metrics**

500+

**New Product Additions** 

7+3 (satellite plants)

Manufacturing Plants

25

Countries of Presence

75 (6 Granted)

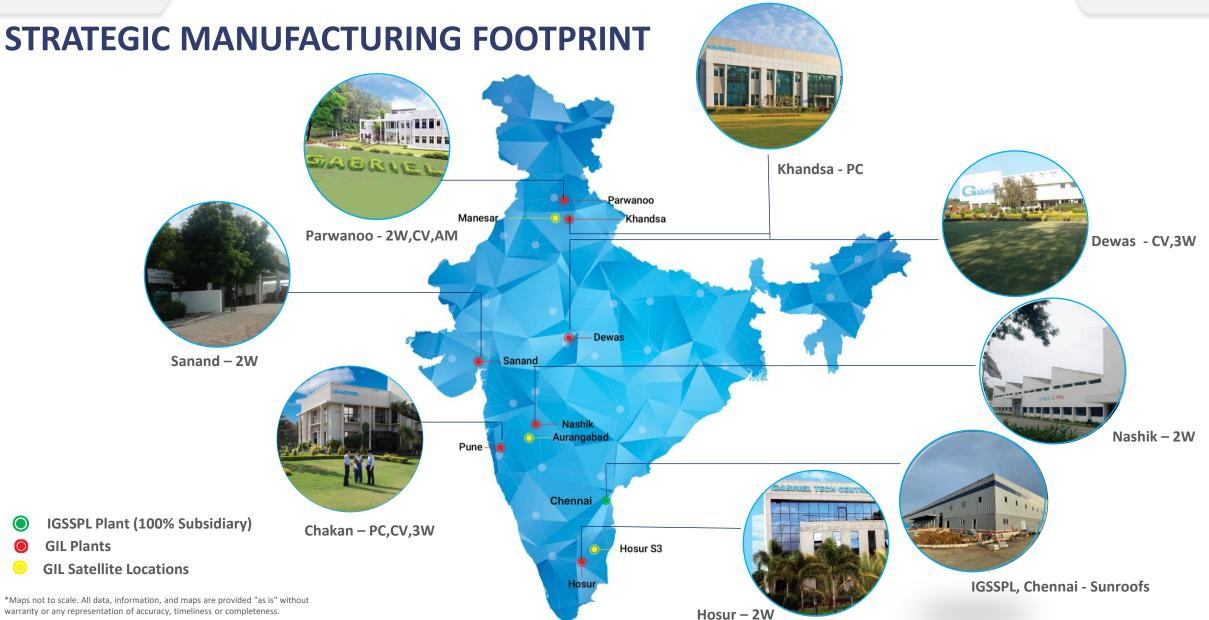
664

Distributors

4,466

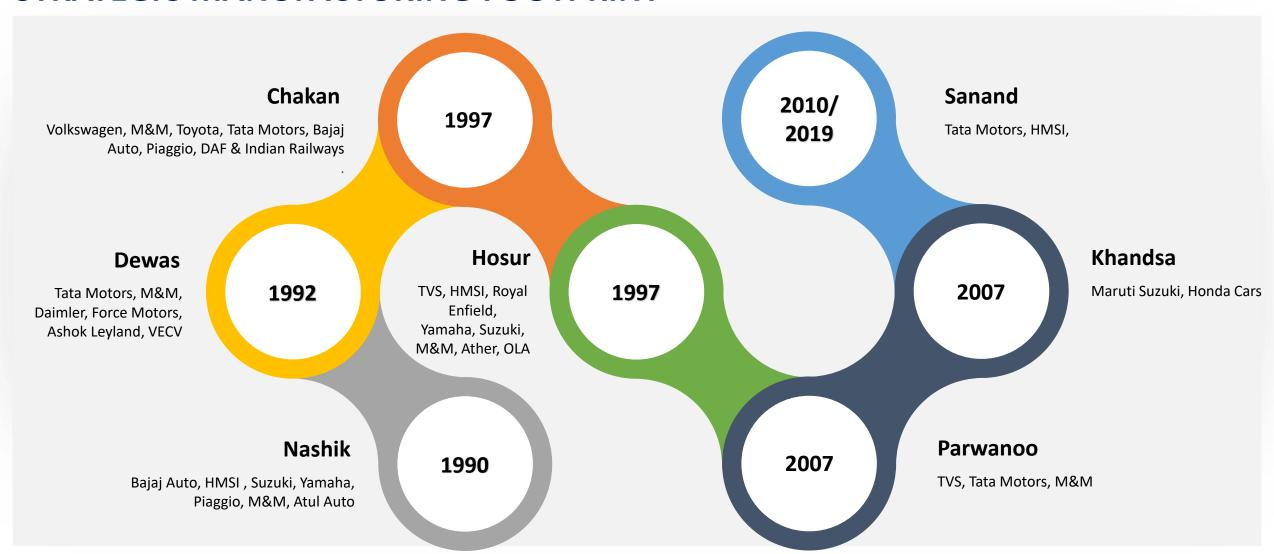
Employees (Average)







# STRATEGIC MANUFACTURING FOOTPRINT





# **COMPETITIVE ADVANTAGES**

#### **Strong Parentage of Anand Group**

- Flagship company of ANAND Group, a one-stop solution provider for customers
- Leverage partnerships, systems, processes, governance and sustainability frameworks

#### **6 Decades of Presence**

- Home grown ('Atmanirbhar') player
- Leverage huge knowledge database and highly experienced team
- · Sustainable practices demonstrated with strong culture and customer-oriented approach

#### Strong Focus on R&D and **Technology Partnerships**

- Best-in-class R&D facilities in the country with 60 specialists providing customized solutions
- · End-to-end capabilities from design, development, testing and validation
- Association with global technology partners



- 7 state-of-the-art facilities in proximity to OEMs ensures just-in-time supply as per demand while rationalizing logistics costs
- Providing best quality products at reasonable cost

#### **#1** Brand in Aftermarket

- Leadership with market share of >40% in India
- Strong brand recall
- Logistics network comprising 664 dealers and 12,000 retailers

#### **Long Standing Client Relationships**

- Only player with meaningful presence across all vehicle segments: 2/3W, PC, CV and Railways segments
- Diversification across products, customers and geographies





# **RELATIONSHIPS WITH MARQUEE OEM CUSTOMER BASE**

# 2/3 Wheelers **BAJAJ** HONDA Benelli PIAGGIO VEHICLES PVT. LTD. **Mahindra** ROYAL **ENFIELD SUZUKI AHAMAY** TVS (A) ATHER **OLA** ELECTRIC







## **SAFETY FOCUS**



- Collaboration for training with British Safety Council
- Dexterity Centre for induction training
- App Based abnormality reporting
- Online work permit monitoring

#### **Standardization:**

SOPs clearly defined > for activities with Operational Safety controls

#### Communication

Ensuring SPOC at different levels of hierarchy

### Training & Skill Development

Developing skill to ensure adherence to safety while working

# **Continual Improvement**

Improvising existing methods to enhance safety

#### **Technology**

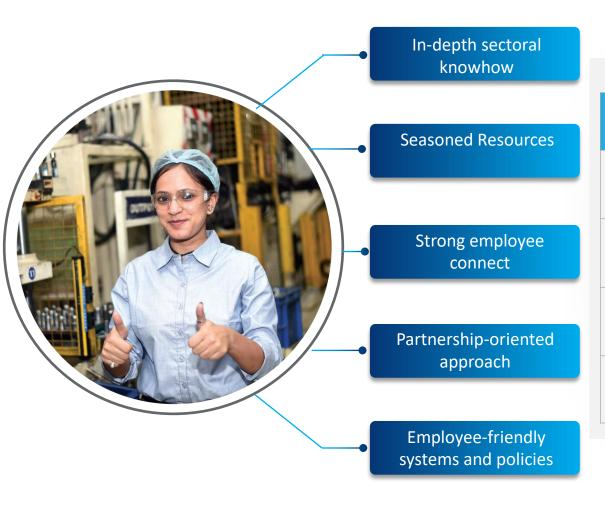
Using technology to reinforce safety aspects while working

# R&R and Consequence management

To inculcate positive safety culture



# **HUMAN RESOURCES**



Key Metrics	Mar' 23	Mar' 22	Mar' 21	Mar' 20	Mar' 19
Revenue per employee (Rs Cr)	0.66	0.61	0.43	0.51	0.53
Average employee experience (person years)	8.0	8.0	9.0	8.0	7.0
Investment in training programmes (Rs Cr)	1.94	1.05	0.42	2.21	1.45
Employees covered under training programmes (%)	70%	73%	78%	80%	65%



# "GREAT PLACE TO WORK" – FIVE CONSECUTIVE YEARS

#### 2019

 Rank #90 among Top 100 Companies to work for in India

#### 2017

- Ranked #2 in Auto & Auto Component Industry
- Rank #52 among Top 100 Companies to work for in India

#### 2015

- Ranked #2 in Auto Component Industry
- Rank #43 among Top 50 Companies to work for in India

#### 2018

- Rank #89 among Top 100 Companies to work for in India
- Ranked in Top 25 workplaces in manufacturing in India

#### 2016

- Ranked #3 in Auto Component Industry
- Rank #70 among Top 100
   Companies to work for in India

#### 2012

- Ranked #3 in Auto Component Industry
- Recognized among the Best Companies in its Industry











# **SUSTAINABILITY MISSION**



# **Mission**

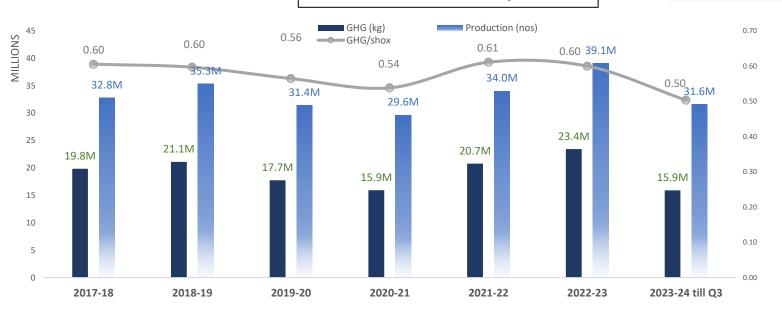
TO BE CARBON & WATER NEUTRAL BY 2025 WITH ZERO WASTE TO LANDFILL



#### **Gabriel Carbon Footprint**

# **SUSTAINABILITY**






- Using energy efficient equipment's such as 3 5-star air conditioners, LED lighting, at least 3 star rated motors, transformers, air compressors
- The contribution of renewable energy is 20% in FY24 Q3, in plant operations. Open Access Group Captive power supply continues to be in operation with Solar at Chakan plant and with Wind at Hosur plant. To further increase the share, Open Access Solar Group Captive at Hosur has been added since May 23 and rooftop solar is installed at Nashik plant (new store building) & planned at Hosur (new store building). Also, Nashik has invested in group captive solar power plant to source renewable power and await commissioning.
- **Energy Efficiency:** Reduction in energy losses through technology application like variable speed drives, optimization of process parameters affecting energy consumption, idling timers, elimination of compressed air leakages has been done.
- IoT: For better insight into the energy consumption in plant operations, IoT based software has been implemented across the company
- Renewable Energy: A total of 1.9 MWp of rooftop solar and 3 MW of Open Access Group Captive Wind & Solar Energy is currently operational. With commissioning of Hosur rooftop solar and Nashik Group Captive, Gabriel will have a total of 2 MWp of rooftop solar & 4.5 MW of group captive energy.
- **Zero Waste To Landfill:** Out of 7, we have achieved Zero waste to Landfill status for 6 sites located at Nashik, Hosur, Parwanoo, Khandsa, Dewas & Sanand, WIP for achieving ZWTL at Chakan plant. ZWTL achieved for Nashik in Q3.
- Rainwater Harvesting: Rainwater harvesting completed at 5 out of 7 plants. Khandsa & Dewas in progress



# **Annual Report 2022-23 BRSR**



# Gabriel India Reports its first BRSR in its Annual Report for 2022-23

Considering, reporting of company's performance on sustainability related factors as vital as reporting on financial and operational performance, SEBI vide its circular SEBI/HO/CFD/CMD-2/P/CIR/2021/562 dated May 10,2021 decided to introduce new reporting requirements on ESG parameters called the Business Responsibility and Sustainability Report (BRSR).

Gabriel India thus published its first BRSR in its Annual Report for 2022-23 based on National Guidelines on Responsible Business Conduct (NGRBC) principles and is aligned with United Nations Sustainable Development Goals (SDGs), Global Reporting Initiative (GRI), United Nations Guiding principles.



# **CSR INITIATIVES 2022-23**

Focus Area	Parwanoo	Gurugram	Dewas	Jawai	Nashik	Rewari
Education	Scholarships: Ten girls (3-7yrs.) to pursue education at ANAND School	-	matriculate girls to complete	Provide education to 350+ school students from govt./low grade private schools who are at risk of dropping out due to prolonged school closure on account of the pandemic infrastructure development for School	Provide education to 800+ school students from 10 Govt. Schools	-
Skill Development	years in multiple NSDC approved job roles	Skill 500+ female youth and women aged 18 — 5S years in NSDC approved job roles of Asst Beauty Therapist, Self Employed Tailor etc.	Skill 45 youth and 65 youth (male & female) in NSDC's Healthcare Sector Skill Council job role of Home Health Alde and General Duty Assistant and ensure jobs for 80% trained	-	-	Skill 500+ female youth and women aged 18 — 55 years in NSDC approved job roles of Asst. Beauty
Health & Hygiene	Maintain three public parks in partnership with Municipal Council, Parwanoo & Dept. of Forest, Solan	YBLF in setting up a 50-bed COVID Care Centre	-	rural population living in villages around JAWAI Leopard Camp Provide daily sanitation services of sweeping of village lanes, regular	Support Govt. Health Facilities to enhance access and availability of drinking water for 272 households of upcoming model village Rohile Construction of dining shed at Tribal Residential School, Village Rohile	-
Community Conservation	-	-	Facilitate bank credit for 50 self help group members to initiate livelihood activity and encourage them to adopt 'Gangama Mandal' form of nutrition farming	-	-	-



# **BOARD OF DIRECTORS**



Anjali Singh
Executive Chairperson
Gabriel India



Pradeep Banerjee
Non-Executive
Independent Director



Manoj Kolhatkar Managing Director Gabriel India



Matangi Gowrishankar

Non-Executive
Independent Director



Atul Jaggi
Deputy Managing Director
Gabriel India



Pallavi Joshi Bakhru

Non-Executive
Independent Director



Jagdish Kumar Group President & Group CFO ANAND Group



Mahua Acharya
Non-Executive
Independent Director



# **EXECUTIVE LEADERSHIP**



Manoj Kolhatkar Managing Director



Amitabh Srivastava Chief Operating Officer, Railways and Aftermarket Business Unit



Rishi Luharuka
Chief Financial Officer
and
Head- Strategy and
Sustainability



Vinod Razdan Head- Human Resource



Koen Reybrouck Chief Technical Advisor



Atul Jaggi Deputy Managing Director



Chief Operating Officer -Two and Three Wheelers Business Unit



R. Vasudevan
Chief Operating Officer - Passenger
Cars Business Unit and Commercial
Vehicles Business Unit



Prashant Shah
Head- SSCM




CR Vijaykumar Head- Quality



# **CUSTOMER AWARDS & ACCOLADES**



Special Award by Volvo
Eicher Commercial Vehicles
Limited





MSES-A Level Award by Mahindra & Mahindra



Award for Pre "C" VA activity by Honda Motorcycle and Scooter India (HMSI)



Periodic Cost Reduction Award By Suzuki Motor India



Supplier Samrat National runner up in Proprietary





Best Supplier Award for Demand Fulfillment North



BAL-Q "Gold Consistent " award by BAJAJ at BAVA Convention



# **INDUSTRY AWARDS & ACCOLADES**



Quality Excellence Award in 9th FICCI Quality System excellence awards for Industry and National Conference



45th International Convention Gabriel India, Nashik received Platinum Award by ICQCC Dhaka



Gold in Manufacturing Excellence in Very Large Category by Automotive Components Manufacturers Association



Winner of the Kaizen Competition at National Level by Automotive Components Manufacturers Association



**Confederation of Indian Industry** 

Gold Awards in Low-Cost Automation by Confederation of Indian Industry



Gold Award QC Competition by Quality
Circle Forum of India





## For further information, please contact:

#### **Company:**

Gabriel India Ltd.

CIN: L34101PN1961PLC015735

Mr. Nilesh Jain

secretarial@gabriel.co.in

#### **Investor Relations Advisors:**

Strategic Growth Advisors Pvt. Ltd.

CIN: U74140MH2010PTC204285

Mr. Jigar Kavaiya / Pratik Shah

jigar.kavaiya@sgapl.net /

p.s.shah@sgapl.net

www.gabrielindia.com

+91-9920602034 / +91-9870030585

www.sgapl.net