

#### MINDA CORPORATION LIMITED

(Group Corporate Office)

#### August 05, 2022

The Officer-In-Charge (Listing)
Listing Department
National Stock Exchange of India Ltd.,
Exchange Plaza, Bandra Kurla Complex,
Bandra (East),

Mumbai - 400 051

Scrip Code: MINDACORP

Head - Listing Operations, BSE Limited, P.J. Towers, Dalal Street, Fort, Mumbai – 400 001 Scrip Code: 538962

#### Sub: Earnings Presentation on the Un-audited Financial Results for Q1 ended on June 30, 2022

Dear Sir/Madam,

Pursuant to Regulation 30 read with Schedule-III (Part A), please find enclosed herewith the Earnings presentation on the un-audited Financial Results for Q1 ended on June 30, 2022.

Thanking you,

Thanking you,

For Minda Corporation Limited

DELHI

Pardeep Mann Company Secretary

Membership No. A13371

Enclose as above:

MINDA CORPORATION LIMITED (GROUP CORPORATE OFFICE)

CIN: L74899DL1985PLC020401A

D-6-11, Sector 59, Noida – 201301, U.P., India

Tel.: +91-120-4787100 Fax: +91-120-4787201

Registered office: A-15, Ashok Vihar, Phase-I, Delhi-110052

Website: www.sparkminda.com



**Earnings Presentation** 

Q1 FY 2023

# SPARK MINDA DISRUPT INNOVATE LEAD













August 2022


www.sparkminda.com

# SPARK MINDA DISRUPT INNOVATE LEAD

# Contents

#### **Quarter Updates**

- Company Snapshot
- Q1 FY23 Performance & Industry Performance
- Strategic Pillars of Growth
- ESG, CSR and Awards



# **SPARK MINDA - Kaleidoscope**



#### Leading Automotive Component Supplier – Since 1958



16,000+
WORKFORCE



7
PARTNERSHIPS

INR 35,538 million REVENUE\*

33
PLANTS/OFFICES

14 13
INDIA NORTH INDIA WEST
3 3
INDIA SOUTH ASEAN



── VISION ►

To be a dynamic, innovative and profitable global automotive organization for emerging as the preferred supplier and employer, to create value for all stakeholders.

Earnings Presentation \*Including JVs (FY2022)

# **Highlights of Q1 FY2023 Performance**



#### **Enhancing the Core and Deepening Capabilities**

#### Q1 FY2023



Continued growth momentum with highest ever Quarterly Revenue



Double Digit EBITDA margin for eight\* straight quarters on sequential basis



PAT Margin stood at 5.2% growing by 390 bps YoY



3 Patents filled during the Quarter taking the total IPs/Patents filed to more than 220



Won Businesses across segments with EV constituting more than 20% share of the orders received during the quarter

# **Consistent and Sustainable Market Beating Profitable Growth**





Fourth Successive
Quarter with
Consistent and
Sustainable Market
Beating Growth

 <u>Highest Ever</u>: Quarterly Operating Revenue of Rs. 10,102 million with growth of 80.8% on Y-o-Y basis





EBITDA Margin 10.6% Quarterly Absolute EBITDA of Rs. 1,066
 million with growth of 246% on Y-o-Y
 basis. Maintained Double digit EBITDA
 margin despite
 numerator/denominator effect of
 increase in raw material prices







 Quarterly PAT of Rs. 525 million with growth of 639% Y-o-Y basis

Earnings Presentation Page 5 of 19

# One of India's Leading Automotive Component Company

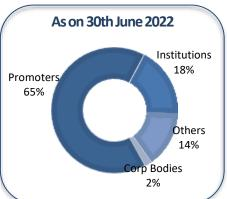


#### Diversified product portfolio, global customers, strong manufacturing and advanced R&D with six decades of automotive experience

Revenue	Rs. 29,759 mn (FY2022)		
Business Verticals	<ul> <li>Mechatronics</li> <li>Information &amp; Connected Systems</li> <li>Plastics &amp; Interiors</li> <li>Aftermarket</li> <li>Electronic Manufacturing Excellence</li> </ul>		
Key Customers	Ashok Leyland, Bajaj Auto, CNH, Hero Electric, Hero Moto Corp, DANA, Honda Motorcycle and Scooter India, Hyundai, Mahindra & Mahindra, Maruti Suzuki, OLA Electric, Polarity, Revolt, Ultraviolette Automotive, Ather, Piaggio Vietnam, Suzuki Motorcycle, Polaris, TVS Motor, 22 Motor, Tata Motors, Delphi, Ampere, VE Commercial Vehicles, Yamaha Motor		
Manufacturing Facilities	33 Manufacturing facilities strategically located providing support to OEMs		
R&D Capabilities	Advanced Engineering Centre of Electronics & Mechatronics in Pune (SMIT) and multiple specialised R&D Centre across India		

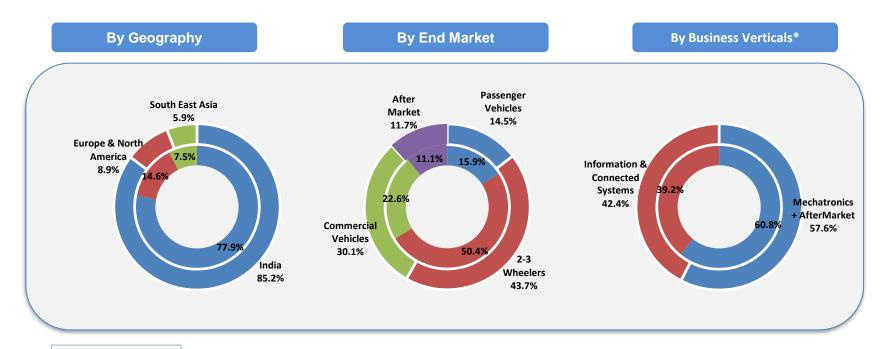
Capital Market Information (as on 30th June 2022)			
BSE / NSE Ticker 538962 / MINDACORP			
Market Capitalisation	Approx. Rs. 53,267 mn		
Shares Outstanding	239 mn		
52 Week High / Low (Rs.)	284 / 115		





# Revenue Breakdown – Q1 FY2023





#### Notes:

- Outside Ring: Q1 FY23
- Inside Ring: Q1 FY22

# **Indian Automotive Industry Performance – Q1 FY23**





#### Commentary

- Despite supply chain constraints, waiting periods and semiconductor supply crunch, consumer demand continues to remain robust
- The entry-level automobile sales are under pressure due to increased prices amid the mounting commodity costs
- Improvement across all the segments on YoY basis due to Government steps to ease the inflationary pressure, reducing central excise duty on petrol & diesel and changing the duty structure to moderate prices of steel & plastic
- Overall Industry growth is 36.6% and 6.5% on YoY and QoQ respectively

While the industry has been grappling with numerous challenges, we remain cautiously optimistic about the Indian Auto industry due to increasing penetration, rising income and favorable government support

(Production Volumes in Millions)

#### **Consolidated Performance – Q1 FY2023**



Particulars (Rs. in Million)	Q1 FY23	Q4 FY22	Q1FY22*
Operating Revenue	10,102	9,478	5,586
Growth %		6.6%	80.8%
EBITDA	1,066	1,077	308
Margin (%)	10.6%	11.4%	5.5%
Profit Before Tax (PBT)	706	723	85
Margin (%)	7.0%	7.6%	1.5%
Profit After Tax (PAT)	525	759	71
Margin (%)	5.2%	8.0%	1.3%

#### Commentary

Overall Revenue of Rs. 10,102 million for the Quarter:

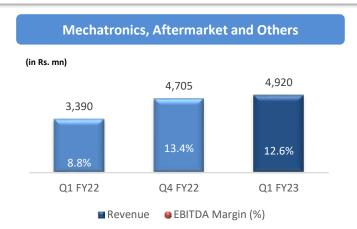
- Operations outperformed industry production numbers
- New Business and increase in share of business with existing customers from Wiring Harness and Mechatronics
- Growth in die-casting business led by growth in PV and 2W segment along with exports.

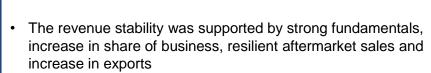
#### EBITDA margin at 10.6% in Q1 FY23:

- Delivered Double Digit Margin despite numerator/denominator effect of increase in raw material prices and adverse impact of Semiconductor shortages
- Sustained productivity and operational efficiency drives

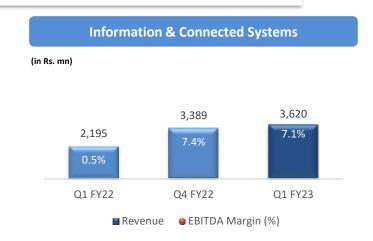
# **Business Verticals Performance – Q1 FY2023**







- EBITDA margin stood at 12.6%
  - Mainly due to numerator/ denominator effect of increase in raw material prices
- Key focus remains on EV segment for 2W and increasing share of business from existing customers




- Improvement across most segments helped business in sustained sales despite supply chain constraints, long-waiting periods and semiconductor supply crunch.
- EBITDA margin stood at 7.1% mainly due to
  - Numerator/ denominator effect of increase in raw material prices

Earnings Presentation Page 10 of 19

# SPARK MINDA DISRUPT INNOVATE LEAD

Strategic Pillars of Growth



# **Strategic Pillars of Growth**



#### **Strategic Pillars of Growth**



#### Focus on Enhancing the Core

Safety Security System | Wiring Harness | Instrument Cluster | Die Casting



# Innovation and Technology

In House R&D | JV's with Global Players



# **Electric Vehicle Growth Opportunity**

EV Agnostic Products | Increase Content Per Vehicle



# Strengthening Passenger Vehicle Offerings

Control Systems | Sensors | Interior Solutions

#### Outcome

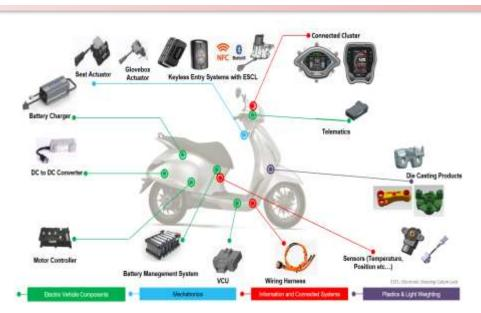
- Transform and become complete solution provider and partner of OEM's
- ✓ Cost leadership in manufacturing and Thought leadership position in Technology
- Premiumization and product innovation in all business segments to drive content per vehicle
- Deliver better than industry growth and continue to improve margin profile

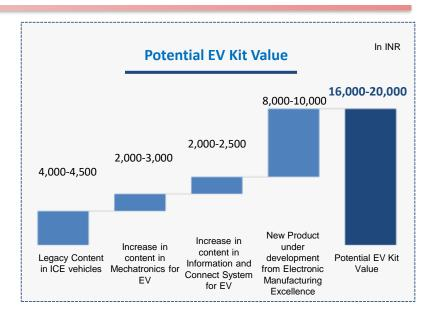
Earnings Presentation Page 12 of 19

# **Electric Vehicle: Growth Opportunity**



#### Most of our Products are Electric Vehicle Agnostic







# **Value Proposition**





High value, Technologically advanced products; Global presence with 30 plants





Cost leadership in Manufacturing and Thought leadership position in Technology





Offering Advanced Technology products and system solutions in Light weighting,
Active Safety, Connected, Electronification, and EV





Technological tie ups with global automotive component manufacturers





Well diversified customer base, product portfolio and business segments





Low leverage providing significant flexibility for organic / inorganic growth





Four-tier Governance structure to excel in Corporate Governance






Higher focus on Sustainability by strengthening the framework of ESG



Page 14 of 19

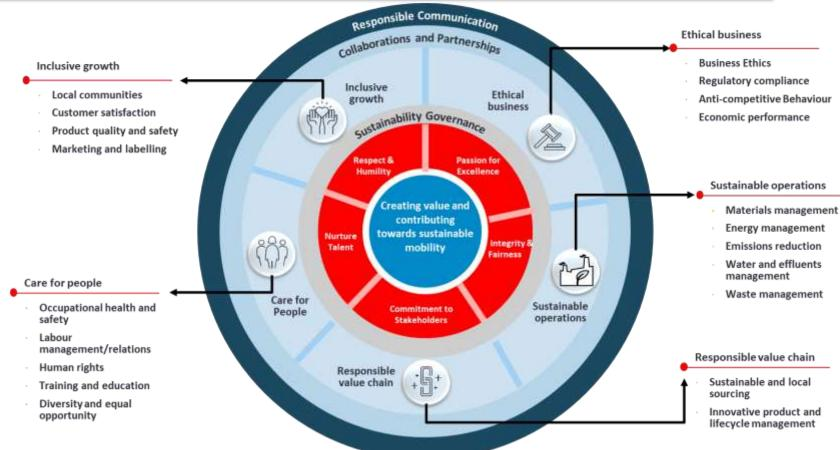
# SPARK MINDA DISRUPT INNOVATE LEAD

ESG, CSR and Awards



# **ESG Sustainability Framework**





Earnings Presentation

# **Corporate Social Responsibility – Q1 FY2023**





Mobilisation drive started at PAN India level, for enrolling students in CYCLE 1 for FY-23



HP Wow Convocation in Hasanpaur, Haryana



Plantation Drive on World Environment Day Total trees planted- 1,384



Our Environmental Sustainability project "Tree Plantation" has been awarded under Indian Sustainability Award 2022



Medi Kit ( Masks and Sanitizers ) were distributed in the community



Minda Mitra: Batch 3 training completed



HP WoW Started its 3rd batch

Earnings Presentation Page 17 of 19

#### Awards & Achievement – Q1 FY2023





Mechatronics, Aftermarkets & others division won 18 awards during Q1 FY23

- SSD Noida Achieved 6 Awards (2 Silver-CII Kaizen, 2 Silver- CII NT, 1 Gold, 1 Silver QCFI)
- SSD PANTBAGAR Achieved 7 Awards (1 Gold, 1 Gold, 1 Gold, 1 Silver, 1 Bronze, 1 bajaj, 1 bajaj)
- DCD GR Noida Achieved 5 Awards (2 Gold, 1 Silver- QCFI, 1 Gold-CII, 1 Silver)



Information & Connected System division won 20 Awards during Q1 FY23 from QCFI

- Silver supplier award from Mahindra and Mahindra
- TVS rated us with platinum customer quality rating



Total Group awards received in Q1 FY23 is 38



This presentation contains statements that contain "forward looking statements" including, but without limitation, statements relating to the implementation of strategic initiatives, and other statements relating to Minda Corporation Limited ("Minda Corp" or the Company) future business developments and economic performance.

While these forward looking statements indicate our assessment and future expectations concerning the development of our business, a number of risks, uncertainties and other unknown factors could cause actual developments and results to differ materially from our expectations.

These factors include, but are not limited to, general market, macro-economic, governmental and regulatory trends, movements in currency exchange and interest rates, competitive pressures, technological developments, changes in the financial conditions of third parties dealing with us, legislative developments, and other key factors that could affect our business and financial performance.

Minda Corp undertakes no obligation to publicly revise any forward looking statements to reflect future / likely events or circumstances.



#### Corporate Office:

D-6-11, Sector – 59, Noida, Uttar Pradesh - 201301

Tel: +91 120-4442500 • Fax: +91 120 4787201

#### Registered Office:

A-15, Ashok Vihar, Phase - 1, Delhi - 110 052

#### INVESTOR RELATIONS CONTACT

Anshul Saxena
Senior VP and Group Head – Strategy and M&A
Minda Corporation Limited
Anshul.saxena@mindacorporation.com
+91 120 444 2513

Pushpa Mani Lead- Investor Relations Minda Corporation Limited pushpa.mani@mindacorporation.com +91 99116 84123 Ravi Gothwal / Atul Modi Churchgate Partners minda@churchgatepartners.com +91 22 6169 5988