

January 27, 2020

1. National Stock Exchange of India Ltd.

Exchange Plaza, 5th Floor

Plot No. C/1, G Block; Bandra (East)

Mumbai 400 051

NSE Scrip Code: RADIOCITY

ISIN: INE919I01024

2. **BSE Limited** 

Corporate Relationship Department

Phiroze Jeejeebhoy Towers

Dalal Street; Fort Mumbai 400 001

BSE Scrip Code: 540366

ISIN: INE919I01024

Dear Sirs,

#### **Sub: Investor Presentation**

Pursuant to Regulation 30 of SEBI (Listing Obligations and Disclosure Requirements) Regulations, 2015, we are enclosing herewith a copy of Investor Presentation on financial results of the Company for quarter ended December 31, 2019.

The aforesaid Investor Presentation will also be uploaded on the website of the Company i.e. <a href="https://www.radiocity.in">www.radiocity.in</a>

Kindly take the above on record and oblige.

Yours faithfully

For Music Broadcast Limited

Chirag Bagadia

Company Secretary and Compliance Officer

Encl: a/a











## Safe Harbor





This presentation and the accompanying slides (the "Presentation"), which have been prepared by **Music Broadcast Limited** (the "Company"), have been prepared solely for information purposes and do not constitute any offer, recommendation or invitation to purchase or subscribe for any securities, and shall not form the basis or be relied on in connection with any contract or binding commitment what so ever. No offering of securities of the Company will be made except by means of a statutory offering document containing detailed information about the Company.

This Presentation has been prepared by the Company based on information and data which the Company considers reliable, but the Company makes no representation or warranty, express or implied, whatsoever, and no reliance shall be placed on, the truth, accuracy, completeness, fairness and reasonableness of the contents of this Presentation. This Presentation may not be all inclusive and may not contain all of the information that you may consider material. Any liability in respect of the contents of, or any omission from, this Presentation is expressly excluded.

Certain matters discussed in this Presentation may contain statements regarding the Company's market opportunity and business prospects that are individually and collectively forward-looking statements. Such forward-looking statements are not guarantees of future performance and are subject to known and unknown risks, uncertainties and assumptions that are difficult to predict. These risks and uncertainties include, but are not limited to, the performance of the Indian economy and of the economies of various international markets, the performance of the industry in India and world-wide, competition, the company's ability to successfully implement its strategy, the Company's future levels of growth and expansion, technological implementation, changes and advancements, changes in revenue, income or cash flows, the Company's market preferences and its exposure to market risks, as well as other risks. The Company's actual results, levels of activity, performance or achievements could differ materially and adversely from results expressed in or implied by this Presentation. The Company assumes no obligation to update any forward-looking information contained in this Presentation. Any forward-looking statements and projections made by third parties included in this Presentation are not adopted by the Company and the Company is not responsible for such third party statements and projections.

## **Corporate Action**







#### **Issue of Bonus Share**

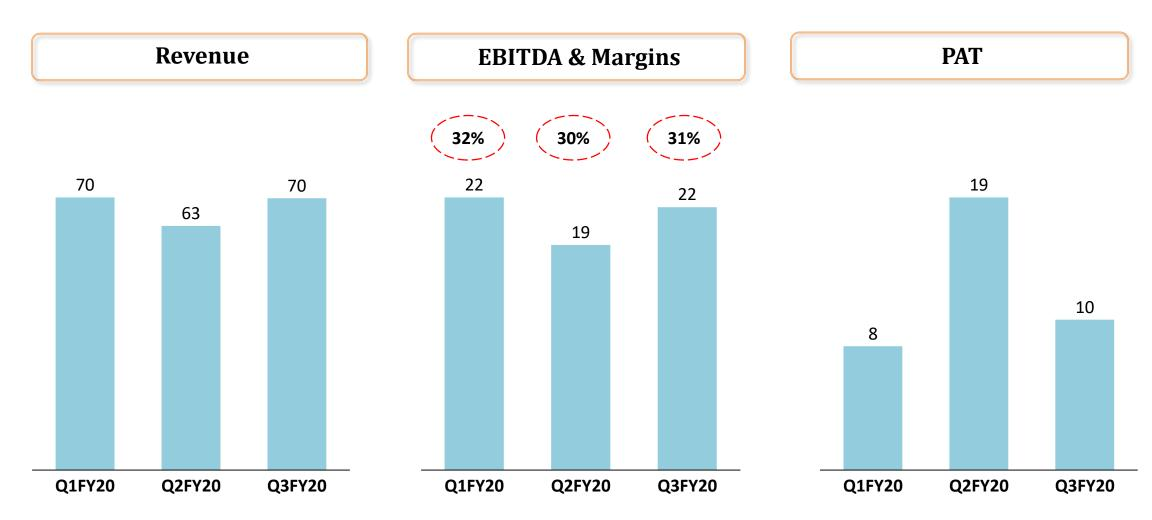
- Board of Directors recommends issue of Bonus Shares to existing shareholders in the ratio of 1:4 (1 bonus shares for every 4 shares held) subject to approval of Shareholders
- 6,91,37,125 new ordinary shares of Face value of Rs. 2 each will be issued
- The outstanding shares will increase from 27,65,48,500 shares to 34,56,85,625 shares after the bonus issue
- Shares will carry the same rights and will rank pari pasu
- Issue of Bonus Shares aligned with shareholder friendly policy that our parent, Jagran Group has always pursued

## **Financial Highlights**





In Rs. Crs

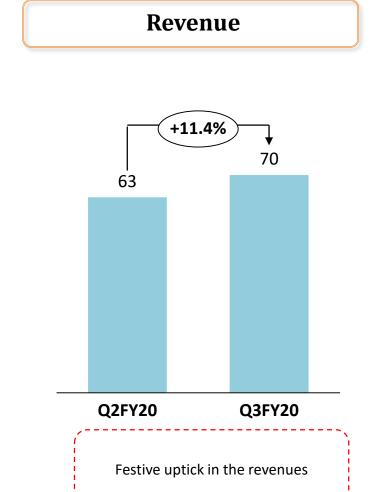


## **Q-o-Q Highlights**

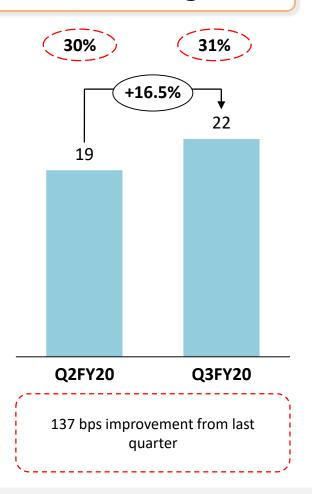




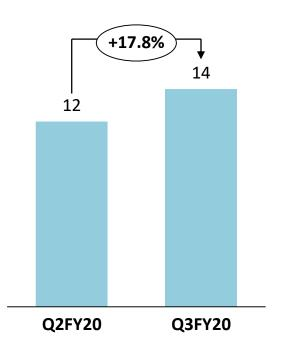
In Rs. Crs



#### **EBITDA & Margins**



#### **PBT**

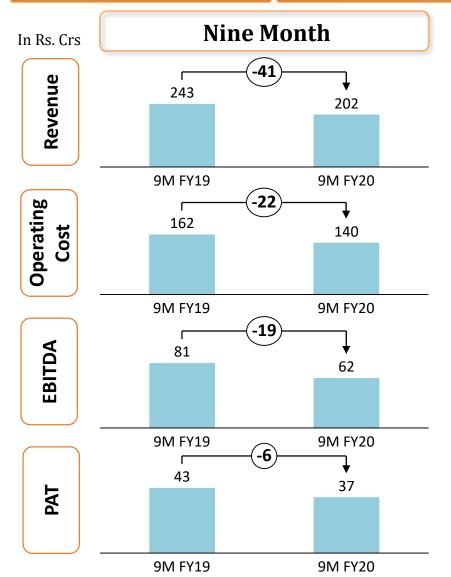




# Efficient cost control measures helped reduce slowdown impact







More than 50% of the revenue de-growth arrested by prudent cost optimization at operating profits (EBIDTA)

- Recruitment freeze
- Salary rationalisations
- Station level cost optimisation
- Optimised royalty contracts

And with minimum depreciation & amortization due to prudent selection of markets during Ph3 expansion along with Tax benefit during the year, led to **Only 15% of the revenue shortfall moving into PAT** 

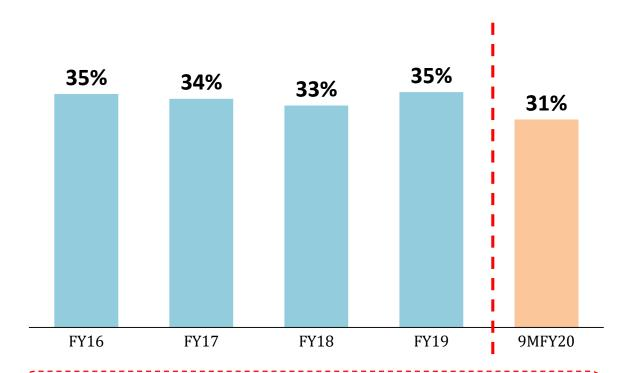
## **Sustained delivering of Margins**

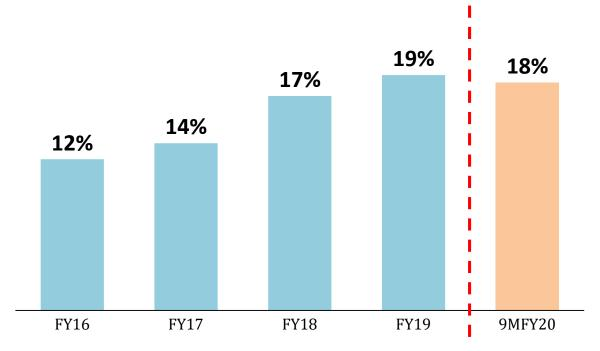






#### **PAT Margins**





Maintained 30%+ margin despite muted conditions

Steady improvement in the PAT margins over the years

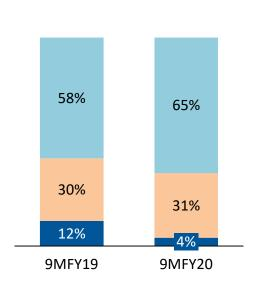
## Industry Growth Trend

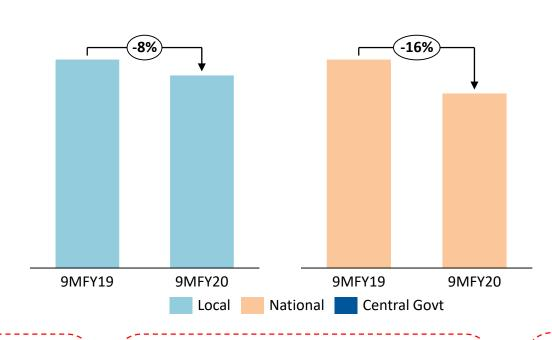


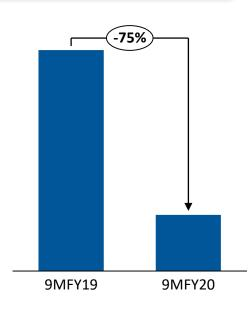


#### **Volume Mix**

#### **Volume Growth**







#### **Local advertisers**

- ~5600 new advertisers added on Radio
- Volume mix increased from 58% in 9MFY19 to 65% in 9MFY20

#### **National advertisers**

- Degrowth of 16% led by categories like Ecommerce, Durables, Media, FMCG. Only Auto has shown growth
- Share remained consistent at ~30% in the current & previous year

#### **Central government**

 Share in the ad pie has degrown by 75%, resulting in the fall from 12% in 9MFY19 to 4% in 9MFY20



## Radio Industry – 9M Category Trend





### **Growth Categories**



9%

Growth (YOY)

Contribution

Growth Volume



# **De-Growth Categories**









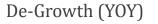


























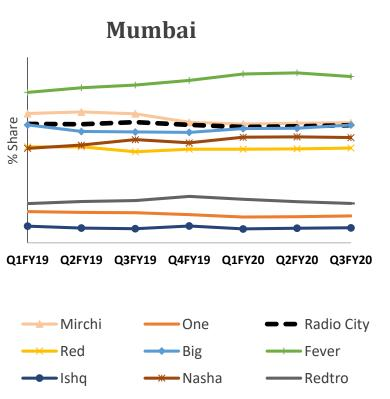
8%

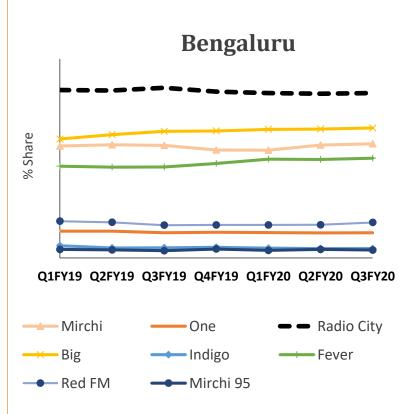
## Listenership trends in Mumbai, Delhi and Bengaluru

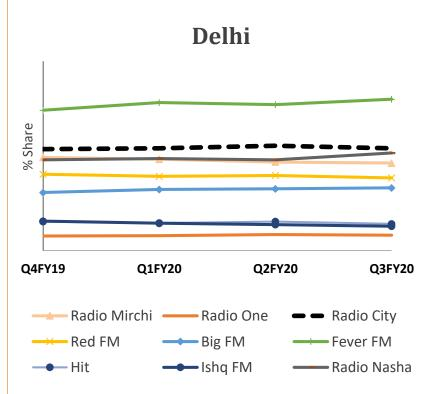




#### **Listenership Market Share Data**







Source: RAM Data

# Hip

## **Initiatives in the Quarter**





#### Mumbai Ki Jalegi



Radio City celebrated Diwali with #MumbaiKiJalegi campaign, an initiative that aimed to light up the nook and corner of Mumbai city by installing solar LED streetlights. Through this campaign, Radio City intended to tackle the pertinent issue of faulty or no streetlights by driving sustainable electrification in the city. Eminent personalities like Tapsee Pannu, Bhumi Pednekar, Rajkummar Rao, Mouni Roy etc. have voiced their support to make this campaign a success.

#### Ek Kapda Abhiyaan



Post the success of Ek Kapda Abhiyaan last year, Radio City initiated the campaign for the 2nd consecutive time, with an aim to spread warmth to the underprivileged in order to beat cold this winter. A four week long campaign on Radio City that kick started on 20th December, asked listeners from Agra, Bareilly, Gorakhpur, Kanpur, Lucknow, Varanasi to come forward and donate blankets, winter wear for the those living on the streets to needy this winter season.

#### WaterBell



To encourage citizens of Bengaluru to stay hydrated, Radio City, India's leading radio network, launches the Waterbell campaign, an initiative to remind listeners to drink water at regular intervals and further aims to create awareness on importance of water consumption and its impact on personal health. Radio City's listeners heard a 'water bell' when they tuned into the radio station between, 7:00 am to 8:00 pm from Monday to Friday every hour.







In Rs. Crs	Q3FY20	Q3FY19	YoY	Q2FY20	QoQ	9MFY20	9MFY19	YoY
Revenue	69.6	87.0	-20%	62.5	11%	202.0	242.8	-17%
Licenses Fees	5.0	5.5		4.9		14.9	16.4	
Employee Expenses	14.8	16.7		12.0		43.0	52.6	
Other Expenses	28.3	36.2		27.1		81.6	92.6	
EBITDA	21.6	28.6	-25%	18.5	17%	62.4	81.2	-23%
EBITDA Margin	31.0%	32.9%		29.6%		30.9%	33.4%	
Other Income	4.2	4.5		5.0		12.4	10.4	
Depreciation & Amortization	8.9	6.8		8.7		26.2	20.2	
EBIT	16.8	26.3	-36%	14.8	14%	48.7	71.5	-32%
EBIT Margin	24.2%	30.2%		23.7%		24.1%	29.4%	
Finance costs	2.5	1.4		2.7		7.7	4.1	
PBT	14.3	24.9	-42%	12.2	18%	41.0	67.4	-39%
Tax	4.2	8.5		-6.3		3.9	24.1	
PAT	10.2	16.4	-38%	18.5	-45%	37.1	43.3	-14%
PAT Margin	14.6%	18.8%		29.6%		18.4%	17.8%	
Other Comprehensive Income	0.0	0.0		0.0		0.0	0.0	
Total Comprehensive Income	10.2	16.4	-38%	18.5	-45%	37.1	43.3	-14%

## **Balance Sheet**





Assets (In Rs. Crs)	Sep-19	Mar-19	Liabilities (In Rs. Crs)	Sep-19	Mar-19
Total Non Current Assets	353.8	334.3	Shareholders Fund	630.3	603.3
Fixed Assets	324.2	310.0	Share Capital	55.3	55.3
Tangible Assets	99.3	74.9	Share Capital	33.3	33.3
Intangible Assets	225.0	235.1	Other Equity	575.0	548.0
Intangible Assets Under Development	0.0	0.0	Total Non Current Liabilities	35.4	19.8
Financial Assets					
Investments	0.0	1.4	Long Term Borrowings	31.6	15.6
Other Financial Asset	11.1	11.6	Long Term Provisions	3.8	4.2
Deferred Tax Asset(Net)	9.6	4.6	Total Current Liabilities	105.1	107.3
Other Non Current Assets	4.5	5.1	Short Term Borrowings	0.0	0.0
Non Current Tax Assets	4.4	1.7	Short lerni borrowings	0.0	0.0
Total Current Assets	417.0	396.2	Trade Payables	26.4	24.7
Current Investments	204.6	170.3	Other Financial Liabilities	69.6	69.4
Trade Receivables	117.6	125.4			
Cash & Cash Equivalents	10.3	14.8	Short Term Provisions	0.7	0.7
Bank Balances	56.7	63.9	Other Current Liabilities	8.4	10.5
Other Financial Assets	4.7	3.9	Current tax liabilities (net)	0.0	2.1
Other Current Assets	23.0	17.8	carrette tax habilities (fiet)	0.0	۷.1
TOTAL ASSETS	770.7	730.5	TOTAL EQUITY & LIABILITIES	770.7	730.5



## Contact Us



CIN: L64200MH1999PLC137729

Ms. Sangeetha Kabadi

Email: sangeethak@myradiocity.com

Mr. Jimmy Oza

Email: jimmyo@myradiocity.com

www.radiocity.in

## SGA Strategic Growth Advisors

CIN: U74140MH2010PTC204285

Ms. Payal Dave

Email: payal.dave@sgapl.net

Mr. Jigar Kavaiya

Email: jigar.kavaiya@sgapl.net

www.sgapl.net