

HMA AGRO INDUSTRIES LTD.

(STAR EXPORT HOUSE RECOGNISED BY GOVERNMENT OF INDIA)

CIN No. : L74110UP2008PLC034977

Date: May 30, 2024

То,	To,
Dept. of Corporate Services-Listing	Listing Department
Department	The National Stock Exchange of India
Bombay Stock Exchange Limited	Limited
Phiroze Jeejeebhoy Tower,	Exchange Plaza, Bandra Kurla Complex,
Dalal Street, Mumbai – 400 001	Bandra, Mumbai – 400 051
Scrip Code: 543929	Scrip Code: HMAAGRO

Sub: Investor Presentation for the quarter and year ended March 31, 2024

Dear Sir/Madam,

With reference to the captioned subject, please find enclosed the Investor Presentation on the Company's performance for the quarter and year ended March 31, 2024.

Kindly take the above said information on record as per the requirement of SEBI (Listing Obligations and Disclosure Requirements) Regulations, 2015.

You are requested to take the above intimation on record and acknowledge the receipt.

Thanking You

Yours Faithfully, For HMA Agro Industries Limited

SUNDRANI Date: 2024.05.30 19:09:24 +05'30'

Nikhil Sundrani Company Secretary and Compliance Officer



HMA AGRO INDUSTRIES LIMITED EARNINGS PRESENTATION Q4FY24 | FY24

Safe Harbour Statement

This presentation and the accompanying slides (the "Presentation"), which have been prepared by HMA Agro Industries Limited. (the "Company"), have been prepared solely for information purposes and do not constitute any offer, recommendation or invitation to purchase or subscribe for any securities, and shall not form the basis or be relied on in connection with any contract or binding commitment whatsoever. No offering of securities of the Company will be made except by means of a statutory offering document containing detailed information about the Company. This Presentation has been prepared by the Company based on information and data which the Company considers reliable, but the Company makes no representation or warranty, express or implied, whatsoever, and no reliance shall be placed on, the truth, accuracy, completeness, fairness and reasonableness of the contents of this Presentation. This Presentation may not be all inclusive and may not contain all of the information that you may consider material. Any liability in respect of the contents of, or any omission from, this Presentation is expressly excluded. Certain matters discussed in this presentation may contains certain forward looking statements concerning the Company's future business prospects and business profitability. Such forward-looking statements are not guarantees of future performance and are subject to a number of risks and uncertainties that are difficult to predict. These risks and uncertainties include, but are not limited to, the Company's ability to manage growth, the fluctuations in earnings, competition (both domestic and international), economic growth in India and abroad, ability to attract and retain highly skilled professionals, time and cost over runs on contracts, the Company's ability to manage its international operations, Government policies and actions regulations, interest and other fiscal costs generally prevailing in the economy. The Company does not undertake to make any announcement in case any of these forwardlooking statements become materially incorrect in future or update any forward looking statements made from time to time by or on behalf of the Company

About Us

HMA Group is one of the largest manufacturer and exporter of Frozen Boneless Buffalo meat, Seafood, Pet Food, Rice, and Finished leather from India with export volume worth of approximately USD 0.5 billion and Recognized as Star Export house in this Segment by the Government of India. It's our Generation created business having experience of more than 6 decades in this field. HMA Group has its presence in 5 Indian states e.g., Uttar Pradesh, Punjab, Haryana, Rajasthan and Maharashtra with 8 facilities .

We religiously follow all international and national quality, hygiene, and manufacturing practices desired by the Food Industry e.g., ISO standards (ISO 9001, ISO 14001, ISO 45001, ISO 22000), HACCP, FSSC 22000 V5.1, BRC, GMP, GHP and all legal compliances with respect to Environment, Factories, Food Safety, and Export. Our sincere dedication towards environment has been appreciated by Ministry of Environment as in last one-decade HMA Group has planted almost 4 lack plants across India and also pledged to plant more than one lack plants by 2023. In export front, we export our quality products to more than 49 nations in 5 continents under the aegis of HMA Agro Industries Limited. Our most loved brands by the esteemed customers are Black Gold, Kamil, and HMA. We generate employment to more than 25000 task forces by direct and indirect mode of employment. HMA Group has also diversified its business in the field of export of Pet Food by the brand name of Darling pets, Fish, Vegetables and Fruits export under the identity of Fresh Gold, and coming up Rice business by the name of Green Gold. HMA Group is always vigilant to explore all available avenues to sense the scope of concrete diversification. HMA group had set a target to facilitate export revenues USD 1 billion.

As India's promising consumer ecosystem has bolstered its attraction to as a emerging consumer market, HMA group played a balancing act in frozen food segment and attracted forex worth USD 0.5 billion with immense zeal and pleasure to present brand India on global map.

Table of Contents





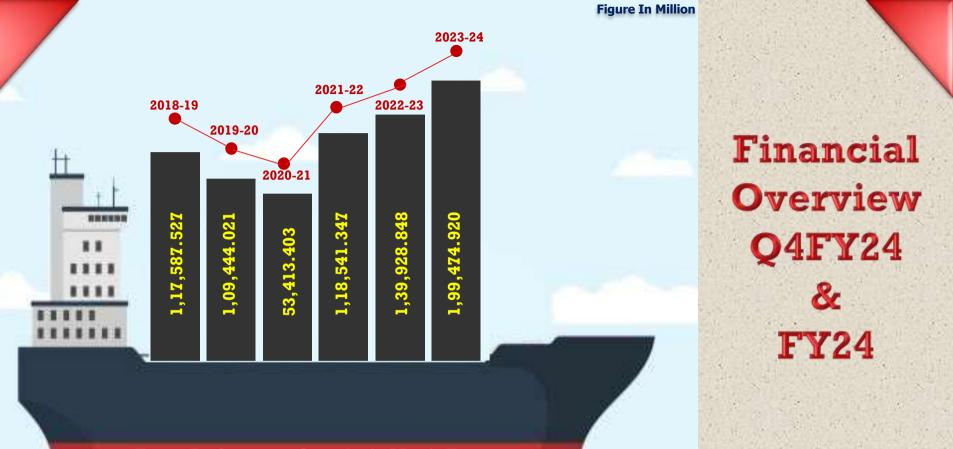
HMA GROUP OF COMPANIES (STAR EXPORT HOUSE RECOGNISED BY GOVERNMENT OF INDIA)

HMA GROUP IS ONE OF THE LARGEST FOOD TRADE ORGANIZATIONS

Document No.: HMA/GP/BR/01, Rev. No.: 07, Rev. Date: 23/12/2023, Issue No.: 07, Issue Date: 23/12/2023



Company Overview & Operational Highlights



Export Performance Quantity in Metric Tons



Management Commentary



Mr. Gulzar Ahmad (Chairman & Whole Time Director)

Commented on the financial results:

We are delighted to report a strong increase in revenue for the fiscal year 2023-2024, reflecting our company's resilience and strategic initiatives. While the global economic environment posed significant challenges, including rising raw material costs and geopolitical tensions, our team has demonstrated exceptional capability in navigating these obstacles.

We are committed to optimizing our operations and exploring innovative solutions to enhance our profitability. As we move forward, we are confident that our strategic investments and focused execution will drive sustainable growth and deliver long-term value to our stakeholders.

"The company remains dedicated to delivering excellence and upholding its commitment to its customers, employees, and investors.

HMA Agro Industries Limited.

Q4FY24 | FY24 Standalone Basis

Q4-FY24 Financial Highlights

INR 13,174.05 Mn Income from Operations	INR -166.96 Mn EBITDA	-1.27% EBIDTA Margins		
INR -135.63 Mn Net Profit	-1.03% PAT Margin	INR -0.27/Share Diluted EPS		
	FY24 Financial Highlights			
	INR 46,650.63 Mn Income from Operations	INR 1,630.22 Mn EBITDA	i i	
	INR 1,106.92 Mn Net Profit	2.37% PAT Margin		

Figure In Million

EBIDTA Margins

INR 2.24/Share Diluted EPS

3.49%

Q4FY24 | FY24 Consolidated Basis

In

Q4-FY24 Financial Highlights

INR 13,901.40 Mn	INR 47.30 Mn	0.34%	
ncome from Operations	EBITDA	EBIDTA Margins	
INR 15.36 Mn	0.11%	INR 0.02/ Share	
Net Profit	PAT Margin	Diluted EPS	
	FY	24 Financial Highligh	ts
	INR 48,132.90 Mn	INR 1,815.31 Mn	3.77%
	Income from Operations	EBITDA	EBIDTA Margins
	INR 1,005.84 Mn	2.09%	INR 2.03/Share
	Net Profit	PAT Margin	Diluted EPS

Figure In Million

Quarterly Standalone Profit & Loss Statement

PARTICULARS (INR MN)	Q4FY24	Q4FY23	Y-O-Y	Q3FY24	Q-O-Q
Revenue	13174.05	8809.73	-	12159.76	-
Other Direct Income	64.77	-11.58		208.07	
Total Income	13238.82	8798.15	50.47%	12367.83	7.04%
Operating Expense	-13405.78	-8283.04		-11749.24	
EBITDA	-166.96	515.11	-132.41%	618.59	-126.99%
EBITDA %	-1.27%	5.85%	-712 BPS	5.09%	-636 BPS
Depreciation & Amortization	-25.19	-15.96		-14.04	
Finance Cost	-24.79	-30.01		-23.95	
P.B.T.	-216.94	469.14	-146.24%	580.60	-137.36%
P.B.T. %	-1.65%	5.33%	-698 BPS	4.77%	-642 BPS
Tax Expense / Saving	81.31	-118.39		-146.90	
Р.А.Т.	-135.63	350.75	-138.70%	433.70	-131.27%
Р.А.Т. %	-1.03%	3.98%	-501 BPS	3.57%	-460 BPS

Q3 Indicates to Oct.-Dec., Q4 Indicates to Jan.-Mar.

(Figure in Millions)

Yearly Standalone Profit & Loss Statement

PARTICULARS (INR MN)	Y2FY24	Y1FY23	Y-O-Y
Revenue	46650.63	31255.53	-
Other Direct Income	411.36	460.76	
Total Income	47061.99	31716.29	48.38%
Operating Expense	-45431.77	-29733.75	
EBITDA	1630.22	1982.54	-17.77%
EBITDA %	3.49%	6.34%	-285 BPS
Depreciation & Amortization	-61.04	-43.75	
Finance Cost	-103.87	-101.73	
P.B.T.	1465.31	1837.06	-20.23%
P.B.T. %	3.14%	5.88%	-274 BPS
Tax Expense / Saving	-358.39	-463.85	
P.A.T.	1106.92	1373.21	-19.39%
Р.А.Т. %	2.37%	4.39%	-202 BPS
Y1FY23 & Y2FY24 Indicates	to Apr. to Mar.		(Figure in Millions)

Quarterly Consolidated Profit & Loss Statement

PARTICULARS (INR MN)	Q4FY24	Q4FY23	Y-O-Y	Q3FY24	Q-O-Q
Revenue	13901.40	8387.39	-	12517.23	-
Other Direct Income	79.04	-4.69		267.80	
Total Income	13980.44	8382.70	66.78%	12785.03	9.35%
Operating Expense	-13933.14	-8011.60		-12025.52	
EBITDA	47.30	371.10	-87.25%	759.51	-93.77%
EBITDA %	0.34%	4.42%	-408 BPS	6.07%	-573 BPS
Depreciation & Amortization	-60.72	-107.54		-101.92	
Finance Cost	-28.72	-39.93		-35.25	
P.B.T.	-42.14	223.63	-118.84%	622.34	-106.77%
P.B.T. %	-0.30%	2.67%	-297 BPS	4.97%	-527 BPS
Tax Expense / Saving	57.50	-121.34		-131.32	
Р.А.Т.	15.36	102.29	-84.98%	491.02	-96.87%
Р.А.Т. %	0.11%	1.22%	-111 BPS	3.92%	-381 BPS

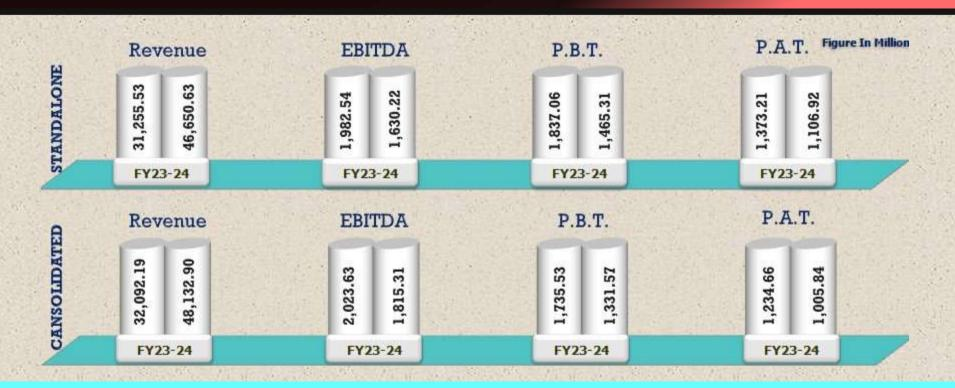
Q3 Indicates to Oct.-Dec., Q4 Indicates to Jan.-Mar.

(Figure in Millions)

Yearly Consolidated Profit & Loss Statement

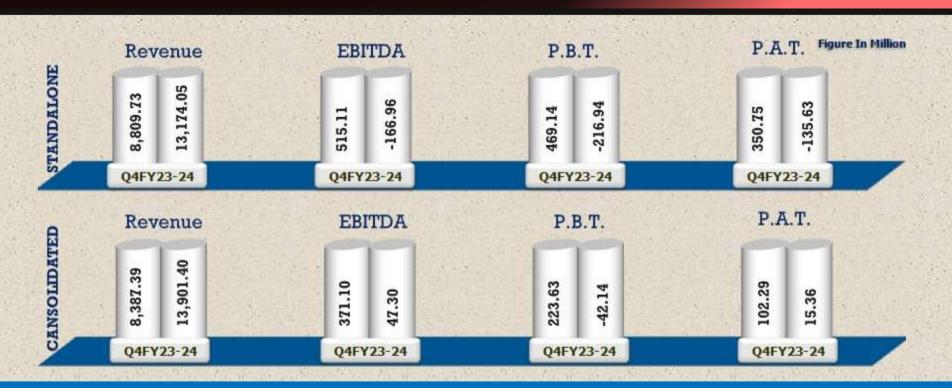
PARTICULARS (INR MN)	Y2FY24	Y1FY23	Y-O-Y
Revenue	48132.90	32092.19	-
Other Direct Income	486.82	468.72	
Total Income	48619.72	32560.91	49.31%
Operating Expense	-46804.41	-30537.28	
EBITDA	1815.31	2023.63	-10.29%
EBITDA %	3.77%	6.31%	-254 BPS
Depreciation & Amortization	-347.76	-176.42	
Finance Cost	-135.98	-111.68	
P.B.T.	1331.57	1735.53	-23.27%
P.B.T. %	2.77%	5.41%	-264 BPS
Tax Expense / Saving	-325.73	-500.87	
P.A.T.	1005.84	1234.66	-18.53%
P.A.T. %	2.09%	3.85%	-176 BPS
Y1FY23 & Y2FY24 Indicates	s to Apr. to Mar.		(Figure in Millions)

Business Highlights FY23-24



NOTE:- Profit Margin Analysis: Despite the impressive revenue growth, the company experienced a decline in profit margins. This downturn is attributed to the increased domestic prices of raw materials and the impact of the Red Sea crisis. However, the management remains optimistic about the future and anticipates an improvement in profit margins as international conditions stabilize.

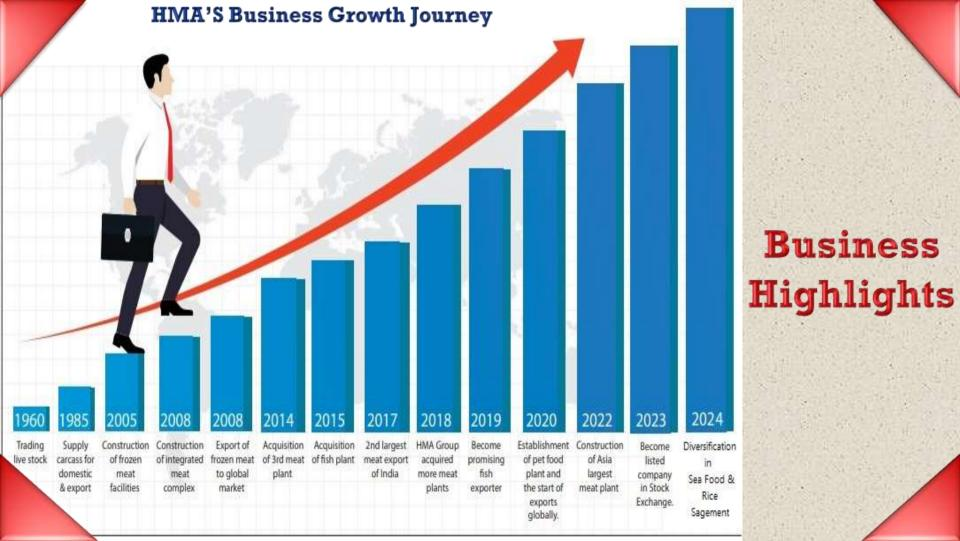
Business Highlights Q4FY23-24



NOTE:- Profit Margin Analysis: Despite the impressive revenue growth, the company experienced a decline in profit margins. This downturn is attributed to the increased domestic prices of raw materials and the impact of the Red Sea crisis. However, the management remains optimistic about the future and anticipates an improvement in profit margins as international conditions stabilize.

Capital Market Data





Business Highlights

Figure In Million

HMA Agro Industries Limited Announces Significant Increase in Revenue for FY 2023-2024

Pleased to announce its financial results for the fiscal year ending March 2024. The company has achieved a remarkable increase in revenue, demonstrating robust growth and resilience amidst challenging market conditions.

-: Year-on-Year (Y-o-Y) Performance :-

On a Consolidated Basis

On a Standalone Basis

◆ Revenue grew from ₹31,255.53 million in March 2023 to ₹46,650.53 million in March 2024, an impressive 49.25% increase.

Business Highlights

Figure In Million

HMA Agro Industries Limited Announces Significant Increase in Revenue for FY 2023-2024

Pleased to announce its financial results for the fiscal year ending March 2024. The company has achieved a remarkable increase in revenue, demonstrating robust growth and resilience amidst challenging market conditions.

-: Quarter-on-Quarter (Q-o-Q) Performance :-

On a Consolidated Basis

◆ Revenue for the last quarter of March 2023 rose from ₹8,387.39 million to ₹13,901.40 million in the March 2024 quarter, marking a substantial 65.74% increase.

On a Standalone Basis

◆ Revenue for the last quarter of March 2023 increased from ₹8,809.73 million to ₹13,174.05 million in the March 2024 quarter, a significant 49.54% growth.



Processing Units





Manufacturing Excellence

:The equipment in meat processing refers to processing machines, components, systems used to cook, handle, package, prepare or store meat and meat products

:Lair age - Treves & guarder rails for pens & walk ways, Slaughter Hall- Ritual rotating box (knocking box); Cutting saws (leg, brisket & Carcass)



:Fresh & frozen packing Hallweighing balances; Blast freezers; Plate freezers; Metal detector; Shrink wrap machines, Strapping machines

:Rendering Unit- Pre-breaker; RM Cookers; Decanters; Tallow tanks; Screw conveyors; Hammer mill; Silos for intermediate & finished goods.



Certificates & Lab

To achieve our aim of producing the perfect product, We have introduced Quality Management System based on International Standard ISO 9001, FSSC 22000, BRC, ISO 14001 and HACCP to ensure the production of highest quality meat with adequate built-in consumer safety. The company is also ISO 45001, GMP and GHP certified.

State-of-The- Testing Laboratories

HMA Group has accorded highest priority to quality and therefore established stringent quality parameters and practices. To fulfill the Regulatory and Statutory requirement of the Government of India as well as that of the importing countries, a well-equipped, state of the art Laboratory is installed at all our plants which is manned by experienced and qualified professionals who carry out all required Microbiological, Parasitological, Serological and Biochemical Tests such Tests for detection of E. Coli, Salmonella, Staphylococcus, Yeast and molds are performed on a daily basis for fresh frozen and chilled meat to ensure the highest quality. Our sophisticated laboratories are ISO 9001:2015 certified and is equipped to perform all necessary tests under one roof.







Products & Brands



PAN India Presence >>





HMA Head Office (Agra)



TRUSTED FOOD SUPPLY PARTNER FOR ITS CLIENT IN MORE THAN 50 COUNTRIES AND COUNTING.



Our Esteemed Partners Across the Globe



Our Promises

The foundation of this business was laid by late Mohammad Ashiq in the year 1960 in the form of live trading of Buffalo. After continuing it for about 25 years, carcass was started at the domestic and export level in the year 1985. In 2005, an integrated abattoir cum meat processing plant was established, which started operating in 2008 second integrated abattoir cum meat processing plant of HMA Group was established and started exporting meat globally. in 2014, the third integrated abattoir cum meat processing plant of HMA Group was established. HMA Group started export of fish from 2015. In 2017 HMA Group emerged as India's second largest buffalo meat exporter. HMA Group acquired more meat plants in 2018. In 2019, it strengthened its participation in fish export and. in 2020, pet food processing plant of HMA Group was established and operated Asia's largest integrated slaughterhouse cum meat processing plant. In 2023, HMA Group was listed on the Indian Stock Exchange. HMA group have 6 integrated abattoirs cum meat processing plant.

HMA Group will leave no stone unturned to cater to your requirements and will always strive hard to meet your quantitative and qualitative expectations backed by very efficient and effective services.



Listing on India Stock Exchange

HMA Agro Industries Limited is the listed company in Indian stock market (NSE & BSE), The shares got listed on BSE, NSE on July 4, 2023



Fair & Exhibitions



Thank You...



Address:-18A/5/3 Taj-View Crossing, Fatehabad Road, Agra Pin:- 282001,U.P. (India)



+91-8108365540



cs@hmaagro.com