Date: 8th February, 2019

To, The Manager, Compliance Department, **National Stock Exchange of India Limited** Exchange Plaza, Plot No. C/1, G Block, Bandra-Kurla Complex, Bandra (East), Mumbai - 400 051. To, The Manager, Compliance Department, **BSE Limited** Corporate Service Department, Phiroze Jeejeebhoy Towers, Dalal Street, Mumbai - 400 001.

Dear Sir / Madam,

Re: Tribhovandas Bhimji Zaveri Limited. Script Code & ID: 534369 / TBZ

Sub: Investors / Analysts' Presentation {Disclosure of Material Event/ Information under Regulation 30 of SEBI (Listing Obligations and Disclosure Requirements) Regulations, 2015}

Further to our letter dated 1st February, 2019 on the Conference Call, and pursuant to Regulation 30(6) of the Securities and Exchange Board of India (Listing Obligations and Disclosure Requirements) Regulations, 2015, a copy of the Earnings Presentation that we propose to make during the Conference Call for analyst and investors scheduled to be held on Friday, 8th February, 2019 at 5.00 p.m. (IST) is enclosed and the said Earnings Presentation has also been uploaded on the Company's Website at <u>www.tbztheoriginal.com</u>.

We request you to kindly take the same on record.

Thanking You.

Yours faithfully, For **Tribhovandas Bhimji Zaveri Limited**

NRUF

Niraj Oza Head - Legal & Company Secretary

Encl: as above





CIN No : L27205MH2007PLC172598

Regd. Office: 241/43, Zaveri Bazar, Mumbal - 400 002, Tel.: +91,22,3956 5001, 91,22,40465001, Fax: +91,22,3956 5056 11th Floor, West Wing, Tulsiani Chambers, Free Press Journal Road, Nariman Point, Mumbal - 400 021, Tel.: 022 30735000, 91,22,49255000 Fax: 022 30735088, www.fbztheoriginal.com

INVESTOR PRESENTATION Q3 & 9M FY19 RESULTS FEBRUARY 2019



DISCLAIMER



This presentation has been prepared by Tribhovandas Bhimji Zaveri Limited ("TBZ") for informational purposes only and does not constitute or form any part of any offer, invitation or recommendation to purchase or subscribe for any securities in any jurisdiction, and no part of it shall form the basis of, or be relied upon in connection with, any contract or commitment on the part of any person to proceed with any transaction.

The information contained in this presentation has not been independently verified. No representation or warranty, express or implied, is made and no reliance should be placed on the accuracy, fairness or completeness of the information presented or contained in these materials.

Any forward-looking statements in this presentation are subject to risks and uncertainties that could cause actual results to differ materially from those that may be inferred to being expressed in, or implied by, such statements. Such forward-looking statements are not indicative or guarantees of future performance. Any forward-looking statements, projections and industry data made by third parties included in this presentation are not adopted by the Company and the Company is not responsible for such third party statements and projections.

This presentation may not be all inclusive and may not contain all of the information that you may consider material. The information presented or contained in these materials is subject to change without notice and its accuracy is not guaranteed. Neither the Company nor any of its affiliates, advisers or representatives accepts liability whatsoever for any loss howsoever arising from any information presented or contained in these materials. This presentation cannot be used, reproduced, copied, distributed, shared or disseminated in any manner. No person is authorized to give any information or to make any representation not contained in and not consistent with this presentation and, if given or made, such information or representation must not be relied upon as having been authorized by or on behalf of TBZ.



DISCUSSION SUMMARY

- Q3 & 9M FY19 Results Update
- About Us
- Operational Summary
- Business Model

Q3 FY19 RESULT HIGHLIGHTS



In Rs Mn



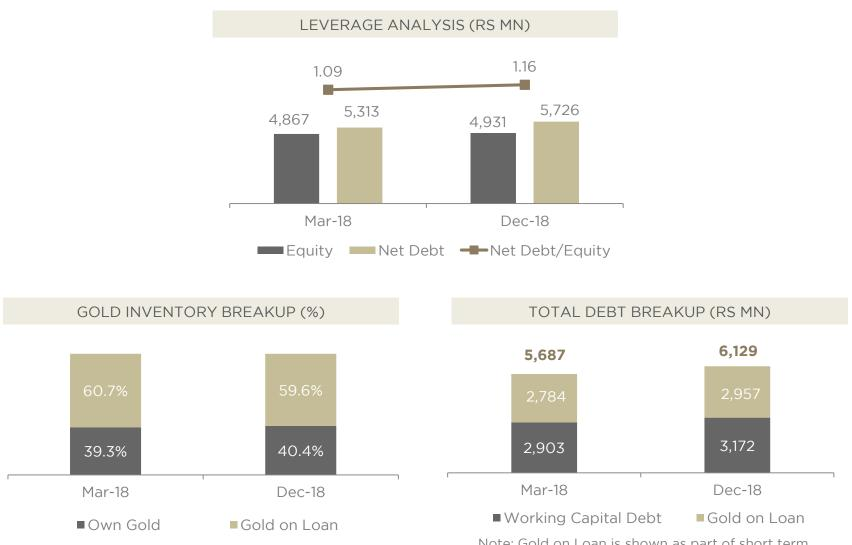
9M FY19 RESULT HIGHLIGHTS



In Rs Mn EBITDA & EBITDA MARGIN PAT & PAT MARGIN **REVENUES * & GROSS MARGIN** 14.4% 14.6% 1.1% 4.4% 1.0% 4.1% 13,483 13.178 598 140 141 541 9M FY18 9M FY19 9M FY18 9M FY19 9M FY18 9M FY19 * Net of Excise Duty **REVENUE ANALYSIS OPERATING COSTS (%)** Total Revenue Growth % 2.3% - 9M FY19 9M 4.1% 1.6% 2.0% FY19 Same Store Sales Growth % 1.8% - 9M FY19 9M 4.2% 1.4% 2.1% FY18 Share of Diamond Jewellery 22.8% (24.2%) - 9M FY19 (9M FY18) ■ Salaries ■ Advertisment ■ Rentals ■ Other Overheads

Q3 FY19 BALANCE SHEET UPDATE





Note: Gold on Loan is shown as part of short term borrowings, while some of the listed peers show it under current liabilities / trade payables

Q3 FY19 - KEY RESULT TAKEAWAYS



REVENUES:

- Revenues increased by 8.1% YoY
 - Led by 7.0% same store sales growth
 - Healthy consumer sentiments during festivals and wedding season

MARGINS:

- Gross margin improved YoY from 13.5% to 13.9% in Q3 FY19 driven by improved gold and diamond mix
- EBITDA increased by 33.3% YoY and EBITDA margin increased from 4.1% to 5.1%, led by growth in sales and strict control on operating costs

BALANCE SHEET:

- Inventory increased during the quarter due to build-up ahead of new store opening in Bengaluru in January 2019
- Total Debt grew from Rs 5,687 Mn in Mar-18 to Rs 6,129 Mn in Dec-18, inline with the increase in inventory
- Finance Cost increased inline with incremental debt. The average cost of debt was 7.6%
- Three new stores opened one in Pune, Maharashtra in October 2018, second in Ludhiana, Punjab in November 2018 and third in Bengaluru, Karnataka in January 2019.
- Our total store count has reached to 41 stores with a retail area of ~120,699 sq. ft. spread across 29 cities in 14 states



Q3 & 9M FY19 - PROFIT & LOSS STATEMENT



Particulars (In Rs Mn) - Standalone	Q3 FY19	Q3 FY18	YoY %	9M FY19	9M FY18	YoY %	FY18
Net Revenues	5,917	5,476	8.1%	13,483	13,178	2.3%	17,514
COGS	5,098	4,735	7.7%	11,520	11,279	2.1%	15,053
Gross Profit	820	741	10.6%	1,963	1,899	3.4%	2,461
Gross Margin (%)	13.9%	13.5%	31 bps	14.6%	14.4%	15 bps	14.1%
Personnel Expenses	204	188	8.5%	547	553	-1.1%	730
Other Expenses	314	327	-4.0%	818	805	1.7%	1,000
EBITDA	301	226	33.3%	598	541	10.5%	731
EBITDA Margin (%)	5.1%	4.1%	96 bps	4.4%	4.1%	33 bps	4.2%
Depreciation	27	22	20.8%	71	64	11.2%	85
Other Income	14	8	79.8%	32	39	-18.5%	70
Interest Expenses	118	97	22.1%	342	299	14.6%	397
Profit Before Tax	170	115	48.2%	216	218	-0.7%	319
Тах	59	41	43.9%	75	78	-3.4%	108
PAT	111	74	50.6%	141	140	0.9%	211
PAT Margin (%)	1.9%	1.3%	53 bps	1.0%	1.1%	-1 bps	1.2%

Q3 & 9M FY19 - BALANCE SHEET



Particulars (In Rs Mn) - Standalone	December-18	September-18	June-18	March-18	December-17
Shareholders Funds	4,931	4,823	4,879	4,867	4,803
Loan Funds	6,129	6,292	6,082	5,687	5,283
Gold on Loan	2,957	2,933	2,975	2,784	2,595
Working Capital Loan	3,172	3,359	3,107	2,903	2,688
Other Long Term Liabilities	97	76	70	62	73
Sources of Funds	11,157	11,191	11,031	10,615	10,159
Net Block	1,101	1,024	994	1,001	1,022
Other Long Term Assets	184	252	268	258	251
Inventory	11,880	11,558	10,765	10,218	10,377
Debtors	267	221	111	230	209
Cash and Bank Balance	403	328	415	374	436
Other Current Assets	475	401	170	116	125
Current Liabilities	3,153	2,593	1,692	1,581	2,261
Net Current Assets	9,872	9,915	9,769	9,357	8,886
Application of Funds	11,157	11,191	11,031	10,615	10,159



DISCUSSION SUMMARY

- Q3 & 9M FY19 Results Update
- <u>About Us</u>
- Operational Summary
- Business Model

WHY IS TBZ DIFFERENT ?



<u>Pedigree</u>

- 150+ years in jewellery business
- First jeweller to offer buyback guarantee in 1938
- Professional organisation spearheaded by 5th generation of the family

Strong Brand Value

- Healthy sales productivity
- High footfalls conversion 80%
- High ticket size Gold Rs 91 k, Diamond - Rs 129 k

Scalability & Reach

- 41 stores (120,699 sq. ft.)
- Presence 29 cities, 14 states Expansion Plan -
- ~150,000 sq. ft. (75% of expansion through franchise route)

TBZ

SUSTAINABLE COMPETITVE ADVANTAGES

Design Exclusivity

- 35 designers (incl. 16 CAD)
- 8 10 new jewellery lines/year
- In-house diamond jewellery production
- Customer loyalty
- Premium pricing

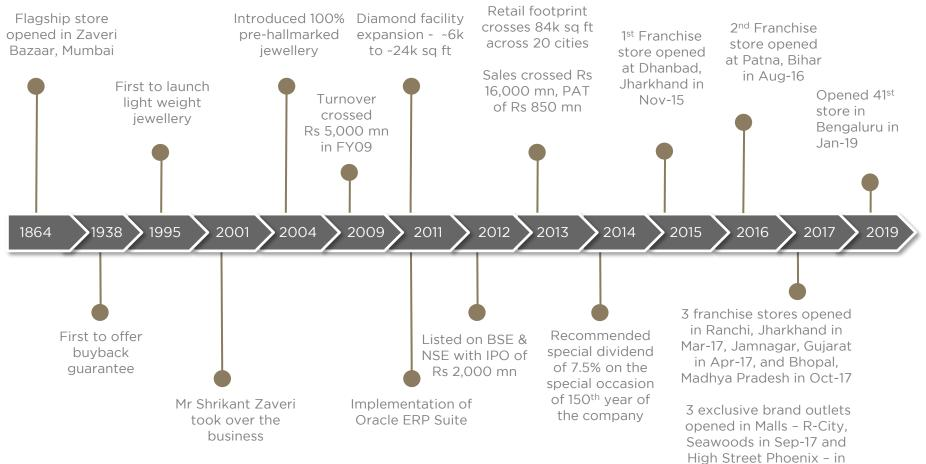
Specialty Wedding Jeweller

- ~ 65% of sales are wedding & wedding related purchases
- Compulsion buying
- Stable fixed budget purchases by customers

KEY MILESTONES



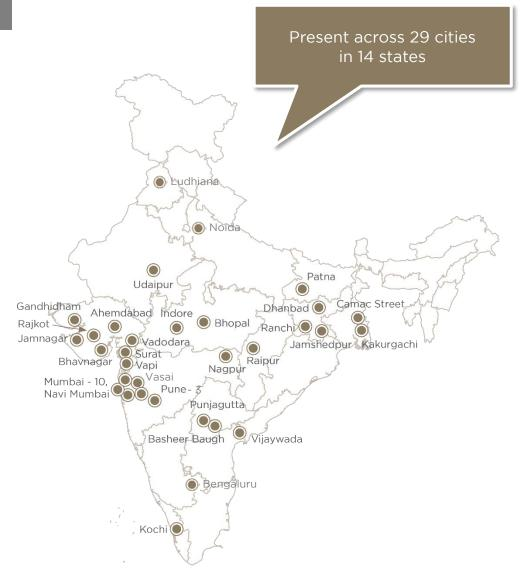
STRONG LEGACY OF MORE THAN 150 YEARS BUILT ON TRUST



Mumbai in Nov-17

RETAIL PRESENCE





PAN-INDIA PRESENCE WITH 41 STORES WITH A RETAIL SPACE OF ~120,699 SQ. FT. SPREAD ACROSS 29 CITIES IN 14 STATES

NUMBER OF STORES	TILL DATE		
Large Format (> 2,000 sq. ft.)	31		
Small Format (<= 2,000 sq. ft.)	10		
Total Stores	41		
Total Area	~120,699		



RETAIL FOOTPRINT EXPANSION







DISCUSSION SUMMARY

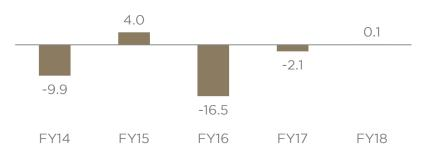
- Q3 & 9M FY19 Results Update
- About Us
- Operational Summary
- Business Model

OPERATIONAL SUMMARY



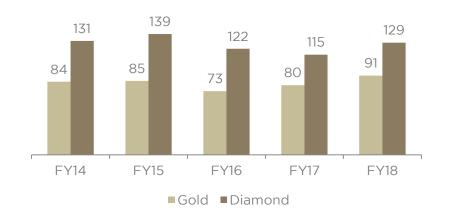


SSSG - TOTAL (%)



SSSG: Same store sales value growth

AVERAGE TICKET SIZE (RS '000)





DISCUSSION SUMMARY

- Q3 & 9M FY19 Results Update
- About Us
- Operational Summary
- Business Model

BUSINESS MODEL: MANUFACTURING



PROCUREMENT


Gold

• Raw Material - Bullion

Sources:

- Exchange & purchase of old jewellery
- Bullion dealers
- Banks imported gold
- Banks domestic gold (gold deposits) on loan

- Gold jewellery manufacturing is outsourced.
- Vast nation-wide network of 150 vendors
- Each vendor has an annual gold processing capacity of more than 100 kg.
- These vendors are associated with TBZ since generations and are experts in handmade regional jewellery designs.



MANUFACTURING

BUSINESS MODEL: MANUFACTURING



PROCUREMENT

MANUFACTURING

Diamond

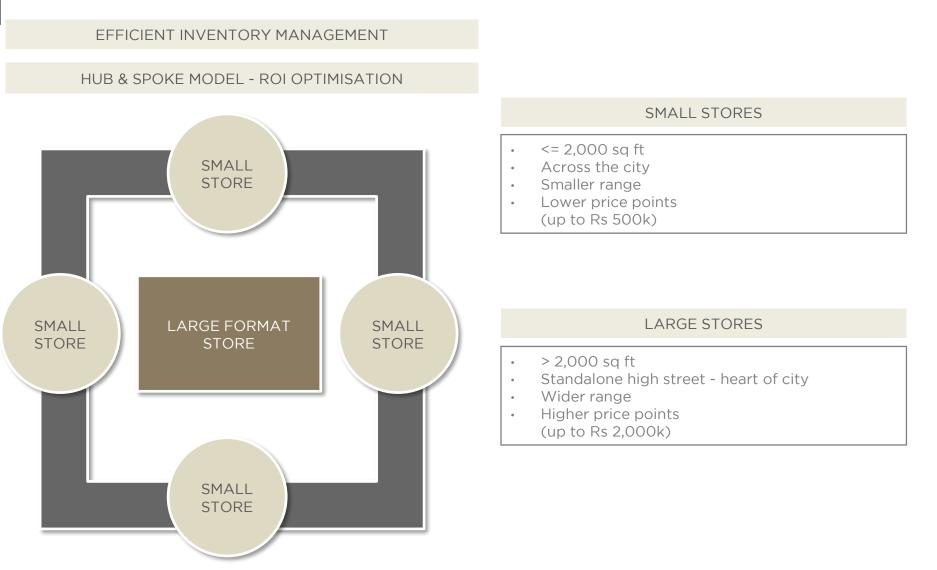
- Raw Material Cut & polished diamonds Sources:
- DTC site holders

- In-house diamond jewellery manufacturing leading to exclusive designs, lower costs, and higher margins
- Manufacturing facility at Kandivali, Mumbai spread over ~24,000 sq ft with capacity of ~200,000 cts (on dual shift basis).
- The facility also has capacity for 4,000 kg of gold refining and 4,500 kg of gold jewellery components manufacturing.



BUSINESS MODEL: RETAIL





BUSINESS MODEL: SCALABILITY



- TBZ has an expansion plan to increase its retail space from ~120,699 sq. ft. at present to around 1,50,000 sq. ft. over near term.
- TBZ plans to carry out the expansion through mix of franchisee route and addition of its own stores.
- All the prospective expansion locations have already been identified backed by 2 years of extensive market research.



GOLD METAL LOAN: EFFICENT SOURCING CHANNEL



GOLD METAL LOAN ORIGINATION

- TBZ takes 10 kg gold from a bank on lease on day 0.
- The contract for gold lease is 180 days.
- TBZ provides a bank guarantee worth 110% of gold leased.
- Total Financing cost (interest on gold lease plus bank guarantee commission) to TBZ is ~3.5% p.a.

GOLD METAL LOAN REPAYMENT

- TBZ repays the gold daily based on actual sales of gold jewellery.
- The bank converts 1 kg of gold on lease as a sale to TBZ at a reference rate set by them as on day 1.
- TBZ books a purchase of 1 kg of gold.
- The balance 9 kg worth of gold continues to remain on lease.
- TBZ again replenishes the inventory by taking 1 kg of gold on lease from bank on day1.
- Since TBZ's gold jewellery inventory turns 2-3 times, it repays the gold lease before 180 days.

GOLD METAL LOAN ADVANTAGES

- Interest Cost Savings: Borrowing cost on gold lease is significantly lower compared to working capital borrowing cost.
- **No Commodity Risk:** Since gold is taken on lease, there is no gain if gold prices increase or loss if gold prices decrease.

GOLD METAL LOAN LIMITATIONS

- **Sharp increase in gold prices:** Gold lease is marked to market on a daily basis. So any increase in gold price will cause TBZ to top up its bank guarantee.
- **Bank Guarantee limitations:** Bank guarantee issued by the bank to TBZ is based on the drawing power enjoyed by TBZ.
- **Contract Period:** If TBZ is unable to sell the gold on lease within 180 days, then they will have to convert the balance unutilized gold to purchase.

AWARDS & RECOGNITION



- "DIAMOND VIVAH JEWELLERY OF THE YEAR" Retail Jeweller India Awards - 2018
- "INDIA'S MOST PREFERRED JEWELLERY BRAND" UBM India - 2017
- "BEST RING DESIGN OVER Rs. 2,50,000" JJS-IJ Jewellers Choice Design Awards - 2016
- "TV CAMPAIGN OF THE YEAR" 12th Gemfields Retail Jeweller India Awards - 2016
- "DIAMOND JEWELLERY OF THE YEAR" 12th Gemfields Retail Jeweller India Awards - 2016
- "BEST NECKLACE DESIGN AWARD- 2016" JJS-IJ Jewellers' Choice Design Award - 2016
- "ASIA'S MOST POPULAR BRANDS 2014 " World Consulting & Research Corporation (WCRC) – 2014
- "BEST JEWELLERY COMPANY AWARD" Gems & Jewellery Trade Council of India Excellence Awards - 2014









Saurav Banerjee Chief Financial Officer

Tribhovandas Bhimji Zaveri Limited +91 022 30735000 saurav.banerjee@tbzoriginal.com

DICKENSON

Nilesh Dalvi IR Consultant Dickenson Seagull IR +91 9819289131 nilesh.dalvi@dickensonir.com