



#### 14th August, 2023

Corporate Relations Department	Listing Compliance Department
BSE Limited Phiroze Jeejeebhoy Towers, Dalal Street, Mumbai - 400 001	National Stock Exchange of India Limited Exchange Plaza, Plot No. C/1, G Block, Bandra-Kurla Complex, Bandra (East), Mumbai - 400 051
Scrip Code: 506194 Class of Security: Equity	Symbol: ARIHANTSUP Series: EQ

#### Subject: Re-uploaded of the Earnings Presentation of the Financial Results for the Quarter ended 30<sup>th</sup> June, 2023

Dear Sir/ Ma'am,

Pursuant to Regulation 30 of SEBI (Listing Obligation and Disclosure Requirements) Regulation, 2015 please find attached herewith the revised earnings Presentation for the Quarter ended 309 June, 2023.

Since the alignment on page 2 of the investor presentation uploaded on stock exchange is inverted, we are hereby enclosing the realigned earnings presentation of the financial results for the Quarter ended 30° June, 2023.

Kindly take the above on your records and inform the Stakeholders accordingly.

Thanking you,

Yours faithfully,

For and on behalf of the Board of Directors Arihant Superstructures Limited

Parth Ashokkumar Chhajer Whole-Time Director DIN: 06646333





and general in FUTY LINESCHART CONLINE CONFERENCE AND ADDRESS AND ADDRESS VISIO DAVISOR & ESTRALAMENTA CONFERENCE AND ADDRESS AND ADDRESS ADDRESS AND ADDRESS AND ADDRESS ADDRESS AND ADDRESS AND ADDRESS ADDRESS ADDRESS AND ADDRESS AND ADDRESS ADDRESS ADDRESS AND ADDRESS ADDRESS

Reader Version 12.1

L51900MH1983PLC029643

Arihant Aura, B-Wing, 25" Floor, Plot No 13/1, TTC Industrial Area, Thane Belapur Road, Turbhe, Navi Mumbai, Maharashtra - 400705

Tel.: 022 6249 3333 022 6249 3344

Emoil : info

: info@asl.net.in












## Arihant Avanti , Shil Phata (The Palatial) – New Launch 15 Lakhs sq.ft. comprising of 2000 Flats



\* Elevation image is an Artist's impressions for representational purposes only





## Arihant World Villas (353 Villas for Sale), Chowk, Panvel, 17 Lakh sq.ft. Club 10 Gymkhana (Membership Annuity Business) Tranquil Hotel Resort (Hospitality Annuity Business)

- Arihant Superstructures Ltd. announces its premium luxury product categorised as platinum series Arihant World Villas through an outright purchase of ~77 acres of land at Chowk, which is at a prime location surrounded by nature all around, off the old Mumbai-Pune highway and a 30-minute drive from the upcoming Navi Mumbai international airport and 60-minute drive from South Mumbai.
- The development potential of the same is expected to be around 1.7 mn Sq. ft. area, with Gross Development Value (GDV) of INR 10 bn+, starting with development of 353 villas
- Along with this, ASL is planning to develop a 200 key resort on 9.5 acres and a sports club and gymkhana on 10.5 acres. The gymkhana would have a revenue stream of membership fees with additional revenues from sale of food, drinks, entertainment & sports venue sales, while the resort would be ideal for wedding destination events & corporate events apart from rooms on rent.
- Both these would require an investment of 250 crores and will generate annuity income, and also strengthen the balance sheet with asset creation and yield on IRR of around 15% p.a.

## Arihant - World Villa (Situated at Chowk)





\* Elevation image is an Artist's impressions for representational purposes only

## CMD's Message



In the last few months, the company's focus was towards acquisition, designing & approvals of the 2 premium segment projects Arihant World Villas at Chowk Panvel (77 acres fully paid up) & "The Palatial" Towers Project Arihant Avanti at Kalyan-Shil Road-Dombivali Road. This adds to our basket of on-going premium projects Arihant Advika, Vashi and Arihant Clan Aalishaan, Kharghar.

As a part of our business strategy, we would also be investing into annuity assets the first one being Club 10 Gymkhana (membership fees and support sales), and Tranquil Hotel & Resorts of 200 keys designed for destination wedding corporate and MICE programs.

We see going forward focus on sales & execution at site to speed up the completion of business that will lead to profits on to the balance sheet. Company is still eyeing new project acquisition at less capital deployment. We as management and promoters are confident of racing with the same speed as real estate sector is poised for & we surely will strengthen our foundation & position in Navi Mumbai Raigad Sector, the fastest developing & fast selling real estate in MMR.

We have delivered on our promises on business development in FY24. The topline and margins shall see a sustainable improvement hereon.

### VISION

To nurture the best talent and be a "Built to Last" company

### MISSION

To construct the most efficient spaces for our customers while leaving the least ecological footprint

### POLICY

To share wealth with all the stake holders and contribute to the well-being of society at large

## Snapshot





Largest real estate player in MMR region



12,000+ units in over 60+ projects delivered till date



Balanced portfolio of projects in luxury , Mid-Income and affordable housing.



Area under development grew by 8x and Net worth by 4.7x in last decade



Projects spread across 11 different micro-markets in MMR and Jodhpur



One of the lowest Avg. land acquisition Cost in the industry of < INR 400/Sq.ft



Highest market share in Navi Mumbai and most micro markets operating in



INR 99,000 Mn Revenue Potential, 11,000 units 17.3 mn sq.ft.



3 Year Revenue CAGR 18.14%



3 year EBITDA CAGR 18.81%



3 year PATCAGR 56.66%



FY23 ROCE – 15% ROE- 16%

## Company Overview

SUPERSTRUCTURES LTD.

- Established in 1994, Arihant Superstructures Ltd. (ASL) is one of the largest real estate players in MMR region
- Headquartered out of Navi Mumbai, Maharashtra, the company has a dominant presence in high growth micromarkets of Mumbai MMR; namely Badlapur, Shilphata, Taloja, Titwala, Kalyan, Chowk, Kharghar, Vashi,, Panvel, Karjat and Khopoli and also in Jodhpur, Rajasthan.
- Arihant has also recently ventured into premium luxury real estate segment to develop Villa projects, hotel, a resort and a sports gymkhana on 77 acres of prime land at Chowk off the old Mumbai-Pune highway.
- With other projects like Arihant Advika, Arihant Aalishan & Arihant Ayati in the premium segment, the company
  has a best blend of projects in both luxury and affordable housing.
- The company has established a powerful brand name for itself in all regions of its presence and has the large market share in almost all the regions it operates in.
- The company operates under a uniquely designed portfolio of development projects to cater to all sections of society, calling it "Mirroring the population-matrix", which helps in **de-risking the company** from demand stagnancy during any industry cycles.
- It has completely integrated in-house capabilities of land acquisition & procurement, liaison, design & engineering, EPC and marketing & sales.
- The company enters into JD, JV, DM arrangements in the mid-income segment to remain Asset-Light with close to 18% of Ongoing development area are on an asset-light model.
- Over the years, ASL has carved a niche for itself as an industry benchmark for quality, customer focus, robust engineering, uncompromising business ethics, and strong capability to carry-out end-to-end operations of any project.

Q 1 FY24 Highlights

**454** Units Sold

3.9 lakhs Sq.ft Area Sold

> 1,056 Mn INR Collection

2,450 Mn INR Value of Sales



# Q1-FY24 FINANCIAL OVERVIEW

## Q1-FY24 Financial Highlights



### Q1-FY24 Financial Highlights:

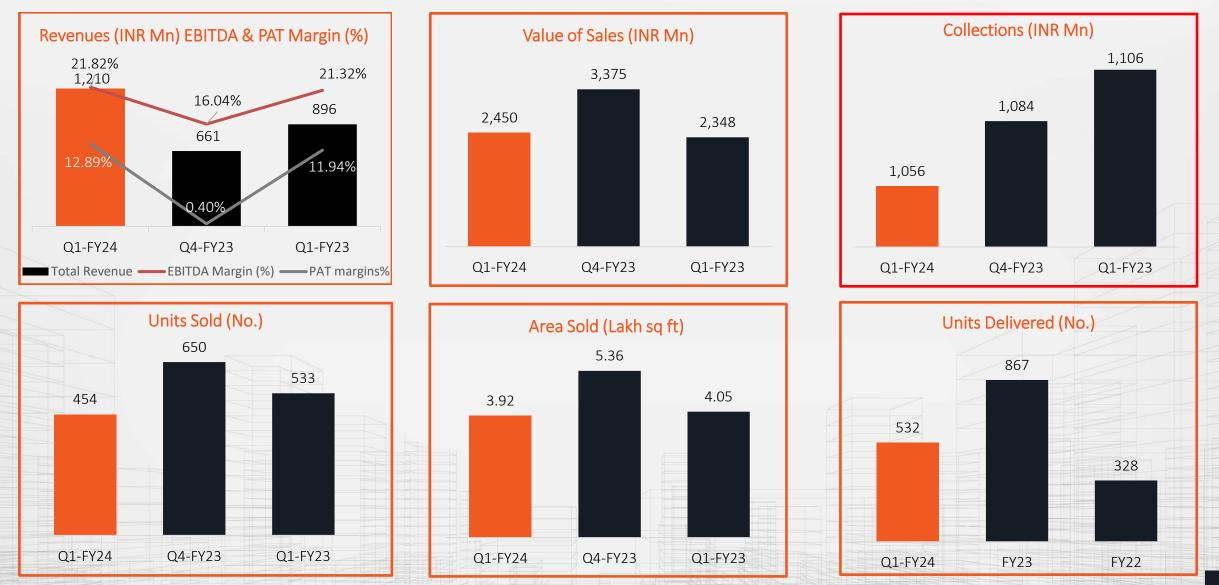
INR 1,210 Mn	INR 264 Mn	21.82%
Total Revenues	EBITDA	EBITDA Margin
INR 156 Mn	12.89%	INR 2.85
PAT	PAT Margin	EPS

### Q1-FY24 Operational Highlights:

- The collections of INR 1,056 Mn from the sale value of INR 2,450 Mn was received.
- 3.92 lakhs square feet area was sold comprising of 454 units in Q1-FY24.
- The company ventured into Villa project and a Palatial project at Chowk MMR aggregating to ~51 acres in addition to the 25 acres previously procured by the company.
- Acquisition of 3630 sq. mtrs of land to complete the projects balance land totaling to 31,860 sq. mtrs (`8 acre)

## Key Quarterly Performance Indicators





## Quarterly Financial Performance



Particulars (INR Mn)	Q1-FY24	Q4-FY23	Q-o-Q	Q1-FY23	Ү-о-Ү
Total Revenues	1,210	661	83.1%	896	35.0%
Total Operating Expenses	946	555	70.6%	705	34.2%
EBITDA	264	106	NA	191	38.7%
EBITDA Margins (%)	21.82%	16.04%	578 bps	21.32%	50 bps
Depreciation	5	5	-	5	-
Interest	65	85	-	48	35.4%
Profit Before Tax	194	16	NA	138	40.6%
Тах	38	14	NA	31	22.6%
Profit After tax	156	2	NA	107	45.8%
PAT Margins (%)	12.89%	0.30%	NA	11.94%	95 bps
Diluted EPS (INR)	2.85	(0.25)	NA	2.12	34.4%

## New Launch Pipeline- Residential Projects FY24



Project	Location	Category	Timeline	No. of Units	Area (Sft)	Est. Revenue potential (INR Cr)
Anmol	Kalyan	Affordable	Q2 - FY24	192	1,69,008	81
Aaradhya	Badlapur	Affordable	Q3 - FY24	178	1,29,084	52
Aspire	Panvel	Mid-Income	Q3 - FY24	320	3,13,600	210
Aakarshan	Karjat	Affordable	Q3 - FY24	198	1,52,769	52
Aloki	Kalyan	Affordable	Q3 - FY24	220	1,65,736	80
Aaradhya	Taloja	Affordable	Q4 - FY24	439	2,66,378	135
Avanti	Shilphata	Mid-Income	Q4 - FY24	425	3,40,000	204
World Villas	Chowk	Mid-Income	Q4 - FY24	150	3,00,000	90
Total (B)				2,122	18,36,575	904

\*Project includes new phase or new towers/wings in existing phase #Management Estimate for reference only and subject to periodic reviews



# CORPORATE OVERVIEW

## Competitive Advantages





## **Board of Directors**

### **Executive Directors**



Ashok Chhajer Chairman & Managing Director

Over 2 decades in the real estate business Prior experience ranging from textile, oil refinery to real estate sector

At Arihant, he oversees corporate strategy, project design and land acquisition functions

Works relentlessly towards, transparency, corporate governance and stakeholder management

Nimish Shah Whole-Time Director

A civil engineer with over 19 years experience in construction and related activities

Actively involved in all the nuances of engineering including Planning and Execution, project estimation, contracts and site organization of projects

Earlier a government registered contractor in Maharashtra and was also associated with several entities in real estate sector

### Parth Chhajer Whole-Time Director

Worked briefly with the leading capital markets group CLSA in its India Equity Research Team before joining ASL in 2018

Responsible for product development, marketing & sales strategy and actively involved in finance function

He is a Bachelor of Science (Economics) from Pennsylvania State University, USA.

### Independent Directors

### Raj Narain Bharadwaj, Independent Director

Former Chairman and Managing Director of Life Insurance Corporation of India Has vast experience in economics and BFSI Former Member of the Securities Appellate Tribunal, Government of India and Ministry of Finance

### Mr. Pramod Deshpande Independent Director

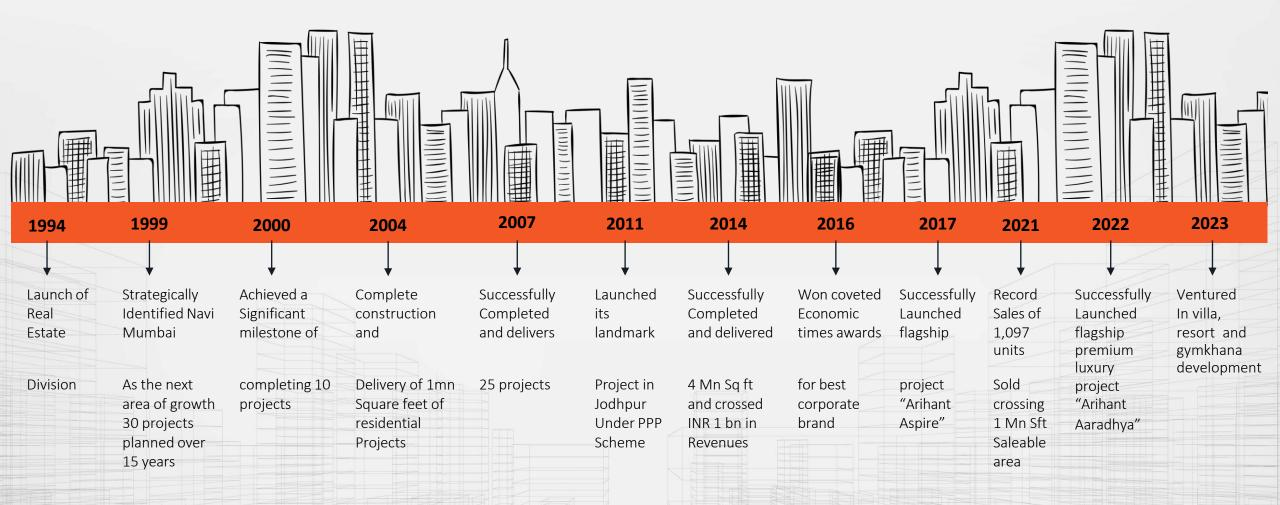
Worked for over 35 years from 1984 in Semi Govt.,
Corporation of Govt Maharashtra in MIDC.
During the tenure serve in various department of MIDC like Architecture & Planning,
SEZ, DMICDC & other departments and retired from MIDC as Associate Architect as Class I officer IN December 2016.

## Key Management Personnel



<ul> <li>Mr. Dhiraj Jopat – Chief Financial Officer</li> <li>Qualified professional with over 27 years of experience.</li> <li>He is a Chartered accountant, cost and management accountant, company secretary and an advanced management graduate from IIM, Bangalore.</li> <li>He has special insight on IBC, valuation of financial assets and securities as being qualified from Insolvency &amp; Bankruptcy Board of India, New Delhi</li> </ul>	<ul> <li>Mr. Bhavik Chhajer - Head Business Operations &amp; HR</li> <li>He is a Bachelor of Science (Business) from Indiana State University, USA</li> <li>Has been responsible for construction activities along with efficient material procurement. Additionally he oversees Human Resource department.</li> <li>He joined ASL group in 2020 before which he has worked with organizations like HDFC Red and Jones Lang LaSalle in developing solutions in real estate sector</li> </ul>				
<ul> <li>Mr. Vijay Desai - Chief Engineer</li> <li>He is a graduate in BE Civil and has procured MBA in operations</li> <li>Has 33 years of work experience in concept &amp; initiation, planning, execution, monitoring and close out of multiple projects concurrently, Brown field, Renovation, SEZ, Hotels, Residential, Mall, Multiplexes, Hypermarkets, Industrial, and Power Projects.</li> <li>Has completed project aggregating to 20 Mn Sq.ft.</li> </ul>	<ul> <li>Mr. Kapil Sengar - VP Sales</li> <li>18 Years of experience in sales across industries such as Real Estate, Finance &amp; Insurance</li> <li>Prior to joining ASL, Kapil has worked with reputed brands like Reliance, Kotak Mahindra, HSBC and Adhijraj Constructions</li> <li>Kapil has an MBA from DAVV, Indore</li> </ul>				
agencies • Has worked with a leading media ag	gagement and relationships with all media gency for more than 15 years and handled Ig, Clothing brand and Retail Brands, Child				





## Awards and Recognition

the Year





## **ESG** Initiatives







### Environment

- Most of ASL's developments have sewage treatment plants, rainwater harvesting, solar power & heating as well as a green cover.
- Use of Aerated Autoclave blocks having lower embodied energy and much higher insulation value.
- Energy efficient lighting and use of low VOC paints & adhesives.
- The company's flagship project Arihant Aspire has been precertified in the 'Platinum' category by IGBC.



### Social

- Besides executing projects responsibly, we have invested in education, environment sustainability, economic empowerment, rural development, health care and sanitation.
- Social development by supporting Rural development projects, rural infrastructure and livelihood enhancement projects
- Disaster management, including relief, rehabilitation and reconstruction activities
- Promoting education, including special education and employment enhancing vocation skills

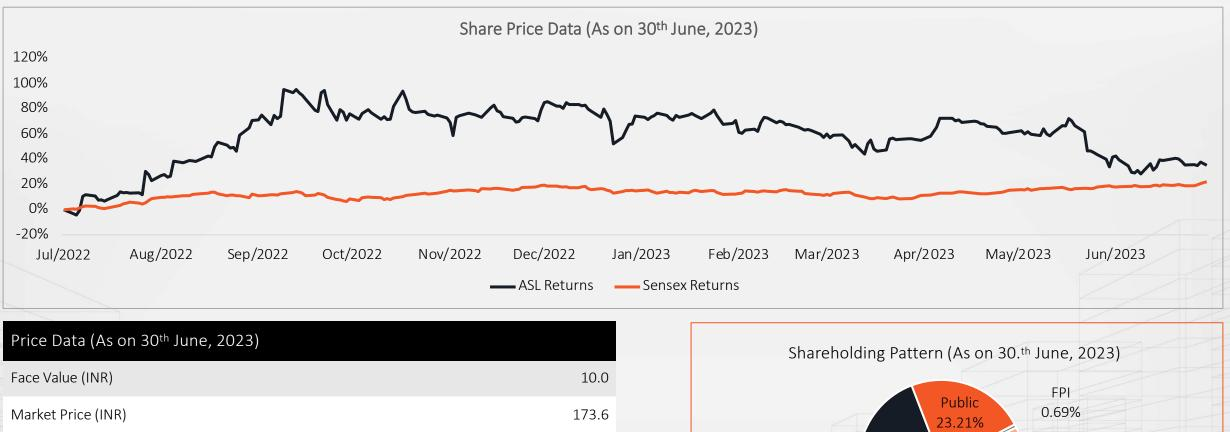


### Governance

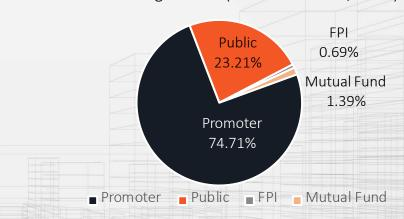
- The Board inculcates culture of accountability, transparency, and integrity
- The Company has adopted governance framework in accordance with the applicable SEBI Regulations

### Capital Market Data (Bloom: ARSU: IN, BSE: 506194, NSE: ARIHANTSUP)











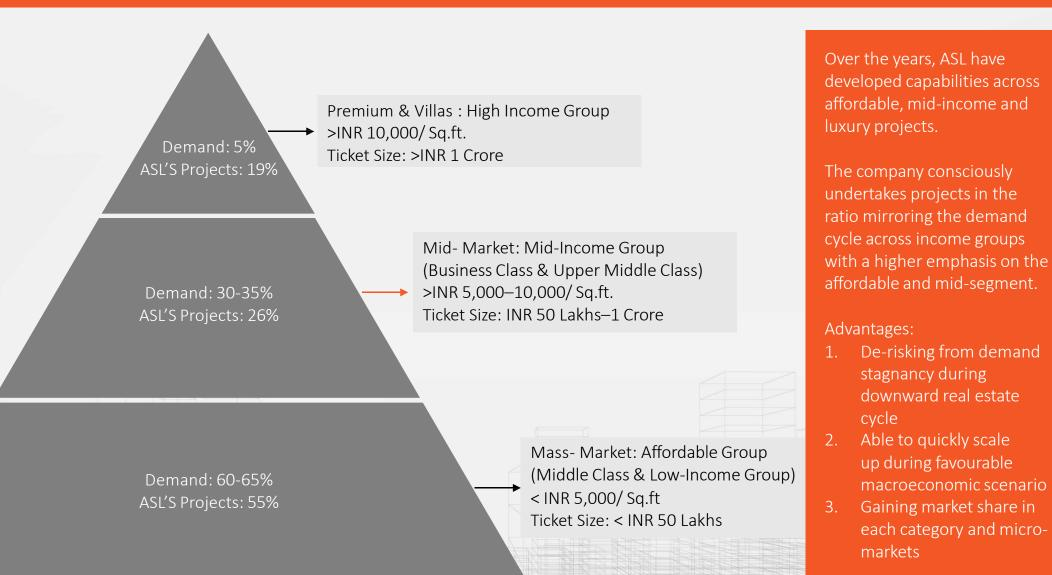
# BUSINESS OVERVIEW

## Project Portfolio Development Strategy



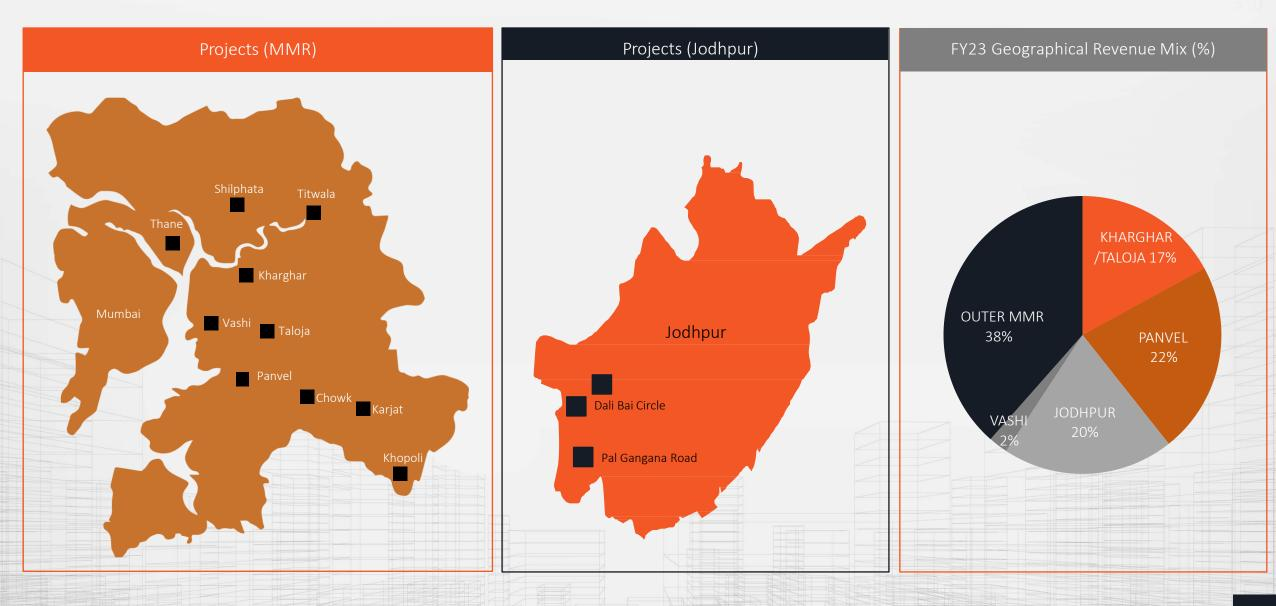
*"Mirroring the Population Matrix"* 

ASL's business strategy is to mirror the population matrix and hence the supply of projects is in line with the socio-economic spread of the population



## Geographical Presence





## Ongoing Residential Projects



	~4.52 Mn Sq.ft. Project Portfolio												
MMR Projects	Location	Economic Interest of ASL (%)	Total units (No.)	Units Booked (No.)	Total Saleable Area (Sq.ft)	Area Booked (Sq.ft)	Sale value of booked area (INR Mn)	Amount Received (INR Mn)	Revenue Potential of Balance inventory (INR Mn)	Total Estimated Receiveable (INR Mn)	Revenue Recognized (INR Mn)	Balance Potential Revenue (INR Mn)	Project Completion Status (%)
Aayan	Titwala	100%	230	15	158,247	3,441	15	1	658	672	-	673	-
Aarohi	Shilphata	100%	51	43	72,381	62,021	317	274	61	105	233	146	79%
Aloki	Karjat	60%	248	146	161,149	86,817	340	244	223	318	157	405	55%
Aalishan	Kharghar	60%	811	461	999,872	559,720	4,345	3,182	4,288	5,451	2,270	6,362	41%
Aspire	Panvel	60%	1,549	1,199	1,547,694	1,206,864	7,542	3,871	2,148	5,819	3,678	6,013	37%
Anmol Ph 3	Badlapur	60%	119	69	84,938	53,232	192	177	129	145	160	161	84%
Advika	Vashi	60%	327	32	491,620	45,230	689	203	1,562	2,048	-	2,251	16%
5Anaika	Taloja	60%	435	283	362,672	219,868	1,012	789	726	949	455	1,283	49%
Amisha Ph 2	Taloja	60%	134	86	75,394	45,250	176	141	122	157	114	184	72%
Aakarshan	Taloja	100%	439	135	266,378	84,507	424	92	891	1,223		1,315	-
Aaradhya	Kalyan	60%	440	202	302,524	146,661	636	204	740	1,171	108	1,268	28%
Total			4,783	2,671	4,522,869	2,513,611	15,688	9,177	11,548	18,058	7,175	20,060	

Note: Area potential is as per management estimates subject to plan approvals from regulatory authorities Above figures are based on Management Estimates which are subject to change

## Forthcoming Residential Projects



		~9.89	Mn Sq.ft. Project Portfolio		
			MMR projects		
Category	MMR Projects	Location	Total Units (No.)	Total Saleable Area (Sq.ft)	Economic Interest of ASL
Premium	World Villas	Chowk	353	17,94,000	100%
Mid-Income	Aspire	Panvel	1,648	15,68,960	60%
	Avanti (New)	Shilphata	1470	11,75,964	100%
	Amisha	Taloja	274	2,20,514	60%
	Arshiya	Khopoli	1135	8,56,669	100%
	Aayan (New)	Titwala	618	3,78,243	100%
Affordable	Aakarshan	Taloja	1928	12,56,240	100%
	Aaradhya	Kalyan Annexe	770	6,06,978	100%
	Anmol	Badlapur	261	1,98,806	60%
	Aloki	Karjat	198	1,52,769	60%
Total			8,302	67,89,898	
			Jodhpur Projects		
Category	Jodhpur Projects	Location	Total units (No.)	Total Saleable Area (Sq.ft)	Economic Interest of ASL
	Anchal	Dal Bai Circle	1,848	17,38,800	100%
Affordable	Adita	Pal Gangana Road	72	1,30,730	100%
	Ashray	Dal Bai Circle	162	91,653	100%
Total			2,082	19,61,183	

Above figures are based on Management Estimates which are subject to change

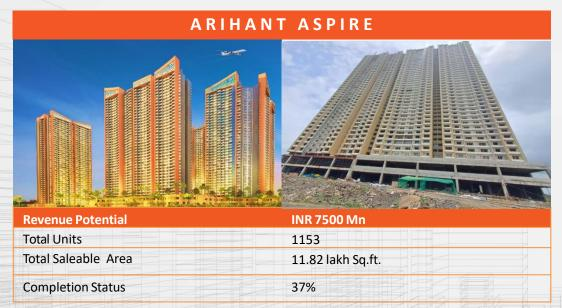
## **Residential Projects**



### ARIHANT AMISHA







### \* Elevation image is an Artist's impressions for representational purposes only



## **Residential Projects**



### ARIHANT 5 ANAIKA

Revenue Potential	INR 1,200 Mn
Total Units	435
Total Saleable Area	3.62 lakh Sq.ft.
Completion Status	49%

### ARIHANT ADVIKA



### ARIHANT AARADHYA



### \* Elevation image is an Artist's impressions for representational purposes only

### ARIHANT AALISHAN

**Completion Status** 



41%

## **Residential Projects**



### ARIHANT ALOKI

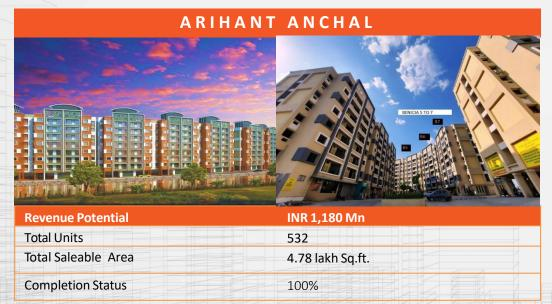





Revenue Potential	INR 600 Mn
Total Units	248
Total Saleable Area	1.61 lakh Sq.ft.
Completion Status	62%

### ARIHANT AAYAN





\* Elevation image is an Artist's impressions for representational purposes only



Revenue Potential	INR 400 Mn	
Total Units	72	
Total Saleable Area	1.30 lakh Sq.ft.	
Completion Status	100%	



# HISTORICAL FINANCIAL OVERVIEW

## Historical Consolidated Income Statement



Particulars (INR Mn)	FY21	FY22	FY23	Q1-FY24
Total Revenues	2,723	3,325	3,917	1,210
Total Operating Expenses	2,221	2,613	3,395	946
EBITDA	502	713	798	264
EBITDA Margins (%)	18.43%	21.43%	20.38%	21.82%
Depreciation	20	17	20	5
Interest	281	210	256	65
Profit Before Tax	200	485	522	194
Тах	43	71	96	38
Profit After tax	157	414	426	156
PAT Margins (%)	5.78%	12.44%	10.89%	12.89%
Diluted EPS (INR)	2.71	10.02	7.63	2.85

## Historical Consolidated Balance Sheet



31

Particulars (INR Mn)	FY21	FY22	FY23
ASSETS			
Non-Current Assets			
Property, Plant & Equipment	89	91	103
Intangible Assets	1	1	1
Investment in Property	114	114	116
Financial Assets			
(i)Investments	0	0	0
(iii)Other financial Assets	314	340	399
Deferred tax Assets	2	2	1
Sub Total Non Current Assets	520	549	620
Current Assets			
Inventories	3,547	4,470	4,838
Financial Assets			
(i) Investment	0	0	0
(ii)Trade Receivables	260	598	852
(iii)Cash and Bank Balance	120	147	80
(iv)Loans	49	124	0
(v) Other Financial Asset	28	59	57
Land	1,989	2,195	2,932
Current Tax Assets	60	32	18
Other Current Assets	316	370	931
Sub Total Current Assets	6,369	7,995	9,708
TOTALASSETS	6,889	8,544	10,328

Particulars (INR Mn)	FY21	FY22	FY23
EQUITY AND LIABILITIES			
Share Capital	412	412	412
Other Equity	1,221	1,618	1,686
Non-controlling interest		246	359
Total Equity	1,633	2,030	2,456
Non Current Liabilities			
Financial Liabilities			
(i)Borrowings	2,500	1,752	3,109
Provisions	1	4	-
Sub Total Non Current Liabilities	2,501	1,756	3,109
Current Liabilities			
(i)Borrowings	455	1,241	210
(ii)Trade Payables	528	618	746
(iii)Other Financial Liabilities	36	93	52
Other current Liabilities	1,729	2,804	3,738
Provisions	6	2	17
Sub Total Current Liabilities	2,754	4,758	4,763
TOTAL EQUITY AND LIABILITIES	6,888	8,544	10,328

Debt Pattern



Particulars	As on 30 <sup>th</sup> June, 2023 (INR Mn)			
Gross Debt	4,188			
Less: Cash and Cash equivalents	67			
Less: Investments	0.28			
Net Debt	4,120			
Net worth	2,609			
Unsecured Loans & Others	2,625			
Adjusted Net Debt	1,496			
Adj. Secured Net Debt / Equity	0.59			

Note:

- The debt serviceable (institutions/Bank) is INR 1,563
   Mn with a debt-to-equity ratio of 0.59 giving less outflow of cash received.
- The unsecured debt is payable when accrued to the lenders by giving more liquidity to the company for growth.

## **Historical Performance Indicators**

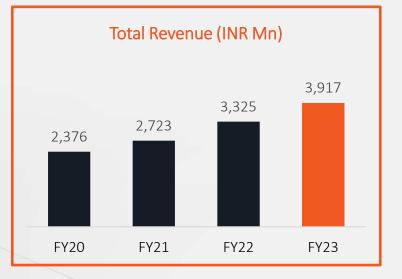


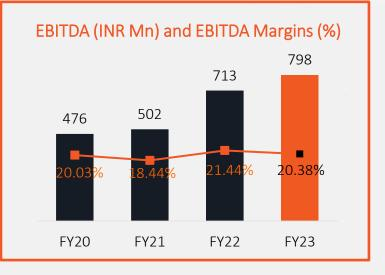


\*Value of sales saw a reversal due to refunds to few buyers in Arihant Aaakarshan Project in Taloja

## Historical Financial Performance







2,030

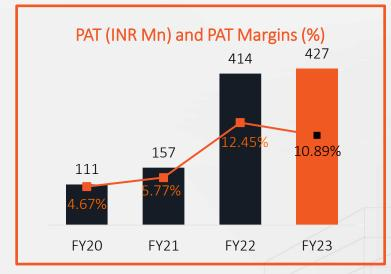
FY22

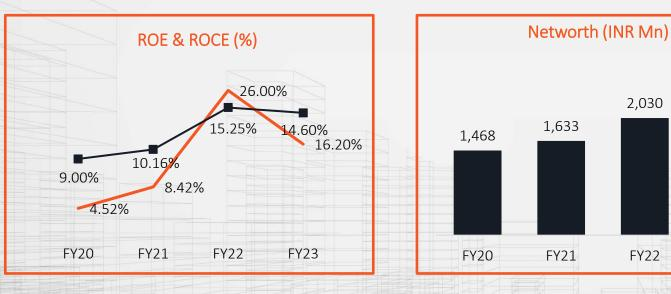
1,633

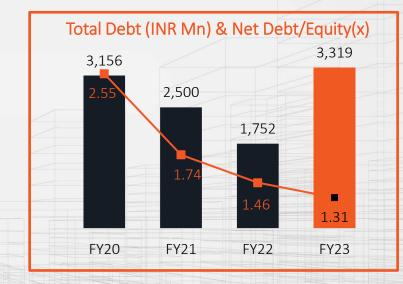
FY21

2,456

FY23









## INDUSTRY OVERVIEW

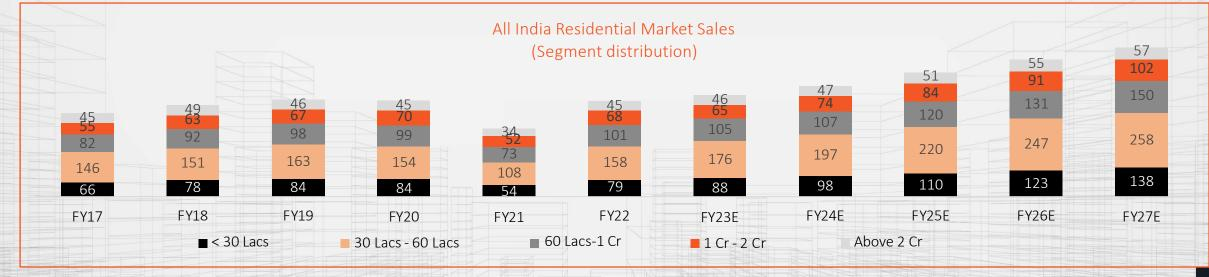
## Real Estate Scenario- India

- The Indian real estate sector is expected to reach US\$1 trillion in market size by 2030 up from US\$200 in 2021.
- Indian real estate industry contributes ~7% to the Indian GDP and is expected contribute 13% to country GDP by 2025. It is one of the key barometers of the economic growth.
- According to industry experts, the Indian luxury housing sector is expected to grow by 12-16% CAGR in the next five years, with a significant section of the middle class and upper-middle-class driving demand
- The sale of luxury homes in India rose 130% in the H1 2023
- Residential demand in the country has surged to a 9 year high in terms of annual sales in 2022 inspite of several hurdles like the implementation of metro cess, the Reserve Bank of India raising policy rates, effectively raising the stamp duty by 1% and rise in housing prices, the market shows strength.
- Strong consumer sentiments supported by a rise in income levels, and need for house ownership are key drivers for residential sales.



Sales of Luxury Flats (in units)					
City	Total housing units				
city	2022	2023			
Delhi-NCR	600	1,900			
Mumbai	800	1,150			
Pune	140	150			
Bengaluru	50	50			
Kolkata	50	100			
Hyderabad	50	430			
Chennai	50	250			

Source :CBRE



Sources : IBEF website, Knight Frank India real estate report, www.mordorintelligence.com

## **Residential Housing Scenario- MMR**



- Mumbai is among the top 50 cities globally which will see the most significant increase in population, by 2030.
- Mumbai and its metropolitan region (MMR) recorded a robust growth of 282% in the new supply in 2022, with 1,65,634 units launched, surpassing the pre-RERA and pre-pandemic levels.
- MMR currently is the largest property market amongst the top cities of India, with maximum new launches were in the micro localities of Dombivli, Thane West, Panvel, Mira Road East and Virar, which took a combined share of 29% in overall new supply.
- The MMR market is expected to clock an absorption volume of 113 Mn Sq.ft. in FY2026-27, where 30-60 lakh segment will grow the fastest.
- Drivers of boost of sales are completion of key Infrastructure by 2026 like: Navi Mumbai Airport, MTHL, CST Panvel Fast Corridor, and Metro Corridors.
- Affordable markets like Khopoli, Panvel, Taloja, Badlapur will have a high growth rate, benefitting in a travel time improvement and neighborhood upgradation due to the completion of the key infrastructure being developed.

Residential Sales by ticket size (%)							Sales, launches and inventory			
Category	Cost	H2 CY20	H1 CY21	H2 CY21	H1 CY22	H2 CY22	H1 CY23	MMR	March 22	March 23
	Segment (INR)							Launch (mn sq ft)	19.8	7.4
Affordable <	5 Million	43%	42%	42%	40%	35%	32%	Sales (mn sq ft)	12.0	13.6
Mid Income 5	– 10 Million	36%	39%	35%	35%	37%	38%	Inventory (mn sq ft)	274	256
High-Income >	10 Million	21%	20%	23%	25%	28%	30%	Prices (Rs/sq ft)	10,800	12,496

## Disclaimer



#### Arihant Superstructers Ltd.

No representation or warranty, express or implied, is made as to, and no reliance should be placed on, the fairness, accuracy, completeness or correctness of the information or opinions contained in this presentation. Such information and opinions are in all events not current after the date of this presentation. Certain statements made in this presentation may not be based on historical information or facts and may be "forward looking statements" based on the currently held beliefs and assumptions of the management of Arihant Superstructures Ltd., (the "Company" or "ASL") together with its Subsidiaries (collectively, the "Arihant Group") which are expressed in good faith and in their opinion reasonable, including those relating to the Company's general business plans and strategy, its future financial condition and growth prospects and future developments in its industry and its competitive and regulatory environment.

Forward-looking statements involve known and unknown risks, uncertainties and other factors, which may cause the actual results, financial condition, performance or achievements of the Company or industry results to differ materially from the results, financial condition, performance or achievements expressed or implied by such forward-looking statements, including future changes or developments in the Company's business, its competitive environment and political, economic, legal and social conditions. Further, past performance is not necessarily indicative of future results. Given these risks, uncertainties and other factors, viewers of this presentation are cautioned not to place undue reliance on these forward-looking statements, although we believe that the assumption on which our forward-looking statements are based are reasonable, any of those assumptions could prove to be inaccurate and, as a result, the forward-looking statement based on those assumptions could be materially incorrect *The Company disclaims any obligation to update these forward-looking statements to reflect future events or developments*. The viewers of this presentation are cautioned not to place undue reliance on these forward-looking statements on these forward-looking statements and management estimates.

This presentation is for general information purposes only, without regard to any specific objectives, financial situations or informational needs of any particular person. This presentation does not constitute an offer or invitation to purchase or subscribe for any securities in any jurisdiction, including the United States. No part of it should form the basis of or be relied upon in connection with any investment decision or any contract or commitment to purchase or subscribe for any securities. None of our securities may be offered or sold in the United States, without registration under the U.S. Securities Act of 1933, as amended, or pursuant to an exemption from registration there from. Moreover, both express or implied representation or warranty is made as to, and no reliance should be placed on, the accuracy, completeness, reasonableness or reliability of this information. None of the directors, promoters or employees of the Arihant Group or any of its affiliates, advisors or representatives accepts any responsibility or liability regarding the accuracy or validity of the information provided herein or any loss or damage suffered by anyone due to perusal of this document.

This presentation is confidential and may not be copied or disseminated, in whole or in part, and in any manner.

#### Valorem Advisors Disclaimer:

Valorem Advisors is an Independent Investor Relations Management Service company. This Presentation has been prepared by Valorem Advisors based on information and data which the Company considers reliable, but Valorem Advisors and the Company makes no representation or warranty, express or implied, whatsoever, and no reliance shall be placed on, the truth, accuracy, completeness, fairness and reasonableness of the contents of this Presentation. This Presentation may not be all inclusive and may not contain all of the information that you may consider material. Any liability in respect of the contents of, or any omission from, this Presentation is expressly excluded.

Valorem Advisors also hereby certifies that the directors or employees of Valorem Advisors do not own any stock in personal or company capacity of the Company under review.



Mr. Anuj Sonpal Valorem Advisors Tel: +91-22-4903 9500

Email: arihant@valoremadvisors.com



# Thank You