

JFL/NSE-BSE/2023-24/129

March 12, 2024

BSE Ltd.

P.J. Towers, Dalal Street Mumbai - 400001

Scrip Code: 533155

National Stock Exchange of India Limited Exchange Plaza, Bandra Kurla Complex

Bandra(E), Mumbai - 400051

Symbol: JUBLFOOD

Sub: Investor Presentation

Dear Sir/Madam,

In furtherance to our letter no. JFL/NSE-BSE/2023-24/127 dated March 5, 2024, please find enclosed herewith a copy of the presentation titled "Post-Acquisition Update on Turkey and Bangladesh" made by Mr. Sameer Khetarpal, CEO & Managing Director of the Company in the webcast and conference call held today.

The copy of above presentation is being made available on the website of the Company's at www.jubilantfoodworks.com

Kindly take the same on record.

Thanking you, For Jubilant FoodWorks Limited

Mona Aggarwal **Company Secretary and Compliance Officer**

Investor E-mail id: investor@jublfood.com

Encl: A/a

A Jubilant Bhartia Company

Iubilant FoodWorks Limited Corporate Office: 15th Floor, Tower-E, Skymark One. Plot No: H-10/A, Sector-98, Noida -201301, U.P. India TEL: +91 120 6927500 TEL: +91 120 6935400

Registered Office: Plot No. 1A Sector 16-A Noida - 201 301, U.P., India TEL: +91 120 6927500 TEL: +91 120 6935400 CIN No.: L74899UP1995PLC043677 Email: contact@jublfood.com









Post-Acquisition Update On

Turkey and Bangladesh











Agenda

- 1. Acquisition Summary and Strategic Rationale
- 2. Turkey
 - a. Domino's Turkey
 - b. COFFY
- 3. Bangladesh
 - a. Domino's Bangladesh
- 4. Key Financial Metrics (Pro Forma)
- 5. The JFL Store Network

Acquisition Summary & Strategic Rationale

Acquisition Summary

Strengthening the pivot to a multi-country, multi-food brand Company



- Cost of acquisition: Rs. ~1,199 crore
- Shareholding in DP Eurasia: 94.28%
- Source of Funding
 - Equity: Rs. ~252 crore
 - Debt: Rs. ~947 crore at Rol of 3M EURIBOR + 144 bps(5.39%*)
- Update on Shareholding* is as on March 8, 2024



- Incremental cost of acquisition: Rs. ~34 crore
- Shareholding in the entity increased from 51% to 100%
- · Fully funded through equity
- Date of Completion of Acquisition: May 10, 2022

Strategic Rationale

Turkey and Bangladesh

- Build a very attractive portfolio of brands in promising, high-growth and under-penetrated markets
- Leverage the India playbook Profitable network expansion, build business with key moats around Delivery, commissary based sourcing and digital strength, grow multiple brands in emerging economies to build and scale large businesses
- Both acquisition strengthens our position as a leader for Domino's in emerging economies and use the foundation to build multi country, multi brand Company
- **Domino's**: JFL has partnered with Domino's in India for more than twenty-seven years and have built a unique know-how of running a successful franchise at scale with world-class value chain
 - o Domino's Turkey is a dominant market leader operating a highly profitable, asset light model with 88% franchised stores
 - o Domino's Bangladesh is market leader, its unit economics are now supportive of accelerated and profitable network expansion
- Other Brands:
 - DP Eurasia's homegrown brand COFFY is profitable, operates in a market with high frequency of coffee consumption, has asset light model with 74% franchised stores and is on the path to become top 5 coffee brand in Turkey by end 2024
 - o JFL holds master franchisee rights to develop and operate Popeyes in Bangladesh
- The acquisitions significantly enhances our profitability and return ratios, supporting our ambition of balanced growth and value creation for shareholders

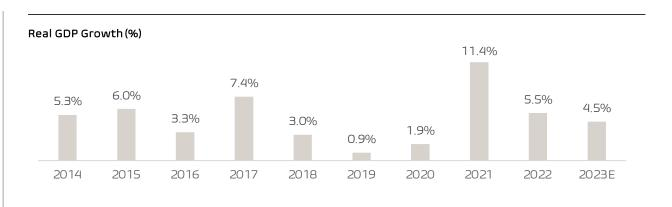
2. Turkey

Turkey

19th largest economy globally, one of the fastest growing economy in Europe

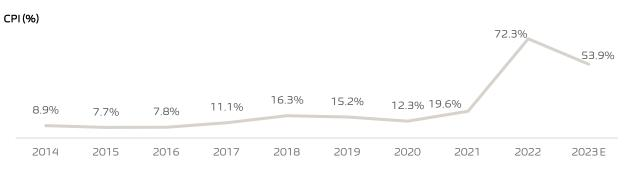


- One of the fastest growing economies in G20:
 - o With an average annual real growth of around 5½ percent − pre-Covid - over the last 10 years, Turkey has been one of the fastest growing economies in G20 and other larger emerging markets
 - Largely urban population with 75% of individuals living in urban
 centres and Turkey is home to Europe's youngest population with
 median age of 33.6 years



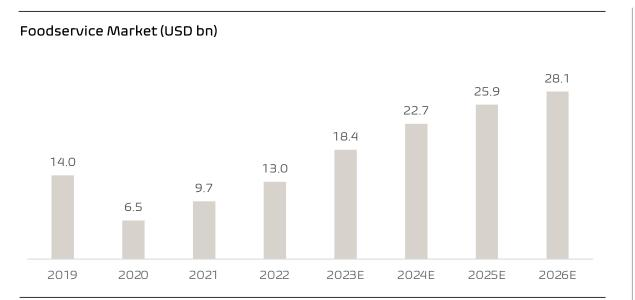
GDP Per Capita (USD)





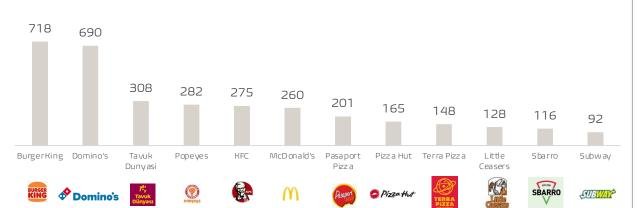
Turkey

Foodservice and QSR Market



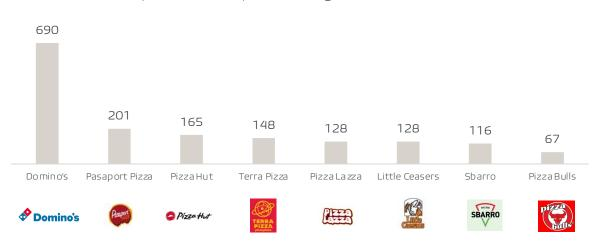
Domino's is #2 player in the QSR Market

Latest store count disclosed



QSR Market (USD bn) 13.0 11.9 9.7 7.6 4.3 4.3 2.2 2019 2020 2021 2022 2023E 2024E 2025E 2026E

Domino's lead the pizza market by a wide margin with 51% value share



Key Drivers for Turkey Foodservice Market Growth

Turkey Foodservice Market Growth

1. Strong Economy:

- o Turkey ranks as the 19th largest economy globally
- o The country has made impressive economic gains over the past two decade
- o It provides a stable foundation for sustained market growth and development

2. Favourable Demographics:

- o Shift towards Out-of-home dining and delivery market favoured by changing demographics.
- o Three primary factors influencing market growth:
 - * Rising disposable income levels.
 - Decreasing average household size.
 - Accelerated urbanization trends.
- Notably, Turkey boasts a young population with a median age of 33.6 years, indicative of a receptive market for innovative culinary experiences.

3. Increasing Penetration and Growth in Online Ordering:

- Rapid digitalization is reshaping Turkey's foodservice landscape.
- o Significant growth in online ordering driven by:
 - Escalating smartphone and internet penetration rates.
 - Increased online spending habits.
- o Domino's Turkey and COFFY are capitalizing on this trend, leveraging robust online ordering platforms for enhanced market presence and growth.

Disposable Income in TRY and Growth (%) 17.9% 17.2% 10.1% 11.7% 9.8% 12.7% 12.2% 11.9% 10.1% 2012 2013 2014 2015 2016 2017 2018 2019 2020 2021 2018 Disposable Income (TRY) 11,859 13,250 14,553 16,515 19,139 21,577 24,199 28,522 33,428 37,400

Turkey Urbanization Rate (%)

10.1% 11.7%

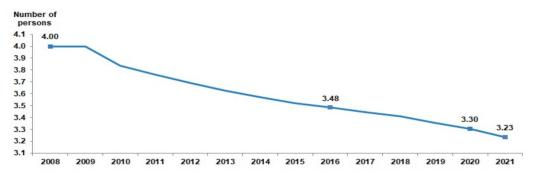
9.8%

Grow th (%)



13.5% | 15.9% | 12.7% | 12.2% | 17.9% | 17.2% | 11.9%

Turkey Average Household Size



Source: World Bank, EIU, S&P Global Market Intelligence

02.a Domino's Turkey

Domino's Turkey

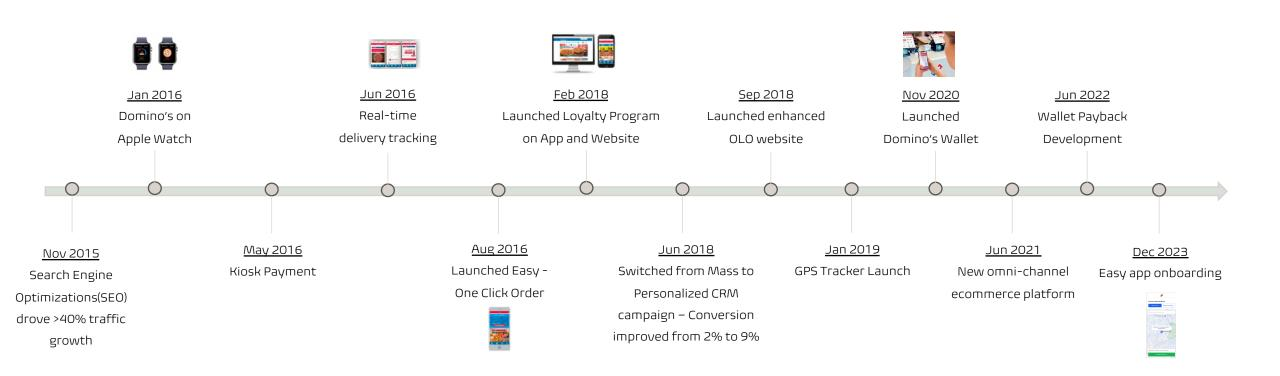
One of the largest and successful Domino's franchisee



Why we acquired Domino's Turkey?

- Simple and scalable, asset-light business model
- Highly attractive, under-penetrated market with substantial growth potential
- Track record of resilient and profitable growth as well as strong cash conversion
- Strong data and digital capabilities with India-like terms with aggregators in Turkey
- Founder-led, experienced management team
- Leading market position through continuous menu innovation for LFL growth and digital innovation for better customer experience
- Globally proven business model successfully applied and adapted to the local markets

Key Differentiator: Continuous improvement in Proprietary Online Ordering Platforms



Key Differentiator: Domino's Turkey is a Powerhouse of Menu Innovation













DomDom Burger

Domino's Buraya

Pizetta

Combo Pizza

zza Durumos XL



Oven baked sandwiches



Dopdolu: Meat based value pizza



Popcorn Chicken



First co-branded
Chocolate Pizza with
Nestle



Mosaic Cake



X-LARGE Pizza









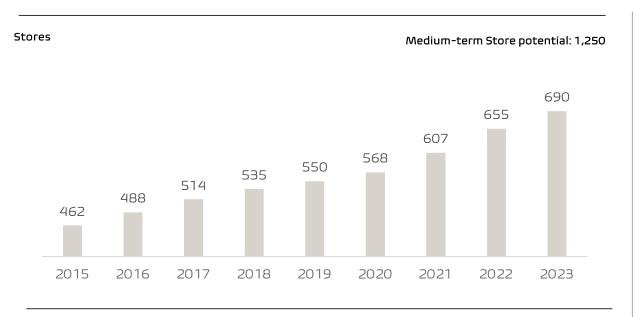




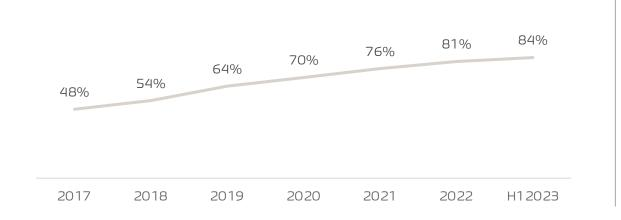


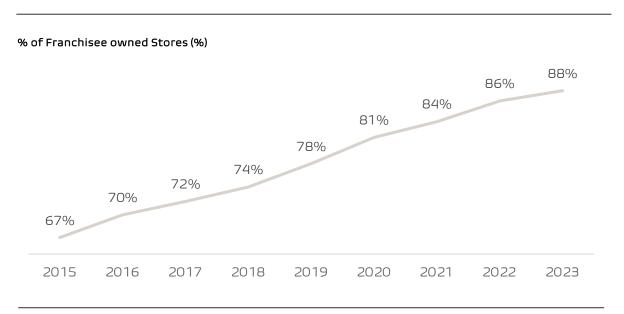
Domino's Turkey

Key Operating Metrics

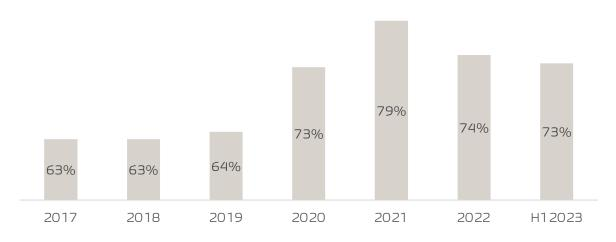








Delivery Channel Mix



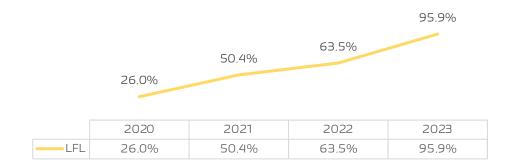
Domino's Turkey

System Sales, Growth and LFL

Without adjusting for inflation(Pre-IAS-29)

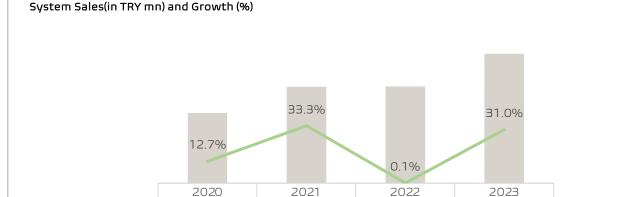
System Sales(in TRY mn) and Growth (%) 102.0% 73.5% 58.9% 27.0% 2023 2020 2021 2022 System Sales 1,101 1,750 3,037 6,136 27.0% 58.9% 73.5% 102.0% -Growth

LFL Growth



Note: LFL definition is same as that of JFL. However, difference between SSSG and LFL is minimal as split stores % is negligible. System sales also includes data for Domino's Azerbaijan(10 stores) and Domino's Georgia(7 stores)

After adjusting for inflation(Post-IAS-29)



2021

5,782

33.3%

4,339

12.7%

2022

5,789

0.1%

2023

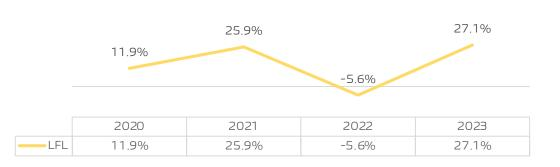
7,583

31.0%

LFL Growth

System Sales

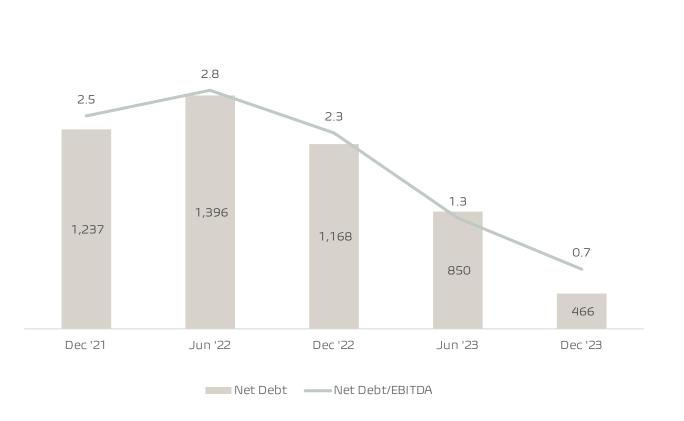
Growth



Note: In 2022, VAT was changed from 8% to 1% during 2021 Jan-Sep. The System Sales for the prior period in Post-IAS-29 is as per the Purchasing Power on 31st Dec 2023 The Turkey faced devastating earthquake in February and despite the disruptions, the system sales posted resilient performance

DP Eurasia Debt Profile

Deleveraging on track and leverage ratios will improve further given the enhanced profitability



Update on Deleveraging

- The debt is largely on account of DP Russia, the Russian subsidiary of DPEU
 - In line with the announcement on 21 August 2023, the Company has initiated the steps to file for DP Russia's bankruptcy and is now part of discontinued operations for financial statement reporting
- Debt to reduce significantly in subsequent period, as Turkey operations generate high free cash flow and franchisee mix will be maintained at current levels

Note: 1. Net Debt is post IFRS-16;

3. The external debt of DP Russia is included in the net debt till June 2023 as the external debt for DP Russia has been paid in August 2023

^{2.} The net debt figures of the above mentioned periods are reported with the purchasing power of 31 December 2023

02.bcoffy

COFFY

One of the fastest growing, profitable coffee chain in Turkey

Turkey Coffee Market(2023E)

- o Turkey Coffee market(Café) is ~\$1.2 bn
- o 22 Coffee brands have around ~2,400 outlets

Idea behind COFFY: To provide quality coffee without the excessive price tag

- o Huge opportunity to build a value-led coffee brand for GenZ and Millennials
- COFFY set out to democratise the coffee ecosystem by cutting costs, simplifying its menu and using technology
- Single price points for each size rather than different price points for each beverage at every size. It has only three price points, whereas peers have more than 25
- o COFFY was established with a trial store at the end of 2019 in Istanbul
- o COFFY benefits from the Group's large scale network, HQ support and centralized supply chain through the shared services



















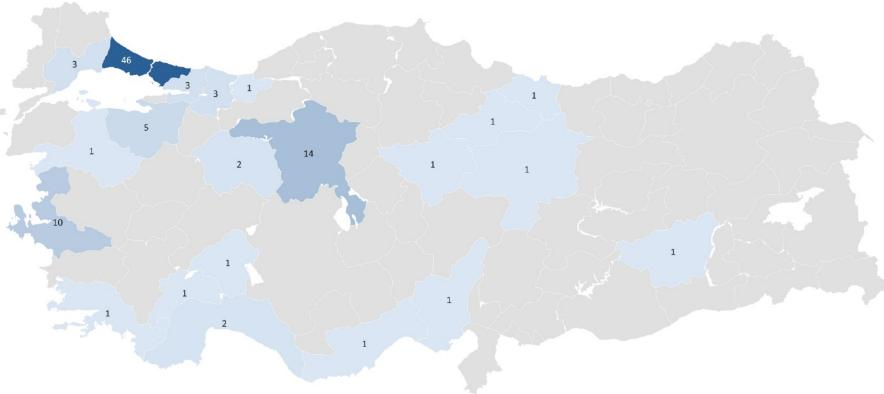


COFFY

As of end 2023, COFFY is now the 10th largest CAFÉ brand in Turkey with 89 stores, 74% of which are franchised

COFFY network is now nearing 100 stores in Turkey;

On track to become 5th largest CAFÉ brand by end of 2024 with 150 stores and best-in-class Unit Economics



Coverage

- Istanbul: ~46 Store
- Ankara and Izmir: >10 Stores each
- Two more cities with +5 stores

Unit Economics

- Avg. Investment per store: TRY 2.6 mn
- ADS: TRY 19,714
- Avg. Store Margin: 12-13%
- Payback: 2.5 years

Leadership Team of DP Eurasia



Aslan Saranga
Chief Executive Officer and
Executive Director

Mr. Saranga is the Chief Executive Officer, having been appointed as the founding chief executive officer of the exclusive master franchisee of the Domino's System in Turkey on its inception in 1996. He is also the Founder of COFFY. He currently sits as a board member of the Food Retailers Association, a leading industry group in Turkey, and is a member of Domino's Pizza General Management Council, which is comprised of the CEOs of the top ten countries in the global Domino's Pizza network. Mr. Saranga has a master's degree in Finance from the University of Istanbul.



Neval Korucu Alpagut Chief Financial Officer

Mrs. Alpagut became Chief Financial Officer in 2017. She joined the Group in 2006 as the Chief Financial Officer of the Turkish Operations. Mrs. Alpagut has a degree in Business Administration from Istanbul University.



Kerem Ciritci Chief Executive Officer of Turkish Operations

Mr. Ciritci became Chief
Executive Officer of the Turkish
Operations in 2022. Since 2010,
he has been Business
Development, Franchise
Operations and International
Development Director and
Chief Growth Officer of the
Turkish Operations. Mr Ciritci
has a degree in Tourism
Administration from
Boğazici University.



Muhsin Çevlik Group Director of COFFY

Mr. Cevlik has been assigned as Coffy Group director on Sep 2023. He has been working with DPEU since Mar 2012, as Supply Chain Group Manager, Purchasing and Investments Group Manager, Supply Chain, Purchasing and Investment Director and Coffv Group Director respectively. He has 18 years of Supply Chain, Operations and Management experience on Danone and Domino's Pizza. Mr. Çevlik has MBA degree form Bogazici University and double major BS on Civil Engineering and Industrial Engineering from Bogazici University.



Ege Hanoglu Chief Technology Officer

Mr. Hanoglu joined as CTO from May 2023. He has 16 years of experience in Technology sector. He worked as a CTO in Bitaksi and Getir. Mr. Hanoglu has a degree in Computer Science from Istanbul Bilgi University. And also, he has a master degree in Business Administration.



Pinar Togay Chief Marketing Officer and Digital Business Officer

Mrs. Togay became Chief Marketing and Digital Business Officer of Turkey Operations from January 2022. She was previously the Marketing Director of the Turkish Operations since 2019. Mrs. Togay has a degree in International Relations from Galatasaray University.

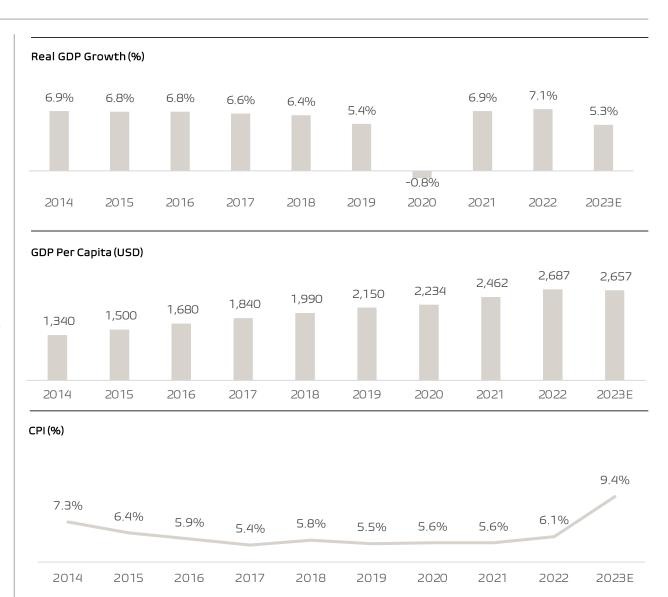
Bangladesh

Bangladesh

One of the fastest growing Asian Economy



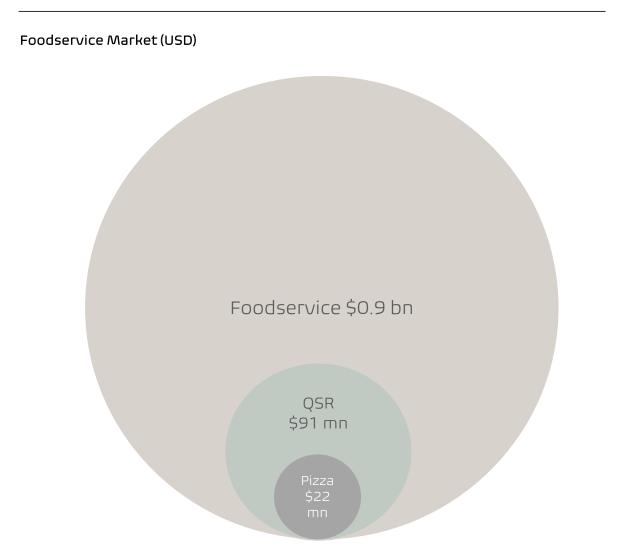
- Bangladesh is undergoing a significant transformation from a low-income to middle-income economy:
 - o Bangladesh economic growth has averaged more than 6% over the last decade, significantly lifting per-capita income despite having one of the highest population density in the world
 - o It has diversified away from an agrarian to a more manufacturing-based economy with rapid growth in the ready-made garment industry

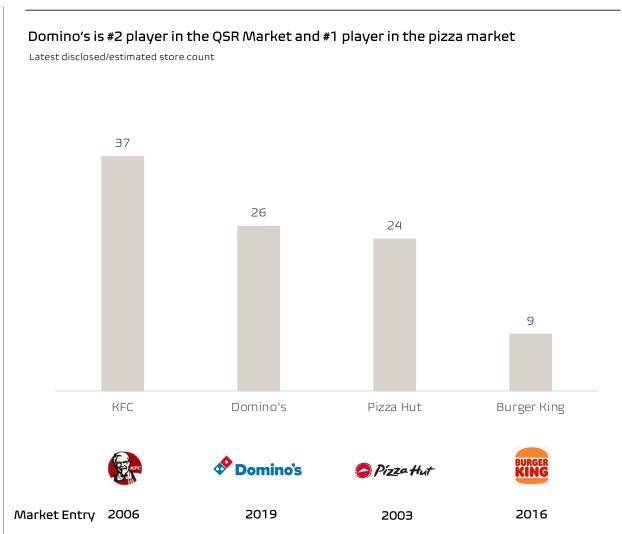


Source: BBS, IMF, ADB

Bangladesh

Foodservice and QSR Market

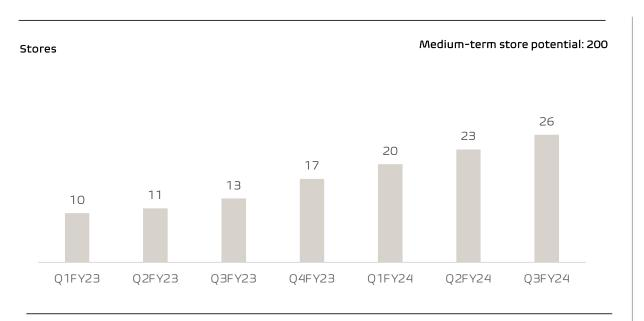


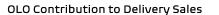


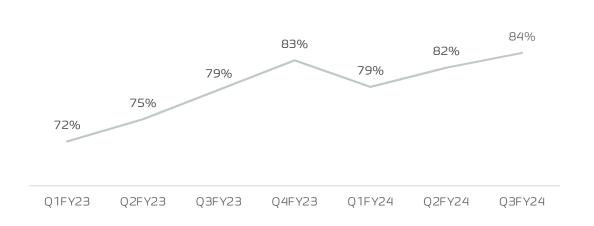
3. a Domino's Bangladesh

Jubilant FoodWorks Bangladesh Limited

Accelerated the pace of network expansion; mid-single digit EBITDA margin business, Payback for stores now ~3.3 years



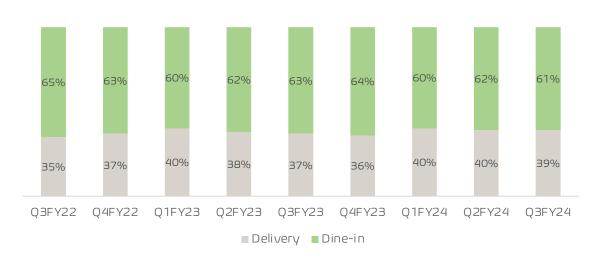








Channel Mix



Leadership Team for Jubilant FoodWorks Bangladesh



Avinash Kant Kumar President Value Chain Engineering, Hong's Kitchen, International Business and CSR Jubilant FoodWorks Limited

Mr. Avinash Kant Kumar joined on February 9, 2015, and possesses PGDIE from IIM Mumbai and B. Tech. from IIT Kharagpur. With over 30 years of professional experience, he has had a strong performance track record with diverse experience across various areas of the Supply Chain. He has held positions at P&G, Reliance Retail, Coca Cola and AI Foah Co and McCain Foods. In the past, he has also ventured into entrepreneurship with his own company, Focusale. He has delivered transformative results including the turnaround in Hong's Kitchen, driven by his deep knowledge and expertise across the value chain.



Sanjay Mohta Vice President International Business Jubilant FoodWorks Limited

Appointed on April 8, 2019, he possesses a PGDM in Marketing from MDI Gurgaon, and a BE degree from Delhi College of Engineering. Having spent 16 years in fast-growing Asian economies and holding key positions at renowned companies like Nestle and Tata Consumer Products Limited, he showcases exceptional skills in sales, marketing, and general management. His strategic insight and market knowledge position him well to identify and execute expansion opportunities in new geographies.



Saumil Mehta Managing Director Jubilant FoodWorks Bangladesh Limited

Appointed as MD of JFBL on March 1, 2022, he possesses a PGDBA in Marketing from Symobiosis Pune, and a BE degree from BVM, Gujarat. He has nearly two decades of corporate journey with renowned Indian & Global MNCs like PepsiCo, Samsung, Pidilite, Crompton Greaves and Kraft Heinz. In these organizations, he has worked on key assignments of operational mergers of acquired companies with parent company, setting – up a new business & growing it in a profitable manner, scaling up a sub-scale business and turning around businesses.

Key Financial Metrics (Pro Forma)

DP Eurasia

Pro Forma Financials*

Adjusted for inflation (Post IAS-29) in INR mn	CY 2023
LFL	27.1%
System Sales	27,619
Revenue	17,509
PAT from continuing operations	1,663
Margin(% of Revenue)	9.5%

Note: TRY/INR conversion of 3.642 is computed basis the monthly average for CY 2023 *Please refer to the important note on Slide 29

Pro Forma Financials* for CY 2023

Particulars In INR mn	A: JFL Standalone	B: JFL International Business (DPEU, Bangladesh and Sri Lanka)	C: JFL Consolidated	% Growth/ change in bps (C over A)	
Revenue	52,619	18,469	71,021	35.0%	
PAT (Continuing Operations)	2,558	1,406	3,543	38.5%	
Margin (% of Revenue)	4.9%	7.6%	5.0%	+13 bps	
EPS	3.88	2.13	5.37	38.5%	

*Important Note:

- 1. These are Pro Forma financial metric computed merely to show the effect of consolidation of DPEU with JFL consolidated financial statements w.e.f. 1st Jan, 2023 for investors and analysts and does not purport to be the actual financial figures.
- 2. The financial metric are not directly additive as the consolidation is after considering share of equity accounted investments and elimination of Inter-Company transactions
- 3. Since DPEU H2 CY 2023 numbers are not yet audited, the concerned metric may change after audit
- 4. The PAT with DPEU is for Continuing Operations and doesn't include the impact from DP Russia as the same is undergoing bankruptcy proceedings.
- 5. For arriving at PAT from Continuing Operations in Column C, we have considered the interest cost for entire CY 2023 and have eliminated the share of profit/(loss) from DPEU reported as part of it being an associate Company. This is done to showcase the true operating performance of the international business in column B.
- 6. TRY/INR conversion of 3.642 is computed basis the monthly average for CY 2023

The JFL Store Network

The JFL Store network

Overall network inching towards 3,000 store milestone

JUBILANT FOODWORKS	India	Turkey			Sri Lanka	Bangladesh	Azerbaijan	Georgia	Overall Network	Net Addition in last 12 months
Stores	Total	Corporate	Franchised	Total	Total	Total	Franchised	Franchised	Total	Total
∳ Domino's	1,928	80	610	690	50	26	10	7	2,711	220
Popeyes	32	-	-	-	-	-	-	-	32	20
DUNKIN'	25	-	-	-	-	-	-	-	25	1
HONG'S KITCHEN	22	-	-	-	-	-	-	-	22	10
COFFY	-	23	66	89	-	-	-	-	89	60
All Brands	2,007	103	676	779	50	26	10	7	2,879	311





Thankyou!

For Further Information:

Please get in touch with JFL IR Team

Disclaimer

Certain statements in this document may be forward-looking statements. Such forward-looking statements are subject to certain risks and uncertainties like government actions, local political or economic developments, technological risks, and many other factors that could cause our actual results to differ materially from those contemplated by the relevant forward-looking statements. JFL will not be in any way responsible for any action taken based on such statements and undertakes no obligation to publicly update these forward-looking statements to reflect subsequent events or circumstances.