

GANESH BENZOPLAST LIMITED

CIN:L24200MH1986PLC039836 / PAN NO: AAACG1259J

Regd. Off.: Dina Building, 1stFloor, 53 Maharshi Karve Road, Marine Lines (E), Mumbai - 400 002. Tel.: (91) (22) - 6140 6000 • Fax: 6140 6001 / 2839 5612

Email: compliances.gbl@gmail.com • Website: www.gblinfra.com

February 23, 2021

To,

Department of Corporate Services, Bombay Stock Exchange Limited Phiroze Jeejeebhoy Towers, Dalal Street, Mumbai – 400 001.

Dear Sir,

Ref: BSE CODE 500153

<u>Sub: Investor Presentation - Regulation 30 of the SEBI (Listing Obligations and Disclosure Requirements) Regulations, 2015</u>

Pursuant to Regulation 30 of the SEBI (Listing Obligations and Disclosure Requirements) Regulations, 2015, please find enclosed herewith the investor Presentation issued by the Company.

Kindly take the same on your record.

MUMBAI

Thanking you, Yours Faithfully,

For Ganesh Benzoplast Ltd.

Ekta Dhanda

Company Secretary

Encl: As above





GANESH BENZOPLAST LIMITED





Company at a Glance



Business Overview

- Leading independent Liquid Storage Tank (LST) provider with 83 storage tanks; since 1993
- Manufacturer & exporter of food preservatives, lubricant additives & specialty chemicals; since 1986

Products

- LST Division: Specialized in storage and handling of liquid chemicals and oil products
- Chemical: Benzoic Acid & its
 Derivatives like Sodium Benzoate,
 Benzoplast a specialty plasticizer

Facilities

- LST Division: Storage tanks at JNPT (Navi Mumbai), Cochin & Goa Terminals
- **Chemical** : 2 Facilities at MIDC Tarapur

S

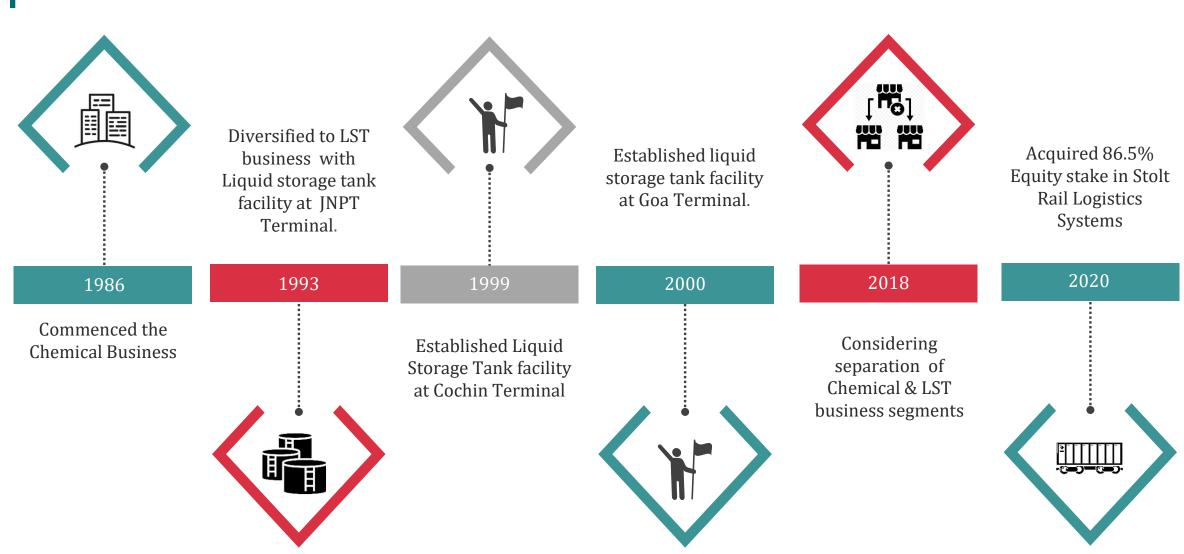
Leading Liquid Storage provider at JNPT

Marquee Clients

LST Division: Reliance
 Industries, BPCL, Jubliant Life
 Science, Jupiter Dye Chemical,
 Akry Organics, Frigorifico Allana,
 Smartchem Technologies

Journey so far...





Key Management Team...





Ramesh Pilani Founder & CFO

- B-Tech in Chemical Engineering ~47 years of experience in Chemical & Liquid Storage
- Established the Chemical manufacturing & Liquid storage business



Ramakant Pilani CEO

- Commerce graduate ~ 40 years of experience in the chemical industry
- Responsible for overall plant operations, marketing and administration of Chemical division business



Rishi Pilani Chairman & MD

- Chemical Engineer
 & Masters in
 Industrial
 Engineering &
 Masters in Finance
 with~18 years of
 experience
- Responsible for growth strategy & overall management of the company



Raunak Pilani
Director

- M. Tech (Computer Science), IIT with~12 years of experience in IT systems
- Responsible for IT systems management & technical



Ramesh Punjabi


Director

- B. Tech (Hons) in Chemical Engineering with ~45 years of experience in design, construction and operation of Chemical plants
- Responsible for design, construction & operations

Business Segments



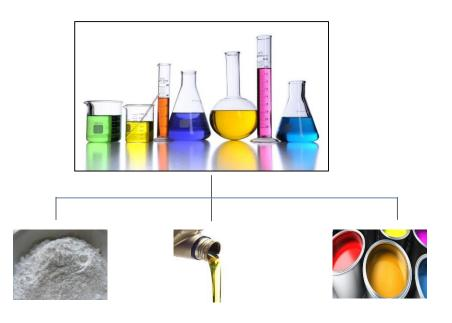
Liquid Storage Tanks (LST)



Capacity: 83 storage tanks with total capacity of 3,03,000 KL

Provides liquid tank storage services at major ports

Chemicals




Food Preservatives Lubricant Additives Speciality Chemicals

Capacity : **24,000 MTPA**

Manufacturing & Exporting of specialty chemicals, preservatives and lubricant additives

Leading player in Liquid Storage.....





GBL is a tank storage provider, with ~30 years of experience in storage and handling of liquid chemicals and oil products



Liquid bulk storage capacity of **3,03,000 KL** spread across 3 strategically located terminals at **JNPT (Mumbai), Goa & Cochin** and are connected by pipelines to various berths for handling export and import of products



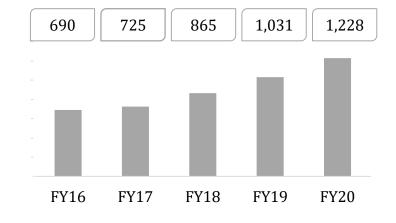
83 tanks includes categories like stainless steel, mild steel and precoated steel for storing all types of products



Revenue consists of **storing services**, **handling & loading services** of products at Terminals



LST Revenue (INR Mn)



....Service offerings in LST Division





Storage

Providing liquid storage tanks, handling & loading service of various products



Bunkering

Fuel supply bunkering services while maintaining product quality



Barging

A complimentary business which is mainly provided to major oil companies and trading firms



Blending

Blending of products (Air Sparger/Mixer) catering to customer needs accordingly



Drum Filling

Drumming ~ 100 containers a month of various products like Acetic Acid, Methanol, MEG, Toluene & Ethyl Acetate

Strategically Located Terminals





JNPT



COCHIN



GOA

Year of Establishment	1996
Tank Capacity	500 KL-14,000KL
Certified Terminals	ISO 9001:2008
Number of Tanks	63

1999	
750KL – 5,000 KL	
ISO 9001:2008	
12	

2000 750 KL-14,000KL ISO 9001:2008

Infrastructure at terminals are fully equipped with modern firefighting and safety equipment

JNPT Terminal: A Stable Cashflow Generating Asset





Total Capacity

245,115 KL with at 100% occupancy



Products Handled

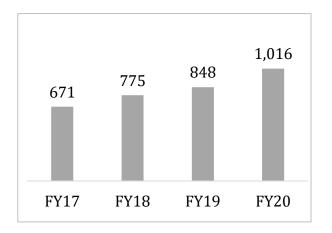
Class A, B, and C products (MEG, CSFO/CPO (Oil), Edible Oil, RBD Palmolien, Acetic Acid/Acetone, Vam Styrene Monomer, Crude Glycol, Phenol, Toluene) as well as all types of chemicals



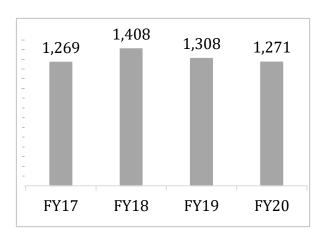
Berth Details

> LB1 - LOA-330 Mtrs-Draft- 14.5 Mtrs-Displacement- 120,000 MT BPCL/LB2 = LOA - 185MTRS- Draft-10 Mtrs-Displacement- 45,000 Mtrs

Revenue (INR Mn)

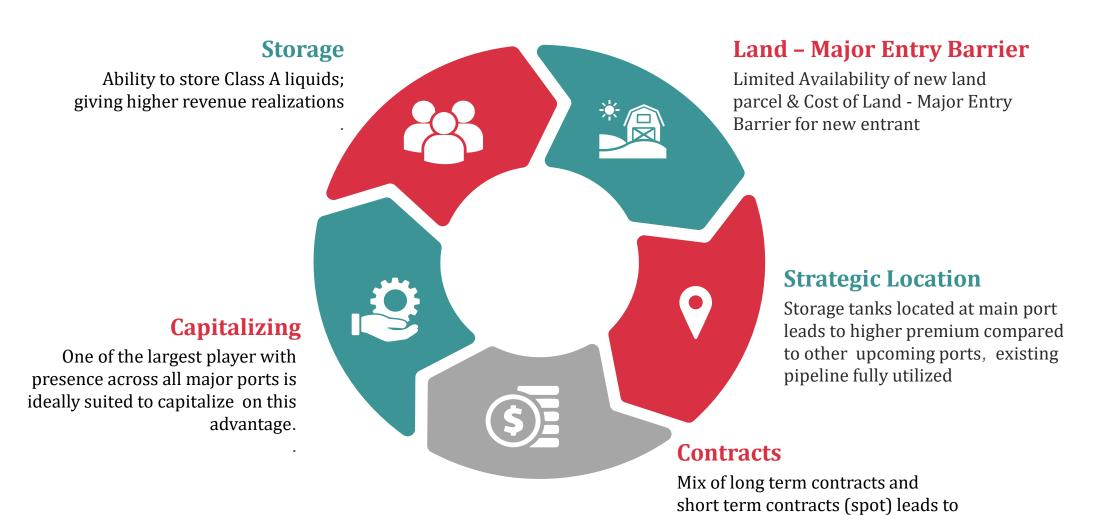


Throughput (000'MT)



JNPT Terminal: Provides stable revenue visibility





greater value realization.

Other Terminals



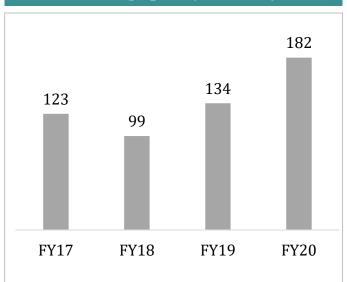
COCHIN



- Operating 43,550 KL at 75% occupancy
- Handling Class A, B, and C products (MEG, CSFO/CPO (Oil), Edible Oil, RBD Palmolien, Acetic Acid/Acetone, Vam & Styrene Monomer, Crude Glycol, Phenol, Toluene) as well as all types of chemicals



Throughput (000'MT)



GOA



- Operating 25,000 KL at ~ 40% occupancy
- Handling Class A, B, and C products as well as all types of chemicals

Rail Logistics services complementing LST business







Stolt Rail Logistics Systems

Overview

- GBL acquired 86.5% in Stolt Rail Logistics
 Systems
- Provides bulk-liquid cargo transportation service which is economical, safe and timely end-to-end logistics solutions of cargo from various ports to customer's doorstep
- Bulk liquid storage facilities at both ends at shore & at plant

Benefits

- Improves safety by reducing manual and truck handling
- Improves efficiency by providing one stop logistic solution
- Increases profits due to reduction in supply chain costs reduces cost of buyer



EPC services providing end to end solution









Diversified arm specialized in **Design & EPCC activities** of the Project



Rich experience in **Tank Fabrication & Pipeline Installation** and provides
End to End solution





Experience in handling chemicals like Caustic soda, Hydrogen & Edible Oils



Dedicated teams for **Design & Engineering, project Planning, Execution & Commissioning**



1 of the Few contractors to design & construct tanks as per API 650 12th Edition in India

Chemical Division....





Renowned Manufacturer & exporter of specialty chemicals, food preservatives & lubricant additives in industry; enjoys virtual monopoly of pure **Benzoic Acid & it's derivatives** in India



Specialty Chemicals: TBN Boosters, Octane Boosters, Defoamers,

Food Preservatives: Benzoic Acid, Sodium Benzoate and Benzoate Plasticizers

Lubricant Additives : Gear Oil Additives, Hydraulic Oil Additives, Greece Additives



Manufacturing Facilities at MIDC, Tarapur with capacity of 24,000 MTPA

Unit 1 Manufactures oil additives

Unit 2 Manufactures specialty chemicals and food preservatives



Markets its products through distributors in Africa, North America, North Europe, India, Australia, and the Middle East



Products are used in food & beverage, paints, automobile, pharmaceutical, lubricants industries etc

Product Portfolio





Sodium Benzoate

Benzoic Acid

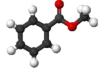




Gear Oil Additive

Petroleum Sulphate





Hydraulic Oil Additive

Magnesium Benzoate

...Challenges in Chemical Business...



FY2020

- Revenue share: 50%
- EBITDA Margins :9%
- EBIT contribution INR 61 Mn

Capital Intensive

• High working Capital requirement

Upgradation required at manufacturing plants

• Major Capex required to enhance the facilities

Low Capacity Utilization

• Capacity utilization is $\sim 70\%$

... Considering Separation of Businesses



GBL Infrastructure Ltd



Improve Focus on Each Business

• Creating independent listed companies with leadership positions in well-defined verticals



Enabling Growth

- Business specific specialized strategy to enable sustainable growth
- Creating strong growth platforms for each business segment

GBL Chemicals Ltd



Unlocking Value for Shareholders

- Clarity on operations and value of underlying businesses
- Ability of markets to fully reflect underlying value of each individual business separately

Financial Performance



Q3/9M FY21 Consolidated Financial Highlights

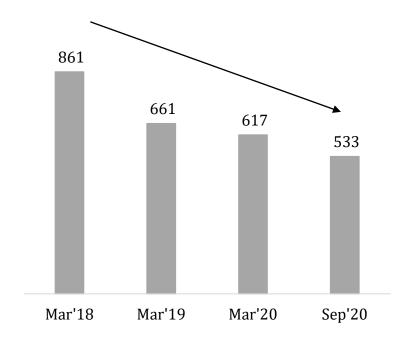


INR Mn	Q3FY21	Q3FY20	y-o-y%	Q2FY21	9MFY21	9MFY20
Income from Operations	666	609		543	1,730	1,798
Other Income	1	0		2	3	0
Net Income	667	609	10%	545	1732	1798
Raw Material	168	230		121	428	731
Employee Cost	42	37		34	109	96
Other costs	252	169		181	576	531
EBITDA	205	173	19%	209	620	441
EBITDA Margin (%)	30.8%	28.3%		38.6%	35.9%	24.50%
Depreciation	36	34		33	102	101
Interest	12	20		33	56	68
Exceptional items	-14	-29		-16	-48	-29
Profit Before tax	144	90	59%	127	414	244
Tax	32	0		32	64	0
Profit After Tax	112	90	24%	95	350	244
PAT Margin	16.8%	14.9%		17.5%	20.2%	13.6%

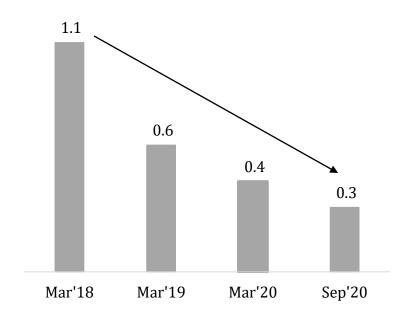
Consistently deleveraging the Balance Sheet



Gross Debt (INR Mn)



Debt to Equity (x)



Historical Financial Statement



INR Mn	FY17	FY18#	FY19*	FY20	9MFY21
Income from Operations	1,181	1,692	2,116	2,467	1,730
Other Income	35	13	9	3	3
Net Income	1,216	1,704	2,126	2,470	1,732
Raw Material	339	632	878	937	428
Employee Cost	85	114	122	144	109
Other costs	380	429	555	754	576
EBITDA	412	530	571	635	620
EBITDA Margin (%)	33.9%	31.1%	26.8%	25.7%	35.9%
Depreciation	110	120	124	130	102
Interest	153	112	102	95	56
Exceptional items	(21)	509	(32)	(74)	-48
Profit Before tax	128	807	313	337	414
Tax	-	-	-	-	64
Profit After Tax	128	807	313	337	350
PAT Margin	10.5%	47.3%	7%	13.6%	20.2%

#FY18 includes one time cost written of as Profit on OTS

FY20 COVID-19 outbreak impacted Chemical Division operations, were temporarily disrupted for 6 weeks due to lockdown imposed, no impact on LST Division

^{*} FY19 Income from LST division includes trading sales/services of INR 98.7 Mn, including High Seas sale of INR 22.9 Mn

Historical Balance Sheet



INR Mn	Mar-18	Mar-19	Mar-20	Sep-20
Shareholder's Funds	807	1,120	1,455	1,693
Share Capital	57	57	57	57
Other Equity	750	1,063	1,398	1,636
Non-current liabilities	679	459	458	479
Borrowings	647	435	429	446
Other Financial Liabilities	10	-	-	0
Long Term Provisions	23	24	29	32
Current Liabilities	900	932	760	661
Borrowings	214	226	189	87
Trade Payables	593	548	463	450
Other Financial Liabilities	-	-	-	-
Other Current Liabilities	85	150	97	112
Short- term provisions	8	9	12	12
Total Liabilities	2,386	2,510	2,674	2,833

INR Mn	Mar-18	Mar-19	Mar-20	Sep-20
Non-Current Assets	1704	1,834	1,840	1,800
Property Plant & Equipment	1,518	1,636	1,645	1,585
CWIP	81	119	111	117
Other Financial Assets	26	5	6	6
Investments	13	13	13	16
Other non-current assets	66	61	65	77
Current Assets	682	676	833	1,095
Inventories	49	50	63	84
Trade Receivables	324	310	349	370
Cash & Cash Equivalents	8	36	39	152
Loans	3	2	3	5
Other current assets	299	278	380	422
Total Assets	2,386	2,510	2,674	2,895

Safe Harbour



This presentation and the accompanying slides (the "Presentation"), which have been prepared by Ganesh Benzoplast Ltd (the "Company") solely for information purposes and do not constitute any offer, recommendation or invitation to purchase or subscribe for any securities, and shall not form the basis or be relied on in connection with any contract or binding commitment what so ever. No offering of securities of the Company will be made except by means of a statutory offering document containing detailed information about the Company.

This Presentation has been prepared by the Company based on information and data which the Company considers reliable, but the Company makes no representation or warranty, express or implied, whatsoever, and no reliance shall be placed on, the truth, accuracy, completeness, fairness and reasonableness of the contents of this Presentation. This Presentation may not be all inclusive and may not contain all of the information that you may consider material. Any liability in respect of the contents of, or any omission from, this Presentation is expressly excluded. All product names, logos, and brands are property of their respective owners. All company, product and service names used in this presentation are for identification purposes only. Use of these names, logos, and brands does not imply endorsement.

Certain matters discussed in this Presentation may contain statements regarding the Company's market opportunity and business prospects that are individually and collectively forward-looking statements. Such forward-looking statements are not guaranteeing of future performance and are subject to known and unknown risks, uncertainties and assumptions that are difficult to predict. These risks and uncertainties include, but are not limited to, the performance of the Indian economy and of the economies of various international markets, the performance of the industry in India and world-wide, competition, the company's ability to successfully implement its strategy, the Company's future levels of growth and expansion, technological implementation, changes and advancements, changes in revenue, income or cash flows, the Company's market preferences and its exposure to market risks, as well as other risks. The Company's actual results, levels of activity, performance or achievements could differ materially and adversely from results expressed in or implied by this Presentation. The Company assumes no obligation to update any forward-looking information contained in this Presentation. Any forward-looking statements and projections made by third parties included in this Presentation are not adopted by the Company and the Company is not responsible for such third party statements and projections

