

Mahindra Lifespace Developers Ltd.

Mahindra Towers, 5th Floor, Dr. G. M, Bhosale Marg, Worli, Mumbai - 400018, India

Tel.: +91 22 6747 8600 www.mahindralifespaces.com

CIN: L45200MH1999PLC118949

25th April, 2023

To,

BSE Limited	National Stock Exchange of India Limited
Corporate Services,	Exchange Plaza,
Piroze Jeejeebhoy Towers,	Bandra Kurla Complex,
Dalal Street, Mumbai – 400 001	Bandra (East), Mumbai 400051
Listing: http://listing.bseindia.com	Listing:
	https://neaps.nseindia.com/NEWLISTINGCORP/

Re:

Security	BSE	NSE	ISIN
Equity Shares	532313	MAHLIFE	INE813A01018

Sub: Intimation under Regulation 30(2) of the Securities & Exchange Board of India (Listing Obligations and Disclosure Requirements) Regulations, 2015 ("SEBI LODR").

Dear Sir / Madam,

Pursuant to Regulation 30(2) of the SEBI LODR, enclosed is the presentation on the Company's financial & operational results for the 4th quarter and financial year ended on 31st March, 2023.

Kindly take the same on your record and display the same on the website of the Stock Exchange.

Yours faithfully, For Mahindra Lifespace Developers Limited

Ankit Shah Compliance Officer ACS-26552

Encl.: a/a



DISCLAIMER

This presentation and the accompanying slides ("Presentation") have been prepared by "Mahindra Lifespace Developers Limited" ("Company"), solely for purposes of information and do not constitute any offer, recommendation or invitation to purchase or subscribe for any securities and shall not form the basis or be relied upon in connection with any contract or binding commitment whatsoever. No offering of securities of the Company will be made except by means of a statutory offering document. The Company makes no representation or warranty, express or implied, and no reliance should be placed on, the fairness, accuracy, completeness or correctness of such information or opinions contained herein. All terms, conditions, warranties and representations in any of the foregoing respects which might otherwise be implied are hereby excluded. The information contained in this Presentation is only current as of its date. This Presentation may not be all inclusive and may not contain all the information that you may consider material. Any liability in respect of the contents of, or any omission from, this Presentation is expressly excluded.

Certain matters discussed in this Presentation may contain statements regarding the Company's market opportunity and business prospects that are individually and collectively "forward-looking statements" within the meaning of applicable laws and regulations. Such forward-looking statements are not guaranteeing the future performance of the Company and are subject to known and unknown risks, uncertainties and assumptions that are difficult to predict. The risks and uncertainties relating to such statements include, but are not limited to, change in industry structure, significant changes in political and economic environment in India and overseas, tax laws, import duties, litigation and labour relations, the Company's ability to manage growth, competition, time and cost overruns on contracts. The Company's actual results, levels of activity, performance or achievements could differ materially and adversely from results expressed in or implied by this Presentation. The Company assumes no obligation to update any forward-looking information contained in this Presentation. Any forward-looking statements and projections made by third parties included in this Presentation are not adopted by the Company and the Company is not responsible for such third-party statements and projections.

The Company may alter, modify or otherwise change in any manner the content of this Presentation, without obligation to notify any person of such revision or changes. This Presentation cannot be copied and disseminated in any manner. No person is authorized to give any information or to make any representation not contained in and not consistent with this Presentation and, if given or made, such information or representation must not be relied upon as having been authorized by or on behalf of the Company.

The Company uses carpet areas as per RERA in its customer communication. However, the data in saleable area terms has been referred in this Presentation, to enable continuity of information to investors and shall not be construed to be of any relevance to home buyers / customers. The information given in this Presentation does not purport or tantamount to any disclosure under RERA and should not be construed to be or constitute advertisements, solicitations, marketing, offer for sale, invitation to offer, invitation to acquire including within the purview of RERA.

The operating numbers mentioned in the Presentation are for the Company and its subsidiaries / joint ventures / associates engaged in the real estate business (mainly MLDL, MHPL, MBDL, MHDL, MWCDL, MWCJL, MIPCL & MIPPL).



- 1. Snapshot
- 2. At Glance
- 3. Stock Performance
- 4. Strengths
- 5. Strategy
- 6. Highlights Operational & Financial

MLDL SNAPSHOT

Committed to transforming India's urban landscape through its Residential and IC&IC developments

2 Business Verticals:

IC&IC | Residential

3 cities

Presence in IC&IC Business

5000+ acres

Development footprint of IC&IC Business

224

IC&IC Clients across 3 locations from 15+ countries



48

Residential Projects

7 cities

Presence in Residential Business

33.58 msft

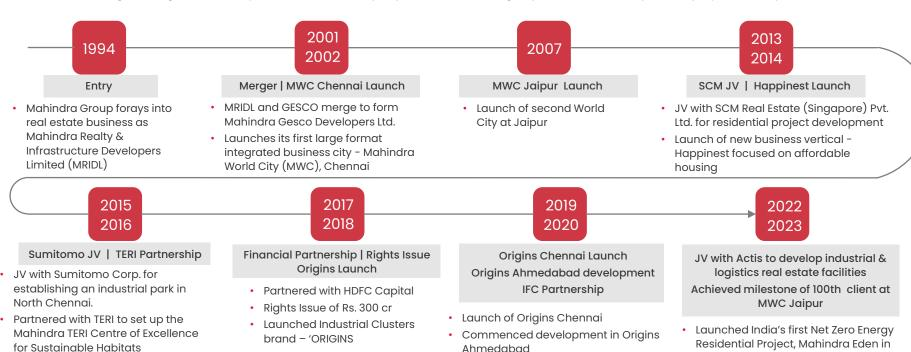
Development footprint Of Residential Business

19.87 msft

Completed Development in Residential Business

MLDL AT GLANCE - EVOLUTION

Progressing on our way to achieve core purpose of following triple bottom line philosophy viz., People, Planet and Profit.



Transforming urban landscapes by creating inspiring workplaces and sustainable communities

· Partnered with IFC for MWC Jaipur

and Origins Ahmedabad

Bengaluru

Forayed into society redevelopment

MLDL AT GLANCE - AWARDS AND RECOGNITIONS

We have been recognized in many facets - Top Builder, Great Place to Work, Sustainability and many more

2022

- Construction World conferred MLDL with the 'India's Top Builder' award under the National category at the '17th Construction World Architect & Builder Awards
- GRESB conferred MLDL with 'Global Sector Leader' in the Development Benchmark category
- 3. Bags 1st position in Public Disclosure (Asia) by GRESB third time in a row
- Only Indian company to receive a Double A rating by CDP for Climate change and Water Security
- MWC Chennai won the 13th CIDC Vishwakarma Award for Best Smart City/Sub City Projects
- 6. Awarded innovative Marketing Concept of the Year for the project -Mahindra Nestalgia - 14th Realty+ Conclave & Excellence Awards 2023 -Pune Region

2021

- MWC in Chennai and Jaipur ranked as
 Leaders in the Industrial Parks Rating for SEZs
 by DPIIT, Government of India
- 2. Ranked as a Climate Change 'Leader' in India by CDP, an international non-profit
- Bags 1st position in "Sustainability Performance Award" category in 12th edition of Corporate Governance & Sustainability Vision Awards – 2022 (3rd year in a row) by ICC

2020

- MWC in Chennai and Jaipur recognized as most promising global free zones by fDi magazine
- Awarded for Sustainable Performance and Corporate Social Responsibility by Indian Chamber of Commerce at Corporate Governance and Sustainability Vision Award 2020

2019

- 1. Ranked 17^{th} in the list of Great Places to Work in India, in the 'Mid-sized Companies' category
- 2. MWC in Chennai received bespoke award in deployment of technology at fDi Global Free Zones of the Year 2019

2018

- 1. Ranked among the 'Top 100 Best Companies for Women in India'
- 'Nova' at Mahindra World City, Chennai recognised as Low Cost Housing Apartment Project of the Year at 5th NDTV Property Awards 2018

2017

- Mahindra World City recognised as Best PPP model at 5th Businessworld Smart Cities Conclave & Awards 2017
- Received Golden Peacock Environment Management Award 2017.

Consistent performance in various fields will help us lead

MLDL AT GLANCE - SUSTAINABILITY

Published 1st Integrated Report and BRSR*

Committed to Net Zero (Energy, Water, & Waste) Developments by 2030

100% Green certified portfolio since 2014

CSR Budget allocated for Environment, Education, Health & Well-being, Community Development, Women Empowerment initiatives

ESG Initiative:

- 1. Environment Build Ecological Capital
- 2. Social Build Social & Human Capital
- 3. Governance Build Financial Capital

To us green is not just a colour, it's a commitment



Recognized by CDP, TCFD, GRI & GRESB

- ONLY INDIAN company Double A Leadership score in CDP 2022 - Climate Change and Water Security
- 2. Supplier Engagement Leader (A Rating 3rd year in a row) CDP 2022
- 3. Global Sector Leader (Development category) GRESB
- 4. Ranked 1st in Asia in GRESB Public Disclosure (3rd year in a row)
- 5. Plan to become carbon neutral by 2040, signatory to SBTi

Mahindra **TERI Center of Excellence** for research on environment related activities

Founding partner of voluntary Business Charter on 'Value-chain Approach to Decarbonize the Building and Construction Sector in India'

Green Army: mission to create 1 million caring citizens Launched **Online** and **Green Army Family** module due to Covid-19 Re-initiated **Green School** program



Best Waste Management

Award (Environment category)



MWC Chennai -India's 1st certified zero waste to landfill city



India's 1st Net Zero Energy Residential Building



MWC Jaipur received C40 CPDP Stage 2 Certification



IGBC - Project Award: Mahindra Eden

(IGBC Net Zero Energy Building - Design 2022)



Only Indian Company with a 'Double A' rating under Climate Change and Water Security category

CDP India Awards 2022

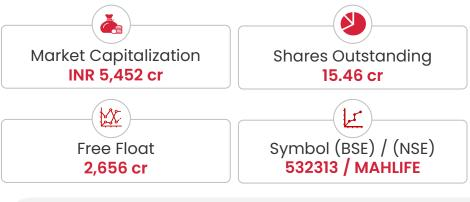


1st - Sustainability Performance (4th year in a row)

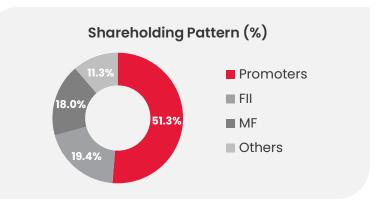
2nd - Corporate Social Responsibility (13th edition of Corporate Governance & Sustainability Vision Awards - 2023)

MLDL STOCK INFORMATION

As on 31st March 2023







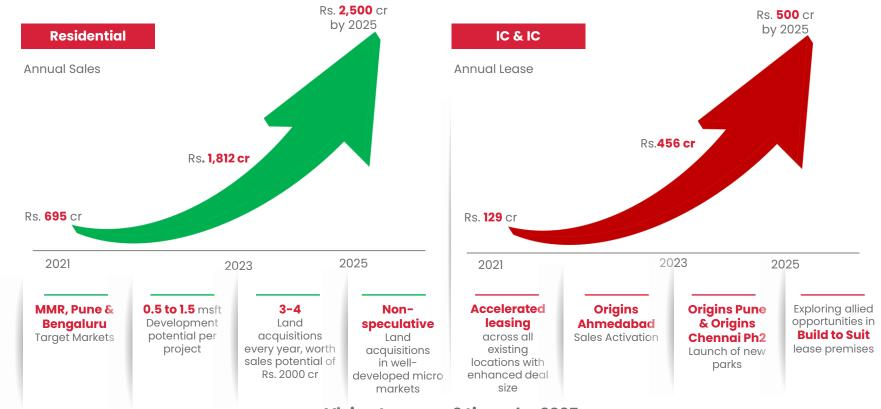


MLDL STRENGTHS

Organised players likely to benefit disproportionately

Regulatory Reforms Stakeholders Preferences • RERA - Transforming the RE landscape Buyers' inclination towards trusted Shift of purchasing power to buyers developers with a strong delivery o Builder's accountable for timely track record delivery & quality · Landowners choose to deal with malnindra LIFESPACES Financial discipline & transparency organised developers with strong • Demonitisation: Demand significantly balance sheet • Strong Brand & Parentage dominated by end consumer • Lenders prefer funding reputed & well Access to Capital at Low Cost GST: Operational transparency governed developers Differentiated Products & **Customer Experience** Consistent Positive Cashflows **Government Initiatives Enhanced Affordability** Good Corporate Governance & Transparency • Pradhan Mantri Awas Yojna Scheme Sustainable Development • Rise in income level • Affordable Rental Housing Scheme Increase in household savings Performance Linked Incentive Schemes

MLDL STRATEGY



Vision to grow >3 times by 2025

MLDL HIGHLIGHTS - OPERATIONAL

RESIDENTIAL**





INTEGRATED CITIES & INDUSTRIAL CLUSTERS

69 acres legsed to 4 customers for Rs. 201* cr

MWC Chennai: Leased to 1 customer for Rs. 32.4 crore

Origins Chennai: Leased 58.1 acres to 2 customers for Rs. 163.5 crore

MWC Jaipur: Leased 1.5 acres to 1 customer for Rs. 4.8 crore

158 acres leased to 29 customers for Rs. 456* cr

MWC Chennai: Leased 12.1 acres to 5 customers for Rs. 50 crore

Origins Chennai: Leased 74.2 acres to 3 customers for Rs. 204.5 crore

MWC Jaipur: Leased 71.4 acres to 21 customers for Rs. 201.2 crore

^{**}All figures correspond to MLDL and associates, including JD partner share & commercial units that are part of residential development wherever applicable.

*Includes transfer fee income

MLDL HIGHLIGHTS - FINANCIAL

(Rs. cr, unless specified)

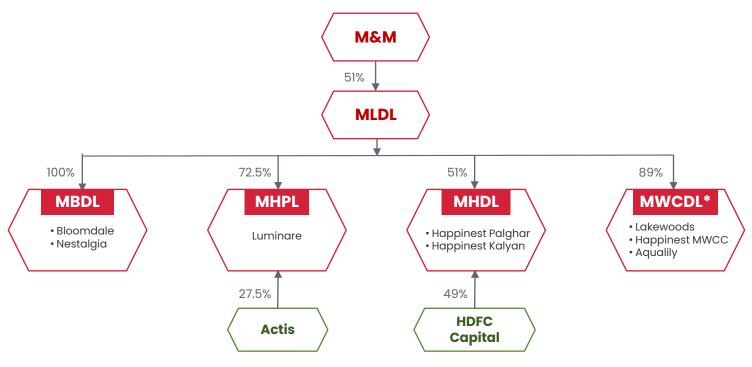
CONSOLIDATED RESULTS	Q4 FY23	Q3 FY23	Q4 FY22
Income from Operations	255.4	186.9	161.8
Other Income	14.9	11.2	(6.7)
Total Income	270.3	198.1	155.0
Profit/(Loss) Before Tax & Share in Net Profit / (Loss) of Associates	(18.9)	27.1	50.6
Share in Net Profit / (Loss) of Associates	22.9	5.7	27.3
Profit Before Tax	3.9	32.7	78 . 0
Net Profit / (Loss) for the period	0.5	34.1	137.7
Net Profit / (Loss) after Non-Controlling Interest	0.5	33.2	136.8

CONSOLIDATED RESULTS	FY23	FY22	FY21
Total Income	659.6	408.2	187.8
EBIDTA*	61.0	15.5	(59.8)
Net Profit / (Loss) after Non-Controlling Interest	101.4	154.8	(71.7)
Net Worth (excluding Non-Controlling Interest)	1,805.8	1,788.5	1,631.1
Net Debt to Equity Ratio	(o)	0.03	0.07
Cost of Debt	8.2%	6.5%	7.1%



- 1. Introduction
- 2. Historical Trend
- 3. Project Portfolio
- 4. Sustainable Future Cash Flows
- 5. Robust Technology

MLDL RESIDENTIAL | INTRODUCTION - STRUCTURE OVERVIEW



Overview includes assets owning SPVs only. Shareholding percentage are rounded to nearest percentage & based on common equity capital in SPVs.

MLDL RESIDENTIAL INTRODUCTION

MLDL is pioneering development of green homes and thoughtfully designed living spaces







(Under Construction)




(Under Construction)







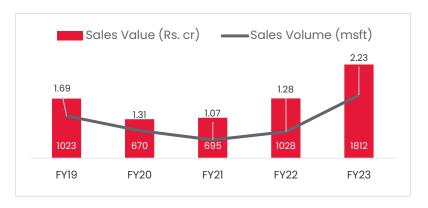


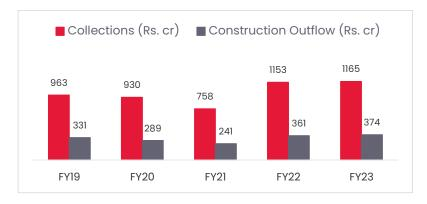
Happinest Kalyan (Under Construction)

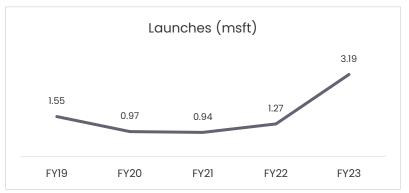
(Actual Image)

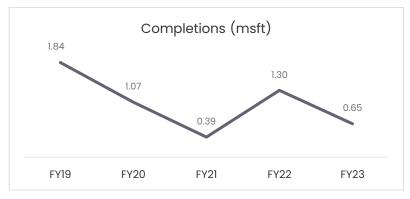
(Actual Image)

MLDL RESIDENTIAL | HISTORICAL TREND - ANNUAL

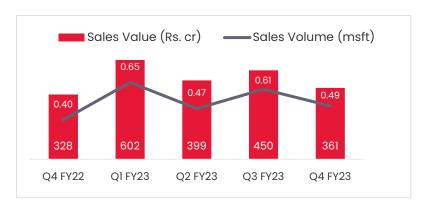


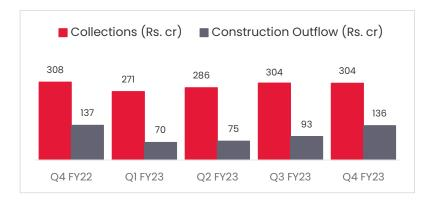


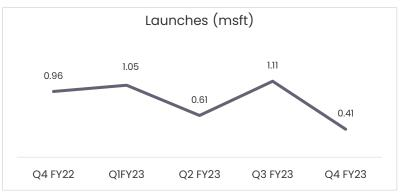


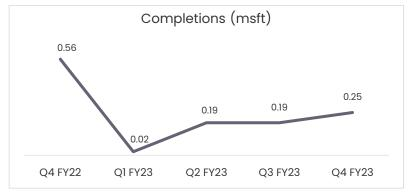


MLDL RESIDENTIAL | HISTORICAL TREND-QUARTERLY









MLDL RESIDENTIAL | PROJECT PORTFOLIO - ONGOING PROJECTS

Premium Residential

Location	Project Name	Total Development	Launched Development	Completed Development	Area Sold	Ongoing Development	Area Sold	Sales Value (Rs. cr)	Completion %
		A	В	C	of C	D	of D	of D	of D
	Meridian II	0.04	0.04	0.00	0.00	0.04	0.00	О	92%
MMR	Meridian plotted	0.15	0.15	0.00	0.00	0.15	0.02	4	75%
IVIIVIIX	Vicino	0.27	0.27	0.08	0.08	0.19	0.18	324	81%
	Alcove #	0.39	0.39	0.00	NA	0.39	0.16	232	36%
Pune	Nestalgia	0.53	0.52	0.00	0.00	0.52	0.23	172	28%
Pulle	Mahindra Citadel	2.77	0.51	0.00	0.00	0.51	0.31	237	12%
NCR	Luminare #	1.21	1.21	0.77	0.77	0.44	0.27	377	69%
Nagpur	Bloomdale	1.55	1.55	1.17	1.17	0.39	0.43	188	91%
Bengaluru	Eden Kanakpura	0.80	0.80	0.00	NA	0.80	0.65	488	31%
Chennai	Aqualily	1.58	1.51	1.35	1.35	0.16	0.03	14	69%
	Lakewoods	0.90	0.47	0.28	0.28	0.19	0.02	8	12%
	TOTAL	10.20	7.42	3.64	3.64	3.77	2.30	2044	47%

Value Homes -

Location	Project Name	Total Development	Launched Development	Completed Development	Area Sold	Ongoing Development	Area Sold	Sales Value (Rs. cr)	Completion %
		Α	В	C	of C	D	of D	of D	of D
	Happinest Palghar Ph 2	0.36	0.18	0.00	NA	0.18	0.12	44	38%
MMR	Happinest Kalyan 1	0.84	0.84	0.00	NA	0.84	0.74	406	75%
	Happinest Kalyan 2	1.22	0.68	0.00	NA	0.68	0.37	189	23%
Pune	Happinest Tathawade	1.20	0.73	0.00	NA	0.73	0.55	325	27%
Chennai	Happinest MWCC	0.41	0.41	0.00	NA	0.41	0.27	106	20%
	TOTAL	4.03	2.84	0.00	0.00	2.84	2.05	1071	40%

MLDL RESIDENTIAL | PROJECT PORTFOLIO - FORTHCOMING PROJECTS

Future Phases of Ongoing Projects-

Location	Project Name	Segment	Estimated Saleable Area (msft)
MMR	Happinest Palghar Ph 2	Value Homes	0.18
MINIK	Happinest Kalyan 2 Ph 2	Value Homes	0.54
Pupo	Happinest Tathawade	Value Homes	0.47
Pune	Mahindra Citadel	Mid-Premium	2.26
Chennai	Aqualily	Mid-Premium	0.07
Cheffilal	Lakewoods	Mid-Premium	0.43
TOTAL			3.94

New Projects

Location	Project Name	Segment	Estimated Saleable Area (msft)
	New Project (Dahisar) #	Mid-Premium	0.86
MMR	New Project (Kandivali)	Mid-Premium	1.68
	New Project (Santacruz W)	Mid-Premium	0.14
Bengaluru	New Project (South Bengaluru)	Mid-Premium	0.45
TOTAL			3.13

7.07 msft

Total Forthcoming Projects Area

5.89 msft

Forthcoming in Mid-Premium Residential

1.18 msft

Forthcoming in Value Homes

MLDL RESIDENTIAL | PROJECT PORTFOLIO - READY TO MOVE INVENTORY

Location	Project Name	Company	Balance units to sell
NCR	Luminare	MHPL	1
Pune	Centralis	MLDL	6
Chennai	Lakewoods	MITL	2
	Aqualily	MRDL	2
MMR	Bloomdale	MBDL	1
	Happinest Boisar	MLDL	55
	Meridian (Alibaug)	MLDL	5
	Happinest Palghar 1	MHDL	89
	TOTAL		161

Happinest Boisar



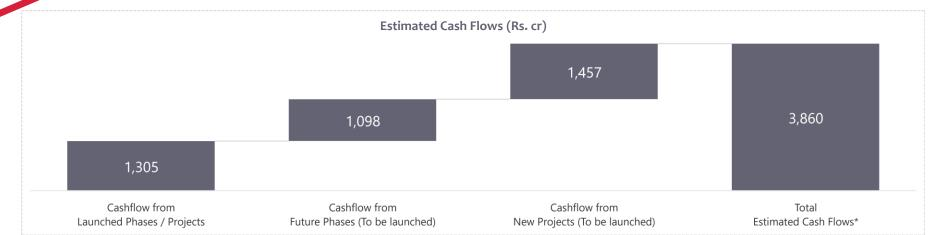
Meridian (Alibaug)



Happinest Palghar 1



MLDL RESIDENTIAL | SUSTAINABLE FUTURE CASH FLOWS



Launched Phases / Projects	Value (Rs. cr
Sold Units & Estimated Sales ^	5030
Less: Amount Collected of Sold Units	1422
Less: Estimated Construction Cost #	2303
Net amount to be collected	1305

Future Phases (To be launched)	Value (Rs. cr)
Estimated Sales ^	3156
Less: Estimated Construction Cost #	2058
Net amount to be collected	1098

New Projects (To be launched)	Value (Rs. cr)
Estimated Sales ^	4283
Less: Estimated Construction Cost #	2826
Net amount to be collected	1457
Total	3860

^{*}Does not include cash flow potential of "Land Bank", | ^ Estimated sales value is based on management estimates

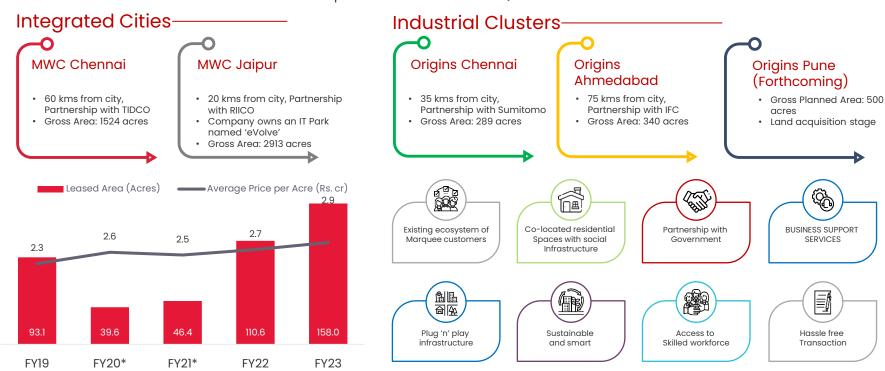
[#]Construction costs are based on management estimates and includes unspent land/FSI related costs



- 1. Introduction
- 2. In Detail
- 3. Land Inventory

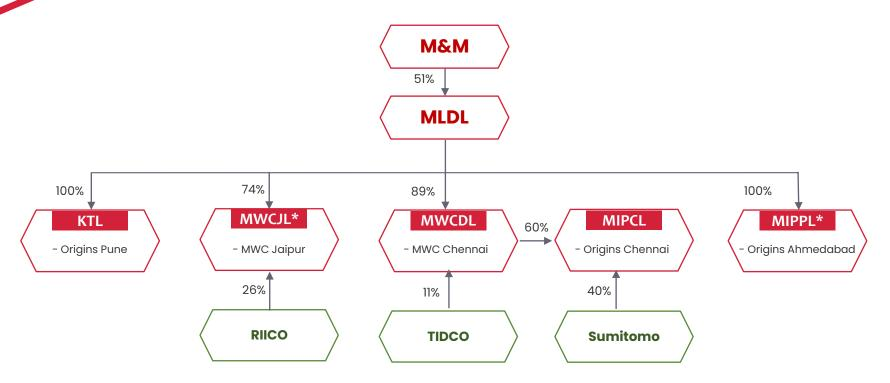
MLDL IC & IC | INTRODUCTION

Pioneer in this business with Pan India presence across Golden Quadrilateral and Delhi-Mumbai Industrial Corridor



Leading Integrated Industrial Ecosystem: 5 Destinations, 1 Motive - MAKE IN INDIA

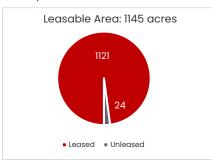
MLDL IC & IC | INTRODUCTION - STRUCTURE OVERVIEW

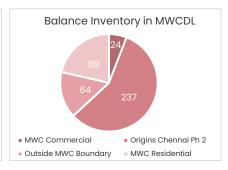


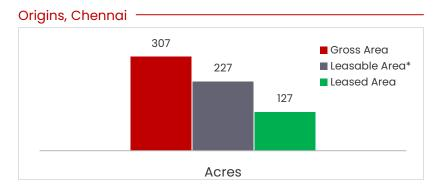
Overview includes assets owning SPVs only. Shareholding percentage are rounded to nearest percentage & based on common equity capital in SPVs.

MLDL IC & IC | IN DETAIL

MWC, Chennai -

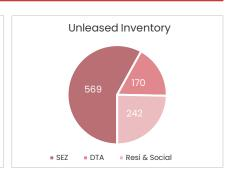




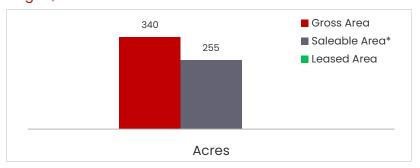


MWC, Jaipur -



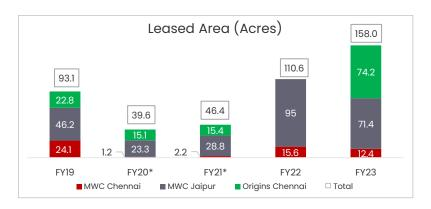


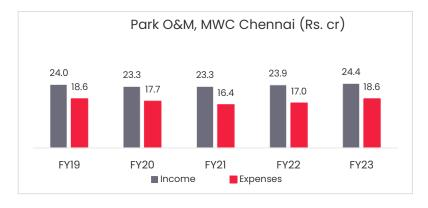
Origins, Ahmedabad

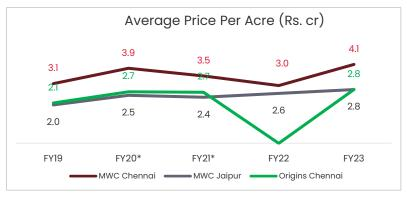


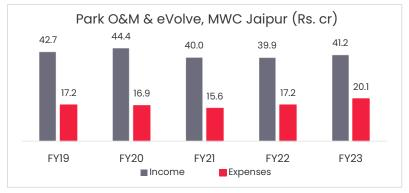
ORIGINS PUNE is forthcoming with gross planned area of 500 acres; currently in land acquisition stage.

MLDL IC & IC | DETAILS









MLDL IC & IC | MARQUEE CLIENTELE

MWC Chennai

84 customers (63 operational)























Origins Chennai

10 customers (3 operational)









MWC Jaipur-

130 customers (74 operational)





















Origins Ahmedabad







MLDL | LAND INVENTORY - ASSETS WITH DEEP VALUE

Land Name	Location	Gross Area (acres)	Development Plan [#]
Ghodbundar Road, Thane	MMR	68	Land conveyance completed. Planned as Mixed-use Development.
Murud, Raigad	MMR	1,291	Under study & evaluation stage.
Pune	Pune	500 *	Planned to be developed as Origins, Pune. Under land aggregation stage to ensure contiguity.
MWC Chennai (Residential Zone)	Chennai	89	To be monetized through residential development / plotted & outright leasing.
MWC Chennai (Outside Boundary Land)	Chennai	64	Planned as land sale.
Gummidipoondi (Origins Chennai Ph 2)	Chennai	237	Under land aggregation stage to ensure contiguity.
Total		2,249	

Includes land held by SPVs | * Represents Gross Planned Area

[#] Above information is based on management estimates and can change / alter / vary materially. No assurances are being made in relation to the timelines or realisation of above planned developments



- 1. Consolidated Results
- 2. Segment Performance

MLDL FINANCIALS | CONSOLIDATED RESULTS - PROFIT & LOSS

PROFIT & LOSS STATEMENT	Q4 FY23	Q3 FY23	Q4 FY22	FY23	FY22
		0.5			
Income from Operations	255.4	186.9	161.8	606.6	393.6
Other Income	14.9	11.2	-6.7	53.0	14.7
Total Revenues	270.3	198.1	155.0	659.6	408.2
Operating Expenses	211.4	154.8	139.4	513.8	303.1
Employee Remuneration & Benefits	18.3	18.9	17.6	79.2	83.6
Finance Costs	3.4	3.3	1.5	10.9	6.5
Depreciation & Amortisation	3.1	3.4	2.3	12.2	6.5
Administration & Other Expenses	53.0	24.7	40.5	123.8	96.3
Total Expenditure	289.2	205.0	201.2	739.8	496.1
Exceptional Items	0.0	33.98	96.84	67.8	96.
Profit from Ordinary Activities before Tax & Share in Net Profit / Loss of Associates	-18.9	27.1	50.6	-12.5	9.0
Share in Net Profit / (Loss) of Associates	22.9	5.7	27.3	118.1	90.3
Profit from Ordinary Activities before Tax	3.9	32.7	78.0	105.7	99.3
Less: Provision for Current Taxation	0.8	1.2	5.5	3.5	9.3
Less: Provision for Deferred Taxation	2.6	-2.5	-65.2	-0.7	-71.8
Net Profit for the period	0.5	34.1	137.7	102.8	161.7
Less: Minority Interest	0.0	0.9	0.8	1.4	7.2
Net Profit / (Loss) after Taxes and Minority Interest	0.5	33.2	136.8	101.4	154.8

MLDL FINANCIALS | CONSOLIDATED RESULTS - BALANCE SHEET

EQUITY & LIABILITIES	FY23	FY22
Equity Share Capital	154.7	154.5
Other Equity	1,651.1	1,634.0
Networth	1,805.8	1,788.5
Non-Controlling Interest	0.2	49.1
Financial Liabilities		
(i) Borrowings	7.7	60.1
(ii) Lease Liabilities	-	3.0
(iii) Other Financial Liabilities	1.8	1.8
Provisions	4.6	4.3
Deferred Tax Liabilities (Net)	-	-
Other Non-Current Liabilities	-	-
Non-Current Liabilities	14.2	69.2
Financial Liabilities		
(i) Borrowings	257.4	220.4
(ii) Lease Liabilities	3.0	2.8
(iii) Trade Payables	191.8	173.3
(iv) Other Financial Liabilities	331.9	36.2
Other Current Liabitilies	980.1	670.4
Provisions	11.5	12.3
Current Tax Liabilities (Net)	14.9	15.2
Current Liabilities	1,790.7	1,130.6
Liabilities associated with Assets Held for Sale	-	-
TOTAL	3,610.7	3,037.4

ASSETS	FY23	FY22
Property, Plant and Equipment	13.8	11.8
Right of Use Assets	2.8	5.6
Capital Work-In-Progress	5.1	3.4
Investment Property	19.4	20.0
Goodwill and Other Intangible Assets	0.5	66.1
Financial Assets		
(i) Investments	709.2	622.3
(ii) Trade Receivables	-	-
(iii) Loans	0.1	4.4
(iv) Other Financial Assets	14.4	15.4
Deferred Tax Assets (Net)	59.2	78.9
Other Non Current Tax Assets	67.9	73.0
Non Current Assets	892.5	900.9
Inventories	2,097.6	1,441.9
Financial Assets		
(i) Investments	196.2	0.0
(ii) Trade Receivables	129.1	91.9
(iii) Cash and Cash Equivalents	49.5	198.4
(iv) Bank Balances other than (iii) above	27.9	27.1
(v) Loans	17.6	77.0
(vi) Other Financial Assets	15.2	51.0
Current Tax Assets (Net)	-	0.0
Other Current Assets	185.3	249.3
Current Assets	2,718.3	2,136.6
TOTAL	3,610.7	3,037.4

MLDL FINANCIALS | SEGMENT PERFORMANCE

SEGMENT RESULTS	Residential		IC & IC		
SEGMENT RESULTS	Q4 FY23	FY23	Q4 FY23	FY23	
Area Sold (msft) / Land Leased (acres)	0.49 msft	2.23 msft	68.8 acres	157.8 acres	
Sales / Lease Income	361	1812	201	456	
				- 60	
Income from Operation	257	615	215	568	
Other Income	31	77	7	11	
Total Income	288	692	222	579	
Cost of Sales	225	546	166	309	
Gross Margins (%)	13%	11%	23%	46%	
Less other Operating Expenses	60	192	15	39	
EBIDTA (excluding Other Income)	-28	-124	34	220	
Less Interest and Depreciation	8	28	17	56	
Add Exception Item - Gain / (Loss)	О	68	-6	-6	
Less Provision for Tax	4	-25	-2	38	
PAT (after Non-Controlling Interest)	-16	1	16	100	
PAT Margin (%)	-6%	0%	8%	17%	
Net worth \$	1,42	1,422 894		94	
Net Debt [#]	-34		332		
Net Debt to Equity Ratio	-0.02		0.37		

Note: Above details are provided for better understanding of the performance of Residential & Industrial business of the Company and are not prepared in accordance with any Accounting Standards. The financial figures are not prepared or reviewed by independent auditor. Due care has been taken in compilation of the same by Management.

All figures above are in Rs. cr, unless specified

[#] Debt represents funding from Banks / FI's / Third Parties. Any contribution made by promoters / strategic partners is excluded.

^{\$} Net-worth in each segment has been adjusted by including the contribution made by promoter/strategic partners.



1. Directors

2. Management

MLDL LEADERSHIP | DIRECTORS



Mr. Ameet Hariani Chairman and Non-Executive-Independent Director

- Holds master's degree in Law from the Mumbai University
- Director of Capricon Realty, Batliboi Ltd. and Ras Resorts.
- Member of Bombay Incorporated Law Society; Law Society of England & Wales; Law Society of Singapore; Bar Council of Maharashtra; Bombay Bar Association.



Dr. Anish Shah Non-Executive, Non-Independent Director

- Ph.D. Carnegie Mellon's Tepper Business School, Masters degree from Carnegie Mellon and MBA - IIM-Ahmedabad
- Managing Director and CEO, Mahindra & Mahindra Ltd.
- Former President and Chief Executive Officer of GE Capital India



Mr. Arvind Subramanian MD & CEO

- B.Tech, from IIT, Madras and MBA from IIM, Ahmedabad
- Joined Mahindra Group as Chief Executive Officer of Mahindra Happinest in 2018
- Frequent speaker at industry events & conferences, has authored several opeds, articles & reports on 'Digital India', the 'Next Billion Consumers' & 'Future of Real Estate



Amit Kumar Sinha Non-Executive Director, and Board Member Mahindra Lifespace)

- MBA from The Wharton School, University of Pennsylvania
- BE (Electrical and Electronics) from the Birla Institute of Technology, Ranchi
- Holds Ananta Aspen Fellowship at Birla Institute of Technology.
- Former Senior Partner and Director with Bain & Company



Ms. Asha Kharga Non-Executive, Non-Independent Director

- MBA in Marketing from Mumbai University
- Chief Customer & Brand Officer, M&M Ltd
- Recognised as India's Top 20 Most Influential Women in Marketing & Advertising, by Business World



Ms. Rucha Nanavati Non-Executive, Non-Independent Director

- Master in Computer Science, Illinois Institute of Technology, Chicago, IL, USA & BE- Electronics and Communication
- · Chief Information Officer, M&M Ltd
- Won Top Women in Grocery award in 2020 and CIO Powerlist award in 2022



Ms. Amrita Chowdhury
Non-Executive,
Independent Director

- B.Tech. IIT Kanpur, MS-UC Berkeley, MBA-Carnegie Mellon-Tepper
 Business School
- Director of Gaia, an Urban Tech firm providing insights-as-a-service for Smart Sites and Smart Cities.
- Holds 7 US patents for semiconductor manufacturing. Author of two books.



Mr. Anuj Puri Non-Executive, Independent Director

- Chartered Accountant and Fellow of the Royal Institution of Chartered Surveyors, UK
- Chairman and Founder of ANACROCK.
- 'Awarded as 'Most Promising Business Leaders of Asia 2018-19' by Economic Times, 'Scroll of Honour' by Realty Plus Magazine and India Business Group Excellence Award 2019

MLDL LEADERSHIP | MANAGEMENT



Ameet Hariani

Non-Executive Chairman



Arvind Subramanian

Managing Director &
Chief Executive Officer



Amit Kumar Sinha

Director and Board Member
Mahindra Lifespace



Parveen Mahtani Chief Legal Officer



Vimal Agarwal Chief Financial Officer



Krity SharmaChief People Officer



Rajaram Pai Chief Business Officer -Industrial



Viral Oza Chief Marketing Officer



Jitesh Donga Chief of Design



Vimalendra Singh
Chief Sales & Service
Officer



Sudharshan KR

Chief Project Officer



Ashvin lyengarChief Business
Development &
Liasioning Officer

Thank You

Investor Relations Contact

Mr. Rabindra Basu

Head Investor Relations

Email: BASU.RABINDRA@mahindra.com

Mahindra Lifespace Developers Limited

CIN L45200MH1999PLC118949

5th Floor, Mahindra Towers, Worli, Mumbai - 400 018.

Tel: 022 6747 8600/6747 8601 | Fax: 022 2497 5084

GLOSSARY

Classification of projects is as under:

- a. Completed: projects where construction has been completed and occupancy certificates have been granted by the relevant authorities
- b. Ongoing: projects where (i) all title or development rights, or other interest in the land is held either directly or indirectly by the Company/subsidiaries of the Company/joint ventures of the Company/consolidated partnership firms of the Company; (ii) if required, all land for the project has been converted for the intended use; (iii) the requisite approvals for commencement of construction

have been obtained

- c. Forthcoming: projects in respect of which (i) all title or development rights or other interest in the land is held either directly or indirectly by the Company/subsidiaries of Company/joint ventures the Company/consolidated partnership firms of the Company; (ii) if required, applications have been made for conversion of use for the land for the intended use: (iii) preliminary management development plans are in place; and (iv) architects have been identified
- d. Land inventory: land in which any of the Company/subsidiaries of the Company/joint ventures of the Company/consolidated partnership firms of the Company hold interest, but on which there is no planned development as of the date hereof

L	
CDP	Climate Disclosure Project
DTA	Domestic Tariff Area
GRESB	Global Real Estate Sustainability Benchmark
GRI	Global Report Initiative
IC & IC	Integrated Cities & Industrial Clusters
IFC	International Finance Corporation
IND AS	Indian Accounting Standards
M&M	Mahindra & Mahindra Limited
MBDL	Mahindra Bloomdale Developers Limited
MHDL	Mahindra Happinest Developers Limited
MHPL	Mahindra Homes Private Limited
MIPCL	Mahindra Industrial Park Chennai Limited
MIPPL	Mahindra Industrial Park Private Limited
MITL	Mahindra Integrated Township Limited

MLDL	Mahindra Lifespace Developers Limited	
MMR	Mumbai Metropolitan Region	
MRDL	Mahindra Residential Developers Limited	
MSFT	Million Square Feet	
MWC	Mahindra World City	
MWCDL	Mahindra World City Developers Limited	
MWCJL	Mahindra World City (Jaipur) Limited	
NCR	National Capital Region	
RIICO	Rajasthan State Industrial Development & Investment Corporation Ltd.	
SBTi	Science Based Target Initiative	
SEZ	Special Economic Zone	
TCFD	Task Force on Climate related Financial Disclosure	
TIDCO	Tamil Nadu Industrial Development Corporation Ltd.	
MLDL	Mahindra Lifespace Developers Limited	36
		36