





15th May, 2023

National Stock Exchange of India Limited Exchange Plaza, Bandra Kurla Complex, Mumbai Kind Attn: Manager, Listing Department Stock Code – SONATSOFTW BSE Limited
P.J. Towers, Dalal Street, Mumbai
Kind Attn: Manager, Listing Department
Stock Code - 532221

Dear Sir/Madam,

SUB: INVESTORS' PRESENTATION

Pursuant to Regulation 30 of the SEBI (Listing Obligations and Disclosure Requirements) Regulations, 2015, we are enclosing Investors' Presentation for the quarter and year ended 31st March, 2023.

The above said presentation is also made available on the Company's website <u>www.sonata-software.com</u>.

Please take the same on record.


Thanking you,

Yours faithfully, For **Sonata Software Limited**

Mangal Kulkarni

Company Secretary, Compliance Officer and Head Legal

Encl.: As above







Sonata At A Glance



We are a Modernization and a Digital Engineering company powered by our unique **PLATFORMATION™** framework.

The Company

35 YEARS

IT Solutions Provider

\$925+M

Revenue

14.3% CAGR

across 10 years

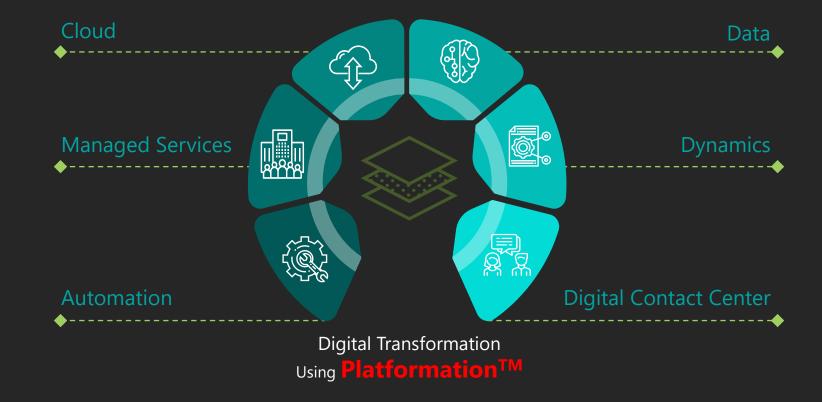
Listed (SONATSOFTW)

Robust Balance sheet

6400+ Employees

Across US, EU, Asia & ANZ Powered by *Unified Engineer Program (UEP)*

Delivering Outcome-based Modernization Services





Serving Our Global Clients With Right Talent Mix (Global & Local Talent)







Partners - 5

Key Verticals, Partners, IPs



Industries



TMT



Retail, Travel & Mfg.



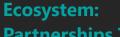
BFSI



Healthcare and Life Sciences



Emerging







Microsoft





Coogle Cloud





servicenow







Innovative IPs

LISA Chatbot (Conversational

Workbox.io (Archival)

Lightning Build



Sustainability Target: **Carbon Neutrality** by 2030

10% Reduce Energy consumption in FY 22-23

10% Increase Renewable energy/ REC mix in FY 22-23









Creating Value For Our Shareholders 400 **Total Return to Share Holders** 350 318 5 Yrs 1 Yr 300 Stock Price Return %** 318% 36% 250 Dividend Yield# % 6% 2% 200 * Till March 31, 2023 150 Market Data **NSE Symbol SONATSOFTW** 50 Market Cap** \$ 1.4B * 1 USD = INR 82.2 # Annualized 31-Mar-19 31-Mar-20 31-Mar-21 31-Mar-18 31-Mar-22 31-Mar-23 ** Market cap as on 31st Mar'23



--- SONATA

Our Performance Vision For Sonata



Revenue Growth (In \$M)



3-4 Years

+\$580M

\$0.92B

FY23



SCALE – Key Drivers

Harvest

Microsoft sell-to; Dynamics

Sustain SITL momentum

Retail, Manufacturing, Travel and TMT



Invest

Invest: Sales, Large deals, BFSI, Healthcare Life Sciences and technical capabilities



Diversify

Clients: Build multiple large accounts.

Brand: Global brand in Modernization

Our Objective and Goal



Objective:

Be the fastest-growing Next-gen Digital Engineering firm delivering Modernization outcomes for enterprises

Goal:

International business Revenue of \$ 0.5B by FY 26 end @ EBITDA of early 20's



We Have Made Some Big Moves....









Acquisition Quant Systems Inc

Winning Large Deals


D&I: Building Diverse Global Firm





Sonata Acquires Quant Systems Inc







Quant Is On A Fast-Paced Growth



Quant Systems Inc.

BFSI & Healthcare

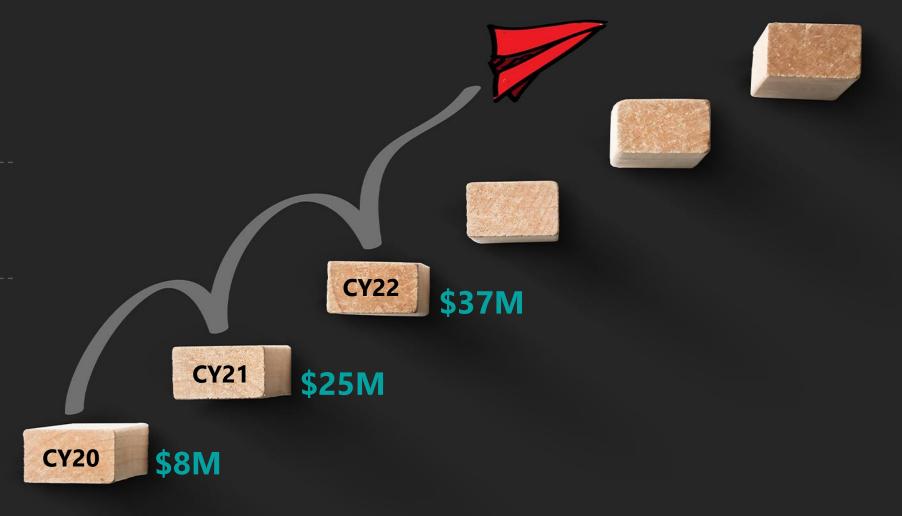
Enterprise Data & Cloud

\$37M

Revenue 35%+ EBITDA

300+ Engineers

Across US, India, Mexico, Costa Rica





\$160M - Over 10 Years - Modernization Deal



Client Overview

Industry Retail and Finance

Revenue \$1.5 B

Employees 2600+

Business Overview

Catalog, eCommerce, Credit, Apparel, and fashion

The Pressure Points







Legacy Tech Lack of Stack standardization Customer Experience





High cost of IT operations



Skilled Talent Availability


Solutions

- IT enabled Modernization resulting in better Customer Experience
- Automation and Innovation led optimized IT operations
- Seamless people transfer and process transition solution
- Reduction in HW & SW spent on Y-o-Y basis

The End Goal











Proud Associate Partners Of Mumbai Indians In WPL!





A Diverse Global Leadership Team Aligned For GROWTH

D&I Council



Xinwen Liang



Radha Krishnan North America



Anthony Lange North America



Sundaralata A



Sathish K Nuggu India



Santos Jha



Naseebunnisa Abdul







Digital Engineering Led Platform Modernization



Sonata's Modernization Services helps in creating digital businesses with connected ecosystems to improve Business agility, Experience and Productivity

Modernization			Adoption	Optimization		
Cloud Apps Modernization	Data & Analytics	Microsoft Business Apps	Service Experience Transformation	Hyper Automation	Managed Services	
 Application Modernization and Cloud Native Digital Engineering Cloud Infrastructure Modernization Application Migration to Cloud 	 Data Platform Modernization Database migration to Cloud Data Strategy and Consulting Data Privacy, Governance and Compliance MDM – Customer, Supplier and Product Advanced Analytics and Adaptive Al 	 Business Apps Modernization- AX, GP, NAV, CRM, Legacy Industry Transformation – Consulting, IP led Engineering Services App innovation and automation on Power Platform Managed Services and Support 	 Digital Contact Center Intelligent IOT Driven Field Service Customer Experience Assessment and Measurement Omnichannel Customer Experience Human Centered Design and UX services 	 Business Process Automation – Al & RPA Multi-Cloud Devops Implementation IT Process Optimizationion Digital Assurance and Testing Automation 	 Infrastructure and Operations Application Managed Services Microsoft Cloud Support (Expert MSP Partner) 	



Microsoft Relationship – Jointly Driving Customer Success



30 Years Microsoft Partnership	400+ Clients Across The Globe USA, Europe, Asia, India, Australia, Middle East	\$350+ Million Per Annum Revenue To Microsoft 21.9% YoY Growth , Cloud Mix 73.4%
2500+ Team On Microsoft Technologies	18 Gold Certified Competencies. 10 Advanced Specialization Dynamics 365, Microsoft Azure Expert MSP, Data Analytics, Teams, CAF, M365, Azure	Joint Execution Microsoft Fasttrack, Global Delivery, Microsoft Consulting Services
Catalyst Led Sales Process Industry Point Of View, Business Value Assessment, Envisioning Workshops, Design Thinking	Industry Clouds Go To Market Retail, Sustainability, Manufacturing	Industry Digital Transformation Retail, CPG, Manufacturing, Telecom, Healthcare, Hi-tech, BFSI

Competency Name	Status
Application Development	Gold
Application Integration	Gold
Cloud Business Applications	Gold
Cloud Platform	Gold
Cloud Productivity	Gold
Collaboration and Content	Gold
Communications	Gold
Data Analytics	Gold
Data Platform	Gold
Datacenter	Gold
DevOps	Gold
Enterprise Mobility Management	Gold
Enterprise Resource Planning	Gold
Messaging	Gold
Project & Portfolio Management	Gold
Security	Gold
Small & Midmarket Cloud Solutions	Gold
Windows and Devices	Gold

Winner
"Technology Partner
of the Year - BizApps"

Winner

"Microsoft US Eagle
Award 2019-2020"
For winning new D365 customers

Member
2022/2023
INNERCIRCLE
for Microsoft Business Applications



Our "People-First" focus



88%

say Sonata is a great place to work





What it means for our people:

- 1. Career growth: 70% leaders from within
- 2. Average tenure: Middle managers 9+ years and Senior managers 13+ years
- 3. Learn new technologies leading and bleeding edge
- 4. Diversity and Inclusion
- 5. Stability and security



Success Stories (1/2)... Leveraging Cutting Edge AI Tech - GPT



Client Overview

Industry Technology

Revenue > \$190 B

Fortune 25

Employees > 220,000

The Pressure Points

- Accelerate the ability to bring new products and features to the market
- High quality Right first time in a complex engineering ecosystem

Solutions

Applying the Large Language Model through OpenAI GPT3 services

- Utilizing a natural language processing (NLP) model to process user inquiries and retrieve answers
- Generating unit test cases and increasing test coverage; hyper automation
- Real-time system monitoring and remediation

Results

- Reduced response time for inquiries by 50%
- Reduced average resolution time by 75%.



9

Success Stories (2/2)... Cruise Control



Client Overview	Industry Travel & Tourism	Revenue \$18.53 B	Fortune 500	Line of business 6	Destination 160
-----------------	------------------------------	-----------------------------	-------------	------------------------------	---------------------------

The Pressure Points

- Disparate monolithic systems across multiple markets
- Lack of real time pricing and configurable dynamic packaging
- Volatile sales volumes
- Expensive infrastructure and operations cost

Solutions

- Creation of modernized BI with a cloudbased on-demand warehousing solution
- Development of a data mesh and innovative ML models on AWS for domain-centric services
- Implementation of serverless adapters and intelligent caching for dynamic flight combinations – MACH architecture
- Implementation of a modernized "selling platform" on AWS
- Execution of end-to-end automation with DevSecOps and DataOps

Results

- Seamless expansion to 3 geo-markets
- Data-driven dynamic package configurations
- Improved business opportunities and ~70M GBP op-ex saving/annum



Key Recognitions!











Financial Management



1

2

3

5

High Revenue growth with Industry Leading margins

Strong Cash Position & Balance Sheet

Superlative returns for Shareholders

Sound Capital Allocation

Focus on high revenue rate realization and high margins business

Very strong positive cash generation and cash position

Industry leading ROCE and ROE & Bonus share issue

Sound capital allocation

EPS: ₹32.6* / Share Liquidity of ~ ₹900+Crs **ROCE** > 35%

Dividend: ₹15.75*/share

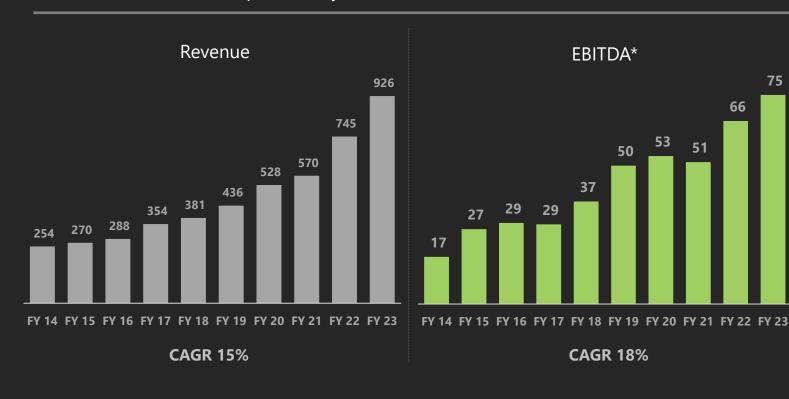
*Bonus issue 1:3, record date - Sep 10, 2022



Consistent Growth Over Last 10 years



Consolidated Revenue & profitability (\$Mn)





Predictable and resilient growth trajectory

75

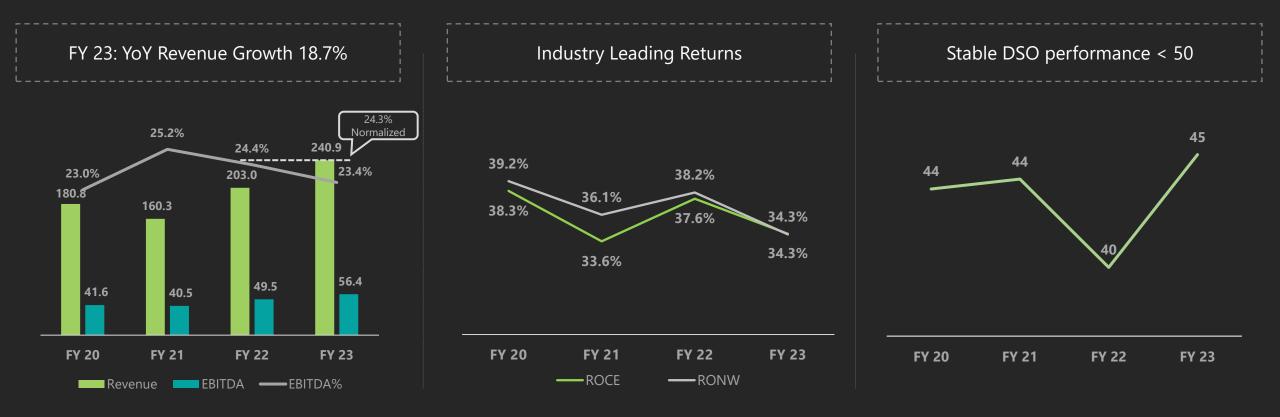
*Before OI and FX



曲

International Services - A Sustainable, Resilient Recovery After COVID-19



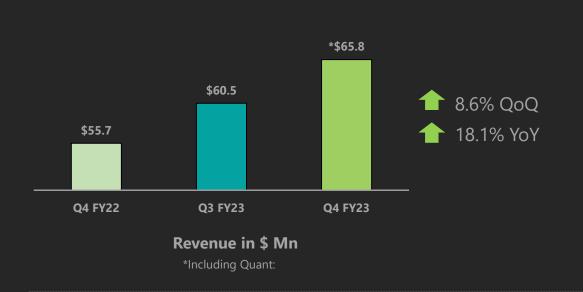


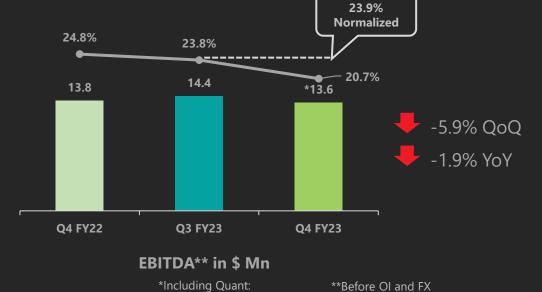
Accelerated growth and higher quality returns through diversified offerings

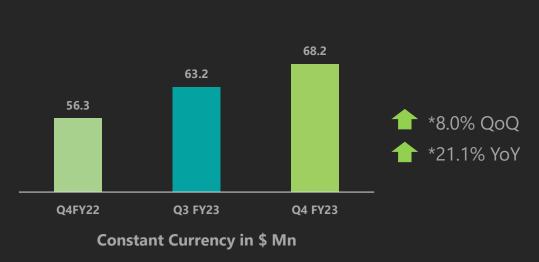


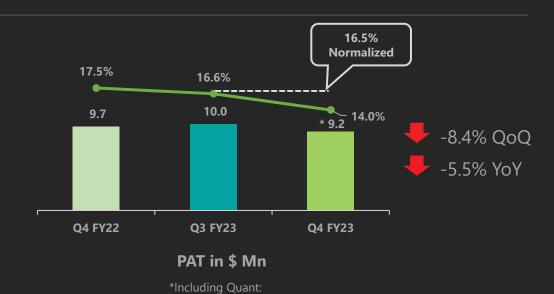
Financial Performance Of International Services – Q4 FY23











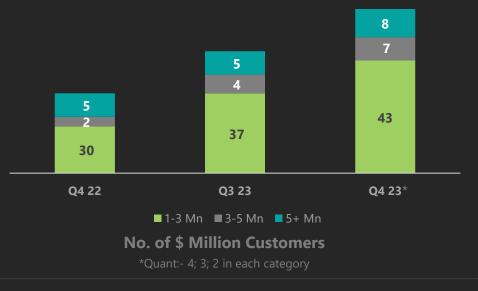
*Quant: contributes: QoQ – 3.9%, YoY – 4.4%

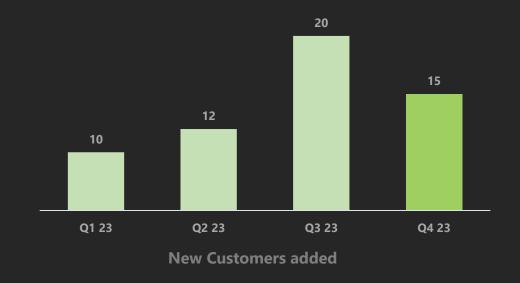


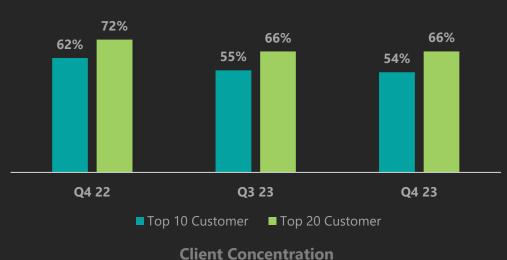
Ш

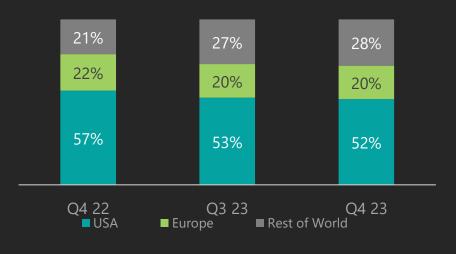
International Business: Revenue Growth











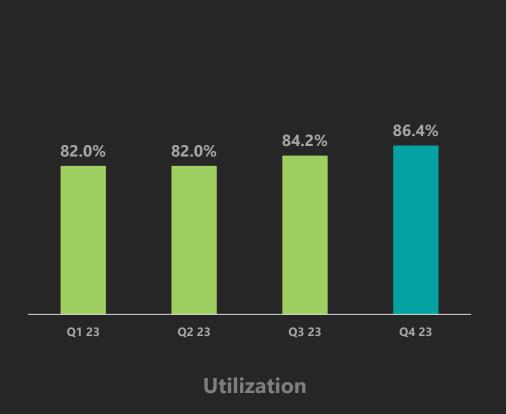
Revenue by Geography

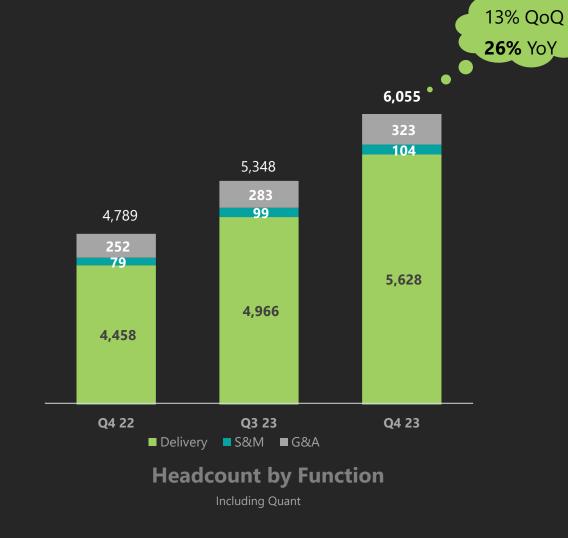




International Business: Operational Performance







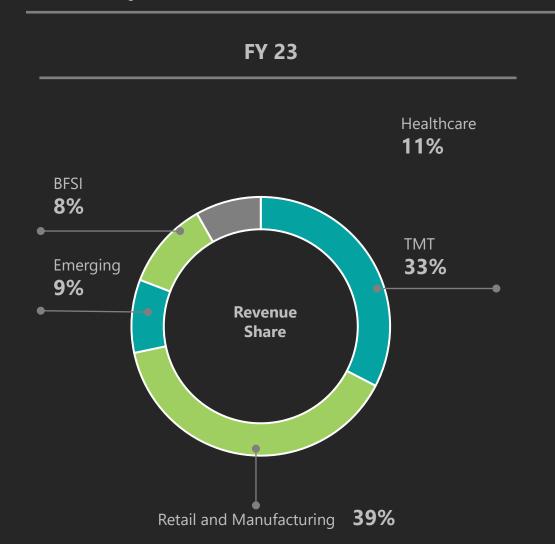


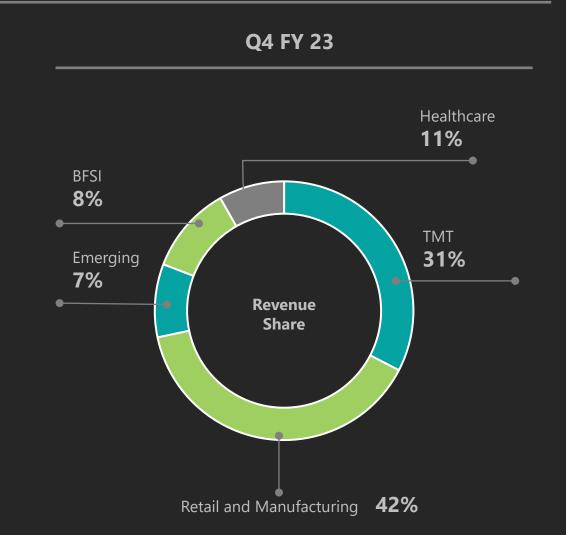


International Business: Vertical Mix



Revenue by Verticals







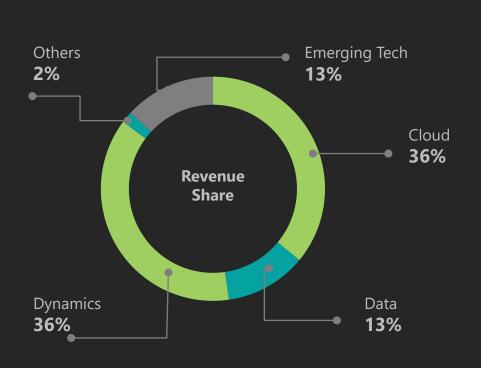


International Business: Solutions Mix

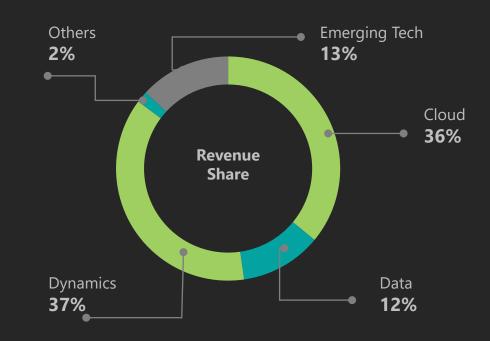
FY 23



Revenue by Top GTMs



Q4 FY 23

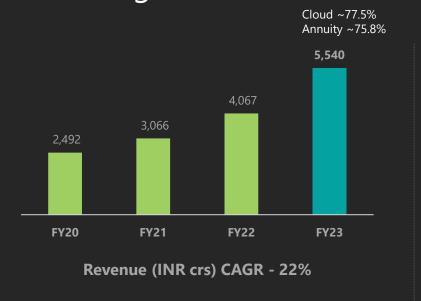


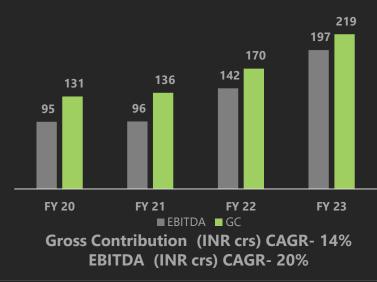




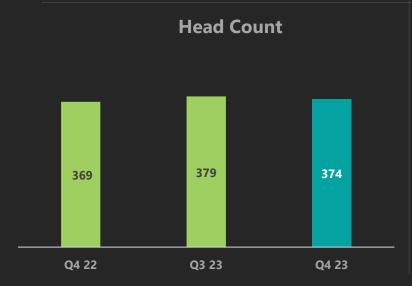
Domestic Business: Delivering Consistently Strong Growth With Industry Leading ROCE

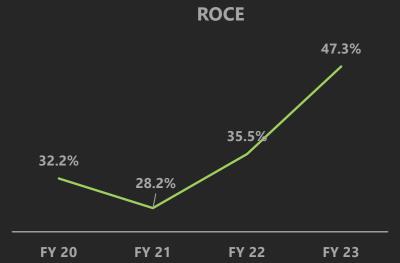


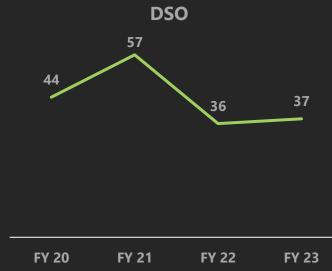















SONATA SOFTWARE

The fastest growing firm in IT Services in the next 3-4 years



Thank You



