

Corporate Office: # 8-2-293/82/A, Plot No. 270-Q, Road No. 10C, Jubilee Hills, Hyderabad - 500033. Ph: 040-4546 7777 Fax: 040-4546 7788

E-mail: mail@dodladairy.com



Date: 21 January 2023

The General Manager	The Manager
Department of Corporate Services	Listing Department
BSE Limited	National Stock Exchanges of India Limited
Phiroze Jeejeebhoy Towers	"Exchange Plaza", 5th Floor,
Dalai Street, Fort	Plot No.C/1, G Block
Mumbai-400 001	Bandra-Kurla Complex
	Bandra (East), Mumbai 400051.
Scrip Code : 543306	Scrip Code : DODLA

Dear Sir/Madam,

Sub: Investor Presentation.

Pursuant to the Regulation 30 of the Securities and Exchange Board of India (Listing Obligations and Disclosure Requirements) Regulations, 2015, we enclosed herewith Investor Presentation on Unaudited Financial Results for the quarter and nine months ended 31 December 2022.

The copy of the disclosure is available on the website of the Company i.e. www.dodladairy.com

This is for your information and record.

Thanking you,
Yours Faithfully,
For Dodla Dairy Limited

Surya Prakash M

Company Secretary and Compliance Officer



INVESTOR PRESENTATION JANUARY 2023 | Q3 & 9MFY23



Quarterly Highlights



Management Commentary





Mr. Dodla Sunil Reddy Managing Director

"Dodla Dairy continued to march towards the journey of operational excellence overcoming the sectoral headwinds. As a result, the operating revenue surged by 17.4% YoY to INR 6,754 Mn in Q3FY23. Thanks to the strong brand recall amongst the consumers, Dodla's Value Added Products (VAP) sales contributed 23.1% to the top line in Q3FY23. The Company undertook a price hike to partially mitigate the increase in the cost of milk production owing to the rise in fodder prices. Additionally, the extended monsoon in the southern states impacted the flush season for FY23.

It gives me immense pleasure to share that Dodla Dairy bagged 'CII award for food safety 2022' award from CII's Food and Agriculture Centre of Excellence (FACE). Dodla Dairy is geared towards creating value for the esteemed stakeholders with its diversified product portfolio, excellence-driven corporate culture coupled with strong Balance Sheet position."

Quarterly Operational Highlights



B

~12.8 LLPD

Average milk procurement during Q3FY23 as compared to 12.4 LLPD in Q3FY22

3.8% YoY

10.5 LLPD

Average milk sales during Q3FY23 as compared to **9.9 LLPD** in Q3FY22

6.7% YoY

259.9 MTPD

Curd sales during Q3FY23 as compared to 245.4 MTPD in Q3FY22



5.9% YoY

23.1%

Revenue from value added products (VAP) and fat & fat-based products was at ₹1,533 Mn of the overall dairy revenue during Q3FY23



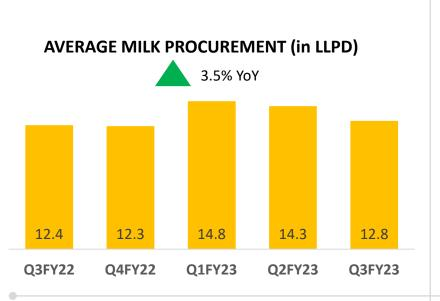
11.1% YoY

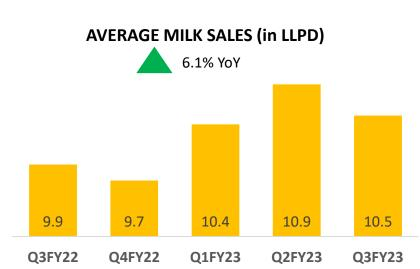


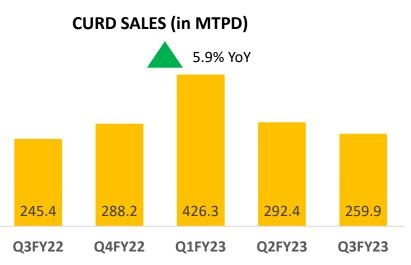
A

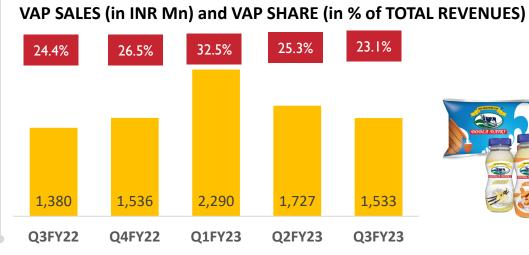
Quarter-wise Historical Operational Highlights













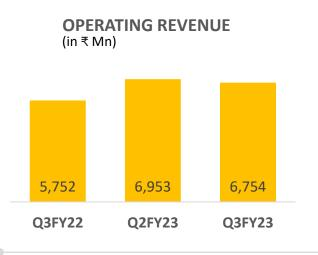
Key Financial Metrics (Quarterly)

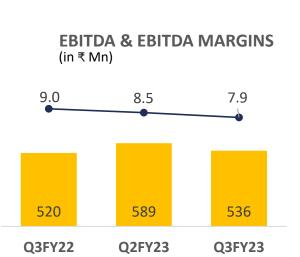


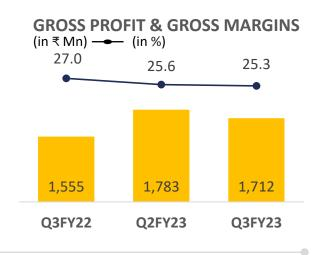
Strong Y-o-Y increase in quarterly revenue numbers powered by increase in milk volumes and healthy Value-Added Product sales, despite seasonality.

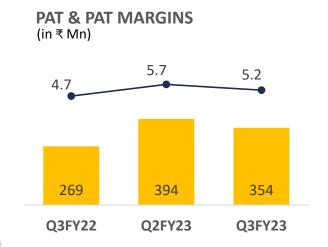
Increase in raw material and freight prices were offset by increase in selling prices





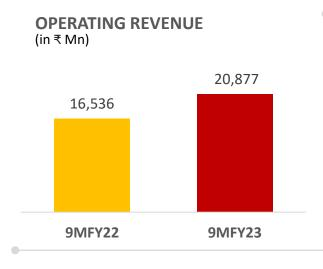


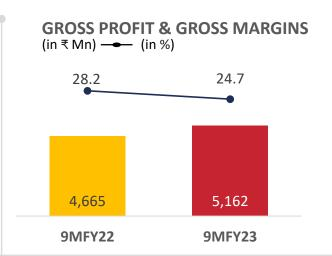


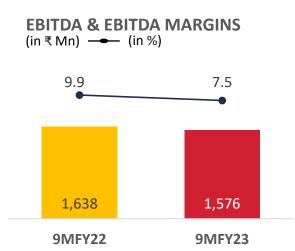


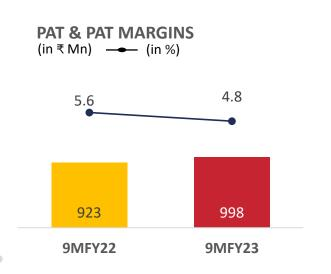
Key Financial Metrics (nine-monthly results)











Revenues grew by 26% Y-o-Y to INR 20,877 Mn in 9MFY23 navigating multiple sectoral headwinds like lumpy skin disease, rise in input and packaging cost.

PAT grew by 8% YoY to INR 998 Mn during 9MFY23 primarily due to decline in finance cost, higher other income and lower effective tax rate.



Consolidated Profit & Loss Results



Particulars (INR in millions)	Q3FY23	Q3FY22	YoY	9MFY23	9MFY22	YoY	FY22
Revenues	6,754	5,752	17.4%	20,877	16,536	26.3%	22,434
Cost of Goods Sold	5,043	4,197	20.2%	15,715	11,871	32.4%	16,262
Gross Profit	1,712	1,555	10.1%	5,162	4,665	10.7%	6,172
Gross Profit margin	25.3%	27.0%	(169 bps)	24.7%	28.2%	(348 bps)	27.5%
Employee Expenses	315	254	23.8%	892	764	16.9%	1,024
Other Expenses	861	781	10.2%	2,694	2,263	19.0%	3,040
EBITDA	536	520	3.1%	1,576	1,638	(3.8%)	2,107
EBITDA margin	7.9%	9.0%	(110 bps)	7.5%	9.9%	(236 bps)	9.4%
Depreciation & Amortization	159	132	20.1%	465	392	18.7%	524
EBIT	377	388	(2.7%)	1,111	1,246	(10.9%)	1,584
Finance Cost	3	3	5.4%	9	62	(85.8%)	65
EBT before Other Income	374	385	(2.7%)	1,102	1,184	(6.9%)	1,519
Other Income	65	37	74.3%	166	94	76.4%	137
EBT after Other Income	439	422	4.1%	1,268	1,278	(0.8%)	1,656
Tax	86	154	(44.3%)	271	355	(23.7%)	327
PAT	354	269	31.7%	998	923	8.0%	1,328
PAT margin	5.2%	4.7%	48 bps	4.8%	5.6%	(81 bps)	5.9%
EPS	5.9	4.48	31.7%	16.63	15.48	7.4%	22.24

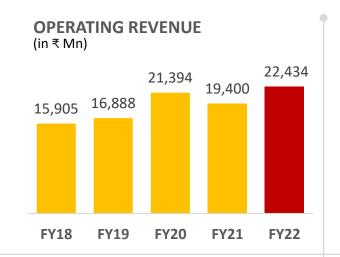
Full Year Financials

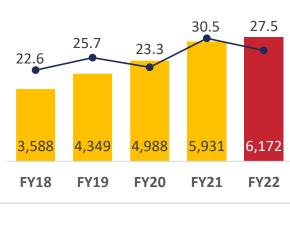


Financial Highlights



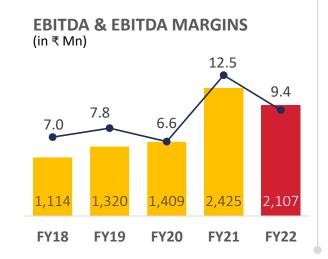


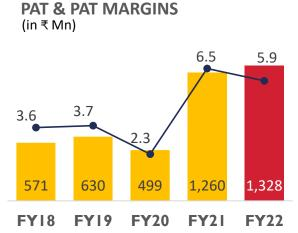




GROSS PROFIT & GROSS MARGINS

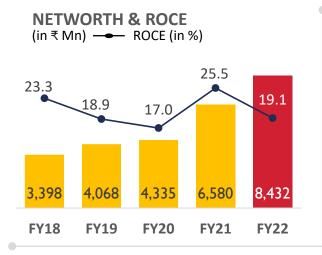
(in ₹ Mn) — (in %)



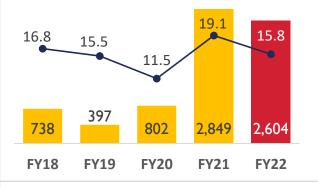


Key Ratios – Full Year











Healthy growth leading to high capital efficiency, zero debt levels and helping maintain a healthy working

DEBT & DEBT-EQUITY (in ₹ Mn) — (x)



RECEIVABLE DAYS / PAYABLE DAYS / NWC DAYS

Receivable Days ■ Payable Days → NWC

22 19 22 11 17 4 5

FY20

FY21

FY22

FY18

FY19

Balance Sheet Summary (Full Year)



Particulars	FY19	FY20	FY21	FY22
Equity	4,068	4,335	6,580	8,432
Non-current Liabilities	1,459	1,426	1,197	576
Current Liabilities	1,908	2,165	1,946	1,877
Total Liabilities	3,367	3,591	3,143	2,453
TOTAL EQUITY AND LIABILITIES	7,435	7,926	9,722	10,884

Particulars	FY19	FY20	FY21	FY22
ASSETS				
Non-current Assets	5,374	5,697	35,703	6,854
Current Assets	2,061	2,229	4,019	4,031
TOTAL ASSETS	7,435	7,926	9,722	10,884

The Company enjoys a debt free status and is steadily expanding its capabilities and capacities which is reflected in the growth of Non-current assets from FY19- FY22



About Us



Dodla Dairy Snapshot



Founded in 1995, Dodla Dairy is an integrated dairy company based in South India. Processes and sells milk and produces dairy-based value-added products ("VAPs")

highest market presence across 13 states in India*	39 Sales Office	23+ LLPD aggregate installed capacity
3rd largest procurement network (South India)*	7,500+ Village Level Collection Centers	565 Dodla Retail Parlours
15 Processing Plants	2,700+ Distribution Agents	95.7% Milk Directly procured from farmers
115	1,600+	

Milk & Milk product

distributors



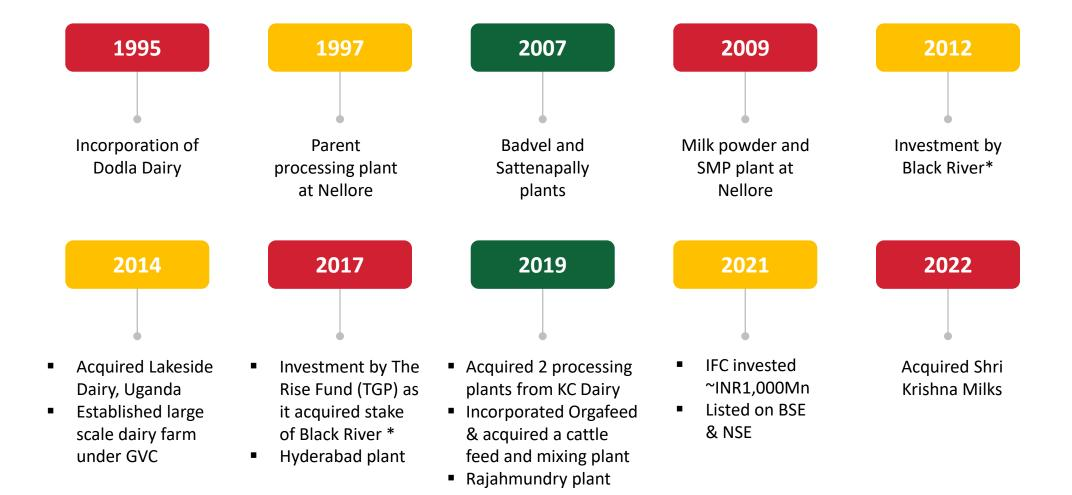
Chilling Centers /

Plants

DODLA DAIRY LIMITED

Our Journey So Far: 25+ years of dairy operations in partnership with marquee investors





Presence Across Dairy Value Chain





DAIRY FARM

Procurement of raw milk from 1.2+ lakh farmers across 7,800+ villages through 7,500+ VLCCs

Raw milk directly procured from farmers



PROCESSING PLANTS

Total 15 milk processing plants in India & Uganda

Company regularly incurs capex to upgrade technology, automate lines and bring efficiency in operations



CHILLING CENTRES

39+ sales offices, 2,700+ distribution agents

1,600+ milk & milk products distributors and 565 DRP's



DISTRIBUTION CENTERS

Transportation from villages through 826 primary vehicles to 115 chilling centers/plants

Few of Our Products



SOLD IN INDIA



PASTEURIZED POUCH MILK

Full cream, Standardized Milk, Toned



UHT MILK

Toned, Double Toned



CURD

Sachet Curd, Bucket Curd, Cup Curd



GHEE

Cow ghee, White ghee (buffalo ghee) and Premium ghee (full boiled white ghee)



ICE CREAM

Vanilla, Elaichi, Pista, Badam, Chocolate, Strawberry, Pineapple

SOLD IN AFRICA







GHEE



PANEER



MOZZARELLA CHEESE



MILK POUCH

YOGHURT

Plain, Strawberry, Vanilla, Chocolate & Mango

Few of Our Products - Shri Krishna Milks



TONED MILK



Srikrishna
Mil & Milk Products
Sono 1989

Curd

CURD

NATURAL RICH MILK





GOLD MILK

Orgafeed Private Limited: Built On A Strong Foundation



Orgafeed primarily engaged in farming, breeding, agriculture, horticulture and allied activities such as poultry, dairy and livestock farming. Additionally, it is also in the business of seed crushers, manufacturing and dealing of groundnuts, gingerly, cotton and in the manufacturing of cattle feed.

KEY HIGHLIGHTS:

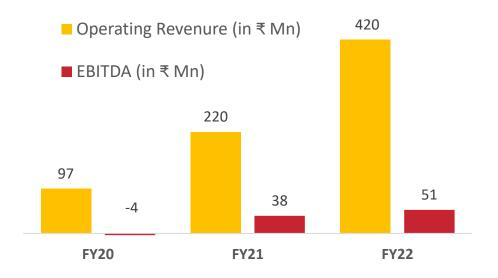
- State-of-the-art manufacturing facilities at Kadapa, Andhra Pradesh
- Selling directly to our farmers through our procurement network which is adjusted against the value of the raw milk supplied to us by such farmers
- We have tied up with various veterinarians to provide services to farmers for their milch animals







ORGAFEED FINANACIAL FIGURES



Meet The Executive Team





MR. DODLA SUNIL REDDY

Managing Director



MR. VENKAT KRISHNA REDDY BUSIREDDY

Chief Executive Officer



MR. ANJANEYULU GANJI

Chief Financial Officer

Board of Directors





Mr. Dodla
Sesha Reddy
Chairman & NonExecutive Director

Exp: 22+ years in Dairy Board Member: Nelcast Limited



Mr. Raman
Tallam Puranam
Independent Director

Exp: SBI Capital Markets Limited, Sundaram AMC Limited



Mr. Raja Rathinam Independent Director

Exp: 40+ years in Dairy Previously Associated: National Dairy Research Institute, Tamil Nadu Dairy Corporation Ltd.



Mr. Madhusudhana Reddy

Independent Director

Exp: Imperial Granites Limited, Member of BAR council of Andhra Pradesh



Ms. Vinoda Kailas

Independent Director

Exp: Pravaha Foundation, Deloitte Consulting



Mr. Akshay Tanna

Non-Executive Nominee Director

Exp: Deutsche Bank and Merrill

Lynch

Partner: TPG Growth & Rise Fund Board Member: Livspace Pte Ltd, Big TreeEntertainment, ESS Kay Fincorp Limited and

others.



Independent Director

Exp: Cummins India Limited, International Paper

Board Member: Mahindra Logistics & Lords Freight

Company Canvas



Our strength to deliver competitive advantage







PROCESSING CAPACITY

- Best practices to maximize capacity utilization, operating metrics and profitability
- Flexible and agile with continuous improvement mindset



MILK PROCUREMENT

 All dairy processors have access to the same raw material and equipment; what distinguishes us is our dedicated employees and our strong relationship with farmers

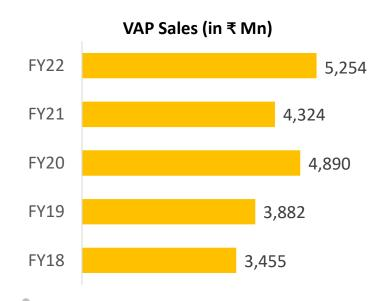


SALES VOLUME

- Company has comprehensive product offering across different markets and channels
- Company conducts regular Product Outreach Program

Value-added Product (VAP) Trajectory







The company already has a strong distribution network in southern states for milk as well as value added products through which it can roll out existing and upcoming products

STRONG VAP PORTFOLIO

Dodla Dairy is investing heavily in expanding its range of value-added products, a move that is anticipated to boost margins. The company has been proactive in identifying and responding to customer preferences. It has invested significantly in value-added products such as Curd, Ice Creams, Flavored Milk, Lassi, Butter Milk, Yoghurt to name a few.

FACTORS DRIVING THE VAP GROWTH:

- The rapid economic growth and urbanization have resulted in a fundamental shift in consumer preferences and food preferences
- Consumer desire for branded, healthier, and more nutritional alternatives is growing
- Rising disposable incomes driving demand for value added dairy products
- Post COVID-19 pandemic, structural changes occurred in consumer pattern a result of heightened hygiene awareness, which benefits the organized dairy industry



Our Overseas Presence



Dodla operates in Kenya and Uganda in Africa through its subsidiaries Lakeside Dairy Limited & Dodla Dairy Kenya Limited. Our African product portfolio is marketed under the "Dairy Top" and "Dodla +" brands and includes Milk, yogurt with different flavors, ghee, paneer, cheese and UHT milk.

5% contribution of Africa to milk industry

Salient Features - Overseas Dairy Business



NOTES: *Data as per CRISIL report DODLA DAIRY LIMITED

Strategic Advantages



Key Strengths



3rd largest player in terms of milk procurement (in South India)*

Global Presence: Uganda & Kenya

Higher B2C Sales through Strong Branding

13 states engaged in our strong distribution network

An Extensive Product Portfolio (Milk Based Value-Added Products)

15 Processing Plants

1 Feed Plant



NOTES: *Data as per CRISIL report DODLA DAIRY LIMITED

Stringent Quality Control Procedures



Well Defined Quality and Food Safety Procedures at Various Stages from Procurement to Distribution



PROCUREMENT STAGE

- VLCCs equipped with GPRS enabled electronic milk analyzers which test for the fat and solid not fat (SNF) content of the raw milk
- Tests conducted at VLCCs for color and smell for segregation of poor quality of raw milk
- Quality checks documented in a quality manual to ensure raw milk meeting standards for further processing is procured



PROCESSINGS STAGE

- At chilling centers and processing plants, the raw milk undergoes adulteration tests and neutralizer tests to detect contaminants
- FT-1 Milko-scanner at Hyderabad enables conduct of 26 adulterant tests automatically
- Well-defined and documented quality system, monitored at various stages

QUALITY CERTIFIED PRODUCTS AND PROCESSING PLANTS















UNBS Permits

Focused Engagement and Long-Term Relationship with Dairy Farmers



REGULAR DIRECT PAYMENT

- Money paid directly to farmers in their bank accounts once every 10 to 15 days
- ~86% of total farmers payment covered as of Q3 FY23

TRANSPARENCY IN PROCUREMENT

- Company has VLCCs equipped with GPRS enabled Electronic milk analyzers
 Weigh scales
- This Enables testing of quality and quantity of raw milk procured

SUPPLY CATTLE FEED

- Incorporated Orgafeed Private Limited to help provide cattle feed to farmers through own procurement network
- Payments adjusted against value of raw milk supplied

TIE UP WITH VETERINARIANS

 Organize training camps to educate about ways to prevent common ailments for cattle

FACILITATE BANK LOANS

Facilitate sanction of loans from regional banks to invest into cattle



Investment Rationale





INTEGRATED SUPPLY CHAIN

Strong Direct procurement model, eliminating middleman, reducing the cost of primary raw material and maintaining relationship with farmers



AUTOMATED PLANTS

Fully automated plants leading to improved operational efficiencies and reduce operating costs



BACKWARD INTEGRATED

Presence in cattle feed business through its subsidiary, leveraging existing supply chain resulting in better margin profiles for business



PROVEN TRACK RECORD

Proven track record of successfully integrating organic and inorganic assets with existing operations leading to substantial growth



ROBUST BALANCE SHEET

Strong cashflows led to robust balance sheet giving financial flexibility for future growth of company

Dodla's ESG Commitment





ENVIRONMENT

- We are dedicated to producing dairy products in a manner that is humane toward people, animals, and the environment, as well as beneficial to our societies
- We believe that preserving and rebuilding the environment is crucial in providing opportunities for future generations





SOCIAL

- To ensure a sustainable future,
 we are focused on the development of healthy business model and products
- We are safeguarding people's safety and well-being in workplace, while continue to offer growth opportunities for them, and supporting the communities in which we live and work. This is all part of ensuring dairy plays a role in a sustainable food system



GOVERNANCE

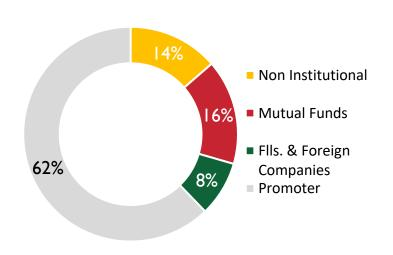
- We have established a diverse governance structure in order to fully use the resources of all partners in order to maximize synergy and enhance corporate governance
- We are committed to providing our shareholders with accurate, timely, regular and reliable information on the Company's activities, performance, prospects and strategy

Capital Market Information



39,000₊
Total Shareholders

Few of our Key Investors as on 31st Dec 2022	(% of Total Equity)
SBI MF	9.24
International Finance Corporation	4.46
Bharat Biotech International Ltd.	3.41
Ashoka India Opportunities Fund	2.70
Steinberg India Emerging Opportunities Fund	2.52
DSP Small Cap Fund	2.45
Aditya Birla Sun Life Multi-cap Fund	1.61





Contact Us

CHIEF FINANCIAL OFFICER
 Ganji Anjaneyulu
 investorqueries@dodladairy.com
 T: +91 40 4546 7777

• IR Contact:

Vikash Verma **T:** +91 9664009029

Diwakar Pingle
 T: +91 9833904971

CORPORATE OFFICE

8-2-293/82/A, 270/Q, Road No 10-C, Jubilee Hills, Hyderabad – 500 033. Telangana, India.

T: +91 40 4546 7777 **F:** +91 40 4546 7788



Appendix



Glossary



LLPD: Lakhs Liter per day

MTPD: Metric Tonnage Per day

UHT milk: Ultrahigh Temperature Processed Milk

VLCC: Village Level Collection Center

DRP: Dodla Retail Parlours

LPA: Liters Per Annum

MT: Metric Ton

VAP: Value-added Product

FII: Foreign Institutional Investor

Safe Harbour



This presentation and the accompanying slides (the "Presentation"), which have been prepared by Dodla Dairy Ltd (the "Company"), have been prepared solely for information purposes and do not constitute any offer, recommendation or invitation to purchase or subscribe for any securities, and shall not form the basis or be relied on in connection with any contract or binding commitment whatsoever. No offering of securities of the Company will be made except by means of a statutory offering document containing detailed information about the Company.

This Presentation has been prepared by the Company based on information and data which the Company considers reliable, but the Company makes no representation or warranty, express or implied, whatsoever, and no reliance shall be placed on, the truth, accuracy, completeness, fairness and reasonableness of the contents of this Presentation. This Presentation may not be all inclusive and may not contain all of the information that you may consider material. Any liability in respect of the contents of, or any omission from, this Presentation is expressly excluded.

Certain matters discussed in this Presentation may contain statements regarding the Company's market opportunity and business prospects that are individually and collectively forward-looking statements. Such forward-looking statements are not guarantees of future performance and are subject to known and unknown risks, uncertainties and assumptions that are difficult to predict. These risks and uncertainties include, but are not limited to, the performance of the Indian economy and of the economies of various international markets, the performance of the industry in India and world-wide, competition, the company's ability to successfully implement its strategy, the Company's future levels of growth and expansion, technological implementation, changes and advancements, changes in revenue, income or cash flows, the Company's market preferences and its exposure to market risks, as well as other risks. The Company's actual results, levels of activity, performance or achievements could differ materially and adversely from results expressed in or implied by this Presentation. The Company assumes no obligation to update any forward-looking information contained in this Presentation. Any forward-looking statements and projections made by third parties included in this Presentation are not adopted by the Company and the Company is not responsible for such third-party statements and projections.