PRESENTATION Q1 FY 24 RESULTS





AHLUWALIA CONTRACTS (INDIA) LTD.

ENGINEERING DESIGNING CONSTRUCTION

August 2023



DISCLAIMER

The information contained in this presentation is only current as of its date. All actions and statements made herein or otherwise shall be subject to the applicable laws and regulations as amended from time to time. There is no representation that all information relating to the context has been taken care of in the presentation and neither we undertake any obligation as to the regular updating of the information as a result of new information, future events or otherwise. We will accept no liability whatsoever for any loss arising directly or indirectly from the use of, reliance of any information contained in this presentation or for any omission of the information. The information shall not be distributed or used by any person or entity in any jurisdiction or countries where such distribution or use would be contrary to the applicable laws or Regulations. It is advised that prior to acting upon this presentation independent consultation / advise may be obtained and necessary due diligence, investigation etc. may be done at your end. You may also contact us directly for any questions or clarifications.

This presentation may contain certain statements of future expectations and other forward-looking statements, including those relating to our general business plans and strategy, our future financial condition and growth prospects, and future developments in our industry and our competitive and regulatory environment.

In addition to statements which are forward looking by reason of context, the words may, will, should, expects, plans, intends, anticipates, believes, estimates, predicts, potential or continue' and similar expressions identify forward looking statements.

Actual results, performances or events may differ materially from these forward-looking statements including the plans, objectives, expectations, estimates and intentions expressed in forward looking statements due to a number of factors, including without limitation future changes or developments in our business, our competitive environment, technology and application, and political, economic, legal and social conditions. It is cautioned that the foregoing list is not exhaustive.

This presentation is not being used in connection with any invitation of an offer or an offer of securities and should not be used as a basis for any investment decision.



TOTAL INCOME (FY 23) **₹ 28,679** Mn.

EBITDA (FY 23) **₹ 3,042** Mn.

GROSS ORDER BOOK (as at June 23) ₹ 184,125 Mn

UNEXECUTED ORDER BOOK (as at June 23) ₹ 117,796 Mn

PRESENCE Pan India (50+ Ongoing Projects across 15 States + 1 Overseas)

TOTAL INCOME (Q1 FY 24) **₹ 7,704** Mn.

EBITDA (Q1 FY 24) **₹ 827** Mn.

YTD ORDER INFLOWS ₹ 43,774 Mn



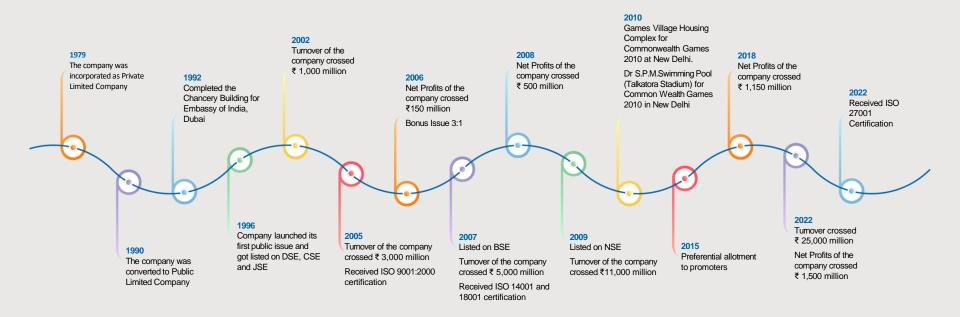


Ahluwalia Contracts (India) Limited (ACIL) is a well-established integrated construction company with five decades of expertise in infrastructure development.

- Turnkey solutions in Engineering, Design and Construction for Public and Private Sector clients
- Completed landmark projects:
- Residential and commercial complexes
- Hotels, institutional buildings, hospitals
- Corporate offices, information technology (IT) parks, industrial complexes
- Automated car parking lot, townships, BOT projects
- Metro station and depot
- Redevelopment / Upgradation of Railway Stations
- Urban infrastructure



JOURNEY





POWERED BY AN ENDURING VISION, MISSION AND VALUES

Our business is founded on our vision of excellence and steered by our mission of continuous enhancement, as we move towards the next milestone in our journey.





UNIQUE ADVANTAGES

- State-of-the-art mechanized solutions offered through excellent infrastructure
- In-house capabilities to ensure high quality standards
- Wide service portfolio offerings through robust business flow process
- Timely construction and delivery of projects
- Experienced Promoters and Strong management bandwidth with sound corporate governance
- Strong network of channel partners
- ISO 9001, ISO 14001, ISO 27001 and OHSAS 18001 certification

	1	
	2	
		Berry
		A R P I LOUDIN
		T & A & MANDOON
		A REAL PROPERTY.
		A R & DESCRIPTION OF TAXABLE
		A R R I DESCRIPTION
		A R R I HOUSERSTREET WINDOWN
	AND DESCRIPTION OF THE OWNER OWNER OF THE OWNER OWN	
	NAMES OF TAXABLE PARTY.	
	REAL PROPERTY AND INCOME.	
		The second
	COLUMN TO DESCRIPTION OF TAXABLE	
	CONTRACTOR DESCRIPTION OF TAXABLE	
	angest an man bit sutt ?!	
	and the Distance and 75	
		1 1 1 1 1 1 1 1 1 1 1 1 1 1 1 1 1 1 1
And and a second se		

INDUSTRY / SECTOR OUTLOOK



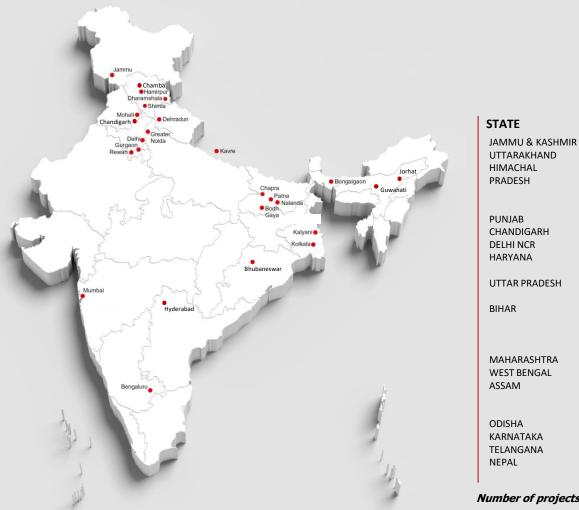
- The construction Industry in India is expected to reach \$1.4 Tn by 2025. Investments of US\$ 966 Mn. would be required by the infrastructure sector by 2040.
- The construction industry in India is the second largest employer after agriculture, and it is therefore critical to the country's economic stability. The industry is expected to record a CAGR of 15.9% to reach ₹ 54,914 Billion by 2024.
- Construction Industry is contributing 9% share in India's GDP and it currently employs 51 Mn people in India.
- The Construction industry market in India works across 250 sub- sectors with linkages across sectors.
- Indian Real Estate sector is expected to reach a market size of USD 1 Tn by 2030. Its contribution to the country's GDP is expected to be approximately 13% by 2025.
- Eightfold increase the total expenditure on urban development as over the past six years (2015-2021), this figure is about ₹ 11.83 lakh crore against ₹ 1.57 lakh crore from 2004 to 2014.
- Increasing demand for commercial space Construction of office spaces, hotels, retail, entertainment units. The net office space absorption across India's largest 6 cities stood at 31.9 Mn sq.ft. in 2020.
- By 2030, more than 40% of the population is expected to live in urban India (33% today), creating a demand for 25 Mn additional mid-end and affordable units.
- Under National Infrastructure Pipeline (NIP), India has an investment budget of \$1.4 Tn on infrastructure -24% on renewable energy, 18% on roads & highways 17% on urban infrastructure, and 12% on railways.

TOP 10 ONGOING PROJECTS (as on 30th June 2023)



Project	Order Value (₹ Millions)	Unexecuted Value (₹ Millions)
Re-development of Chhatrapati Shivaji Maharaj Terminus (CSMT) at Mumbai	24,500	24,500
AIIMS Jammu	12,540	3,425
Bihar Animal Science University, Patna, Bihar	8,902	8,368
The Arbour Project DLF, Gurugram	7,447	7,447
Tata Memorial Centre, Parel, Mumbai	7,233	7,233
Mandale Depot, Mumbai	5,984	1,221
Dharavi Wastewater Treatment facility, Mumbai	5,566	5,566
Medical College, Koriyawas, Haryana	5,358	855
LTMG Hospital Sion, Mumbai	5,339	4,768
New Medical College and Hospital, Bongaigaon, Assam	5,328	4,612

ONGOING PROJECTS



LOCATION

Jammu (1) Dehradun (1) Chamba (1) Hamirpur (1) Shimla (1) Dharamshala (1) Mohali (1) Chandigarh (1) Delhi (10) Gurgaon (3) Rewari (1) Greater Noida (1) Noida (1) Bodh Gaya (1) Chappra (1) Nalanda (1) Patna (4) Mumbai (6) Kolkata (4) Bongaigaon (1) Jorhat (1) Guwahati (1) Bhubaneswar (2) Bengaluru (2) Hyderabad (1) Kavre (1)

Number of projects in brackets




KEY CLIENTS





FINANCIAL HIGHLIGHTS



(₹ Mn.)

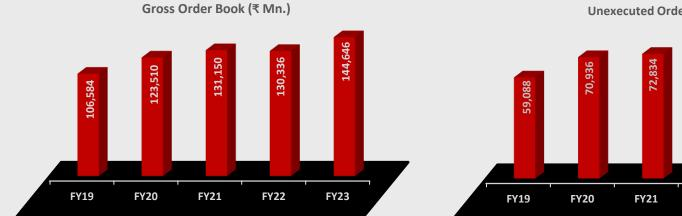
57,918

FY22

81,627

FY23

Details	FY19	FY20	FY21	FY22	FY23
Gross Order Book	106,584	123,510	131,150	130,336	144,646
Unexecuted Order Book	59,088	70,936	72,834	57,918	81,627



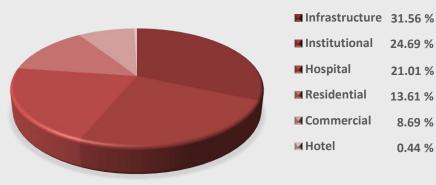
Unexecuted Order Book (₹ Mn.)

SEGMENT WISE ORDER BOOK CLASSIFICATION (as on June 2023)

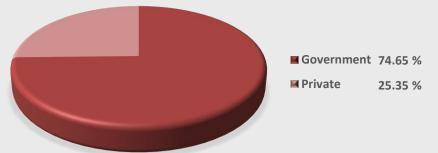
Segment Wise Unexecuted Order Book	(₹ Mn.)	Percent (%)
Infrastructure	37,176	31.56
Institutional	29,082	24.69
Hospital	24,743	21.01
Residential	16,037	13.61
Commercial	10,235	8.69
Hotel	524	0.44
Total	117,796	100

Sector Wise Unexecuted Order Book	(₹ Mn.)	Percent (%)
Government	87,931	74.65
Private	29,865	25.35
Total	117,796	100

SEGMENT WISE ORDER BOOK



OUR INCREASING FOOTPRINT IN GOVERNMENT SECTOR

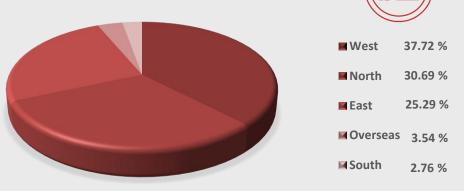




STATEWISE / REGIONWISE ORDER BOOK CLASSIFICATION (as on June 2023)

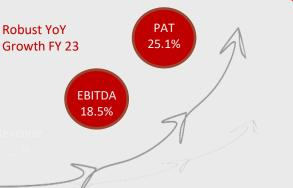
State Wise Unexecuted Order Book	(₹ Mn.)	Percent (%)
Maharashtra	44,436	37.72%
Bihar	15,741	13.36%
Haryana	9,716	8.25%
Delhi	8,903	7.56%
Assam	7,544	6.40%
Himachal Pradesh	7,340	6.23%
Chandigarh	4,556	3.87%
Overseas (Nepal)	4,167	3.54%
Odisha	4,022	3.42%
Jammu	3,425	2.91%
Karnataka	2,651	2.25%
West Bengal	2,488	2.11%
Uttar Pradesh	1,442	1.22%
Telangana	600	0.51%
Punjab	513	0.44%
Uttarakhand	252	0.21%
Total	117,796	100

OUR DIVERSIFIED REGIONAL PRESENCE



Region Wise Unexecuted Order Book	(₹ Mn.)	Percent (%)
West	44,436	37.72
North	36,147	30.69
East	29,795	25.29
South	3,251	2.76
Overseas (Nepal)	4,167	3.54
Total	117,796	100







FINANCIAL HIGHLIGHTS (Standalone)

CAGR (4 yrs) ~ 13%

INCOME FROM OPERATIONS (₹ Mn) CAGR (4 yrs) ~ 13%



FINANCIAL HIGHLIGHTS (Standalone) (Q1 FY 24)

Income from Operations (₹ Mn)





₹ Millions	Q1 FY 24	Q4 FY 23	Q1 FY 23
Income from Operations	7,636	8,631	6,092
EBITDA	827	1,103	606
EBITDA Margin	10.8%	12.8%	9.9%
Depreciation	118	102	86
Finance Cost	108	112	78
Net Profit after Tax	497	722	378
Net Profit Margin (%)	6.5%	8.4%	6.2%

PAT (₹ Mn) & MARGIN (%)







THANK YOU



RGISTERED / CORPORATE OFFICE - DELHI PLOT NO. A-177, OKHLA INDUSTRIAL AREA, PHASE - I, NEW DELHI -110020 Email: mail@acilnet.com

REGIONAL OFFICES – MUMBAI | KOLKATA | BENGALURU



AHLUWALIA CONTRACTS (INDIA) LTD.

ENGINEERING DESIGNING CONSTRUCTION