



Where ENZYME is Life

### Disclaimer






This information may contain certain forward-looking statements/details in the current scenario, which is extremely dynamic and increasingly fraught with risks and uncertainties. Actual results, performances, achievements or sequence of events may be materially different from the views expressed herein. Investors/shareholders/public are hence cautioned not to place undue reliance on these statements/details, and are advised to conduct their own investigation and analysis of the information contained or referred to in this section be fore taking any action with regard to their own specific objectives. Further, the discussion following here in reflects the perceptions on major issues as on date and the opinions expressed here are subject to change without notice. The Company under takes no obligation to publicly update or revise any of the opinions or forward-looking statements expressed in this section, consequent to new information, future events or otherwise.



### **Company Overview**







## What are enzymes?

Enzymes are natural protein molecules that act as catalysts within living cells, produced by all living organisms. Function as specialized catalysts and accelerate the pace of biochemical reactions.

Advanced uses enzymes to replace chemicals in, and improve efficiency of, a wide variety of industrial processes for its customers.

### **Company Overview**



Advanced Enzymes is a research driven company with global leadership in the manufacturing of enzymes. We are committed to providing eco-safe solutions to a wide variety of industries like human health care and nutrition, animal nutrition, baking, fruit & vegetable processing, brewing & malting, grain processing, protein modification, dairy processing, speciality applications, textile processing and others. Our aim is to replace traditionally used chemicals with eco-friendly enzymatic solutions.

### **Mission**



It is our mission to see that every human being is able to take advantage of the power of enzymes for well-being and leading a healthy life!

#### **Vision**



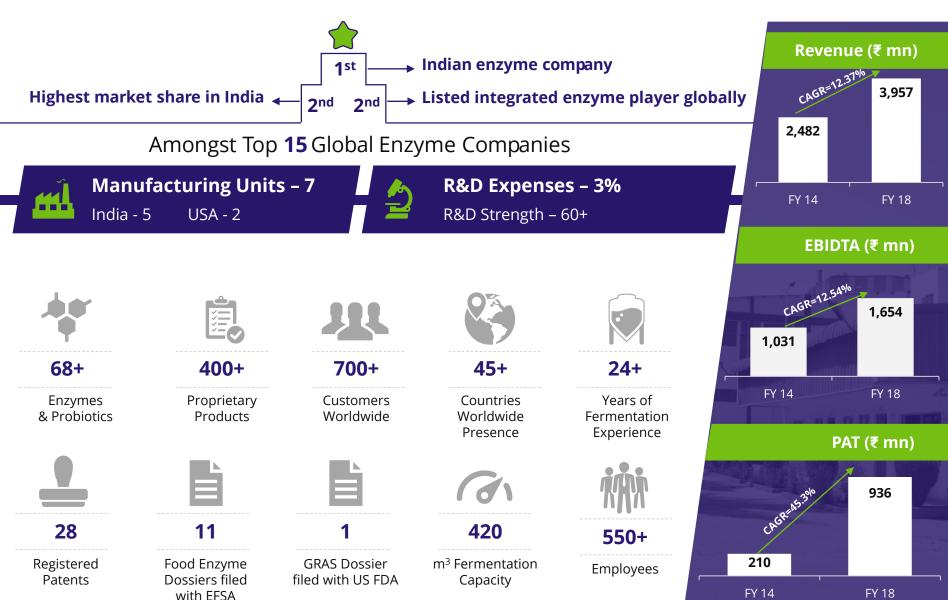
Our vision at Advanced Enzymes is to become the largest, enzyme-based, value provider to consumers and processors globally!



# Advanced Enzyme Technologies Limited - A Rising Global Star







Note: 2014: as per IGAAP | 2018: as per IndAs



Note: Facts & Figures as on 31st March 2018

### **Board of Directors**







Mr. Vasant Rathi

Chairman and Non-Executive Director

Mr. Vasant Laxminarayan Rathi is the Promoter Chairman and Non- Executive Director of our Company. He promoted & incorporated Cal-India in the year 1985 and has been associated with our Company since the year 1993. Mr. Rathi heads our international subsidiaries based in US.



Mrs. Savita Rathi

Whole-time Director

Mrs. Savita Chandrakant Rathi, is the Whole-time Director of our Company. She is responsible for the administration of the Company, management and supervision of Export-Import, Client relationship management and the Human Resource department of the Company.



Mr. Kedar Desai

Independent Director

Mr. Kedar Jagdish Desai, is the Independent Director on our Board. He holds a Bachelor's degree in Commerce and Law from the University of Mumbai. He is also a qualified solicitor from the Bombay Incorporated Law Society and has over 19 years of experience in the field of law.



Mr. Pramod Kasat

Independent Director

Mr. Pramod Kasat, is a Non-Executive and Independent Director of our Company since December 14, 2016. He is currently the Country Head of Investment banking , Indusind Bank, Mumbai.



Mr. Mukund M. Kabra

Whole-time Director

Mr. Mukund Madhusudan Kabra, is the Whole-time Director of our Company. He is responsible for overlooking the manufacturing operations of the Company at Sinnar and Indore and for optimising the fermentation for existing products, strain improvement, downstream research and analytical research.



Mr. Rajesh Sharma

Independent Director

Mr. Rajesh Sharma is a Non-Executive and Independent Director of our Company since August 11, 2018. He has more than 20 years experience in healthcare finance and leadership. Currently, he is the Executive Vice President & Chief Financial Officer of Citrus Valley Health Partners.



Mr. Ramesh Mehta

Independent Director

Mr. Ramesh Thakorlal Mehta is a Non-Executive and Independent Director of our Company since 1993. He has experience in the business of jewellery designing and manufacturing.



### **Board of Directors**







**Dr. Anil Gupta** 

Vice President / Research & Development



Mr. Beni Prasad Rauka

Chief Financial Officer



Mr. Dipak Roda

Vice President / Market & Business Development



Mr. Harshad Doshi

CFO & COO - Advanced Enzymes, USA



Mr. Mike Smith

Vice President, Sales & Marketing
- Advanced Enzymes, USA



### Ms. Martina Doering

Managing Director /Head Of Business Development - Evoxx Technologies, Germany



Mr. Piyush Rathi

Chief Business Officer



Ms. Rasika Rathi

General Counsel / Vice President And Secretary – Advanced Enzymes, USA



**Dr. Thorsten Eggert** 

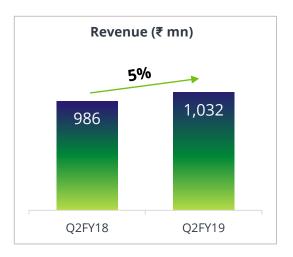
Managing Director /Head Of Sales
- Evoxx Technologies, Germany

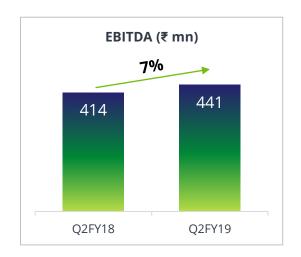


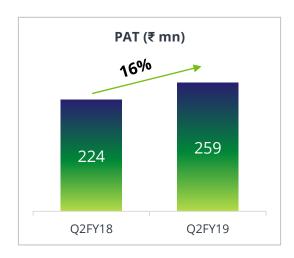
## **Results Summary - Q2FY19**





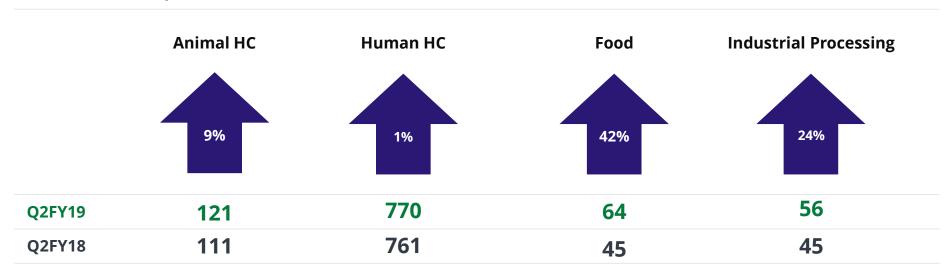






### **Revenue Breakup** ₹ in Million

\*YoY Growth



Note: 1. On Consolidated Basis

2. Segmental Revenue excluding excise duty

- 3. EBIDTA is including other income
- 4. Does not include sales made by evoxx
- *5. PAT is before minority*
- 6. Segment-wise revenue does not include other operating income

7. Ind AS adjustments are carried out on account of commission and discount.

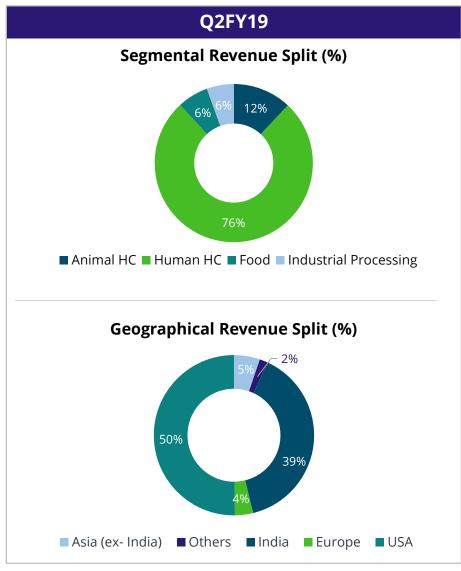


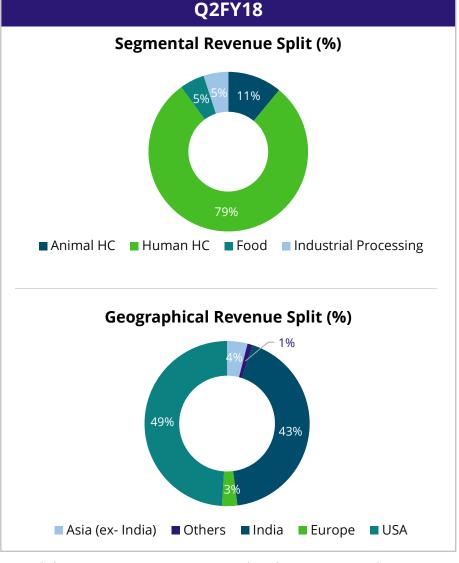


## **Revenue Split - Q2FY19**











2. Segmental Revenue excluding excise duty

3. EBIDTA is including other income

4. Does not include sales made by evoxx

*5. PAT is before minority* 

6. Segment-wise revenue does not include other operating income

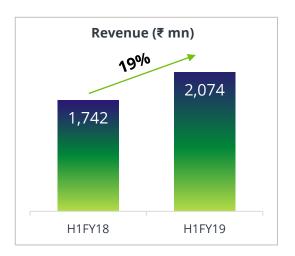
7. Ind AS adjustments are carried out on account of commission and discount.

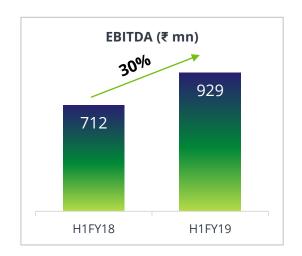


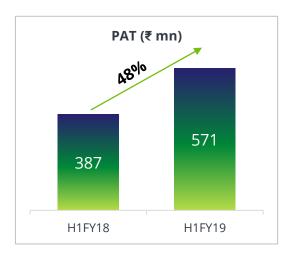
## **Results Summary - H1FY19**





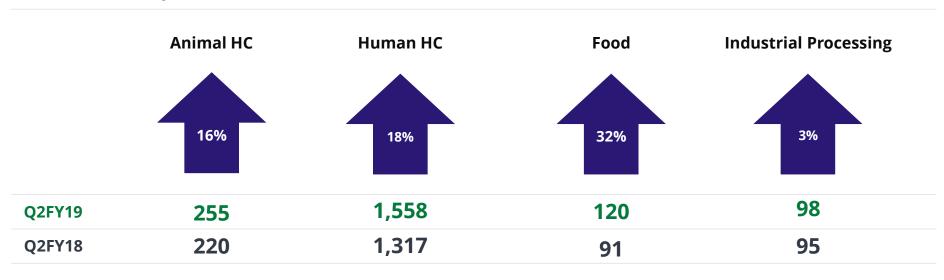






### **Revenue Breakup** ₹ in Million

\*YoY Growth



Note: 1. On Consolidated Basis

2. Segmental Revenue excluding excise duty

3. EBIDTA is including other income

4. Does not include sales made by evoxx

5. PAT is before minority

6. Segment-wise revenue does not include other operating income

7. Ind AS adjustments are carried out on account of commission and discount.



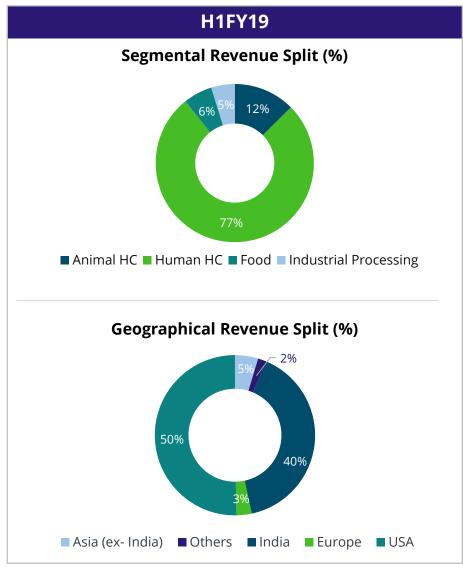




## **Revenue Split - H1FY19**





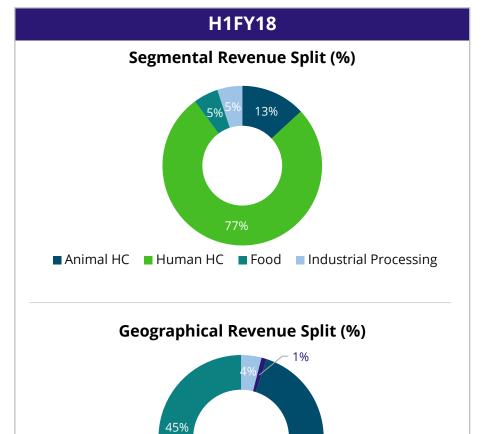




- 3. EBIDTA is including other income
- *5. PAT is before minority* 4. Does not include sales made by evoxx 6. Segment-wise revenue does not include other operating income

7. Ind AS adjustments are carried out on account of commission and discount.

47%



■ Asia (ex- India) ■ Others ■ India ■ Europe ■ USA





2. Segmental Revenue excluding excise duty

# **Profit & Loss (Consolidated) - Q2FY19**





₹ in Million except per share

t in Million except per shar							pr per snare
Particulars	Q2FY19 Unaudited	Q1FY19 Unaudited	Q2FY18 Unaudited	Y-o-Y (%)	H1FY19 Unaudited	H1FY18 Unaudited	Y-o-Y (%)
Income from Operations	1,032	1,043	986	5%	2,075	1,742	19%
Expenses	663	611	622	7%	1,274	1,120	14%
Profit from Operations before Other Income, Finance Costs and Exceptional Item	369	432	364	1%	801	622	29%
Other Income	20	4	5	300%	24	7	243%
Profit from ordinary activities before Finance Costs and Exceptional Item	389	436	369	5%	825	629	31%
Finance costs	23	14	14	64%	37	26	42%
Profit from ordinary activities before exceptional item and tax	366	422	355	3%	788	603	31%
Profit from ordinary activities before tax	366	422	355	3%	788	603	31%
Tax	107	110	131	(18%)	217	216	0%
Net Profit for the period	259	312	224	16%	571	387	48%
Earnings Per Share	2.22	2.66	1.96		4.87	3.37	



# **Balance Sheet (Consolidated) - H1FY19**





₹ in Million

K III I		
Particulars	H1FY19 Unaudited	H1FY18 Unaudited
Assets		
Property, plant and equipment	1,647	1,683
Capital work-in-progress	103	103
Intangible assets	677	787
Goodwill	2,850	2,419
Other non-current assets	173	176
Current assets	2,725	1,583
Assets held for sale	48	48
Total Assets	8,223	6,799
Equity And Liabilities		
Equity share capital	223	223
Other equity	6,214	4,785
Non-controlling interest	245	208
Non-current liabilities	428	533
Current liabilities	1,067	1,014
Liabilities classified as held for sale	46	36
Total – Equity and Liabilities	8,223	6,799

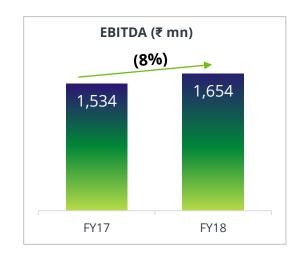


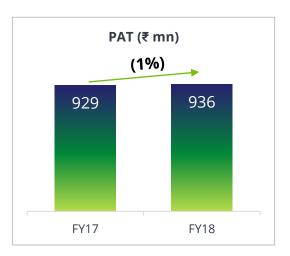
## **Results Summary - FY18**





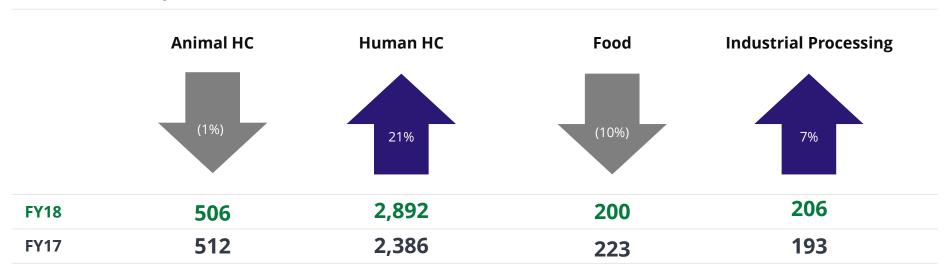






### **Revenue Breakup** ₹ in Million

\*YoY Growth



- Note: 1. On Consolidated Basis
- 3. EBIDTA is including other income
- 5. PAT is before minority
- 7. Ind AS adjustments are carried out on account of commission and discount.
- 2. Segmental Revenue excluding excise duty 4. Does not include sales made by Evoxx 6. Regrouping has been done wherever necessary 8. Segment-wise revenue does not include other operating income

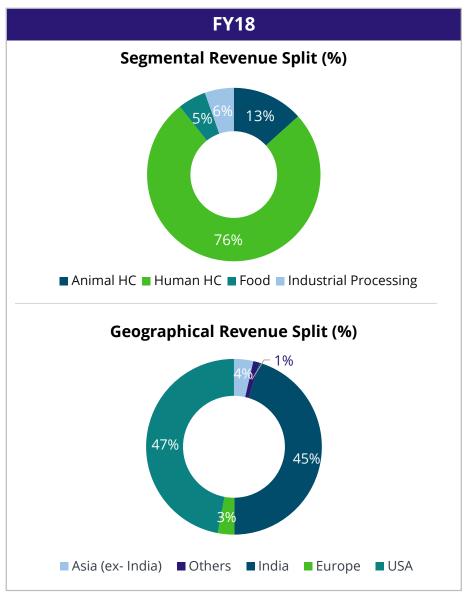


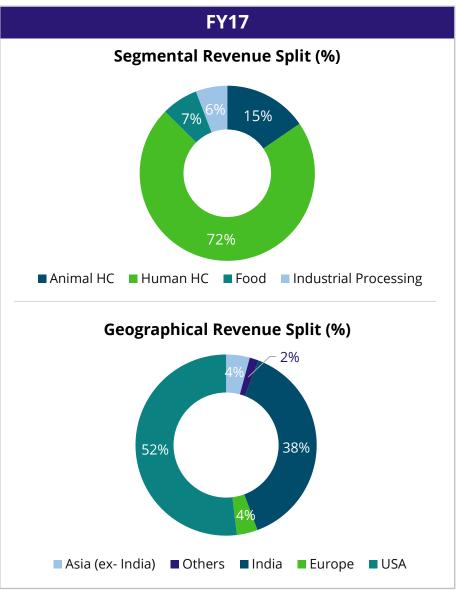


## **Revenue Split - FY18**









Note: 1. On Consolidated Basis

3. EBIDTA is including other income

*5. PAT is before minority* 

7. Ind AS adjustments are carried out on account of commission and discount.

2. Segmental Revenue excluding excise duty 4. Does not include sales made by Evoxx 6. Regrouping has been done wherever necessary 8. Segment-wise revenue does not include other operating income





# **Balance Sheet (Consolidated) – FY18**





₹ in Million

7 111 17		
Particulars	FY18 Audited	FY17 Audited
Assets		
Property, plant and equipment	1,667	1,664
Capital work-in-progress	105	80
Intangible assets	662	270
Goodwill	2,584	2,280
Other non-current assets	143	166
Current assets	2,107	1,382
Assets held for sale	48	48
Total Assets	7,316	5,890
Equity And Liabilities		
Equity share capital	223	223
Other equity	5,368	4,417
Non-controlling interest	226	211
Non-current liabilities	471	386
Current liabilities	987	617
Liabilities classified as held for sale	41	36
Total – Equity and Liabilities	7,316	5,890

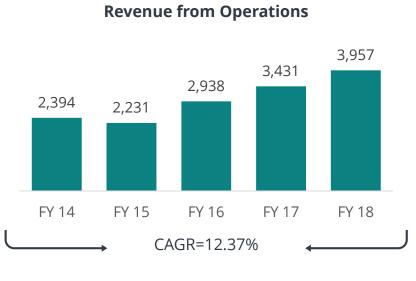


### **Financial Performance - FY18**

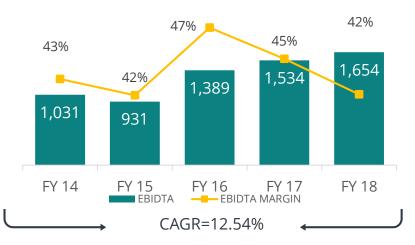


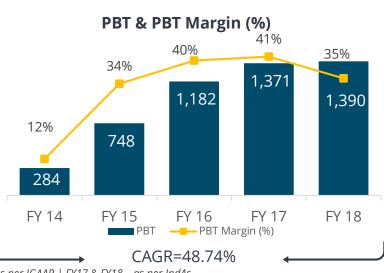


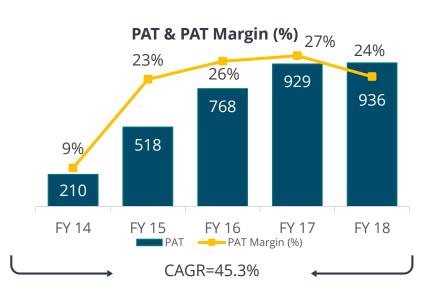
₹ in Million



### **EBIDTA & EBIDTA Margin (%)**







Note: As per IGAAP | FY17 & FY18 - as per IndAs

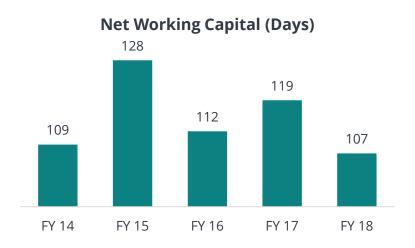
All numbers are on Consolidated basis

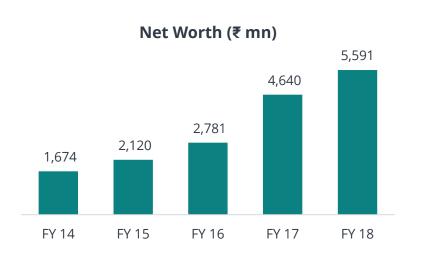
 $ROE = Profit\ after\ tax\ /\ Average\ shareholder\ equity;\ RoCE = (Net\ Profit\ before\ Tax\ ,\ Exceptional\ and\ extraordinary\ items\ +\ Finance\ cost)\ /\ Average\ (Net\ debt\ +\ Networth)$ 

## **Strong Financial Performance - FY18**

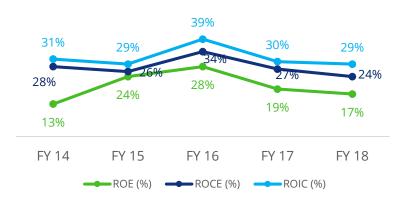








### **ROE** (%) | **ROCE** (%) | **ROIC** (%)



#### **Net Debt to Equity (x)**



Note: As per IGAAP | FY17 & FY18 - as per IndAs All numbers are on Consolidated basis Net working capital days =((Trade receivables + inventories - Trade payables)/ Revenue from operations)\*365 Net Debt = Long term debt + short term debt + current maturities of long term debt - Cash & Cash Equivalent



## **Shareholder Information**



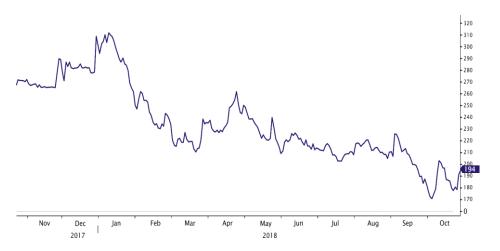


### **Stock Data** (As on 31st October 2018)

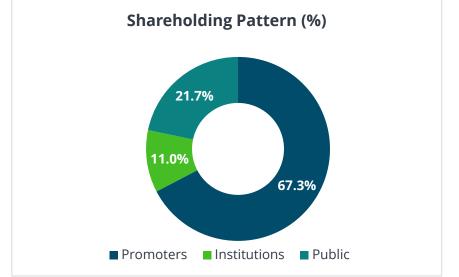
Market Capitalization (₹)	22,017 mn
Shares Outstanding	111.6 mn
Free Float	29 %
Symbol (NSE/ BSE)	ADVENZYMES / 540025
Average Daily Volume (3 months)	2,78,660

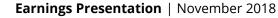
Top 5 Institutional Holders (As on 26 <sup>th</sup> November 2018)		
Institutions	OS (%)	
HDFC Asset Management Co. Ltd. (Invt Mgmt)	5.55	
First State Investment Management Ltd. (ICVC)	1.58	
Reliance Capital Trustee Co. Ltd	1.54	
Pacific Assets Trust Plc	0.54	
Truck Capital Master Fund Ltd.	0.39	

## **Stock Chart** (As on 31<sup>th</sup> October 2018)



Note: Data mentioned in above chart is as on 30th September 2018





Source: BSE, NSE, Thomson Reuters

#### IR Contact: Supreet Singh Jossan

Email: supreet@advancedenzymes.com



#### **Advanced Enzyme Technologies Limited**

5th Floor, 'A' wing, Sun Magnetica LIC Service Road, Louiswadi, Thane (W) 400 604, India Tel.: +91-22-4170 3200 | Fax: +91-22-25835159

Web: www.advancedenzymes.com



**Thank You**