

DECCAN GOLD MINES LIMITED

(CIN:L51900MH1984PLC034662) Corporate Office & Correspondence Address

No.1285, 5th Main, 7th Sector, HSR Layout, Bengaluru - 560102. Tel .: +91 80 45384000 Fax : +91 80 45384001 Email : info@deccangoldmines.com Website : www.deccangoldmines.com

March 13, 2023

Corporate Relationship Department Bombay Stock Exchange Limited Phiroze Jeejeebhoy Towers, Dalal Street Mumbai 400 001

(BSE Scrip Code : 512068)

Dear Sirs,

Sub: Investor Relations (IR) Call

In continuation of our update made on March 9, 2023 we attach an Investor Presentation that will be made at the IR Call scheduled on Saturday, March 18, 2023 at 11.00 a.m. (IST).

For kind information with a request to take the same on record and oblige.

Yours truly

S.Subramaniam Company Secretary Membership No. A12110



Investor Presentation 13th March 2023



This Presentation has been prepared by Deccan Gold Mines Limited ("DGML") for information purposes only.

The Presentation does not purport to be all inclusive or to necessarily contain all the information that a prospective investor may desire in investigating the Company or its promoters or subsidiaries or affiliates, and may be subject to updation, revision or amendment. It contains selected information to assist the recipient in making the initial decision to proceed with further investigation and is not intended to form the basis of any investment decision by a prospective investor. Interested parties should carry out their own investigations and analysis of the Company and its promoters/subsidiaries/associates/promoter companies and of the data referred to in the Presentation and should consult their own advisors before proceeding with any offer.

No representation or warranty, express or implied, is given by the Company, its promoters or any of its respective directors, partners, officers, affiliates, employees, advisors or agents (and any warranty expressed or implied by statute is hereby excluded) as to the accuracy or completeness of the contents of this Presentation or any other document or information supplied, or which may be supplied at any time or any opinions or projections expressed herein or therein, nor is any such party under any obligation to update the Presentation or correct any inaccuracies or omissions in it which may exist or become apparent.

The projected financial information, if any, contained in the Presentation is based on the judgmental estimates and assumptions made by the management of the Company, about circumstances and events that have not taken place. Accordingly, there can be no assurance that the projected results will be attained. In particular, but without prejudice to the generality of the foregoing, no representation or warranty is given in relation to the reasonableness or achievability of the projections contained in the Presentation or in relation to the basis and assumptions underlying such projections and you must satisfy yourself in relation to the reasonableness, achievability and accuracy thereof.

No responsibility or liability is accepted for any loss or damage howsoever arising that you may suffer as a result of this Presentation and any and all responsibility and liability is expressly disclaimed by the Company, its promoters and or any of them or any of their respective directors, partners, officers, affiliates, employees, advisors or agents.

In no circumstances will the company or any of its subsidiaries or affiliates or promoters be responsible for any costs or expenses incurred in connection with any appraisal or investigation of the company or for any other costs or expenses incurred by present and prospective investors.

In providing this Presentation, the Company and its management undertake no obligation to invite the recipient to proceed with a further investigation of the Company and its promoters or subsidiary companies or to provide the recipient with any additional information, nor otherwise to negotiate with or treat with the recipient in respect of those companies.

All inquiries, communications, questions or requests for information should be directed to the Company's Managing Director (hanumaprasad@deccangoldmines.com).



- 2023 Plan => 2024 Goal => 2026 Mission => 2030 Vision
- DGML: Portfolio of Projects
- Gold Production Potential from each Project
- Estimated Gold Production, Revenue, and EBITDA ~ 2024-2030
- Status of the Projects
- Key Takeaways
- Appendix

Contents



Background

- Deccan Gold Mines Limited (DGML) is the only listed Gold Exploration and Mining company in India, listed on BSE since 2003.
- From 2003 until 2021, DGML's focus was mainly on the Ganajur project and other licenses around Hutti Gold Mine.
- Since the change in management in Oct 2021, DGML has taken significant efforts to expand its portfolio in India and Overseas

Executive Summary

- DGML has entered into agreements to take a stake in advanced-stage projects with production starting within 12 to 18 months
- These acquisitions help DGML to become Junior to Mid-tier gold producer with 1ton per annum production by 2026
- DGML expects two of the potential portfolio projects to start gold production with 100% capacity utilization between April 2024 and June 2024
- > DGML plans to raise INR 72 Cr. (USD 9 M) to invest in these projects.
- DGML expects to cover the operating expenses through the consulting revenue from the 2nd quarter of 2023



- Only listed Gold company on Indian Stock Exchange
- Actively traded stock
- Large shareholder base
- Current Market Cap -USD 47M
- Market cap expected to substantially improve in the short term





Cash infusion for the acquisition of stake:

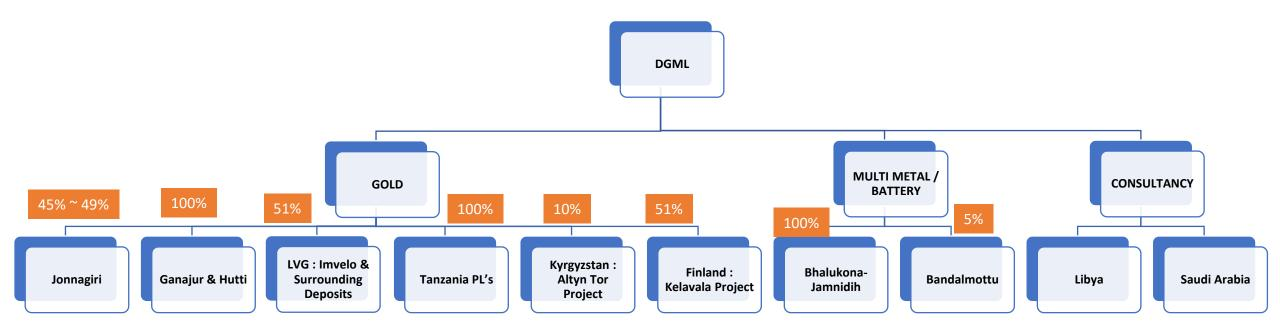
- Acquisition of further Stake in Geomysore (Jonnagiri Gold Project): Rs. 25 cr.
- Acquisition of 10% Stake in Altyn Tor Project, Kyrgyzstan : Rs. 10 cr.
- Acquisition of 18% Stake in Imwelo and surrounding Deposits of LVG Tanzania : Rs. 18 cr.
- Prospecting Work in Bhalukona-Jamnidih Ni, Cr & Associated PGE Composite License : Rs. 5 cr.
- Acquisition of 19.20% stake in Kelavala, Finland Rs. 8 cr.
- ✤ Working capital requirements for next 12 months Rs. 6.00 cr.



DGML ready to kick off and is excited for journey ahead. *Presenting the roadmap for Vision 2030...*

2003 ~ 2022	 India's only Gold Exploration Company listed on the BSE All set to become India's only Gold <i>Mining</i> Company listed on the BSE Explored ~ 10,000 Sq.km in the past 20 years and made significant discoveries of mineable gold deposits Completed JORC-compliant Feasibility Study for the Ganajur Project Developed an Exploration Consulting Division to handle projects in Kyrgyzstan, Libya etc. Acquiring significant stakes in advanced-stage gold projects having approved mining leases and closed to production ~49% Stake in GMSI India: Jonnagiri Deposit 51% stake in LVG Tanzania: Imvelo and surrounding Deposits 51% stake in MEN Finland: Kelavala Deposit 10% stake in Altyn Tor Kyrgyzstan: Altyn Tor Deposit 					
2023 Plan	 To complete the stock swap and acquire 45% of the Jonnagiri Project To raise funds for acquiring a further 4% of Jonnagiri To complete the acquisition of a 51% stake in Tanzania and Finland projects To complete the acquisition of a 10% stake in the Kyrgyzstan project 	Gold Resource Hutti (India) PLs [100% Stake]	Mining Lease	Production		
2024 Goal	 To start full-fledged production at Jonnagiri Project To build the plant at the Tanzania project (LVG) To make progress on the Finland project To pursue the Ganajur mining license 	Ganajur (India) ML [100% Stake]	Jonnagiri (Indi [~49% Stake]	Altyn (Kyrgyzstan)		
2026 Mission	 To have 4 fully or partially owned mines To produce 1+ ton of Gold per year Feasibility Study on Bhalukona-Jamnidih Project 	DGML (Tanzania) PLs 100% Stake		vala (Finland) 6 Stake]		
2030 Vision	 To have 8+ wholly-owned or partially-owned mines running at full capacity To produce 5+ tons of Gold per year 			Progress		

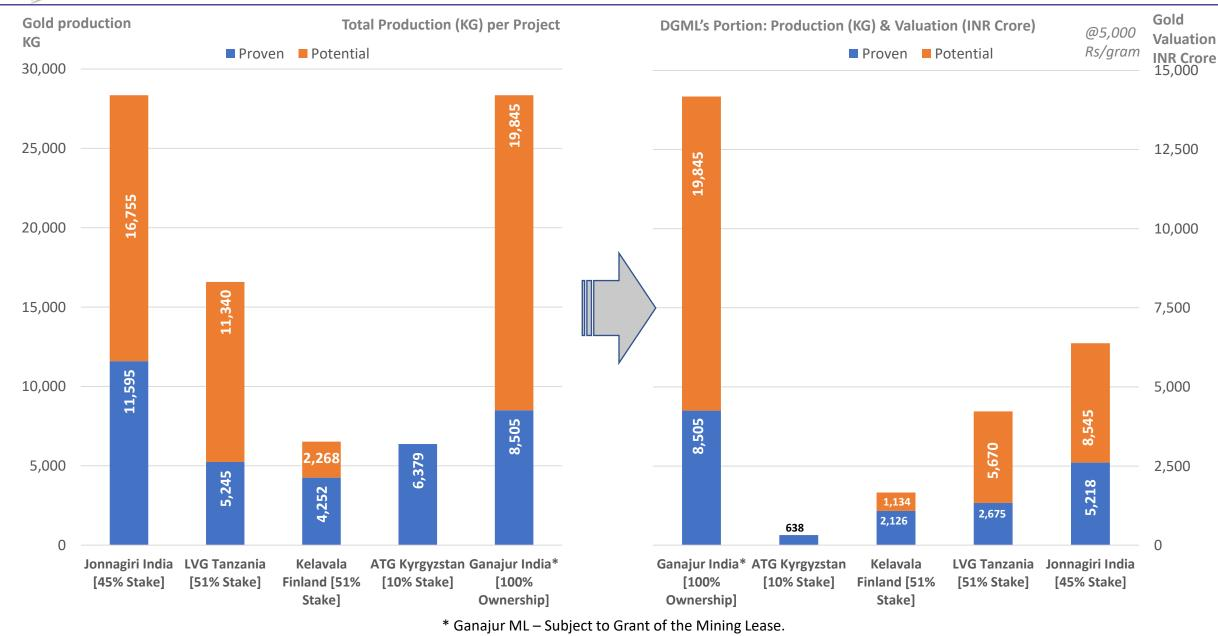






V

GOLD PRODUCTION FROM DGML PORTFOLIO OF PROJECTS



V

DGML'S PORTION OF GOLD PRODUCTION, REVENUE, EBITDA

<i>y</i>				4.435	
1 Year	The countdown starts now for Jonnagiri Production and Kyrgyzstan Production				duction ~ 2,200 KG enue: 1,100 Crore
2026	 Production expected to cross 1,000 KG Revenue expected to cross 500 crore 				IDA: 715 Crore
2028- 2031	 Feasibility of MLs for DGML's 100% owned Hutti PLs Feasibility of MLs for DGML's 100% owned Tanzania PLs Potential of additional resources at Jonnagiri and Ganajur Increase in production capacity at Jonnagiri and Tanzania 				Production
2027- 2028	 Production to start in Ganajur @1,050 KG/Year Jonnagiri production increase from 750 KG to 1 Ton 	712	145 Production	Production 875 KG Revenue:	1,000 KG Revenue: 500 Crore EBITDA:
2026- 2027	 Full year of Production in Finland Additional resources from Jonnagiri, Tanzania (LVG) & Hutti PLs 		730 KG Revenue: 365 Crore EBITDA:	440 Crore EBITDA: 285 Crore	325 Crore
2025- 2026	 Production to start in Finland @570 KG/Year Ganajur ML assuming a positive outcome in the legal proceedings 	Consulting ^{FY2024} Revenue:	240 Crore	•	
2024- 2025	 Full year of Production in Jonnagiri @750 KG/Year Full year of Production in LVG Tanzania @570 KG/Year Full year of Production in Kyrgyzstan @360 KG/Year 	FY2024 Revenue: 3 Crore Production: 20 KG Revenue:	FY2026	FY2027	
2023- 2024	 Production to start in Kyrgyzstan @150 KG/Year Jonnagiri and LVG Tanzania ready for full year of production 	Assumptions:			
2023	 Acquire a 49 ~ 51% stake in the portfolio assets Start generating 3+ crore/year revenue base from consulting 	1. For revenue calculatio 2. For EBITDA calculatior of production cost at 1,8	s, the EBITDA marg	in is taken as 65% f	gram for all the projects based on the expectation



Target

Earliest feasible start of the Production Initial Capacity of Gold Production Potential for Capacity Increase Four Pronged Approach for making Progress Geological Potential Status of Mining Lease, Statutory Approvals Progress towards Production Progress of DGML's Stake Acquisition

Jonnagiri (India) Project GMSI India 55 ~ 51% Thriveni Earth Movers Pvt. Ltd 45 ~49% DGML

Geological Potential & Progress

- > ML area consists of 4 blocks
- > 2 out of 4 blocks have been explored
- > Proven JORC-compliant resource of 409,000 Ounce [409,000 Ounces is around 12 tons of Gold]
- > Mine design and Feasibility Study completed by Turnberry South Africa and Golder Associates, Australia
- > Feasible to extract 230,000 Oz (6.5 tons) in first 10 years
- > 180m deep Open Pit in East block
- > Open Pit mine production of 500 Kilo Tons per year with a strip ratio of 5:1

Mining Lease

- □ > Granted ML until 2037 over 6 SQ. Km.
- □ > ML granted to Geomysore Services India Pvt. Ltd. (GMSI)
- \Box > All approvals in place
- □ > Andhra Pradesh Government fully supportive

Apr 2024: Earliest Production 750 KG/Year: Initial Capacity 1,000 KG/Year: From 2027

Production Progress

- > Pilot-scale production is already underway
- > 350 acres of land being acquired
- > Infrastructure development is underway
- > Commissioning expected to start soon
- > Already invested 15M USD. Further Capex of USD 25M budgeted.
- > Post-tax NPV of USD 48M, IRR of 32%

DGML's Stake: ~49 %

- > DGML has acquired 42% in GMSI
- > DGML has the option to acquire up to 49%
- > 4% to be acquired through cash
- > DGML plans to raise 2M to invest in GMSI for 4% acquisition
- > Balance will be acquired through share swap before April 2024



LAKE VICTORIA GOLD, TANZANIA

Lake Victoria Gold (Tanzania) LVG Tanzania 51% DGML 49% LVG Australia

Geological Potential & Progress

> Imwelo and surrounding deposits are located in Lake Victoria Region known for it's Geological Potential

- > Imwelo: JORC resources of 185,000 Oz (5,240 KG)
- 85,000 Oz (2,400 KG): Open Pit
- 100,000 Oz (2,830 KG): Underground
- > 50,0000 Oz (1400 KG) Addition Resources

Mining Lease

- Scranted ML for Imwelo Project
- All permits in place to commence Open Pit mining
- All permits in place for construction of the Plant

Apr 2024: Earliest Production 570 KG/Year: Initial Capacity

Production Progress

- > 12M USD Capital required to make progress
 - 3M USD by Apr 2023
 - 9M USD by Dec 2023

DGML's Stake: 51 %

- > DGML has the option to acquire up to 51% of the project
 - Cash Infusion
 - Stock Swap

V DECCAN GOLD MINES LIMITED

ALTYN TOR GOLD PROJECT, KYRGYZSTAN

Altyn Tor (Kyrgyzstan) Project Kergyz Altyn – State Owned 35% State 65% Avelum Partners (AP) => 55% AP, 10% DGML

Geological Potential & Progress

 > Altyn Tor Gold project is located in Eastern Kyrgyzstan in Tien Shan Mountain Range known for Geological Potential
 > Both the blocks are in the vicinity of Syriala Gold Fields

- > Doth the blocks are in the vicinity of Synaia Gold 1
- > Resources of 225,000 Oz (6,380 KG)

Mining Lease

- □ > Granted ML over 2 SQ Km
- ML is granted to State Owned Agency
- Avelum Partners (AP), DGML are stakeholders

Jan 2024: Earliest Production 150 KG/Year: Initial Capacity

DGML's Stake: 10 %

- > DGML has the option to acquire up to 26% of the project
- > 1.2M USD to acquire 10% stake

Production Progress

- > Open-pit mine already in operation
- Crushing Milling Gravity Circuit already operational
- > Expanding mining and processing capacity
 - 300,000 tons of ore per year
 - Possible addition of Leaching Circuit

W DECCAN GOLD MINES LIMITED



KELAVALA GOLD PROJECT, FINLAND

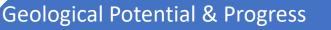
Kelavala (Finland) Kelavala Gold Oy 51% DGML 49% MEN Finland	 Geological Potential & Progress > Both the blocks, Kuika and Syriala are locate Karelian Carton which is known for its Geolo > Both the blocks are in the vicinity of Syriala (> Resources of 230,000 Oz (6,520 KG) - 80,000 Oz (2,260 KG): Open Pit - 150,000 Oz (4,250 KG): Potential drilling tag 	d in gical Potential Gold Fields	 Mining Lease Granted ML - Kuika Project - Syriala Project
			iest Production Initial Capacity
	Production Progress		DGML's Stake: 51 %
	 > Bulk sampling and toll treatment have alread 0.5 KG of Gold ore > 3M USD Capital required to make progress - Additional drilling - Feasibility study 	dy yielded	 > DGML has the option to acquire up to 51% of the project - Cash Infusion - Stock Swap

DECCAN GOLD MINES LIMITED



GANAJUR GOLD PROJECT, INDIA

Ganajur (India) Deccan Exploration Services DESPL 100% DGML



 > Ganajur block is located in the Dharwad -Shimoga region of Karnataka which is known for its Geological Potential
 > Resources of 320,000 Oz (9,100 KG)

Mining Lease

- □ > 72 acre
- □ > Under Litigation
- □ In a similar case of Indocil, Karnataka High Court gave the
- order to grant the ML. HC order is under challenge in SC.
- □ > Next hearing dates
- Indocil hearing in Supreme Court: 24 Feb 2023
- DGML hearing in Karnataka High Court:
- Post Indocil hearing in SC

Apr 2027: Earliest Production

1,050 KG/Year: Initial Capacity

Production Progress

- > 10M USD already spent on
 - drilling
 - Feasibility study
- > Total CAPEX required: USD 40M
- > Post Tax NPV: USD 90M and IRR 45%
- > Planned capacity of 1,000 tons of ore per day
- Average grade of 3.4 grams/ton

DGML's Stake: 100 %

- > ML application is through DESPL
 - a fully owned subsidiary of DGML

DECCAN GOLD MINES LIMITED



9 PROSPECTING LICENSES, HUTTI BELT, (DESPL), INDIA

9 Prospecting Licenses (Hutti) DESPL India 100% DGML

 Geological Potential & Progress > Total of 9 PLs > PL blocks are in the same geological belt as Hutti Gold mines - Hutti Gold Mines (HGML) is the only operating gold mine in India. 	 Mining Lease > Still at PL stage, one stage before ML - Prospecting License stage > 9 PLs > ML shall be applied after sufficient prospecting operations - Prospecting operations can only be started after the grant of PLs 				
500 Kg/Y: I	nitial Capacity				
Production Progress	DGML's Stake: 100 %				
> Prospecting work to be started upon approval of the PLs	> DESPL is a fully-owned subsidiary of DGML				

5 Prospecting Licenses (Tanzania) DGML Tanzania 100% DGML	 Geological Potential & Progress > Total of 5 PLs > 1 PL is located in Lake Victoria Goldfields - Same region as LVG Tanzania ML blocks > 4 PLs are located in Nzega Greenstone belt - a world-class gold province 	 > Still at PL stage, one stage before ML - Prospecting License stage > 5 PLs 		
		500 Kg/Y: Initial Capacity		
	 Production Progress Exploration work has already been commence Surface geochemical sampling completed Aeromagnetic data shows anamolies Ground geophysical surveys planned Plan to follow-up with RAB drilling 	d	DGML's Stake: 100 % > DGML Tanzania is a fully-owned subsidiary of DGML	

V **DECCAN GOLD MINES LIMITED**



Summary

- > DGML has successfully enlarged its foot print in India and overseas
- > Set to become a junior to mid-tier gold producing company
- > DGML is all set to achieve the production of 1 ton of Gold in 3 years
- > DGML is excited about the opportunities which can be secured in 2023

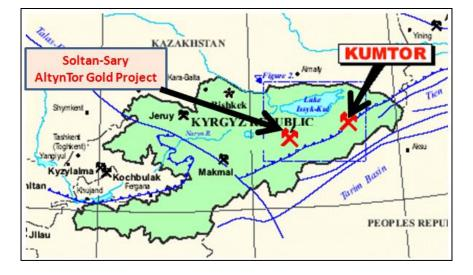
Key Takeaways

- > DGML expects to start getting revenues out of gold production from 2025
- DGML expects to cover the operating expenses through the consulting revenue which is expected to start realization in 2023
- > DGML recognizes the long-term shareholder base as one of the key strengths
- DGML management committed to reward the shareholders through a well defined dividend policy from the gold production revenues



Investor Presentation Appendix

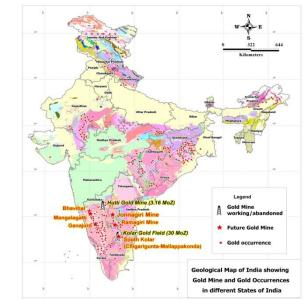
ALTYN TOR GOLD PROJECT, KYRGYZSTAN

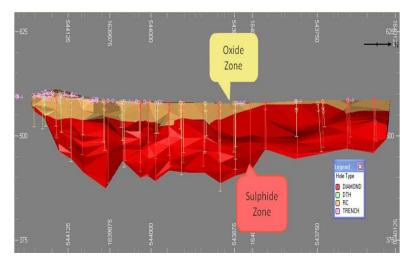


Resource as on Sep 2022

	Resource as on Sep 20					
SI. No.	Reserves Title Reserv Catego		Ore, (t)	Avg. grade (g/t)	Metal (kg)	
	I. Reserves with the open pit cor	ntour desig	'n			
1	In-place	C1+C2	341,782	2.50	854.46	
2	Off-balance	C2	961,162	0.68	653.59	
	Sub-total (1+2)		1,302,944	1.16	1508.05	
	II. Reserves and resources beyond the op-	en pit cont	our design			
1	Reserves	C2	350,569	3.07	1076.25	
1	Including above the pit bottom (inferred resources)		124,486	3.63	451.88	
2	Resources	P1	1,267,768	2.39	3029.97	
	Sub-total		1,742,823	2.62	4558.10	
	III. Reserves in stockpiles					
1	Off-balance		868,600	1.00	868.60	
	IV. Reserves in tailings					
1	Tailings		550,634	1.29	710.32	
	Grand total		4,340,515		7,193	

GANAJUR GOLD PROJECT, INDIA

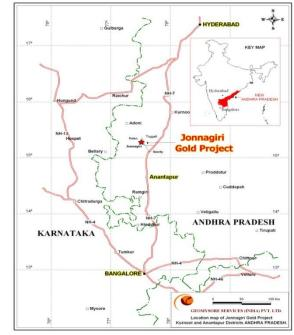


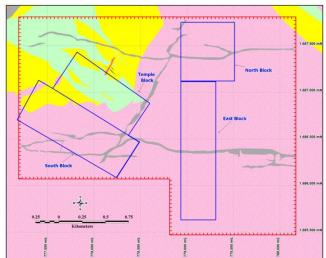




- Geomysore Services India Pvt Ltd (GMSI) has a granted Mining Lease (ML) over 6 Sq.Km
- ML area consists 4 blocks out of which 2 blocks have been explored
- Mine Design and NI 43-101 Feasibility Completed on one of the blocks
- Total JORC compliant resource proved so far 409,000 Oz (~12t) of JORC resource in two of the blocks
- Potential to increase to 1Moz
- 230,000 Oz can be extracted in the first 10 years
 @25,000 oz/pa
- 350 acres of land being acquired
- Infrastructure development and commissioning in 12

 15months
- Pilot scale production is underway
- Full scale Gold Production commences in the 1st quarter of 2024

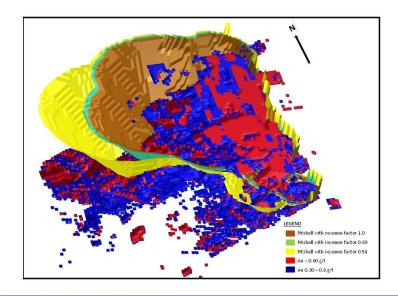




W DECCAN GOLD MINES LIMITED

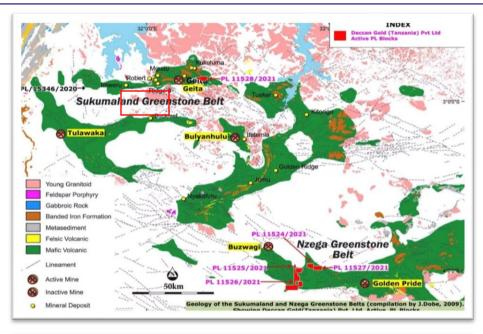
- Mine Design and NI 43-101 Feasibility study completed by Turnberry project, SA and Golder Associates, Australia
- 180m deep Open pit in the East Block
- Open pit mine production 500kt / pa with strip ratio of 5 to 1
- Post Tax NPV USD 48M & IRR 32%
- Already invested USD 15M
- Further Capex USD 25M budgeted
- Employment of 300 at mine and 1000+ support jobs created around mine
- DGML is acquiring 45% of GMSI
- Plans to invest <u>USD 2M</u> to increase the stake to 49%

	Deposit	Class	Cut-off (g/t Au)	Tonnes (Kt)	Au (g/t)	Ounces
		Indicated	0.5	4 700	1.52	231 000
	East Lode	Inferred	0.5	1 200	1.60	60 000
		Sub-total*	0.5	5 900	1.53	292 000
7	West Block – Open Pit	Indicated	0.5	500	1.05	18 000
		Inferred	0.5	300	1.13	9 000
		Sub-total*	0.5	800	1.08	27 000
		Indicated*	0.5	5 300	1.47	249 000
	Jonnagiri Total – Open Pit	Inferred*	0.5	1 400	1.52	70 000
		Total*	0.5	6 700	1.48	319 000
	West Block – Underground	Inferred	2.0	800	3.52	90 000
	Jonnagiri Total – Combined	Total*	-	7 500	1.70	409 000





LAKE VICTORIA GOLD, TANZANIA









TANZANIA LICENSES

- DGML holds licenses in Tanzania through its fully owned subsidiary
- 1 PL block located in Lake Victoria Gold Fields
- 4 PL's are in Nzega Greenstone belt a world class gold province
- DGML commenced exploration work in the priority blocks
- Surface geochemical sampling is completed
- Aeromagnetic data shows anomalies
- Planning to carry out ground geophysical surveys
- Follow up with RAB drilling
- Targetting to discover concealed deposits

