

Dated - 04.11.2023

BSE LIMITED

Corporate Relations Department Phiroze Jeejeebhoy Towers Dalal Street, Fort Mumbai-400001 Scrip code: 543264

NATIONAL STOCK EXCHANGE OF INDIA LIMITED

Listing Department Exchange Plaza, 5th Floor, Plot no. C/1 G Block, Bandra Kurla Complex, Bandra (E) Mumbai-400051

Scrip Code: NURECA

Subject: Investor Presentation

Dear Sir/ Madam,


In furtherance to the un-audited standalone and consolidated financial results of the Company already forwarded to the stock exchanges this day in compliance of Regulations 30 and 33 of the SEBI (Listing Obligations and Disclosure Requirements) Regulations, 2015, also please find enclosed herewith Investor Presentation based on the financial performance of the Company for the second quarter and half year ended September 30, 2023.

The above is for your information and records.

Thanking you,

Yours faithfully, For **Nureca Limited**

(Chetna Anand) Company Secretary & Compliance Officer





Disclaimer

The Presentation is to provide the general background information about the Company's activities as at the date of the Presentation. The information contained herein is for general information purposes only and based on estimates and should not be considered as a recommendation that any investor should subscribe / purchase the company shares. The Company makes no representation or warranty, express or implied, as to, and does not accept any responsibility or liability with respect to, the fairness, accuracy, completeness or correctness of any information contained herein.

This presentation may include certain "forward looking statements". These statements are based on current expectations, forecasts and assumptions that are subject to risks and uncertainties which could cause actual outcomes and results to differ materially from these statements. Important factors that could cause actual results to differ materially from our expectations include, amongst others, general economic and business conditions in India and abroad, ability to successfully implement our strategy, our research & development efforts, our growth & expansion plans and technological changes, changes in the Indian and international interest rates, change in laws and regulations that apply to the healthcare industry, increasing competition, changes in political conditions in India. Neither the company, nor its Directors and any of the affiliates or employee have any obligation to update or otherwise revise any forward-looking statements. The readers may use their own judgment and are advised to make their own calculations before deciding on any matter based on the information given herein.

No part of this presentation may be reproduced, quoted or circulated without prior written approval from Nureca Ltd.



Our VISION

To become one of the World's

most Respected

Home Healthcare and wellness companies

by empowering customers through

innovative, accessible and data driven

healthcare solutions.





Financial Performance Highlights

for Q2 FY24

Nureca is a debt-free, asset light company and has a healthy liquidity position.

Results

₹ 436 Million

GMV

₹ 46 Million

EBITDA

₹ 314 Million

Operating Revenue

₹29 Million

Profit after Tax





Are specialists in home healthcare and wellness products

3 Established Brands

Dr Trust PHISIO trum@m°



Chronic Diseases

Nebulizer; BP Monitors; Finger Pulse Oximeter; Glucose meter; Thermometers, connected devices



Lifestyle & Fitness

Humidifiers & Steamers; Personal Scales; Massagers; Yoga & Exercise; Fitness Tracking; Dental & Personal Care



Orthocare

Orthopedic cushions; orthopedic memory foam pillow; Massagers; Pain Management; massagers, Rehabilitation



Mother & Baby

Baby Feeding; Carry Cots; Baby Organic Skincare; Bottle Warmers & Steamers



Nutrition

Niche Supplements















Q2 FY24 Financial Performance Highlights

314 mn | (15)%

Revenue | YoY Growth

4011

46 mn | 252%

EBITDA | YoY Growth

29 mn | 200%

PAT | YoY Growth

300 mn | (8)%

Online Sales Revenue | YoY Growth

96%

Revenue contribution from Online Sales



H1 FY24 Financial **Performance Highlights**

526 mn | (16)% 44 mn | 157%

Revenue | YoY Growth

EBITDA | YoY Growth

22mn | 131%

PAT | YoY Growth

3%

Return on Capital Employed

2%

Return on Equity

Strategic Pillars









1D2C growth

Expand our already strong presence online by innovating new products

Omnipresence

Establish pan India sales network with expansive reach and deep engagement

Manufacturing

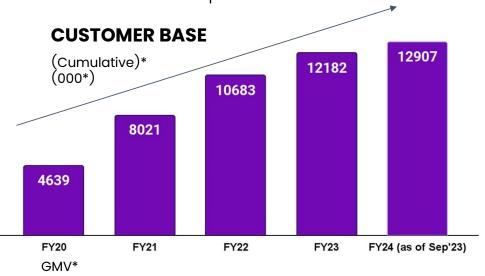
Building a strong manufacturing innovation, safety and efficiency **Connected Health**

Transform lives of our users base in India with focus on quality, through our Connected healthcare solution Dr Trust 360



Our growing digital customer base

Our customer base has grown exceptionally over the last 5 years which is a result of remarkable quality of our products that led to word-of-mouth marketing by our loyal customer base. Currently, our products have more than 1 lakh 31 thousand positive reviews online









Awards

Strategic Pillars





Expand our already strong presence online by innovating new products



2 Omnipresence

Establish pan India sales network with expansive reach and deep engagement



Manufacturing

Building a strong manufacturing innovation, safety and efficiency



Connected Health

Transform lives of our users base in India with focus on quality, through our Connected healthcare solution Dr Trust 360



Omnipresence

We are expanding our strong portfolio of products by building a strong trade distribution network pan India and have onboarded 168 distributors till date.





Live States



27

Sales Team Strength



7991+

Retail Touchpoints



68

Cities

Over the years, our brand, Dr Trust, has garnered substantial recognition and commendation across e-commerce platforms. By capitalizing on this positive momentum, we anticipate a notable upswing in our retail trade network.

Strategic Pillars





Expand our already strong presence online by innovating new products



Omnipresence

Establish pan India sales and deep engagement



3 Manufacturing

Building a strong manufacturing network with expansive reach **base in India with focus on quality**, innovation, safety and efficiency



Connected Health

Transform lives of our users through our Connected healthcare solution Dr Trust 360



Manufacturing

Our wholly owned subsidiary Nureca Technologies, started manufacturing activity in April 2022 and has obtained ISO 13485:2016 and ISO 9001:2015 certifications from notified body Intertek, for Nebulizers and Blood pressure monitors. We have also received license for manufacturing Nebulizer, Digital Thermometer and Blood Pressure Monitor from Central Drugs **Standard Control Organisation**

These certifications represents another key milestone for the Company's globally certified made in India medical devices manufacturing facility. These certifications solidifies the Company's commitment to quality and compliance in the world of health.

intertek CERTIFICATE OF REGISTRATION

NURECA TECHNOLOGIES

PVT. LTD.

Main Site: Plot No. 99, 100, Sector 82, JLPL, Mohali SAS Nagar, Mohali - 160055, Punjab, India

ISO 9001:2015

The management system is applicable to:

Design, Development, Manufacture and Dispatch of Nebulizer and Blood Pressure Monitor.

Date of Certific 29 August 2022

CERTIFICATE OF REGISTRATION

NURECA TECHNOLOGIES PVT. LTD.

Main Site: Plot No. 99, 100, Sector 82, JLPL, Mohali SAS Nagar, Mohali - 160055, Puniab, India

has been registered by Intertek as conforming to the requirements of

ISO 13485:2016

The management system is applicable to:

Design, Development, Manufacture and Despatch of Nebulizer and Blood Pressure Monitor.

intertek

Issuing Date: 07 October 2022





Calin Moldovean







Medical Products manufactured by Nureca Technologies









Nebulizers



Thermometers



Heat belts



Orthopedic Products for Tailbone support manufactured by Nureca Technologies



Coccyx Pillows Knee Pillows Backrest Pillows

Orthopedic Products engineered for Better Sleep manufactured by Nureca Technologies



Mother & Baby Care products manufactured by Nureca Technologies



Electric Breast Pump

- •USB Rechargeable Multi-Mode Technology
- •Customizable Intensity and Massage Modes
- •Easy, Quiet, and Perfect Fit
- •BPA-Free and Safe



Manual Breast Pump

- •Ergonomic Handle & Anti-Backflow System
- •Quiet Operation, Customize Suction and Speed
- •BPA-FREE, Non-Toxic, Easy to Install & Clean
- •Portable and Simple To Use

Strategic Pillars





Expand our already strong presence online by innovating new products



Omnipresence

Establish pan India sales network with expansive reach and deep engagement



Manufacturing

Building a strong manufacturing base with focus on quality, innovation, safety and efficiency



4 Connected Health

Transform lives of our users
through our Connected
healthcare solution Dr Trust 360



Connected Health

Dr Trust 360

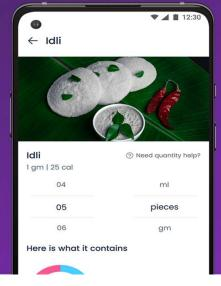
Our unified app to track all the health metrics and vitals collected from various Dr Trust devices. Users can share real time health data with doctors, fitness trainers and health guardians

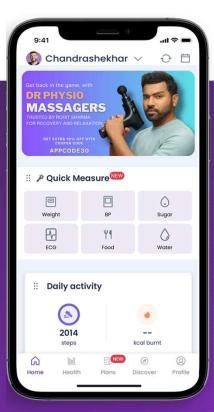


Progress so far -

11,73,131+

Users and counting





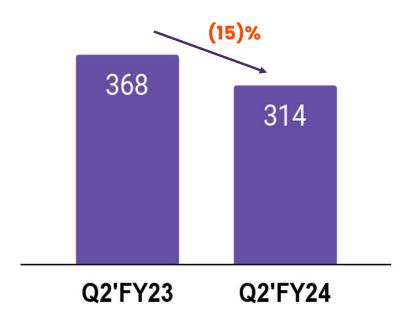


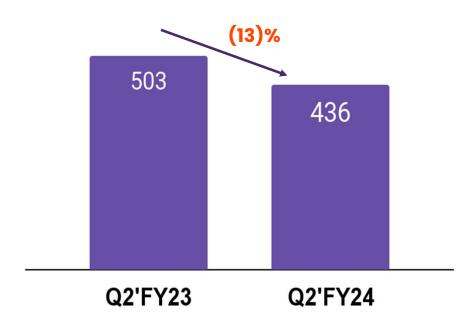
Q2 FY24 Consolidated Financials

Revenue (Rs. Mns)

GMV Growth (Rs. Mns)



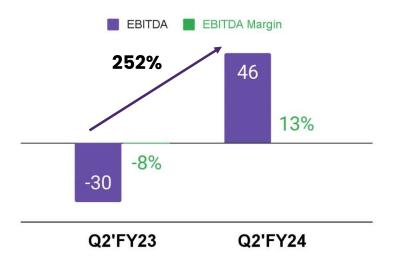


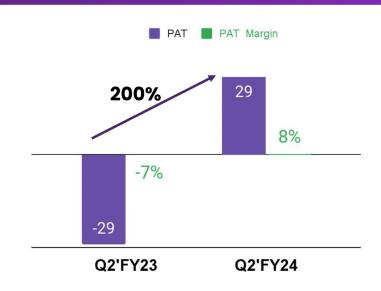


Q2 FY24 Consolidated Financials

EBITDA (Rs. Mns) EBITDA Margin%

PAT (Rs. Mns) PAT Margin%





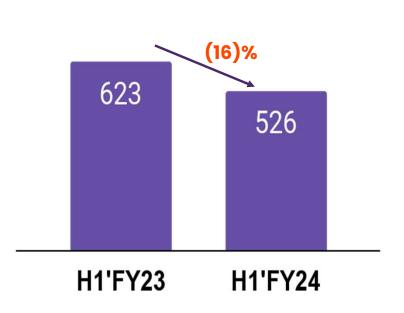
In Q2'FY24, provision of Rs. 9.7 Mn is made against Inventory and provision of Rs. 2.8 Mn is made against CSR assets.

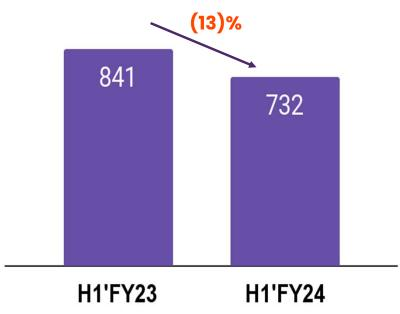
H1 FY24 Consolidated Financials

Revenue (Rs. Mns)

GMV Growth (Rs. Mns)





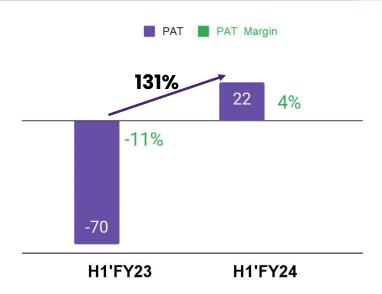


H1 FY24 Consolidated Financials

EBITDA (Rs. Mns) EBITDA Margin%

PAT (Rs. Mns) PAT Margin%





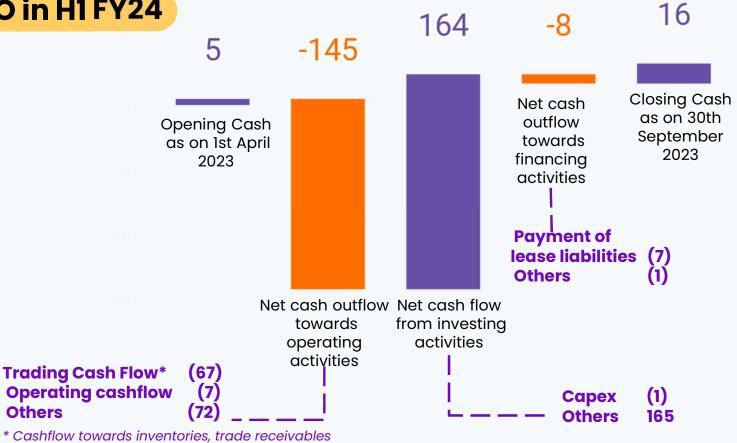
In H1'FY24, provision of Rs. 18.9 Mn is made against Inventory and provision of Rs. 2.8 Mn is made against CSR assets.



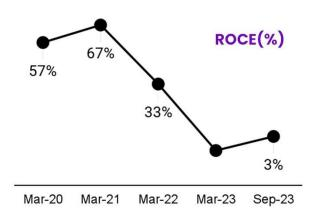


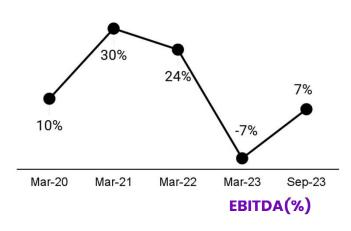


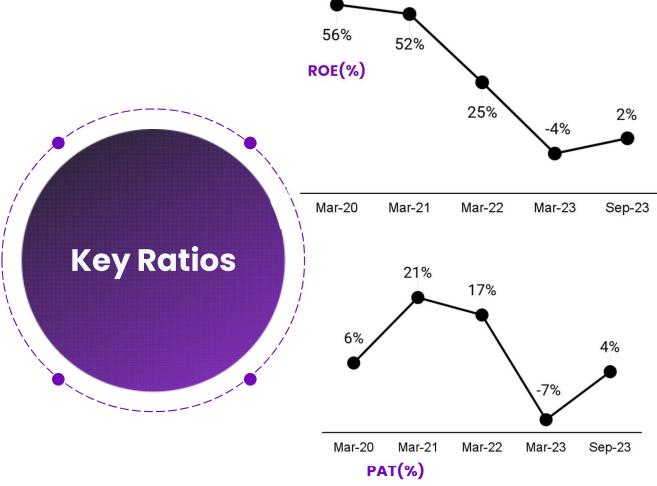
and trade payables



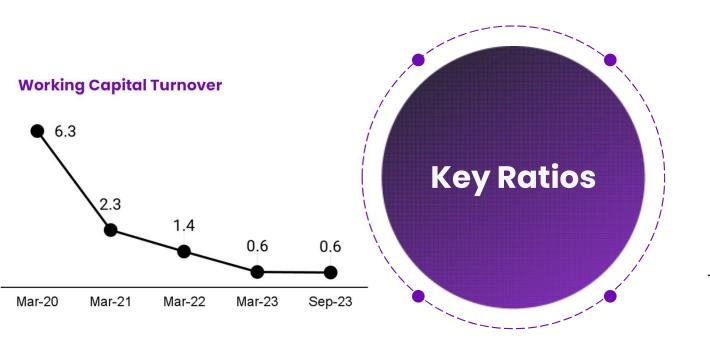
INR in Million

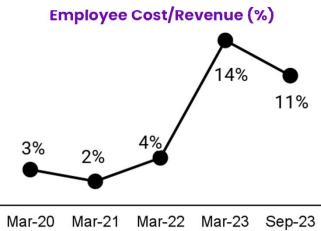














Shareholder Information

Nureca Limited listed on Stock Exchanges (BSE and NSE) in 2021

Shareholding as on 30th September 2023

| NSE Ticker | NURECA |
|---------------------|--------------------------------|
| BSE Ticker | 543264 |
| IPO Listing Date | 25 th February 2021 |
| Market Cap (INR Cr) | 362 |
| Share Price (INR) | 361 |
| Shares Outstanding | 1,00,00,175 |
| Industry | Healthcare |
| | |

