

July 31, 2023

BSE Limited National Stock Exchange of India Ltd.
Scrip Code: 543401 Trading Symbol: GOCOLORS

CIN: L17291TN2010PLC077303

Dear Sir/Madam,

Sub: Investor Presentation for Q1 FY 2024 - Regulation 30 of SEBI (Listing Obligations and Disclosure Requirements) Regulations, 2015.

With reference to the above captioned subject, please find enclosed Investor Presentation for Q1 FY 24.

The aforesaid Investor Presentation is also being disseminated on company's website at https://www.gocolors.com/investor-relations.

This is for your information and record.

Thanking You, For **Go Fashion (India) Limited**

Gayathri Venkatesan Company Secretary & Compliance Officer

Encl: As above



Safe Harbor



This presentation has been prepared by and is the sole responsibility of **Go Fashion (India) Limited** (the "Company"). By accessing this presentation, you are agreeing to be bound by the trailing restrictions.

This presentation does not constitute or form part of any offer or invitation or inducement to sell or issue, or any solicitation of any offer or recommendation to purchase or subscribe for, any securities of the Company, nor shall it or any part of it or the fact of its distribution form the basis of, or be relied on in connection with, any contract or commitment thereof. In particular, this presentation is not intended to be a prospectus or offer document under the applicable laws of any jurisdiction, including India. No representation or warranty, express or implied, is made as to, and no reliance should be placed on, the fairness, accuracy, completeness or correctness of the information or opinions contained in this presentation. Such information and opinions are in all events not current after the date of this presentation. There is no obligation to update, modify or amend this communication or to otherwise notify the recipient if the information, opinion, projection, forecast or estimate set forth herein, changes or subsequently becomes inaccurate.

Certain statements contained in this presentation that are not statements of historical fact constitute "forward-looking statements." You can generally identify forward looking statements by terminology such as "aim", "anticipate", "believe", "continue", "could", "estimate", "expect", "intend", "may", "objective", "goal", "plan", "potential", "project", "pursue", "shall", "should", "will", "would", or other words or phrases of similar import. These forward-looking statements involve known and unknown risks, uncertainties, assumptions and other factors that may cause the Company's actual results, performance or achievements to be materially different from any future results, performance or achievements expressed or implied by such forward-looking statements or other projections. Important factors that could cause actual results, performance or achievements to differ materially include, among others: (a) our ability to successfully implement our strategy, (b) our growth and expansion plans, (c) changes in regulatory norms applicable to the Company, (d) technological changes, (e) investment income, (f) cash flow projections, and (g) other risks.

This presentation is for general information purposes only, without regard to any specific objectives, financial situations or informational needs of any particular person. The Company may alter, modify or otherwise change in any manner the content of this presentation, without obligation to notify any person of such change or changes.





Q1 FY24 Highlights



Revenue from Operations

Rs. 190.1 crores

15%

Gross Profit

Rs. 116.6 crores



16%

EBITDA

Rs. 64.2 crores



21%

Profit Before Tax

Rs. 34.8 crores



9%

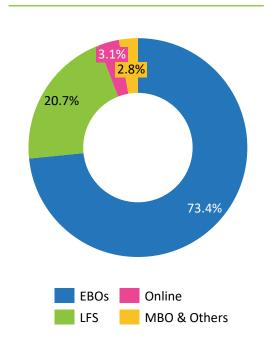
Profit After Tax

Rs. 26.3 crores

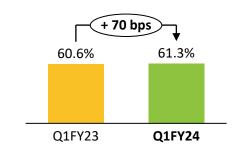


8%


Sales Mix



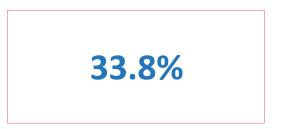
Gross Profit Margins



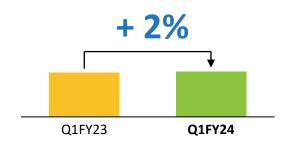
PAT Margins



EBITDA Margins



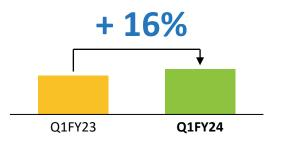
Same Store Sales Growth (SSSG)*



No. of EBO stores added during the quarter^

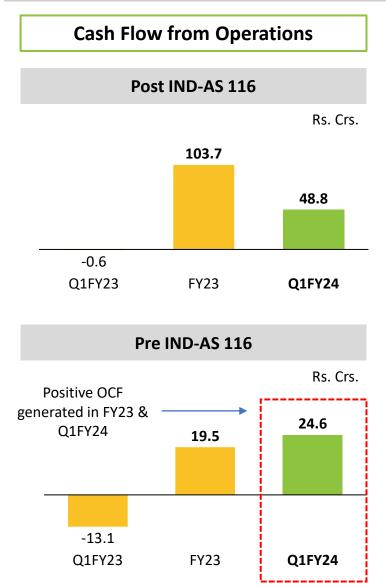
25

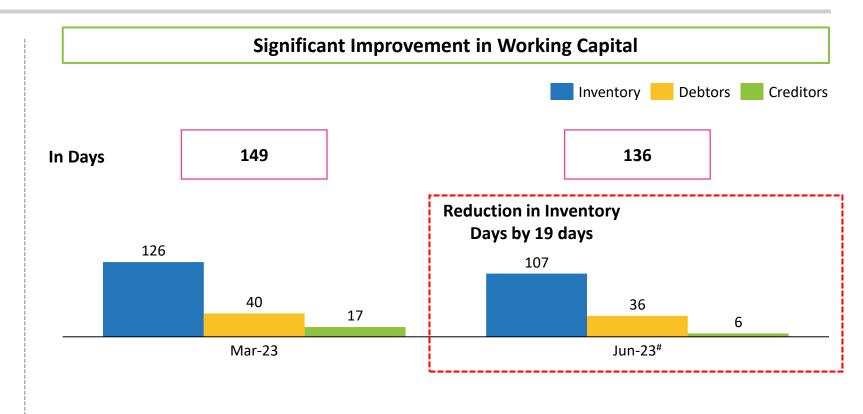
Same Cluster Sales Growth (SCSG)*











RoCE*
(Annualized Basis)
19.1%

RoE*
(Annualized Basis)
19.8%

Cash & Cash Equivalents[^]
Rs. 147.7 Crs.

^ Includes Mutual Funds & FD's





Profit & Loss (in Rs. Crore)	Q1 FY24 (Unaudited)	Q1 FY23 (Unaudited)	Y-o-Y	FY23 (Audited)
Total Revenue	190.1	165.2	15%	665.3
Cost of Materials Consumed	73.5	65.0		261.6
Gross Profit	116.6	100.2	16%	403.6
Gross Margin	61.3%	60.6%		60.7%
Employee Cost	30.8	23.7		102.6
Other Expenses	21.6	23.4		88.8
EBITDA	64.2	53.1	21%	212.3
EBITDA Margin	33.8%	32.1%		31.9%
Other Income	3.7	3.7		11.9
Depreciation	24.9	18.8		87.1
EBIT	43.0	38.0	13%	137.1
Finance Cost	8.2	6.1		28.5
Profit before Tax	34.8	31.9	9%	108.7
Tax	8.5	7.5		25.9
PAT	26.3	24.4	8%	82.8
PAT Margin	13.8%	14.8%		12.4%
EPS (in Rs.)	4.87	4.52		15.33





Company Overview







We are a one stop destination for ladies' bottom wear, a daily essential wear category with no seasonality



(WBW) brands in India with ~8% market share in branded WBW



Offers Products in >50 styles in >120 colours



Extensive sourcing and manufacturing network of 112 suppliers and 63 jobworkers spread across 10 states and UTs



Customers catered primarily through **655**EBOs spread across 23 states and UTs and **1,822** LFSs across 31 states and UTs



Premium quality products at affordable prices, **85.4% of products retailed at < Rs. 1,049**



Supply chain for all channels managed from 99K sq. ft. warehouse in Tirupur, Tamil Nadu and 12K sq. ft. warehouse in Bhiwandi, Maharashtra. Endto-end automation in inventory operations resulting in optimal inventory management



We are a Direct to Consumer Brand





Ethnic Wear



Churidar Salwar

Patiala Silk-Pants

Kurti-Pants Dhoti

From ₹ 599 to ₹ 1,399 (1)

Western Wear



Leggings Ponte Pants
Cropped Jegging Track Pants
Jeans Culottes
Cargo Pants Treggings
Trousers Shorts

From ₹ 499 to ₹ 1,399 (1)

Fusion Wear



Jeggings

Palazzos

Pants

Harem-Pants

From ₹ 599 to ₹ 1,599 (1)

Athleisure



Leggings

Track Pants

Joggers

From ₹ 799 to ₹ 1,199 (1)





Denims



Pants Jeggings

Denim Culottes Joggers

Capris Jeans

Denim Palazzos

From ₹ 799 to ₹ 1,499 (1)

Lounge Wear



Lounge Pants

Lounge Knit Pants

Lounge Capris

Lounge Shorts

From ₹ 449 to ₹ 949 (1)

Go Plus



Churidars

Leggings

Jeggings

Pants

Palazzos

From ₹ 599 to ₹ 1,599 (1)

Girls Wear



Leggings

Pants

Jeggings

Shorts

Palazzos

Harem-Pants

From ₹ 249 to ₹ 999 (1)



Ponte Wide Pant



The ultimate comfort casual available in easy to pair shades

Chino Pant



A staple workwear trouser with comfort stretch in perfect neutrals

Cotton Pencil Pant



An everyday pencil pant made from 100% cotton fabric available in all vibrant colors



Active Legging



The perfect athleisure wear with a comfortable high-rise and functional pockets in 360 degree stretch fabric

Crepe Pant



Stylish tailored pants with a fluid drape ideal for all formal occasions



















EBO Stores + Airport Stores + LFS Stores









Key Differentiators



Among the Largest Women's Bottom-Wear Brand in India with Well-Diversified & Differentiated Product Portfolio and First Mover Advantage

Strong Unit Economics with an Efficient Operating Model

Demonstrated Track Record of Strong Financial Performance



Multi-Channel, Pan-India Distribution Network with a Focus on EBOs, Enhancing Brand Visibility

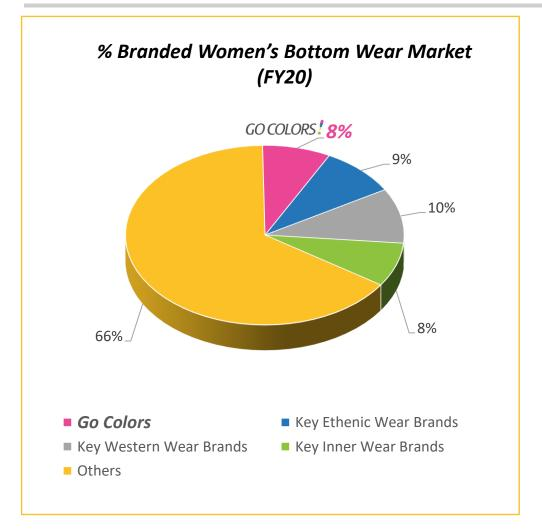
Extensive Procurement Base with Highly Efficient and Technology-Driven Supply Chain Management

In-House Expertise in Developing and Designing Products



Among the Largest Women's Bottom-Wear Brand with a Well-Diversified Product Portfolio





Covering the entire spectrum of women's requirements across agegroups and body-types

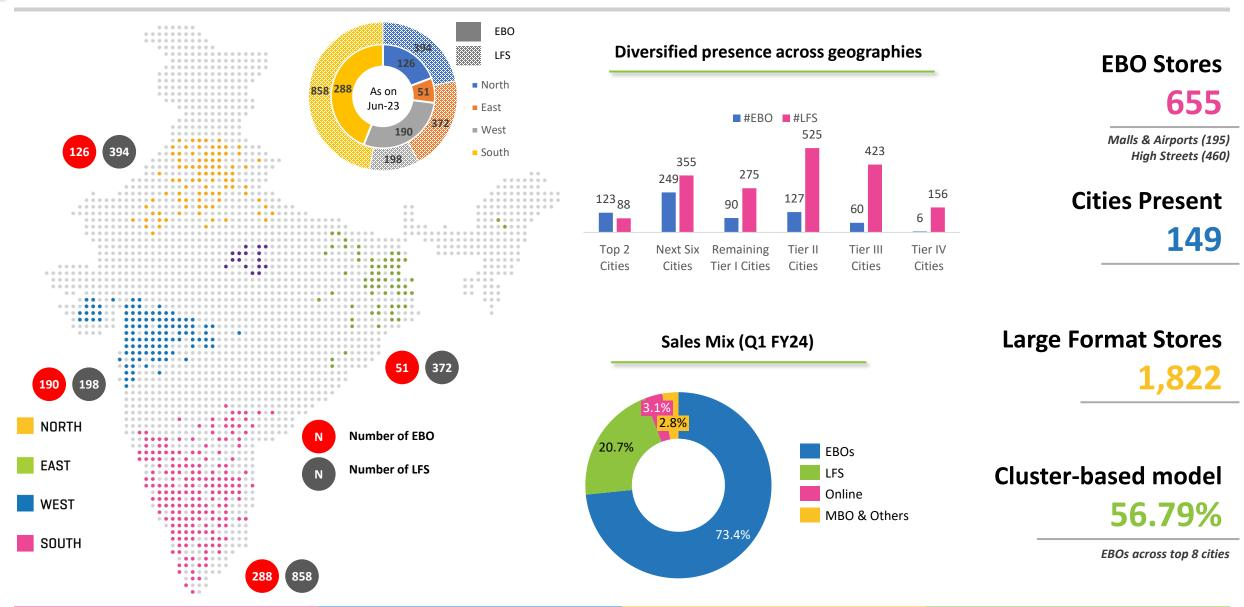
Brand	SKUs	Ethnic	Western	Athleisure	Fusion	Denim
GO COLORS!	728	\checkmark	√	\checkmark	\checkmark	✓
Player A	800	×	√	×	×	√
Player B	700	\checkmark	×	×	\checkmark	✓
Player C	673	\checkmark	√	×	\checkmark	×
Player D	656	×	√	×	×	√
Player E	343	√	×	\checkmark	√	√

Leadership position in women's bottom-wear Category Ethnic Wear Western Wear Fusion Wear Athleisure Denims Lounge Wear Go Plus Girls Wear Offers 50 bottom-wear styles in a range of >120 colours

Go Colors offers products across multiple categories making its portfolio 'universal' & round-the-year for every occasion that is not subject to seasonal trends

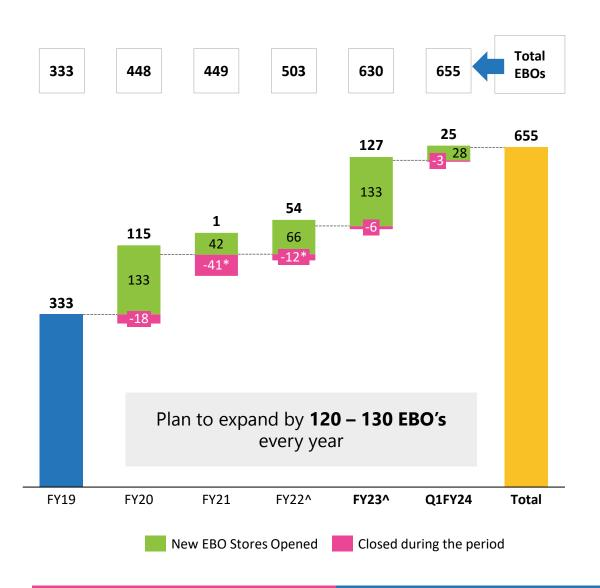
Direct to Consumer Brand with an Extensive Distribution Network across India

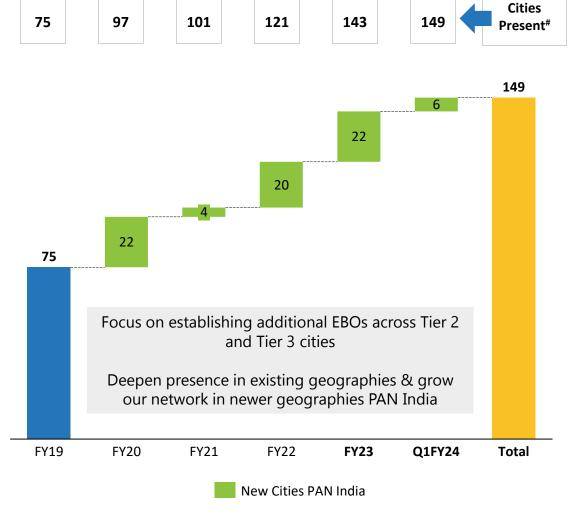












Clubbing of few areas into cities has been done for better control. This has led to reduced cities as on FY18





Prudent use of resources to undertake brandbuilding initiatives and gain visibility



RS. 78.98 of Revenue on every rupee of Advertisement Spent



Store at high footfall location with large external hoardings

Go Colors utilizes its EBOs as its primary advertising channel Outdoor marketing initiatives include leveraging advertisements through large hoardings at vantage points, bus shelters and metro pillars

Situated in locations with significant footfalls, increasing brand visibility and enhancing brand equity and recall

Significant importance on digital marketing by creating frequent consumer generated content uploaded across social media platforms



Standardized visual designs and layout of the store





Efficient Space Utilization offers one of the highest sales per square foot in the industry

Average Store Size (Sq. ft.)

300 - 500

Average Selling Price*

Rs. 771

Present across

149 cities

Average Investments for 1 EBO store (Incl. Inventory)

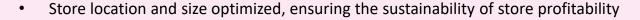
Rs. 37 - 38 Lakhs

Payback Period

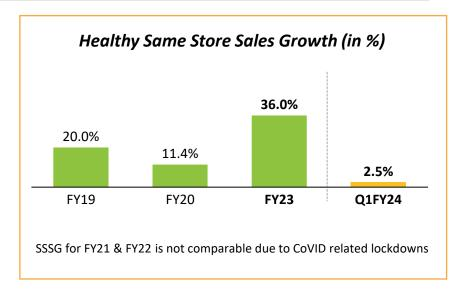
15 – 18 months

Average Yearly Revenue Per Store

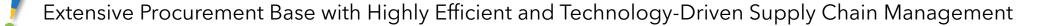
Rs. 85-90 Lakhs



- Ability to identify the stores at the right location and limited store closures resulted in healthy SSSG
- Product portfolio resistant to redundancy from vagaries of fashion trends and seasonality (round-the-year relevance)
- Given that bottom-wear is a 'core essential', demand for our products is consistent which results in limited discounting and higher full-price sales









Outsourced Manufacturing

- Manage an extensive sourcing network to support product development teams
- ➤ 112 suppliers and 63 job-workers spread across 10 states and UTs
- ➤ Longstanding relationship with suppliers and job-workers
- Work closely with suppliers, supervising manufacturing and conducting inspections for quality checks

Centralized Warehouse

- Inventory, logistics and entire supply chain for all channels managed from warehouse in Tirupur, Tamil Nadu
- Warehouse spread over >99k square feet & 12K sq. ft. warehouse in Bhiwandi, Maharashtra
- Implemented end-to-end automation in inventory operations resulting in seamless and optimal inventory management
- Implemented business intelligence tool for inventory optimization, avoiding stock-out and ensuring sufficient supply at stores

Sourcing Team

- Sourcing team closely monitors suppliers and provides strict quality assurance analysis
- Regular inspections of fabrics sourced from suppliers helps consistently maintain product and service quality
- Stringent norms of quality assurance at various levels through quality control mechanisms
- Track suppliers' capacity and output to ensure production requirements are met and finished products are procured in a timely manner

Supply Chain Automation

- Entire procurement and supply chain operation automated through ERP system
- Helps maintain flexibility while meeting requirements in an efficient manner without relying on any one vendor, supplier or factory
- Procurement needs streamlined avoiding over or under-stocking
- SCMS & internal controls minimize product shortage and occurrence of out-of-stock events enabling efficient operations and high productivity





Forecasting

- Concept development and trend forecasting to develop new styles and products
- Participate in fairs or exhibitions in India or abroad to better understand trends
- Address evolving market trends and customers' preferences

GO COLORS!

In-House Design

- Skilled team of 10 in-house designers and merchandisers
- Focus on creating quality products with innovative designs and optimal fit / sizing
- Products designed keeping in mind trends in fashion, fabric, textiles, wear ability, stitch and pricing
- Products designed for every occasion including for daily wear, office wear, festive, denim and lounge wear

Data Analytics

- Product launches based on ERP generated business intelligence reports
- Research and data-driven design process
- Product design and development based on market research and customer feedback







Mr. Prakash Kumar Saraogi Managing Director

- Promotor of Go Fashion (India) Limited
- >28 years of experience in garment manufacturing, the fashion industry, and retail industry
- Holds a bachelor's degree in chemical engineering from Anna University, Chennai



Mr. Gautam Saraogi
Executive Director and CEO

- Promotor of Go Fashion (India) Limited
- >10 years of experience in consumer retail, marketing, brand building and garment manufacturing
- Holds a bachelor's degree in commerce from University of Madras and an executive diploma in marketing management from Loyola Institute of Business Administration, Chennai
- Has received a token of appreciation for his contribution to the Chennai Retail Summit 2018



Mr. R Mohan
Chief Financial Officer

- Chartered accountant by profession and has been associated with our Company since 2019
- Holds a bachelor's degree in commerce from Bharathiar University and is a member of the ICAI since 1991
- Served as the chairman of the Coimbatore Branch of Institute of Chartered Accountant India from 2000 to 2001
- Member of economic affairs and taxation panel of Confederation of Indian Industry, Coimbatore from 2016 to 2017





Continue to Expand Retail Network with a *Focus on EBOs*

- Grow Sales Through *Online Channel*
- Leverage Technology to Bring Cost Efficiency and **Enhance Customer Experience**
- Leverage Leadership Position in Women's Bottom-Wear





Growth Strategies

Follow the **COCO Model** to ensure better operational control

Focus on establishing additional EBOs across
Tier 2 and Tier 3 cities

Grow network in existing geographies i.e., deepen penetration in south and west regions

Add additional stores in the north and east regions with a focus on developing presence

Selectively expand presence across LFS PAN India

Plan to expand by 120 – 130 EBO's every year

1 EBO Store

Average Investment

Rs. 37 - 38 Lakhs

Payback period

15 - 18 months

Increased Revenue through EBO's

~80% Revenues through EBO's in the coming few years

Increased Cash Flow generation through increasing revenues from EBO's



Reduced Working Capital Requirement

No external funding required for growth in business for coming years

Leading to a Healthy & Sustainable Business Model



Increased Profitability + Better Return Ratios







E-retail in India has witnessed rapid growth and is expected to reach ₹ 7.8 trillion by FY25 growing at 23% CAGR (1)

Growth in India E-tailing



Increased internet penetration

Increased smart phone usage

Convenient payment & return policies

Higher discounts through online channels

COVID-19 induced a faster pace of adoption of online purchase

Sales from online channels for Go Fashion is Rs. 18.1 crores in FY23 (2.7% of Sales)

Growth Strategies



Build an omni-channel

engagement

experience for

customers





Dedicated team for e-commerce operations



Invest in content generation to build engagement with a younger audience



Increase online presence by improving and upgrading website



Create personalized journeys for customers

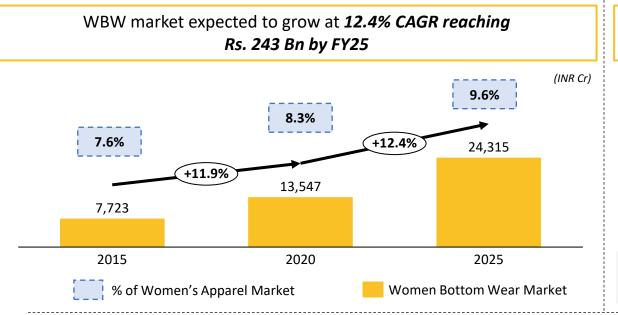


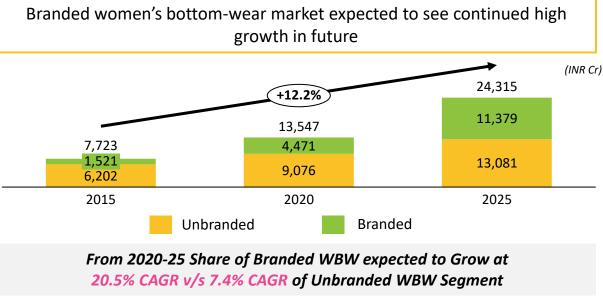
Further strengthen online sales channels through investments in digital channels



3. Leverage Leadership Position







Go Colors has the early mover advantage in exclusive bottom-wear category with 8% market share

With relatively low organized / branded penetration and modern women's growing disposable income, branded WBW market is expected to reach Rs. 114 billion in FY25

Shift from unorganized to organized sector
Positioned to benefit from growth given the
fragmented nature of the industry

Scope for Expansion

WBW is a horizontal category enabling multiple extensions and new products

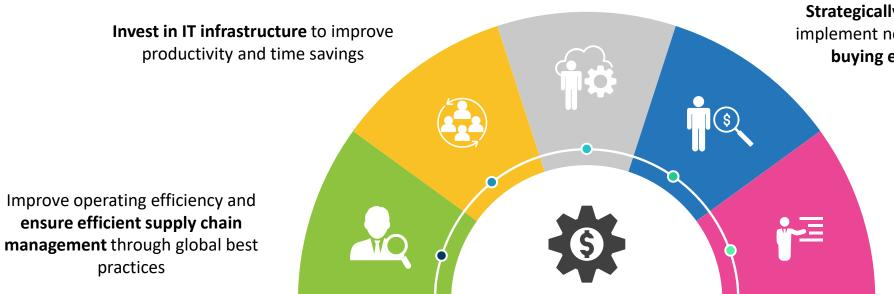
Expand into loungewear, a work-from-home collection, athleisure and other new products in the ethnic, western and fusion wear segments



Leverage Technology to Bring Cost Efficiency and Enhance Customer Experience

Expand and upgrade warehouse

to optimize inventory and supply management



Strategically expand warehouse operations and implement new technologies to improve customer buying experience with faster dispatches

Undertake data analytics to better understand customer preferences, improve sales and scale operations



2016

'Images Retail Award'

Most admired retailer of the year – Concept Stores



2019

Transforming India Retail Award





2019

2022

'Sustaining Enterprise of the Year'

at the TIECON, Chennai









Financials





Historical Profit & Loss Account Statement



Particulars (in Rs. Crore)	31-Mar-23	31-Mar-22*	31-Mar-21	31-Mar-20
Total Revenue	665.3	401.3	250.7	392.0
Cost of Materials Consumed	261.6	160.2	104.0	157.6
Gross Profit	403.6	241.1	146.7	234.5
Gross Margin	60.7%	60.1%	58.5%	59.8%
Employee Cost	102.6	73.1	61.5	62.0
Other Expenses	88.8	45.8	38.9	46.0
EBITDA	212.3	122.2	46.3	126.5
EBITDA Margin	31.9%	30.5%	18.5%	32.3%
Other Income	11.9	20.8	31.6	4.8
Depreciation	87.1	71.8	60.5	46.6
EBIT	137.1	71.2	17.4	84.8
Finance Cost	28.5	23.3	20.6	16.5
Profit before Tax	108.7	47.9	-3.2	68.3
Tax	25.9	12.3	0.4	15.7
PAT	82.8	35.6	-3.6	52.6
PAT Margin	12.4%	8.9%	-1.4%	13.4%
EPS (in Rs.)	15.33	6.74	-0.68	10.08



Historical Balance Sheet Statement



EQUITY AND LIABILITIES (in Rs. Cr)	31-Mar-23	31-Mar-22*	31-Mar-21	31-Mar-20
Equity				
Share Capital	54.0	54.0	79.0	79.0
Other Equity	466.4	384.4	203.9	207.3
Total Equity	520.4	438.4	282.9	286.3
Liabilities				
Non Current Liabilities				
Lease liabilities	274.6	177.7	217.3	179.4
Provision	5.1	2.9	2.1	1.4
Total Non Current Liabilities	279.7	180.6	219.4	180.9
Current Liabilities				
Borrowings	0.0	0.0	10.4	2.8
Lease liabilities	64.9	72.1	4.6	27.4
Trade payables	30.3	17.7	10.7	10.5
Other financial liabilities	7.6	3.2	3.4	2.9
Current tax liabilities (net)	3.6	4.7	1.8	0.0
Other current liabilities	17.5	30.6	11.6	5.3
Provisions	2.3	3.9	3.4	3.2
Total Current Liabilities	126.2	132.2	46.0	52.0
TOTAL EQUITY & LIABILITIES	926.3	751.2	548.4	519.2

ASSETS (in Rs. Cr)	31-Mar-23	31-Mar-22*	31-Mar-21	31-Mar-20
Non Current Assets				
Property, plant and equipment	85.0	64.1	58.4	60.3
Capital work-in-progress	308.0	226.7	8.6	8.1
Intangible assets	7.4	8.7	0.5	0.7
Right-of-use assets	0.7	0.4	200.6	194.7
Financial Assets				
Other financial asset	54.9	24.0	23.7	20.3
Deferred tax assets (net)	16.8	11.4	7.6	5.6
Other non-current assets	2.6	1.0	4.3	1.3
Total Non-Current Assets	475.4	336.3	303.7	291.0
Current Assets				
Inventories	230.3	165.9	80.9	105.9
Financial Assets				
Investments	21.7	45.9	46.4	8.9
Trade receivables	72.2	60.2	47.1	55.6
Cash and cash equivalents	33.7	42.4	13.2	0.1
Bank balances other than cash	53.5	63.4	26.5	32.4
Other financial asset	11.5	11.2	7.1	5.5
Current tax assets (net)	0.0	0.0	0.0	1.8
Other current assets	28.1	26.0	23.3	18.0
Total Current Assets	451.0	415.0	244.6	228.2
TOTAL ASSETS	926.3	751.2	548.4	519.2

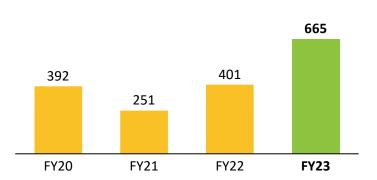


Demonstrated Track Record of Strong Financial Performance

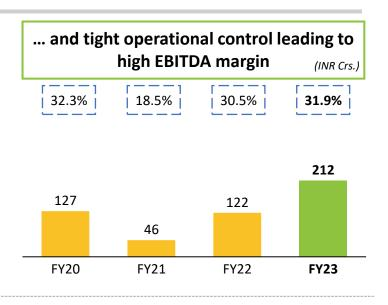




(INR Crs.)



Company of the image of the



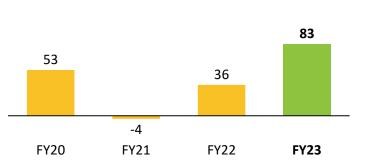
Steady growth in net profits...

13.4%

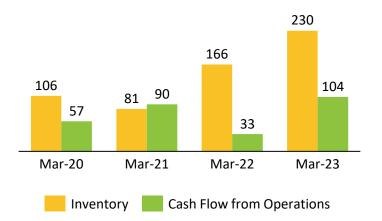




(INR Crs.)

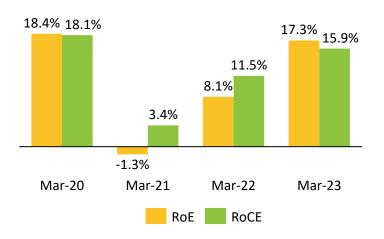


Reasonable cash conversion...



33

... and best-in-class return metrics











THANK YOU!

Company: Go Fashion (India) Limited

CIN: L17291TN2010PLC077303

Mr. R Mohan – CFO

mohan@gocolors.com

Tel: 044 4211 1777

Investor Relations: Strategic Growth Advisors (SGA)

CIN: U74140MH2010PTC204285

Mr. Deven Dhruva

deven.dhruva@sqapl.net

Tel: +91 98333 73300