

November 07, 2023

To, Listing Department **National Stock Exchange Of India Limited,** Exchange Plaza, Bandra Kurla Complex, Bandra (East), Mumbai- 400 051 **NSE Symbol. VIJAYA**  To, The Corporate Relations Department **BSE Limited,** Phiroz Jeejeebhoy Towers, 25<sup>th</sup> floor, Dalal Street, Mumbai - 400 001 **BSE Scrip Code. 543350** 

Dear Sir/Madam,

**Sub: Investor Presentation** 

Pursuant to Regulation 30(2) of SEBI (Listing Obligations and Disclosure Requirements) Regulations, 2015, we are enclosing herewith the presentation for Q2 FY 2024 results and which would be used in the Investors / Analysts earnings conference call scheduled to be held on **November 08, 2023 at 11:30 A.M. IST.** 

Please take the information on record.

Thanking you, For Vijaya Diagnostic Centre Limited

HANSRA Digitally signed by HANSRAJ SINGH JSINGH Date: 2023.11.07 14:05:48 +05'30'

Hansraj Singh Company Secretary & Compliance Officer M. No. F11438

Encl.: As Above

Vijaya Diagnostic Centre Limited 6-3-883/F, FPA Building, Near Topaz building, Punjagutta, Hyderabad-500082, Telangana. © 040-2342 0411/12 | @ info@vijayadiagnostic.com | www.vijayadiagnostic.com

The Pioneers in Diagnostic Medicare...





Q2 & H1FY24 Earnings Presentation, November 07 2023



#### Safe Harbour



This presentation and the accompanying slides (the "Presentation"), which have been prepared by **Vijaya Diagnostic Centre Limited (the 'Company')**, have been prepared solely for information purposes and do not constitute any offer, recommendation or invitation to purchase or subscribe for any securities, and shall not form the basis or be relied on in connection with any contract or binding commitment whatsoever. No offering of securities of the Company will be made except by means of a statutory offering document containing detailed information about the Company.

This Presentation has been prepared by the Company based on information and data which the Company considers reliable, but the Company makes no representation or warranty, express or implied, whatsoever, and no reliance shall be placed on the truth, accuracy, completeness, fairness and reasonableness of the contents of this Presentation. This Presentation may not be all inclusive and may not contain all of the information that you may consider material. Any liability in respect of the contents of, or any omission from, this Presentation is expressly excluded.

Certain matters discussed in this Presentation may contain statements regarding the Company's market opportunity and business prospects that are individually and collectively forward-looking statements. Such forward-looking statements are not guarantees of future performance and are subject to known and unknown risks, uncertainties and assumptions that are difficult to predict. These risks and uncertainties include, but are not limited to, the performance of the Indian economy and of the economies of various international markets, the performance of the industry in India and world-wide, competition, the Company's ability to successfully implement its strategy, the Company's future levels of growth and expansion, technological implementation, changes and advancements, changes in revenue, income or cashflows, the Company's market preferences and its exposure to market risks, as well as other risks. The Company's actual results, levels of activity, performance or achievements could differ materially and adversely from results expressed in or implied by this Presentation. The Company assumes no obligation to update any forward-looking information contained in this Presentation. Any forward-looking statements and projections made by third parties included in this Presentation are not adopted by the Company and the Company is not responsible for such third-party statements and projections.

All Maps used in the Presentation are not to scale. All data, information and maps are provided "as is" without warranty or any representation of accuracy, timeliness or completeness.



"With effect from 01 January 2023, the Company has changed its method of depreciation on all Property, Plant and Equipment from Written Down Value ("WDV") method to Straight Line Method ("SLM"), based upon the technical assessment of expected pattern of consumption of the future economic benefits embodied in the assets.

Due to the aforesaid change:

- The depreciation expense is lower by Rs. 93.3 Mn and Rs. 172.4 Mn for the quarter & half year ended September 30, 2023 respectively.
- The Profit after tax (PAT) is higher by Rs. 69.8 Mn and Rs. 129.0 Mn for the quarter & half year ended September 30, 2023 respectively.



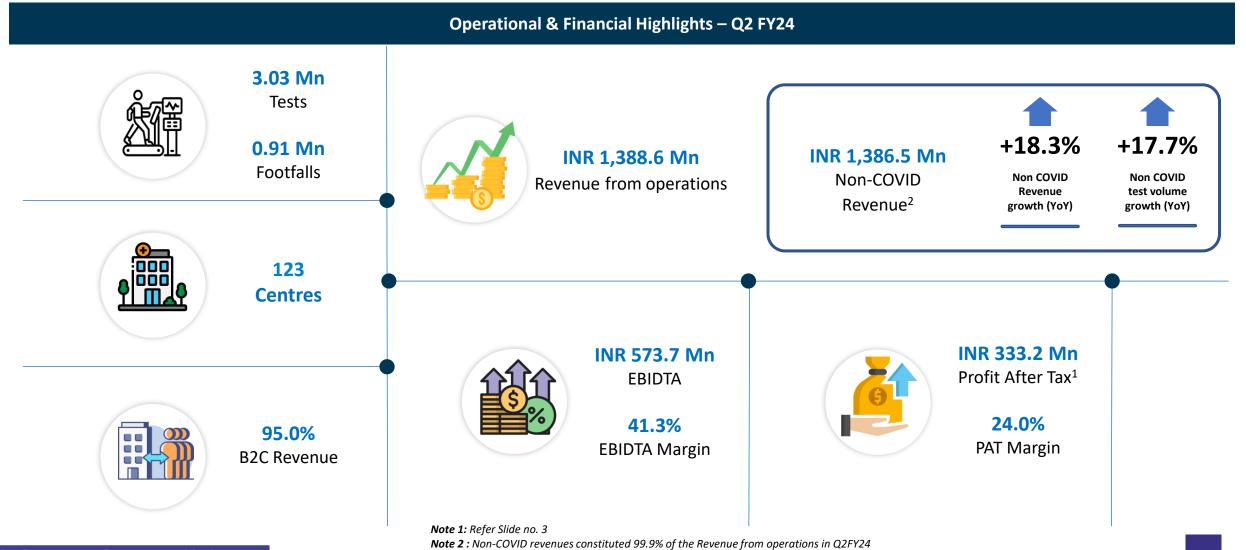


	Q2 FY24	Q2 FY23	YoY %	Q1 FY24	QoQ %
Revenue	1,389	1,207	15%	1,210	15%
Non Covid Revenue <sup>1</sup>	1,387	1,172	18%	1,206	15%
EBIDTA	574	487	18%	481	19%
EBIDTA Margin	41.3%	40.4%	90 BPs	39.8%	150 BPs
Total tests	3.03	2.62	15%	2.62	15%
Non-Covid Tests	3.02	2.57	18%	2.62	15%
(INR, millions)					

*Note 1 :* Non-COVID revenues constituted 99.9% of the Revenue from operations in Q2FY24



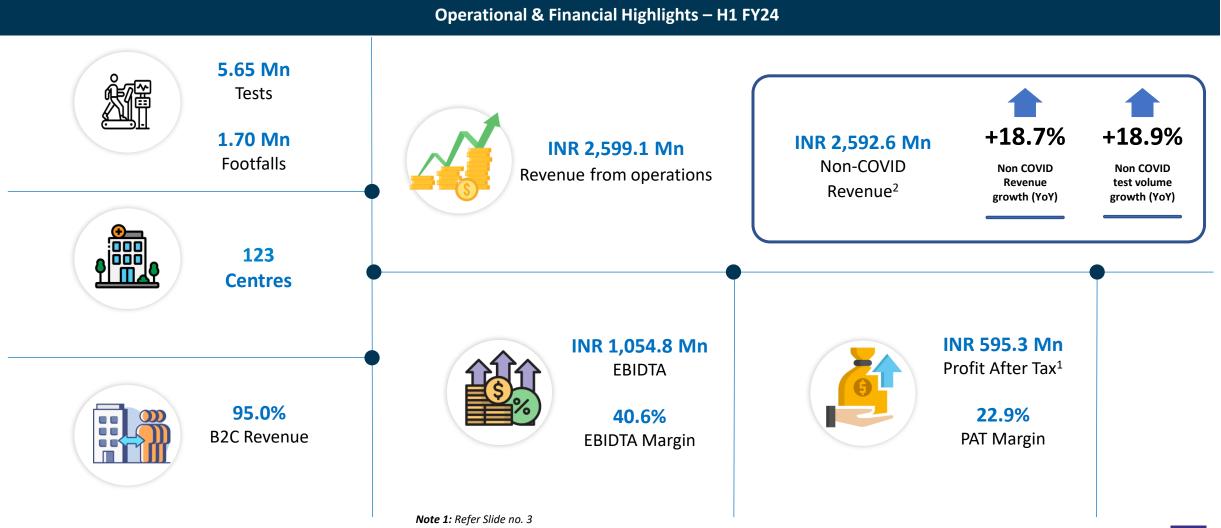






## H1FY24 – Performance Snapshot





Note 2 : Non-COVID revenues constituted 99.8% of the Revenue from operations in H1 FY24







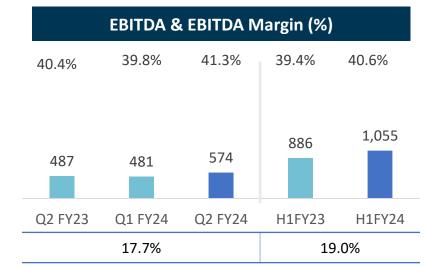
*Commenting on the Q2FY24 results performance, Ms. Suprita Reddy, MD & CEO at Vijaya Diagnostic Centre Ltd. said:* 

"It gives me great joy to announce that the robust business performance in Q2 showcases a steady 18% year-on-year non-COVID revenue growth and an impressive 15% quarter-on-quarter rise, demonstrating the positive consolidation of our core business. Additionally, the wellness segment stood strong at 13% with the B2C segment maintaining a solid 95% contribution to total revenue.

Our newly established facility at Kolkata, West Bengal successfully completed 3 months of business operations, and the journey so far has been promising. Furthermore, in light of the demonstrated progress, we are hopeful of business scale-up as anticipated.

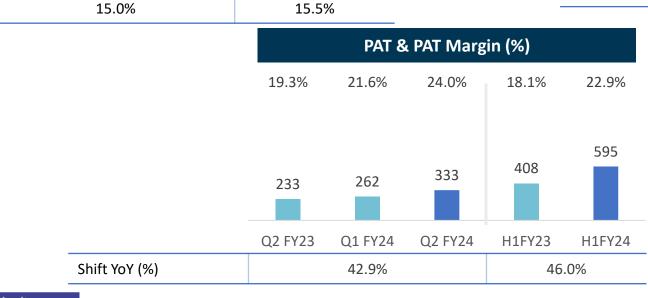
Our singular focus on addressing customer needs and differentiating ourselves in the diagnostic space through the 'All under one Roof' service model has consistently enabled us stand out as a distinctive brand. This holds good not only in our latest expansion at Mahbubnagar but in all our previous expansion endeavours."











The Pioneers in Diagnostic Medicare...

(INR Mn)

Celebratin

of trust

Shift YoY (%)

YEARS

Note: Refer Slide no. 3

8

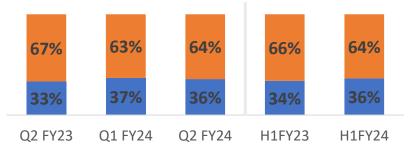


## Revenue Mix – Q2 & H1FY24

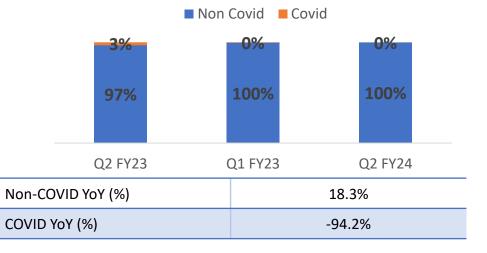


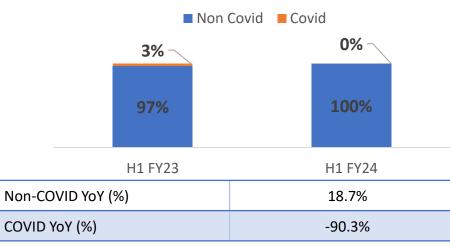
#### Radiology vs. Pathology Breakdown



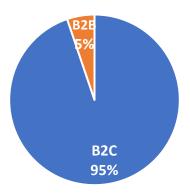


#### Non-COVID & COVID Allied Breakdown





#### B2C Contribution – Q2 FY24




(IN %)

9







#### Mahbubnagar Facility

Penetrating Tier II Territory in Telangana: Unveiled a Standalone Hub Centre in Mahbubnagar – October 2023

- Maintaining momentum attuned to expansion into tier II and tier III cities within core geographies, we announce the establishment of a hub facility in Mahbubnagar, Telangana
- This Centre is fully equipped to perform the whole gamut of diagnostics services from a routine blood test to advanced radiology modalities, right upto MRI
- The company's 'All under one roof' model sets a new standard in the diagnostic space in the district of Mahbubnagar





# Pioneering Precision Diagnostics: Unveiling Facility At Mahbubnagar





## PATIENT CENTRICITY REDEFINED – OPEN MRI AT AMEERPET





In line with our customer-oriented model of business and our single-minded focus towards achieving a holistic customer experience at all times, we have introduced an Open MRI at our center at Ameerpet. In addition to being the best in terms of capabilities and precision in the open MRI space, this technology enables an enhancement of the customer experience by addressing the aspect of greater comfort and the specific issue of claustrophobia, making it all the more convenient especially for children and elders.

The Pioneers in Diagnostic Medicare...

Ameerpet,

Hyderabad



### **Excellence Meets Enhancement – Upgrade Of Hub At Vishakapatnam**





Vishakhapatnam, Andhra Pradesh This quarter witnessed a comprehensive revamp of our main hub at Vishakhapatnam, after a decade long track record of stellar business performance. A significant upgrade to this advanced stand-alone hub was the introduction of a futuristic PET CT machine, Vijaya's very first in Vishakapatnam.





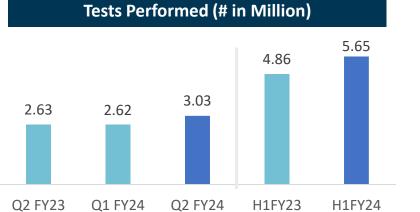
- Revenue from operations increased by 15.0% YoY to Rs. 1,388.6 Mn. Non-Covid revenue witnessed an 18.3% YoY growth
  - Non-Covid revenue growth was essentially volume driven. Furthermore, the up- trend both in radiology and pathology segments reinforces the effectiveness of integrated business model
  - The quarter's Non-Covid business comprised 99.9% of revenue from operations as against 97.1% in Q2FY23
  - Wellness share in Q2FY24 was up at 13% as against 12% in Q2FY23, leading to QoQ growth of 19%
  - Revenue contribution from B2C segment stood at 95%
- EBITDA stood at Rs. 573.7 Mn. EBITDA margin for the quarter was 41.3% as against 40.4% in Q2FY23
  - Despite establishing new centers, the company successfully preserved its YoY margins
- PAT stood at Rs. 333.2 Mn. translating into a PAT margin of 24.0% (refer slide no 3)

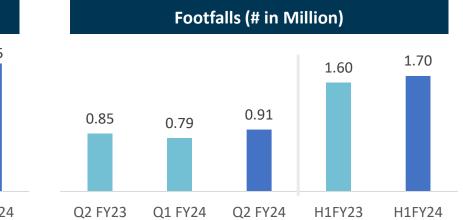
Financial Performance Q2 FY24

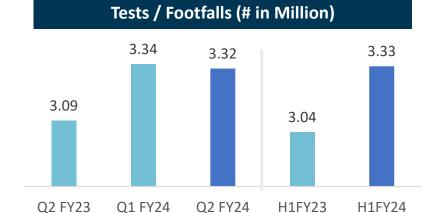


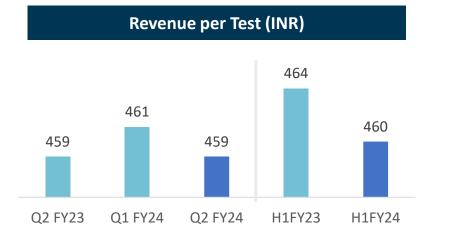
## **Key Operational Highlights**

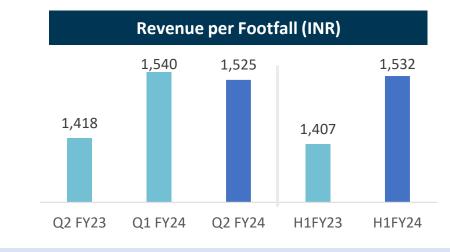












• Company recorded steady growth in No. of tests on YoY basis led by Non-COVID customers in Q2FY24





Particulars	Q2 FY24	Q2 FY23	Y-o-Y	Q1 FY24	Q-o-Q	H1 FY24	H1 FY23	Y-o-Y
Revenue from operations	1,388.6	1,207.5	15.0%	1,210.50	14.7%	2,599.1	2,251.1	15.0%
Cost of materials consumed	163.5	166.5	-1.8%	142.9	14.4%	306.4	296.9	3.0%
Employee benefits expense	218.2	197.4	10.5%	208.5	4.7%	426.7	392.2	9.0%
Other expenses	433.3	356.1	21.7%	377.9	14.7%	811.2	675.7	20.0%
EBITDA	573.7	487.4	17.7%	481.2	19.2%	1,054.8	886.3	19.0%
EBITDA Margin (%)	41.3%	40.4%	90 BPs	39.8%	150 BPs	40.6%	39.4%	120 BPs
Other income	67.5	33.0	104.3%	57.1	18.3%	124.6	60.7	105.0%
Depreciation and amortization expense	136.9	159.0	-13.9%	124.7	9.8%	261.6	300.8	-13.0%
EBIT	504.3	361.4	39.5%	413.6	21.9%	917.8	646.3	42.0%
Finance costs	58.5	48.7	20.1%	58.8	-0.5%	117.3	96.4	22.0%
Profit before Tax	445.8	312.7	42.6%	354.7	25.7%	800.5	549.9	46.0%
Tax expenses	110.0	78.0	41.0%	90.9	21.1%	201.0	139.7	44.0%
Profit before Minority Interest	335.7	234.7	43.0%	263.8	27.2%	599.5	410.2	45.0%
Minority Interest	2.5	1.4	78.6%	1.8	38.9%	4.3	2.5	72.0%
Profit after Tax (PAT)	333.2	233.3	42.9%	262	27.2%	595.2	407.8	47.0%
PAT Margin (%)	24.0%	19.3%	470 BPs	21.6%	240 BPs	22.9%	18.1%	480 BPs
EPS – Basic (INR)*	3.3	2.3	43.5%	2.6	32.0%	5.8	4.0	45.0%

Note: Refer Slide no. 3



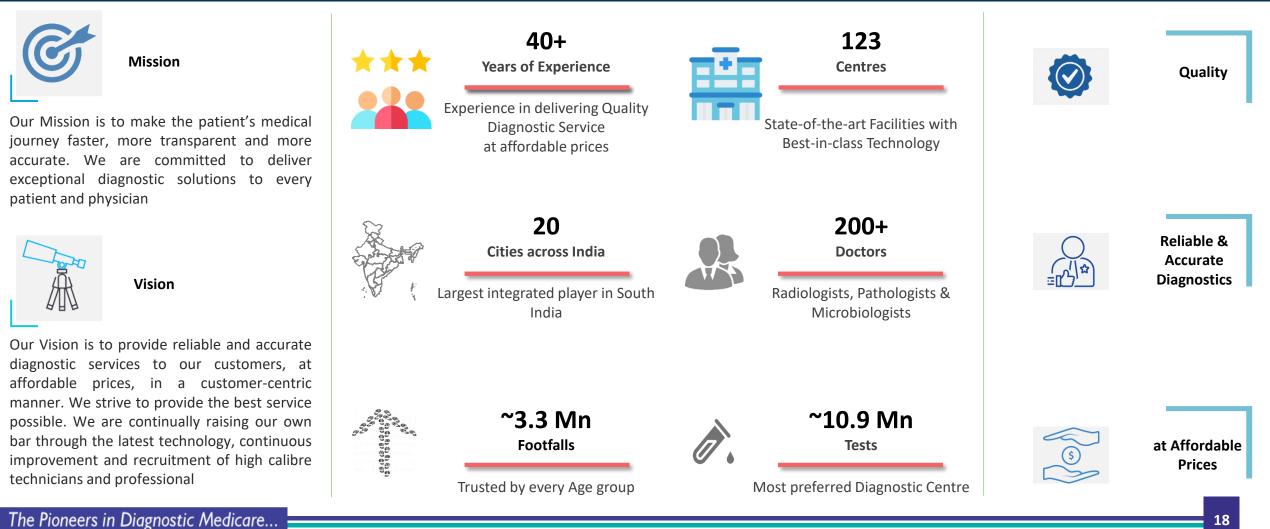
# **Company Overview**



### Vijaya at a Glance



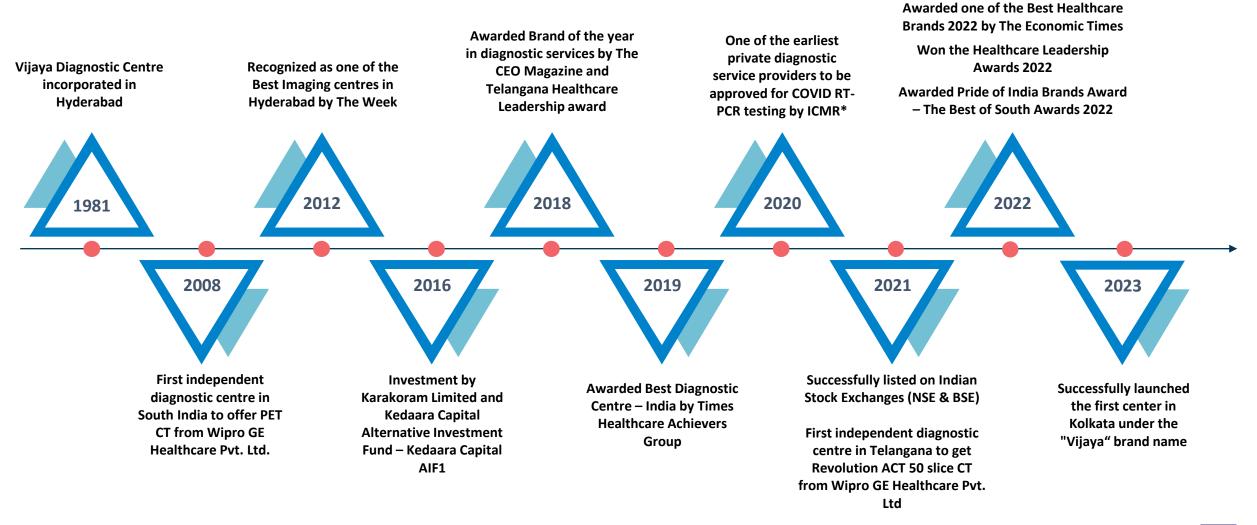
#### Vijaya Diagnostic Centre Limited is the largest integrated diagnostic chain in South India with 123 state-of-the-art centres spread across 20 cities

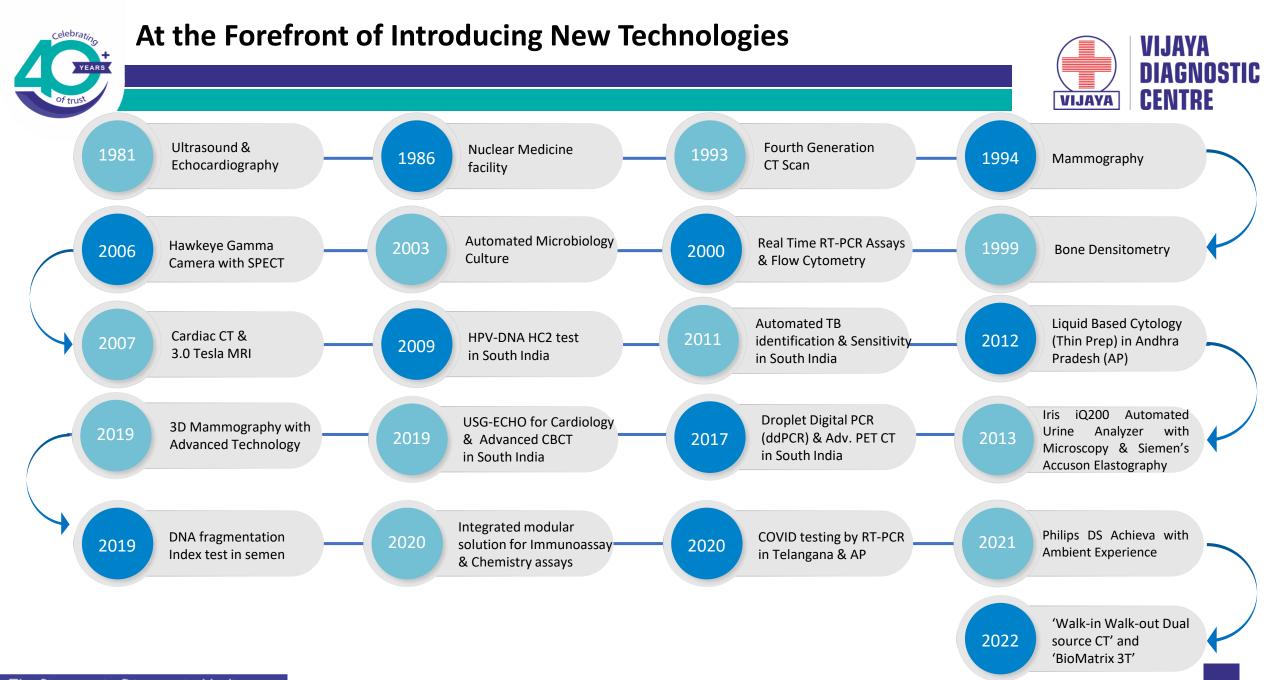


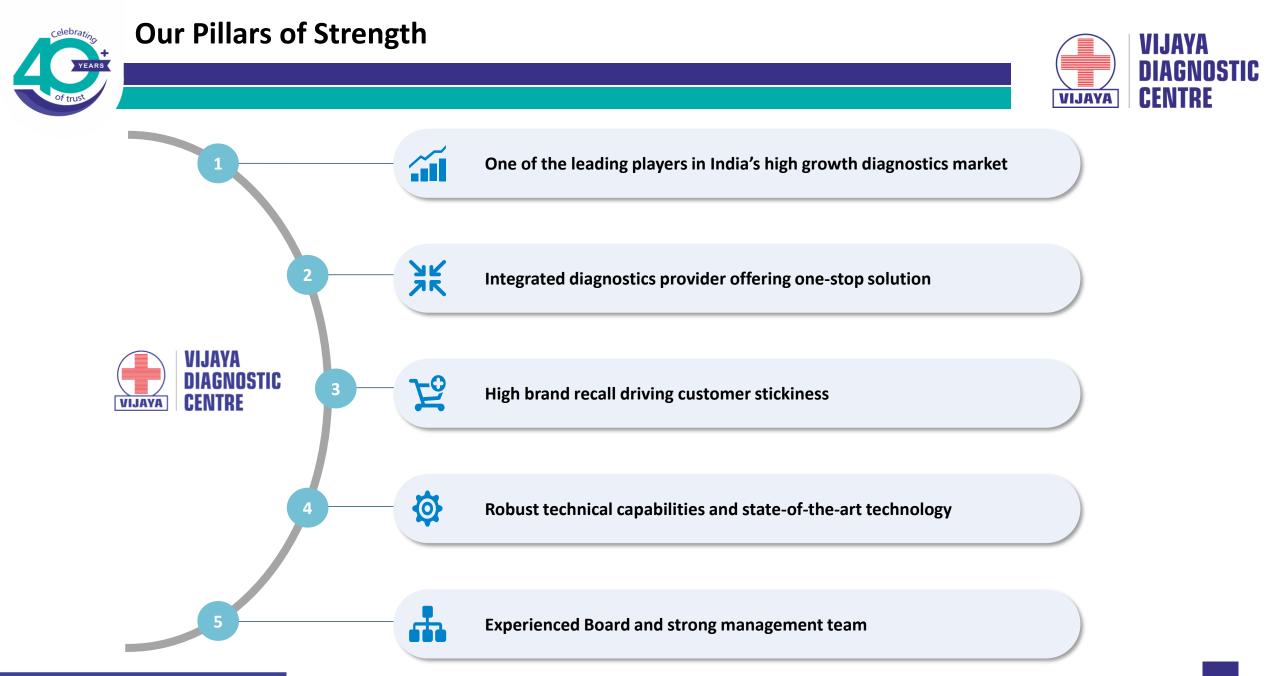


#### **Our Journey**











## ...offering One-Stop Solutions for Pathology & Radiology

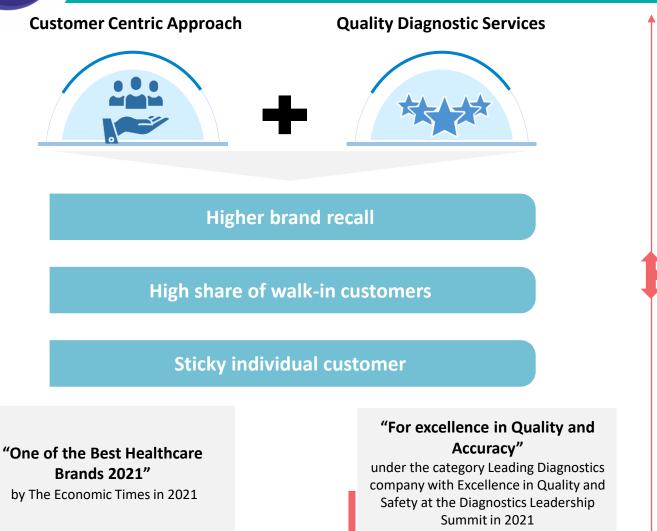


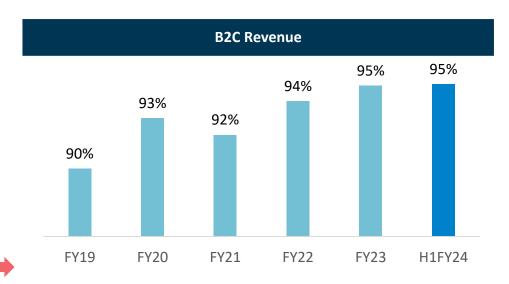




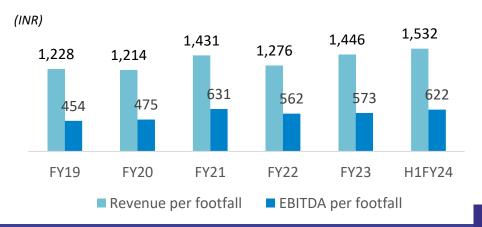
## High brand recall driving customer stickiness



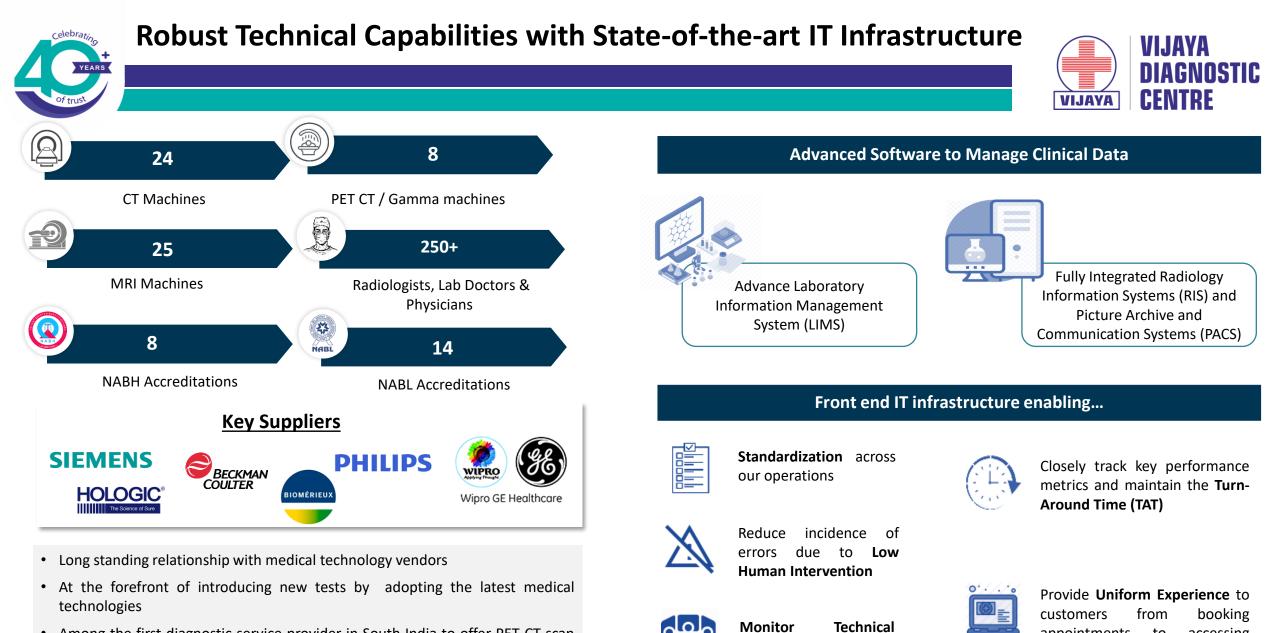




**Operational Metrics** 



The Pioneers in Diagnostic Medicare...



**Operations** 

 Among the first diagnostic service provider in South India to offer PET-CT scan in 2008

accessing

to

appointments

reports online







Vijaya Diagnostic Centre organized a continuing medical education on radiology Services in Nellore on 1st Sep 2023



Vijaya Diagnostic Centre, in association with Nellore Orthopaedic Association, organized a continuing medical education on Radiology Services in Nellore on 12th August 2023



Vijaya Diagnostic Centre organized a continuing medical education on radiology Services in Hyderabad on 11th Aug 2023

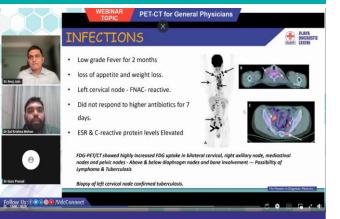


### **Doctors connect program**

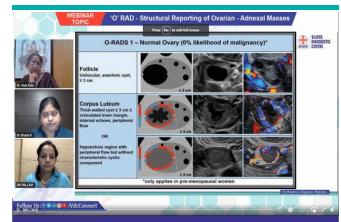




Vijaya Diagnostic Centre organized session on session on Spondyloarthropathy – Clinico Radiological Evaluation.



Vijaya Diagnostic Centre organized session on "PET CT for General physicians" on 2nd August 2023.



Vijaya Diagnostic Centre organized session 'O' RAD – Structural Reporting of Ovarian – Adnexal Masses on 13th Sep 2023

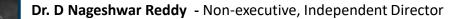


# **Experienced Board of Directors**



- Dr. S Surendranath Reddy Founder and Executive Chairman
- Founder of Vijaya with 40+ years of experience in building Vijaya as South India's largest integrated diagnostic chain
- Holds Bachelor's degree in Medicine and Doctor of Medicine in Radiology





- Chairman of Asian Institute of Gastroenterology (AIG), Hyderabad
- Awarded Padma Shri and Padma Bhushan by Government of India
- D.M in Gastroenterology from PGIMER Chandigarh



#### Ms. Suprita Reddy - Managing Director and Chief Executive Officer

- With Vijaya since 2003 and heads overall strategy, clinical excellence, operations and expansion of the company
- Awarded Women Leadership Award in Healthcare by ABP
- Holds bachelors degree in commerce from Osmania University



#### Sunil Chandra Kondapally - Executive Director

- Been with Vijaya since 2002 and 17+ years of experience in healthcare
- Holds Bachelor's degree in Electrical Engineering from Florida State University



- S Geeta Reddy Non-Executive Director
- Enrolled as advocate with Andhra Pradesh High Court in 1986 Holds a Bachelor's degree in Law from Osmania University



- Dr. Manjula Anagani Non-executive, Independent Director
- Clinical Director and Head of Department of centre of women and childcare at Care hospitals
- Awarded Padma Shri by Government of India
- MD in Obstetrics and Gynecology from N.T.R. University of Health Sciences





- Shekhar Prasad Singh Non-executive, Independent Director
- Ex-Chief Secretary to Government of Telangana
- Retired IAS officer of 1983 batch

- P
  - Satyanaryana Murthy Chavali Non-executive, Independent Director
  - Ex-CEO of Aurigene Discovery Technologies Ltd.
  - Holds BTech from IIT, Madras and MBA from IIM, Bangalore



### Strong Management Team





Dr. S. Surendranath Reddy

Founder and Executive Chairman



Ms. Suprita Reddy

Managing Director and Chief Executive Officer



Mr. Sunil Chandra Kondapally

**Executive Director** 



#### Mr. Narasimha Raju K.A

**Chief Financial Officer** 



Mr. Sheshadri Vasan

Chief Operating Officer



Mr. Sivaramaraju Vegesna

Head – Strategy and Investor Relations



Mr. Hansraj Singh Rajput

Company Secretary & Compliance Officer



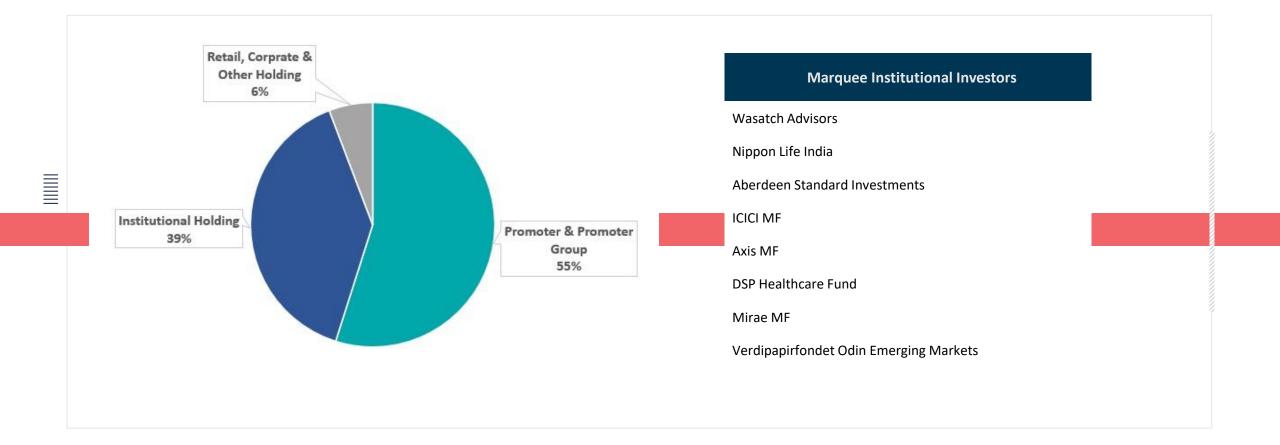
### **Awards & Accolades**











As on 30<sup>th</sup> September 2023 DII's: Mutual Funds, AIF's and QIB's Others: Retail, Bodies Corporate and others

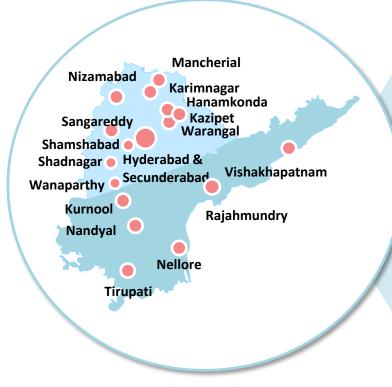


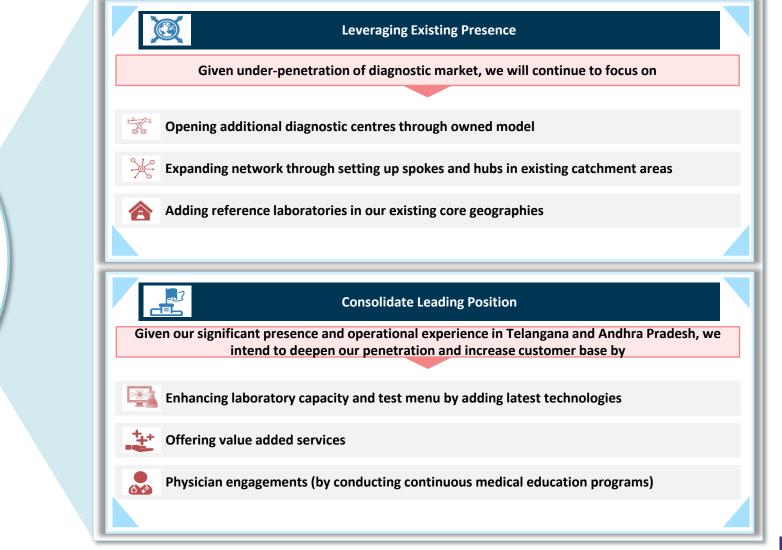
# **Strategy Going Forward**



### Deepen Footprint in our Core Markets - Telangana & Andhra Pradesh









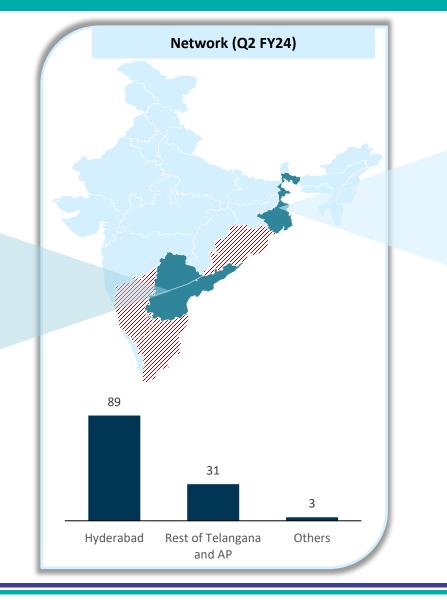
## **Expand in Adjacent Geographies & East India**



#### South India Strategy

- Expand in concentric circles given our hub and spoke model
- Establish presence in adjacent geographies
- Identified key cities and towns which are underserved and our brand is wellregarded
- Wider geographic reach will expand our customer base leading to better profitability by leveraging our infrastructure

AP: Andhra Pradesh





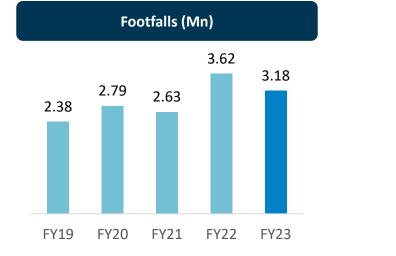


# Financial & Operational Highlights



## **Robust Operational Metrics**

#### VIJAYA VIJAYA VIJAYA VIJAYA



**Revenue per Test (INR)** 

531

FY21

428

FY20

419

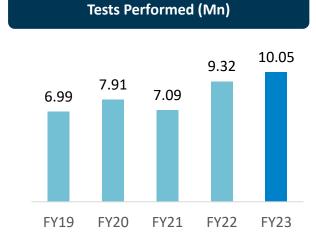
FY19

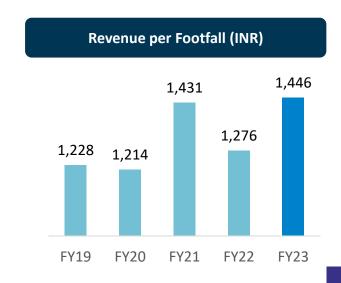
496

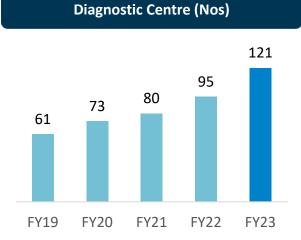
FY22

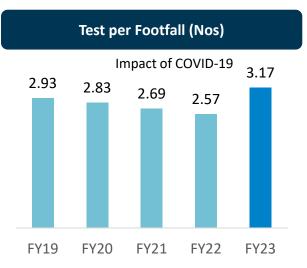
457

FY23







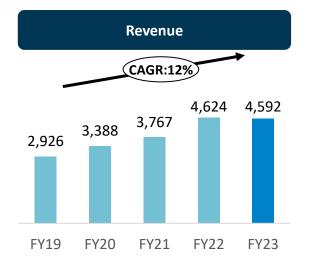


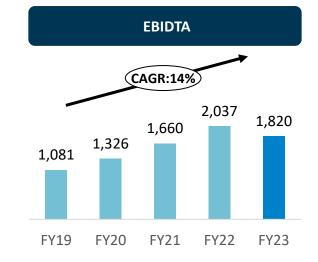
#### The Pioneers in Diagnostic Medicare...

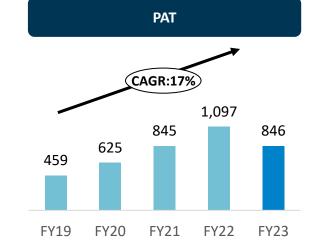


### **Consistent Financial Performance**

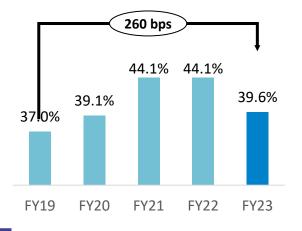
VIJAYA VIJAYA DIAGNOSTIC VIJAYA CENTRE

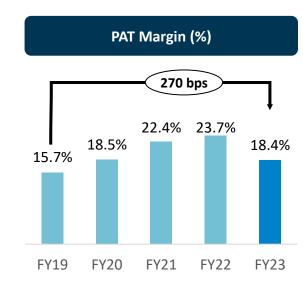












The Pioneers in Diagnostic Medicare...

(INR Mn)

Note: Refer Slide no. 3

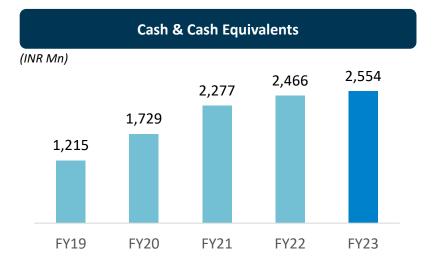


# **Sustainable Cash Generation & Increasing Return Ratios**



FY23

FY22



 RoCE Pre-Cash (%)

 30%
 33%

 30%
 38%

 25%

 5%

 5%

 5%

 5%

 5%

 5%

 5%

 5%

 5%

 5%

 5%

 5%

 5%

 5%

 5%

 5%

 5%

 5%

 5%

 5%

 5%

 5%

 5%

 5%

 5%

 5%

 5%

 5%

 5%

 5%

 5%

 5%

 5%

 5%

 5%

 5%

 5%

 5%

 5%

 5%

 5%

 5%

 5%

 5%

 5%

 5%

 5%

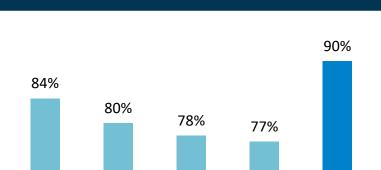
 5%

 5%

<

The Pioneers in Diagnostic Medicare...

ROCE (Pre-cash): PBIT ex Other income / (Total Assets – Cash – Current Liabilities)

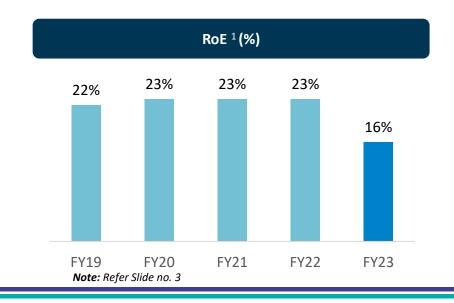


FY21

FY19

FY20

CFO / EBIDTA (%)



37

CFO = Cash flow from Operations



# Annexure





Particulars	FY23	FY22	FY21	FY20	FY19
Revenue from operations	4,592	4,624	3,767	3,388	2,926
Cost of materials consumed	589	715	571	439	405
Employee benefits expense	785	707	574	624	539
Other expenses	1,398	1,165	962	999	901
EBITDA	1,820	2,037	1,660	1,326	1,081
EBITDA %	39.6%	44.1%	44.1%	39.1%	37.0%
Other income	142	128	118	154	104
Depreciation and amortization expense	617	527	505	492	396
EBIT	1,344	1,638	1,274	988	789
Finance costs	209	165	152	154	135
Profit before Tax	1,135	1,474	1,121	834	653
Tax expenses	283	367	270	209	190
Profit after Tax before Minority Interest	852	1,107	851	625	463
Minority Interest	5.8	10	6	0	4
Profit after Tax	846	1,097	845	625	459
PAT %	18.4%	23.7%	22.4%	18.5%	15.7%
EPS – Basic (INR)	8.29	10.76	8.28	6.13	4.50

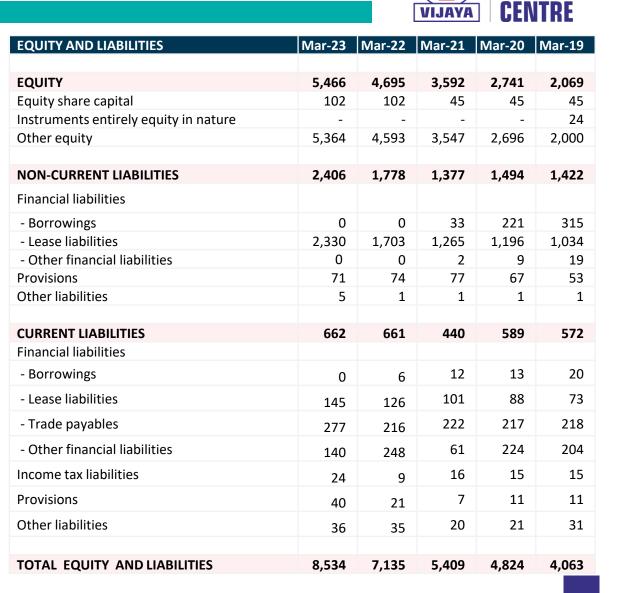
Note: Refer Slide no. 3

The Pioneers in Diagnostic Medicare...



## **Consolidated Balance Sheet**

Assets	Mar-23	Mar-22	Mar-21	Mar-20	Mar-19
NON-CURRENT ASSETS	5,777	4,436	3,022	2,959	2,689
Property, plant and equipment	2,940	1,966	1,358	1,398	1,437
Capital work-in-progress	271	341	82	93	27
Goodwill	53	53	53	53	69
Other intangible assets	22	14	6	10	7
Right of use asset	2,223	1,672	1,260	1,254	1,079
Intangible assets under development	6	1	12	4	-
Financial assets					
- Investments	0	0	0	0	0
- Other financial assets	90	75	122	55	43
Deferred tax assets	83	89	61	16	12
Income tax assets	2	2	6	9	8
Other assets	85	223	61	67	7
CURRENT ASSETS	2,757	2,698	2,388	1,865	1,374
Inventories	20	43	26	28	22
Financial assets					
- Investments	1390	542	276	547	688
- Trade receivables	95	98	64	80	91
- Cash and cash equivalents	242	110	67	556	96
- Bank balances other than Cash and cash	922	1 0 1 2	1,876	626	430
equivalents	922	1,813	1,070	020	450
- Loans		0	0	1	4
- Other financial assets	36	51	52	5	26
Other current assets	51	41	27	22	17
TOTAL ASSETS	8,534	7,135	5,409	4,824	4,063



The Pioneers in Diagnostic Medicare...

VIJAYA

DIAGNOSTIC





Particulars	Mar-23	Mar-22	Mar-21	Mar-20	Mar-19
Cash Flow from Operating Activities					
Profit before Tax	1,135	1,474	1,121	834	653
Adjustment for Non-Operating Items	683	572	534	492	431
Operating Profit before Working Capital Changes	1,818	2,046	1,655	1,326	1,084
Changes in Working Capital	90	-67	-46	-32	8
Cash Generated from Operations	1,908	1,979	1,609	1,294	1,092
Less: Direct Taxes paid	-262	-399	-312	-233	-187
Net Cash from Operating Activities	1,646	1,580	1,297	1,061	905
Purchase and construction of property, plant and building (net)	-1,248	-1,223	-312	-375	-591
Investments (net)	734	-127	-1,033	11	-314
Others	887	120	47	57	6
Cash Flow from Investing Activities	-1,096	-1,231	-1,298	-306	-898
Cash Flow from Financing Activities	-419	-306	-488	-295	-72
Net increase/ (decrease) in Cash & Cash equivalent	131	44	-489	460	-65
Cash & Cash Equivalents at the beginning of the period	110	67	556	96	161
Cash & Cash equivalents at the end of the period	242	110	67	556	96

#### **Cash and Cash Equivalents**

Particulars	Mar-23	Mar-22	Mar-21	Mar-20	Mar-19
Investments*	1,390	542	335	547	688
Cash and cash equivalents	242	110	67	556	96
Bank balances other than Cash and cash equivalents	922	1,813	1,876	626	430
Total	2,554	2,465	2,277	1,729	1,215

The Pioneers in Diagnostic Medicare...

(INR Mn)



# **Thank You**

#### For further information please contact:

Mr. Siva Rama Raju Head – Strategy & Investor Relations +91 99485 95555

sivaramaraju.v@vijayadiagnostic.in ir@vijayadiagnostic.in

www.vijayadiagnostic.com

Corporate Office : #6-3-883/F, FPA Building, Near Topaz Building, Punjagutta, Hyderabad-500082, Telangana, India.