

+91-11-48440050

info@hitechpipes.in

www.hitechpipes.in

November 14, 2022

To,

Manager,

National Stock Exchange of India Limited

Exchange Plaza, Plot No. C/1, G Block, BandraKurla Complex-Bandra (E), Mumbai-400051

NSE Symbol: HITECH

Listing Department,

**BSE Limited** 

PhirozeJeejeebhoy Towers, Rotunda Building, Dalal Street, Fort Mumbai- 400001

Scrip Code: 543411

Subject: Result Update Presentation

Dear Sir/ Madam,

In reference to the above captioned subject, please find enclosed herewith Result update presentation with respect to the Un-Audited Standalone and Consolidated Financial Results for the Quarter and Half Year ended September 30, 2022.

Kindly take the above information on record and oblige.

Thanks and Regards

For Hi-Tech Pipes Limited

OF HINTECH PIPES LIMITED

ARUN

Digitally signed by ARUN KUMAR KUMAR Date: 2022.11.14 13:58:10 +05'30'

runCkumary Secretary

**Company Secretary** 

Encl: As above

MS PIPES & HOLLOW SECTION | GC & COLOR COATED SHEETS | GI & GP PIPES | CR COILS & STRIPS

Hi-Tech Pipes Limited CIN: L27202DL1985PLC019750



Investor Presentation
H1FY23
NOVEMBER 2022

Assure sustainability

Be the reliable partner of environment

## Safe Harbour



This presentation and the accompanying slides (the "Presentation"), which have been prepared by **Hi-Tech Pipes Ltd.** (the "Company"), have been prepared solely for information purposes and do not constitute any offer, recommendation or invitation to purchase or subscribe for any securities, and shall not form the basis or be relied on in connection with any contract or binding commitment whatsoever.

This Presentation has been prepared by the Company based on information and data which the Company considers reliable. This Presentation may not be all inclusive and may not contain all of the information that you may consider material. Any liability in respect of the contents of, or any omission from, this Presentation is expressly excluded.

This presentation contains certain forward-looking statements concerning the Company's future business prospects and business profitability, which are subject to a number of risks and uncertainties and the actual results could materially differ from those in such forward-looking statements. The risks and uncertainties relating to these statements include, but are not limited to, risks and uncertainties regarding fluctuations in earnings, our ability to manage growth, competition (both domestic and international), economic growth in India and abroad, ability to attract and retain highly skilled professionals, time and cost over runs on contracts, our ability to manage our international operations, government policies and actions regulations, interest and other fiscal costs generally prevailing in the economy. The Company does not undertake to make any announcement in case any of these forward-looking statements become materially incorrect in future or update any forward-looking statements made from time to time by or on behalf of the Company.

# **Table of Content**

• Financial and Operational Highlights

Company Overview

• New Initiatives

• Strategic Focus & Future Prospects

• Historical Financial Performance

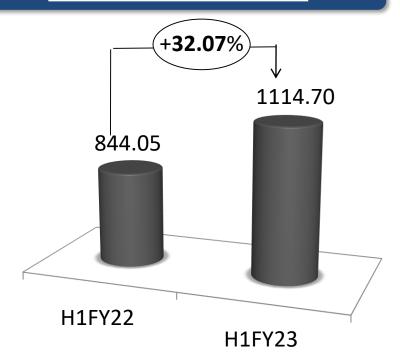
• Team Hi-Tech



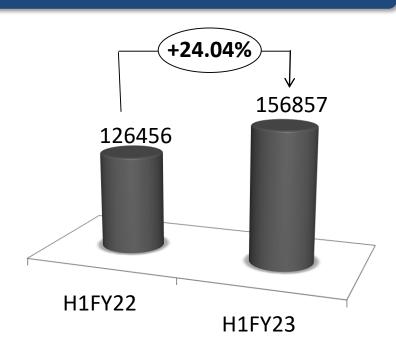
# H1FY23 Highlights



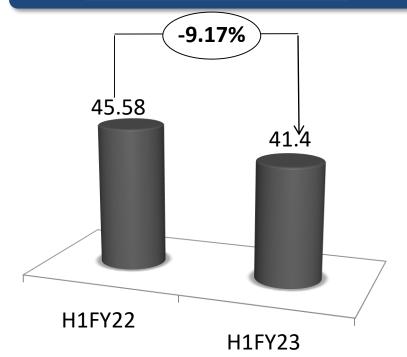
#### Revenue (Rs Crore)



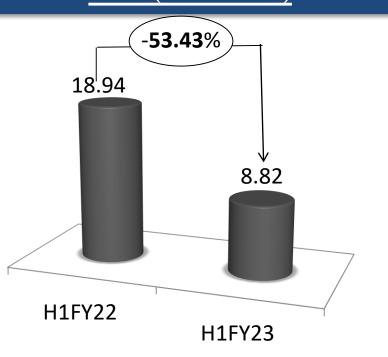
#### Sales Volume (MT)



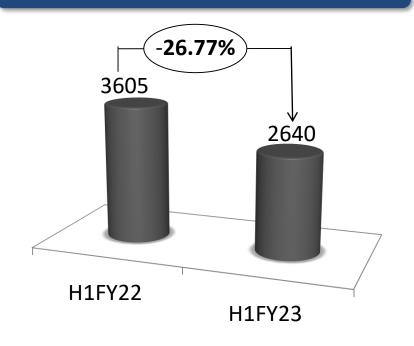
#### EBITDA (Rs Crore)



# PAT (Rs Crore)










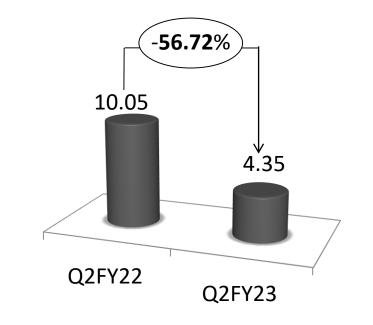
# Q2FY23 Highlights



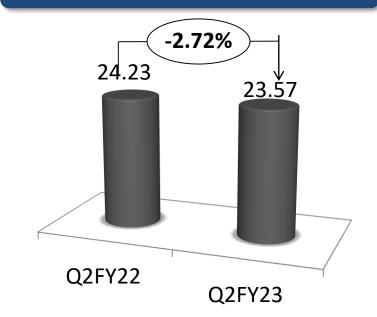
#### Revenue (Rs Crore)




#### PAT (Rs Crore)



#### EBITDA (Rs Crore)




#### Sales Volume (MT)





#### EBITDA Per MT (Rs)



# <u>Consolidated Profitability Highlights – H1 & Q2 FY23</u>



Particulars (Rs crore)	Q2 FY23	Q2 FY22	Y-o-Y %	Q1 FY23	Q-o-Q %	H1 FY23	H1 FY22	Y-o-Y %	FY22
Total Income from Operations	598.52	460.79	29.89%	516.17	15.95%	1114.70	844.05	32.07 %	1878.85
Raw Materials	549.19	414.83	32.39 %	476.43	15.27%	1025.63	761.43	34.70%	1699.28
Employee Cost	6.56	5.85	12.14 %	5.62	16.73%	12.18	10.36	17.57 %	21.99
Other Cost	19.20	15.88	20.91%	16.29	17.86%	35.49	26.67	33.07 %	57.06
EBITDA	23.57	24.23	-2.72%	17.83	-32.19%	41.40	45.58	-9.17%	100.52
EBITDA Margin	0.04	0.05	-20.00%	0.03	33.33%	0.04	0.05	-20.00%	0.05
Other Income	0.87	0.08	987.50%	0.56	55.36%	1.45	0.21	590.48%	0.94
Depreciation	2.46	2.40	2.50%	2.45	0.41%	4.91	4.79	2.51%	9.66
Interest	9.72	8.18	18.83%	9.90	-1.82%	19.62	15.31	28.15%	36.47
Exceptional Items	6.52	-	NA	-	NA	6.52	-	NA	-
Profit Before Tax	5.76	13.73	-58.05%	6.03	-4.48%	11.79	25.69	-54.11%	55.33
Tax	1.41	3.68	-61.68%	1.55	-9.03%	2.97	6.75	-56.00%	15.00
Profit After Tax	4.35	10.05	-56.72%	4.48	-2.90%	8.82	18.94	-53.43%	40.33
Basic EPS (in Rs.)	3.54	8.41	-57.91%	3.65	-3.01%	7.22	15.64	-53.84%	33.77

# Balance Sheet Highlights – H1 & Q2 FY23


Н	i-TCCH
	STEEL PIPES

Particulars (Rs. Lakhs)	Consolidated			
	As at Sept 30,	As at March 31,		
	2022	2022		
	Unaudited	Audited		
II. Equity & Liabilities				
(1) Shareholder's Funds				
(a) Equity Share Capital	1,227.11	1,227.11		
(b) Other Equity	25,455.23	24,634.79		
Total Equity	26,682.34	25,861.90		
(2) Non-Current Liabilities				
a) Financial Liabilities				
(i) Borrowings	11,934.65	14,687.33		
(ii) Other Financial Liabilities	92.88	104.64		
(b) Provisions	95.92	95.92		
(c) Deferred Tax Liabilities (Net)	1,956.05	1,835.44		
Total Non Current Liabilities	14,079.50	16,723.33		
3) Current Liabilities				
a) Financial Liabilities				
(i)) Borrowings	20,263.92	21,762.13		
(ii) Trade Payables	10,923.94	7,966.06		
(iii) Other financial Liabilities	3,808.53	2,989.17		
b) Other Current Liabilites	501.09	312.71		
(c) Provisions	687.11	408.95		
(d) Current Tax Liabilities (Net)	59.15	907.77		
Total Current Liabilities	36,243.75	34,346.79		
Total Liabilties	50,323.24	51,070.12		
Total Equity & Liabilities	77,005.58	76,932.02		

	=	=STEEL PIPES=
Particulars (Rs. Lakhs)	Cons	olidated
	As at Sept 30, 2022	As at March 31, 2022
	Unaudited	Audited
I. ASSETS		
(1) Non-Current Assets		
(a) Property, plant & Equipment	23,558.15	23,895.42
b) Capital work in progress	5,347.73	2,896.64
c) Intangible assets	2.00	2.00
d) Financial Assets		
i) Investments	0.02	0.03
ii) Loans	474.38	437.77
(e) Other non-current assets	940.52	663.01
Total Non Current Assets	30,322.80	27,894.87
(2) Current Assets		
(a) Inventories	21,630.22	25,940.70
b) Financial Assets		
(i) Trade receivables	19,636.96	16,741.14
(ii) Cash and cash equivalents	176.52	90.33
(iii) Bank Balance	1,686.87	1,617.08
(c) Other current assets	3,552.21	4,647.90
Total Current Assets	46,682.78	49,037.15
Total Assets	77,005.58	76,932.02

# Cash Flow Highlights – H1FY23





PARTICULARS		Consolidated ende	· ·	Standalone For the year ended		
		30.09.2022	31.03.2022	30.09.2022	31.03.2022	
<b>A.</b>	NET CASH FLOW FROM THE OPERATING ACTIVITIES	9371.14	949.99	4380.48	1189.07	
В.	NET CASH FLOW FROM INVESTMENT ACTIVITIES	(2135.27)	(4608.83)	(1888.45)	(4121.52)	
C.	NET CASH FLOW FROM FINANCING ACTIVITIES	(7149.68)	3685.77	(2415.40)	2944.52	
	ncrease/ (Decrease) Changes in Cash ash Equivalent (A+B+C)	86.19	26.93	76.62	12.07	

#### **OPERATIONAL HIGHLIGHTS**



The Company has commenced the Trial Run of COLOR COATING LINE at its SKD Facility under the brand name "Hi-Tech Color Star" - Value Added Product.

Revenue from operations grown by 32% to Rs.1114.70 Crore as compared to Rs. 844.05 Crore in H1 FY22 and by 30% to Rs. 598 Crore to Rs. 461 Crore in Q2FY22; led by higher sales volume and better sales realisation.

Recorded Highest Sales Volume of 85.5 thousand tonnes as compared to 64.7 Thousand tonnes in Q2FY22, an increase of 32%.

Overall sales volumes increased by 24% to 1.56lac tonnes as compared to 1.26lac tonnes in H1 FY22; led by better demand for steel tubes and structural steel products

EBITDA/ton decline by 27% to Rs.2640 in H1 FY23 vs. Rs.3605 in H1FY22 and by 26% to Rs.2760 in Q2FY23 vs. Rs.3742 in Q2FY22

New Working Capital Days has improved from 66 days in FY 22 to 50 days in H1 FY23

Debt Equity Ratio has improved from 1.34x in FY 21 to 1.21x in H1 FY22

The management measures expected credit losses on an OEM Customer, who had defaulted in its payment. Its operations have also been discontinued and recently moved to liquidation process through NCLT. Therefore, expected credit loss of Rs.6.51 crores and onetime provisioning has been done during this quarter ended 30th September, 2022. This has impacted the profitability of the Company and consequently effected margins.

# **COMPANY OVERVIEW**

#### 2012-2016

Sikanderabad Unit –II facility commenced for manufacture 'Steel **Tubes & Hollow** Sections'

Started commercial production of 'Steel **Tubes & Hollow** Sections' at the Sanand (Gujarat) Unit-III

Listed on the NSE-**SME** 





# 2001-2010

Installation of 'Hot-Dipped Galvanizing' facility

Commenced production of 'Metal Beam Crash Barriers'

Initiated production of 'Hollow Sections and **Solar Mounting** Sections'

#### 2019-2021

Started Colled Rolling expansion project for wider product of HRoP, CRCA, CRFH, GPGC

Commenced Khopoli, Maharashtra facility of 80,000 MTPA – Unit V



#### 2021-2022

- Started Continuous **Galvanizing Line** at Sikandarabad Unit
- Listing of Company at BSE.



#### 2017-2019

Commenced operations at Hindupur (Andhra Pradesh) Unit IV

Modernized the 'Cold Rolling Plant' at Sikandrabad unit

Started 'Tube Mill No. 3' at Sanand

Migrated to **NSE Main Board** in May 2018





**Consistent Growth and Innovation Over the 35 Years** 

#### 1988-1996

Commenced Manufacturing 'MS pipes' at Sikanderabad unit-1

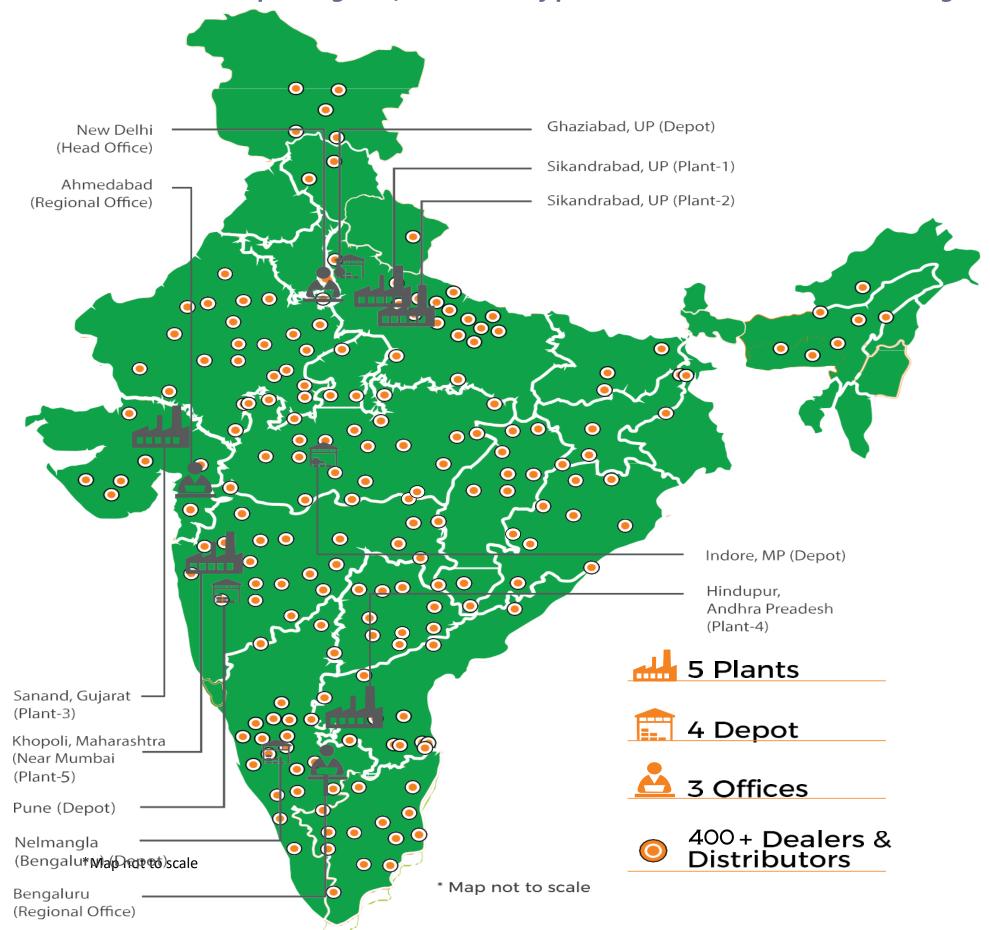
Started manufacturing Cold Rolled Coils' and strips



#### ...with Strategic Locations for a Pan-India Presence and Distribution



Encompassing 580,000 MTPA of production ambience and a strong network of 400+ Dealers & Distributors Pan India

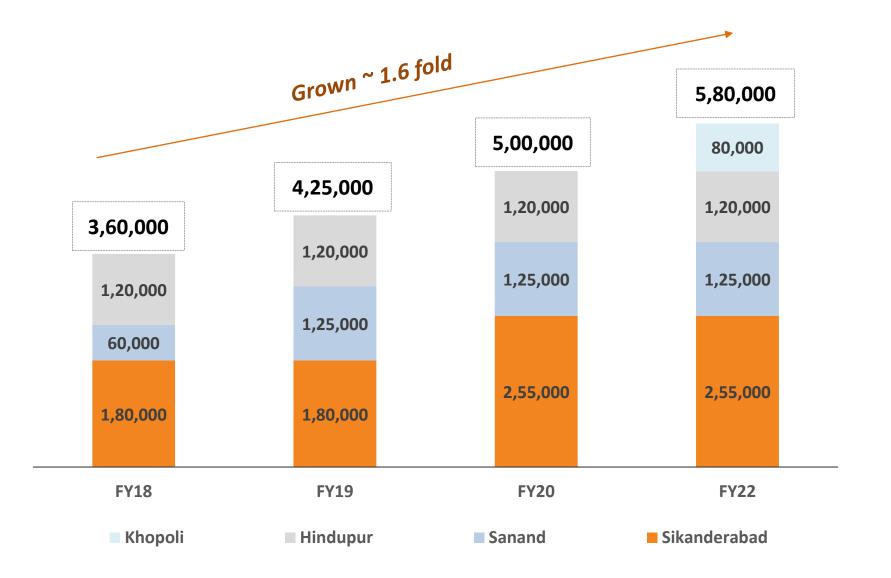


Plant Location	Capacity (MTPA)	Product Portfolio
Sikandrabad, UP	2,55,000	MS Steel Pipes, Hollow Sections, GI Pipes, Cold Rolled Coils & Strips, GP Coils, GC Sheets, Crash Barriers, Color Coated
Sanand, Gujarat	1,25,000	MS Steel Pipes, Hollow Sections & GP Pipes
Hindupur, AP	1,20,000	MS Steel Pipes, Hollow Sections, GI Pipes & GP Pipes
Khopoli, Maharashtra	80,000	MS Steel Pipes & Hollow Sections, CR Pipes, GP pipes
Total	5,80,000	Diversified Range

#### Continued Investment in Building Competencies to Cater to Demand...



# Enhancing Capacities Year-on-Year (Metric Tonnes per Annum)





One of the India's leading manufacturer of Steel Pipes with **presence in more than 5,000 retail stores** 



Continuously enhancing manufacturing capabilities while diversifying into various product categories



Setting-up new manufacturing facilities at strategic location to **strengthen Pan-India presence** 



Recently commenced a **new Colour Coating Line** (CGL) at Sikandrabad, U.P.



Range of **diversified product portfolio** in pipes and strips as per the need of customer.


# **Our Manufacturing Facilities**



Sikandrabad, Uttar Pradesh Unit-1



Sikandrabad, Uttar Pradesh Unit-2



Hindupur, Andhra Pradesh



Khopoli, Maharashtra




Sanand, Gujarat



## **Hi-Tech Pipes** | Capabilities Built So Far...





**Built Core Strength** 

Installed Capacity

5,80,000 MTPA

5 Plants across 4 states

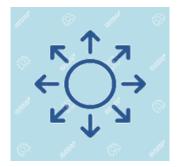
**Diversified Presence** 

Business Experience

35+ years

**Employees** 

~1,150+



**Strong Distribution** 

Dealers & Distributors

400+

SKUs

590+

**Contractor Consumers** 

100+

**OEM Customers** 

160+



Product Innovation

**Strong Brands** 

12

Products availability

**Across 17 States** 

**Credit Ratings** 

**A- Long Term** 

**A1- Short Term** 

Value added Products

**50**+



Strong Financial Performance

**Net Sales** 

+16% CAGR\*

**EBITDA** 

+13% CAGR\*

PAT

+17% CAGR\*

Net Worth

+22% CAGR\*


<sup>\* 5</sup> year CAGR from FY18-FY22

# Widening and Deepening the Product Range for Diversified Applications






**Coated Products** 



ERW & GI/GP Steel Tubes & Pipes



...Making Hi-Tech a One-Stop Shop for a wide range of sectors

**Poly Houses** 

Borewell

Railings & Windows

Metro Stations Scaffolding, Highways

Airports, Prefab Sheds

Steel

Flat

**Tubes** 

and

**Steel Pipes** 

# Product: GI Pipes Application: Borewell, Water, Agriculture































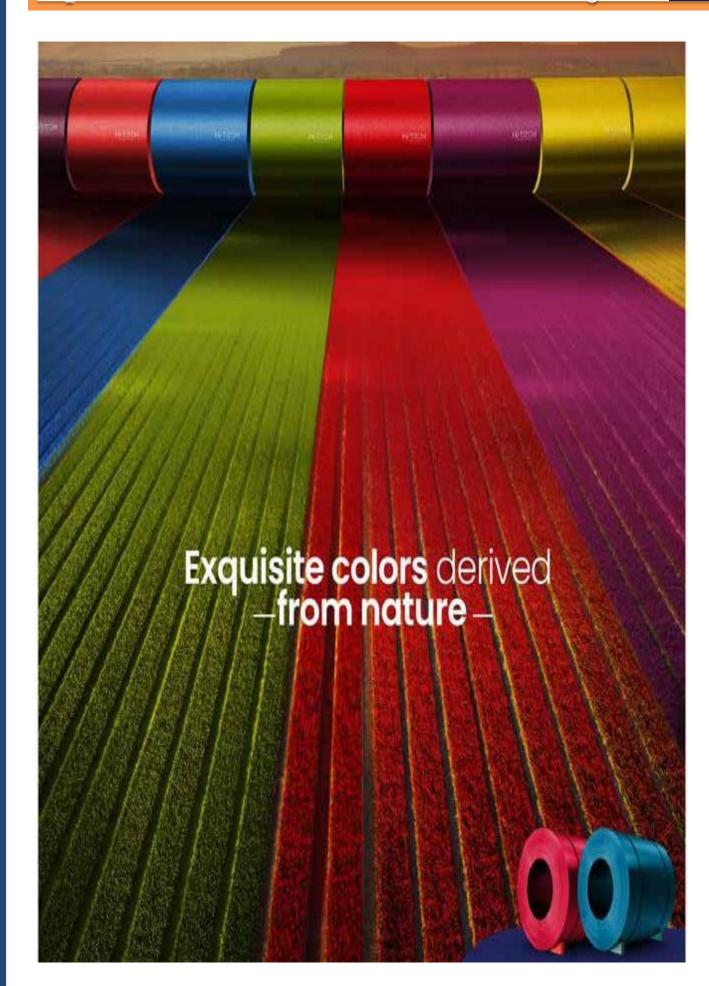
(HI-TECH PIPES LIMITED HAS BECOME 3<sup>RD</sup> PLAYER IN NORTH INDIA HAVING FULLY INTEGRATED FACILITY FOR MANUFACTURING FROM HR COIL TO COLOR COATED COIL)





## Update on Colour Coated Coil Project- Commenced the Trial Run of Color Coating Line





#### **KEY FEATURES:**

- Forward integration to our existing Cold Rolling and Continuous Galvanizing Line facility
- Value Added Product for the Company
- Increase in overall capacity utilization of existing facilities
- Enhanced value creation
- Strong demand specially in hilly areas
- Thermal friendly and all-weather toughness
- Cost effective & aesthetic
- Applications: Warehouses, Industrial Sheds, Households, Infrastructure, Bus Body, Metros,, Railway Stations, Hilly Areas etc.

# **APPLICATIONS OF COLOUR COATED SHEETS**





- Industrial Roofing







- Garden Building

- Construction Backyard

- Household Roof Top



# OUR COLOR COATING LINE FACILITY AT SKD.









# Hi-Tech Pipes- Large Dia Pipe Mill, Makhiyav








The Company is commissioning the Large Dia Pipes Project at its strategic location of Makhiyav, Sanand.

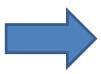
#### **KEY FEATURES OF THE PROJECT:**



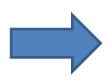
Green Field setup at Makhiyav, Sanand, Ahmedabad mainly to Cater West India and Export Market.



Entry into Large Dia segment within (8 to 16 inches) round pipes for Water, Infrastructure, Oil & Gas Segment.



With addition of this facility of 60,000 MT P.A. Capacity, Company shall be able to enlarge its product basket from ½ to 16 inches.



These specialised pipes are in high demand and also contribute more margins which shall increase the overall EBIDTA per ton of the Company.

#### LDP/3LPE/API PROJECT AT MAKHIYAV, GUJARAT – "APPLICATIONS OF PROJECT"





- **➤ Water Transmission**
- **≻**City Gas Distribution
- **≻Oil Distribution**
- **➤** Construction Sector






**≻** Mechanical

**Engineering** 

- **Energy**
- **≻** Chemical &

**Petrochemical** 



## **Social Media Campaign Update**



# WEARE SOCIAL NOW

#### **ACTIVE LINKS OF SOCIAL MEDIA PLATFORMS OF HI-TECH PIPES**



https://instagram.com/hitechpipesofficial?igshid= YmMyMTA2M2Y=



https://www.facebook.com/hitechpipesindia/



https://youtube.com/channel/UCg3lYD8G4 gvBuQGD1wkesDw



https://www.linkedin.com/company/hitech-pipes-official/



https://twitter.com/hitech\_pipes?t=dwL5d4cpJdJxX9GZXEyA-A&s=08

# **Strategic Focus & Future Prospects**



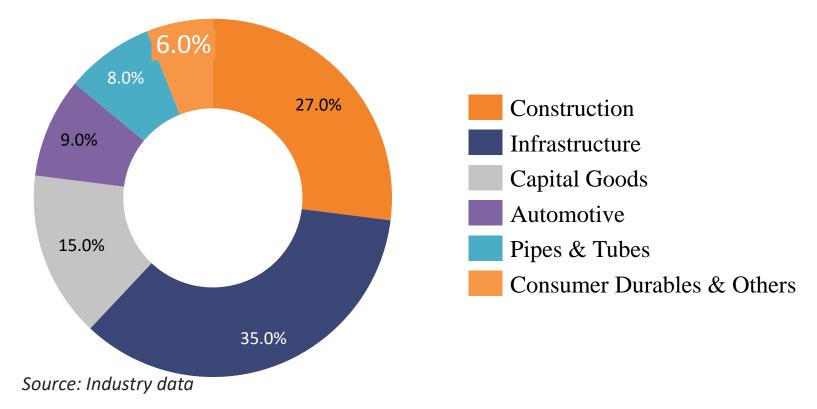
#### **Huge Opportunity in the Indian Steel Pipes & Tubes Industry**

#### **Indian Steel Pipes & Tubes Industry**

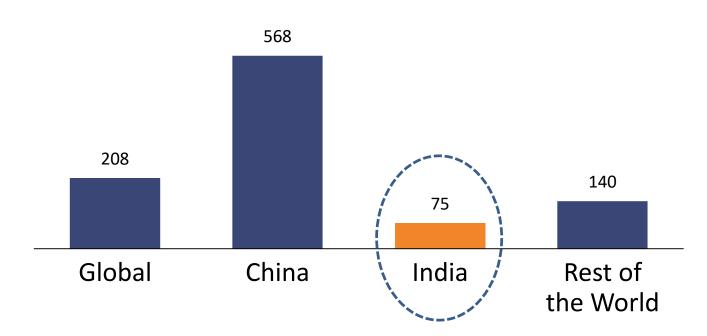
- Market Size: ~Rs 500 billion (~8% of total domestic steel market)
- **Total Domestic Consumption**: ~8.5 million tonnes (FY21)
- Growth Rate last 5 years: 6-7% CAGR
- Growth Rate expected next 5 years: 8-9% CAGR
- **Demand Drivers:** Water transportation, Oil & Gas pipeline, Infrastructure,

Agriculture & Irrigation, Housing etc.

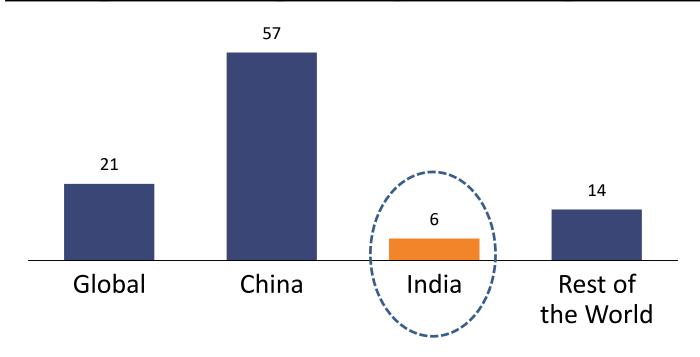
#### **Sector wise Consumption Break-Up**



#### Per Capita Consumption (Kgs) - Steel



#### Per Capita Consumption (Kgs) – Steel Pipes & Tubes



#### Huge demand from various sectors aided by Government Schemes





#### **Infrastructure & Housing**

- Urban development program Smart cities, Amrut Scheme,
   Hriday, National Infrastructure Pipeline (NIP)
- Growing vertical mode of development increased spending on Skyscrapers
- Increasing Warehousing demand due to rapid digital transformation
- Rapid Urbanization in Tier II & III cities rising construction of G+20 structures, Green building norms & Rural Housing scheme (PMAY-G)



#### **Defence**

 Major application of Structural Steel in the manufacturing of equipments for Indian Defence Forces



#### **Airports**

• 'Udan' Scheme: GOI plans to open 100 Airports by 2025 with an investment of Rs. 1 trillion



#### **Railways Infrastructure**

- Investment of ~ Rs. 50 Lakh Crores by 2030 for redevelopment of ~400 stations and build 4 new freight corridors
- Bullet train Project , National Rail Cooridor



#### **Water Supply**

- 'Nal se Jal' scheme to offer piped water to every rural house by 2024 with outlay of Rs 3.5 lac crore
- UP Jal Nigam



#### Agriculture

- Micro Irrigation target to reach 100 lakh hectares in 5 five years
- **Poly House** Future of Farming High Subsidy



#### Oil & Gas

- 4 mn mt of estimated demand for pipes
- City Gas Distribution
- One Nation, One Gas Grid- Expanded by 17,000 KM to 34,500 km by 2025



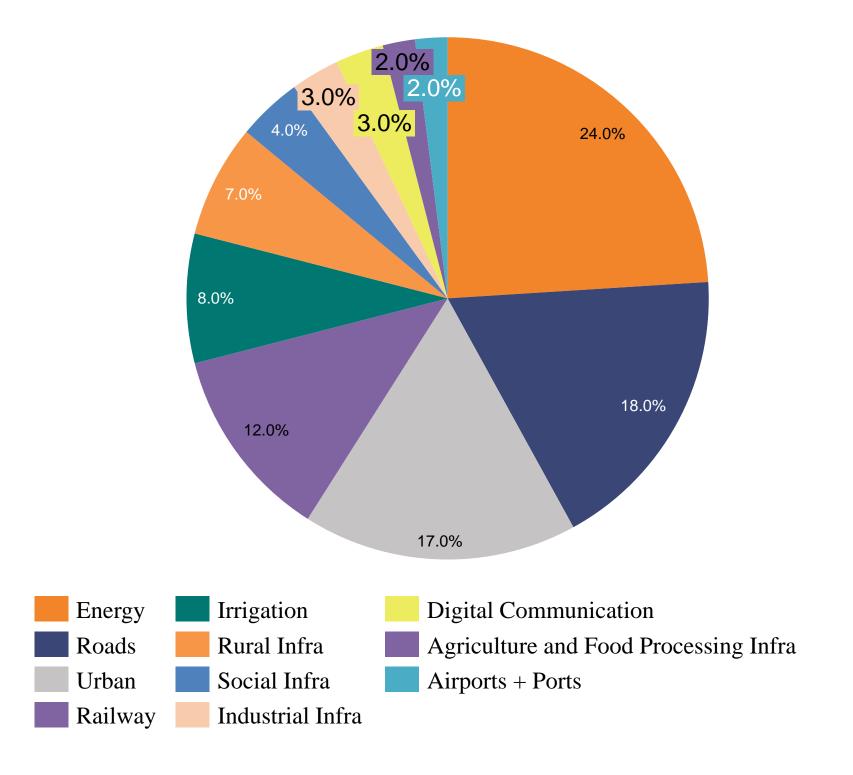
#### Solar

• Future of Power Generation – exponential growth

# Big Push on demand recovery backed by Government Capex revival



Indian government to incur capex of Rs 111 lakh crore for infrastructure development under NIP (National Infrastructure Pipeline) over FY20-25E



- 24% of this will go towards **Energy sector**, a big demand driver of steel pipes and tubes
- More than 60% of the total capex will go towards roads, urban infrastructure, railways, irrigation, and rural infrastructure; these sectors are major consumer of steel
- Smart cities, Amrut, Hriday are the key Urban development programs
- Increasing Warehousing demand is expected due to rapid digital transformation
- Rapid Urbanization in Tier II & III cities rising construction of G+20 structures, Green building norms & Rural Housing scheme (PMAY-G)
- The **Government schemes** such as Housing for All" by 2022, "Nal se Jal" by 2024 (with outlay of Rs 3.5 lac crore), project AMRUT & Swachh Bharat Mission, National Rural Drinking Water Programme
- Under the 'Udan' Scheme, GOI plans to open **100 Airports by 2025** with an investment of Rs. 1 trillion
- Investment of ~ Rs. 50 Lakh Crores by 2030 for redevelopment of ~400 stations and build 4 new freight corridors
- Replacement of Ageing Pipes India's traditional piping system used in the cities and buildings are getting older and corroded, reducing its stability. Therefore, in near future there is expected to be a great overhaul of the entire piping system



# Focus on New Value Added products, Strengthening Distribution Network

#### **Expanding Value-Added Products**



- Focus on expanding share of value-added products
- With recent capacity expansions, strengthening our base in the Western & Southern market where there is a higher demand for value-added galvanized pipes
  - New value-added products like "Color Coated Coils", "GP/GC"

#### **Building Brand Identity**



- Continue to expand the Brand Portfolio to establish strong product recall value which will enable in gaining further market share
- As on date, the Company is having its 12 STRONG BRANDS in the market.

#### **Strengthening Distribution Network**



- Focus on enhancing the distribution network to help marketing of wide-rage of product portfolio and improving after sales service
- Network comprises more than 400 distributors and dealers, and 590+ SKUs spread across India.
- Regularly organised Dealers & Distributors meet on PAN India Basis.

#### **Customer Centric Approach**



 Continue to be an application based, One-Stop Solution provider with a widerange of value-added and customized products

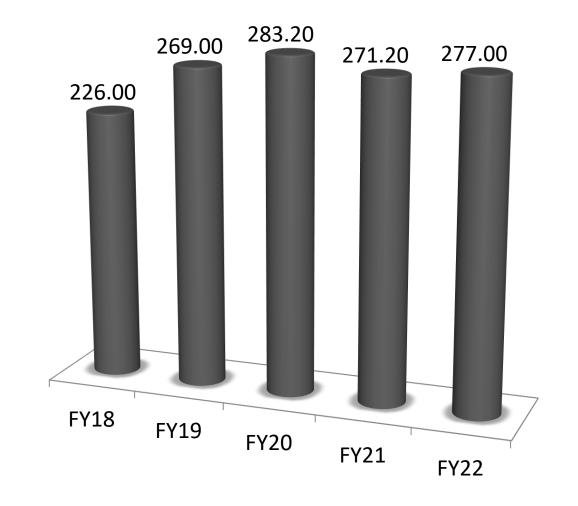
#### HISTORIC FINANCIAL PERFORMANCE

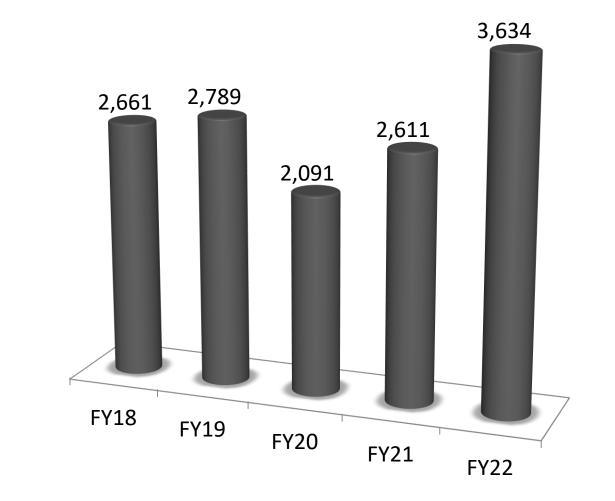


# **Key Performance Highlights**

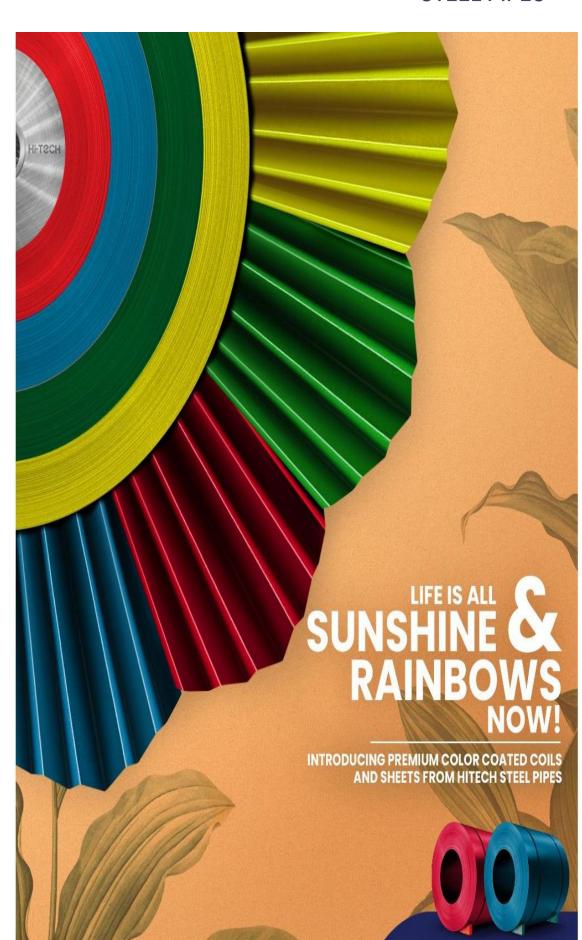
#### Volume ('000 MT)

#### **EBITDA Per Metric Ton**

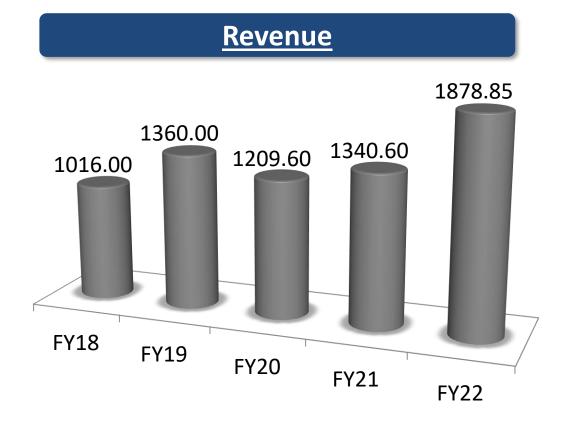




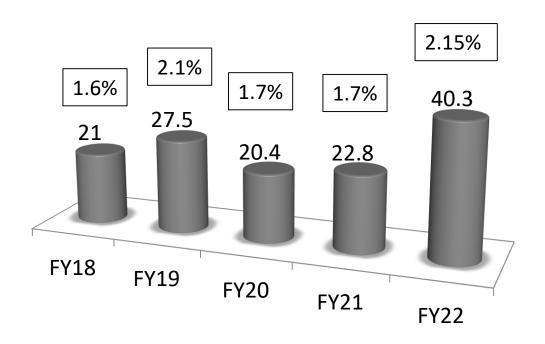
EBITDA/ton improved sharply in FY22 led by improvement in sales realization; Increase in contribution from Value Added Products leading to better realizations







#### PAT & PAT Margin %

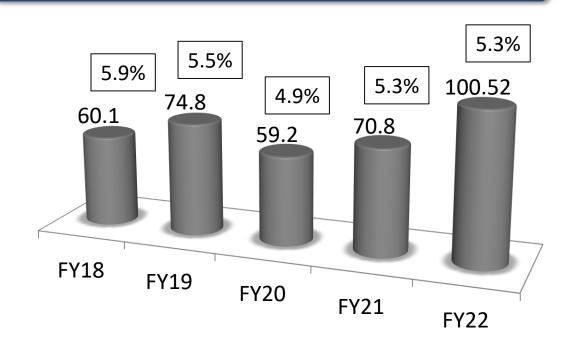


# Colours to suit your **Ambience**

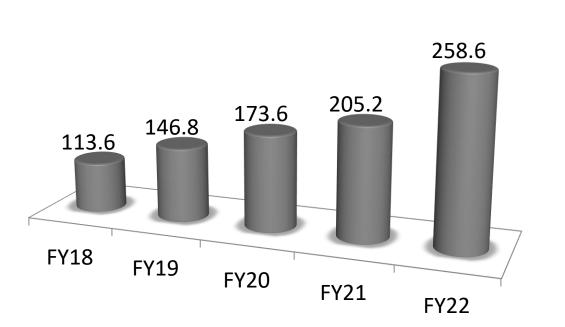




#### EBITDA & EBITDA Margin %



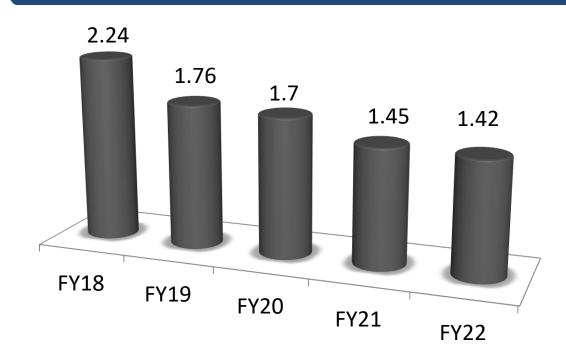
#### **Networth**



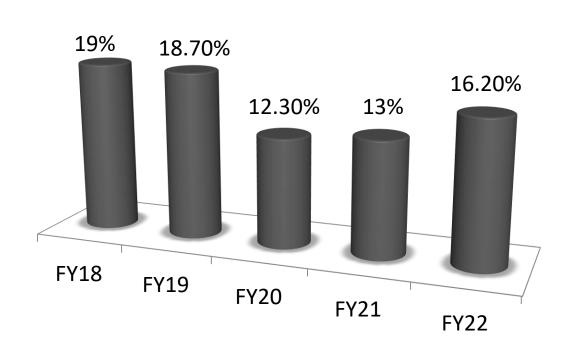
# **Key Financial Ratios**



#### **Debt/ Equity (x)**

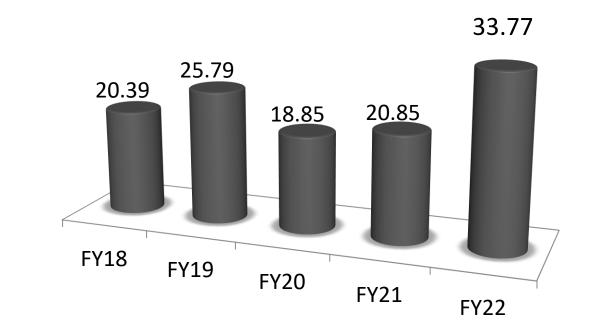


#### **Return on Capital Employed %**

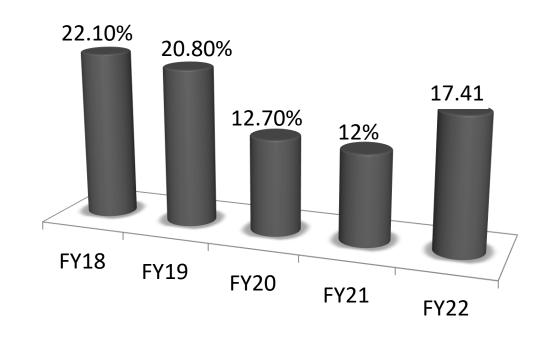




#### EPS (Rs.)



#### **Return on Equity %**



# Consolidated P&L – Last 5 Years

Hi	-TSCH
=S	TEEL PIPES

Particulars (Rs crore)	FY18	FY19	FY20	FY21	FY22
Total Income from Operations	1,015.7	1,360.4	1,209.6	1,340.6	1878.84
Raw Materials	913.3	1,236.4	1,095.4	1,210.2	1699.28
Employee Cost	12.1	13.7	17.8	18.8	21.98
Other Cost	30.1	35.6	37.2	40.8	57.07
EBITDA	60.1	74.8	59.2	70.8	100.52
EBITDA Margin	5.92%	5.50%	4.90%	5.28%	5.00%
Other Income	1.3	1.4	1.2	0.8	0.93
Depreciation	4.0	5.3	6.6	8.3	9.66
Interest	27.4	29.9	30.0	32.3	36.47
Profit Before Tax	30.0	41.0	23.9	31.0	55.32
Tax	9.0	13.6	3.5	8.2	15.00
Profit After Tax	21.0	27.5	20.4	22.8	40.32
Basic EPS (in Rs.)	20.39	25.79	18.85	20.85	33.77






# **Historical Consolidated Balance Sheet**

Particulars (Rs crore)	Mar- 19	Mar- 20	Mar- 21	Mar- 22
Equity	146.8	173.6	205.2	258.61
Equity Share Capital	10.7	10.9	11.2	12.27
Other Equity	136.1	162.7	194.0	246.34
Non Current Liabilities	84.7	102.7	133.1	167.23
Financial Liabilities				
Borrowing	71.7	89.0	116.2	146.87
Other Financial liabilities	0.9	0.82	0.8	1.05
Provisions	0.6	1.0	0.9	0.96
Deferred Tax Liabilities (Net)	11.4	11.9	15.2	18.35
Current Liabilities	273.7	291.5	261.0	343.47
Financial Liabilities				
Borrowings	186.5	206.5	178.9	217.62
Trade Payables	59.1	56.1	49.2	79.66
Other Financial Liabilities	14.8	17.3	22.7	29.89
Other Current Liabilities	5.1	5.4	3.2	3.13
Provisions	3.8	5.4	4.2	4.09
Current Tax Liabilities (Net)	4.3	0.8	2.8	9.08
Total	505.2	567.8	599.3	769.32

Particulars (Rs crore)	Mar- 19	Mar- 20	Mar- 21	Mar- 22
Non-current Assets	177.4	209.0	241.8	278.95
Property, Plant and Equipment	169.1	173.0	202.5	238.95
Capital Work in Progress	3.7	29.4	29.9	28.97
Other Intangible asset	0.1	0.0	0.0	0.02
Financial Assets				
Loans	2.9	3.6	4.2	4.38
Other Non Current Assets	1.6	3.0	5.3	6.63
<b>Current Assets</b>	327.8	358.7	357.5	490.37
Inventories	151.2	178.8	188.5	259.41
Debtors	137.4	137.3	120.6	167.41
Cash & Cash Equivalent	0.8	0.7	0.6	0.90
Bank Balance	15.2	18.0	16.3	16.17
Other Current Assets	23.2	23.9	31.5	46.48
Total Assets	505.2	567.8	599.3	769.32





#### **Team HI-TECH: Board of Directors**





#### Mr. Ajay Kumar Bansal Chairman & Managing Director

- An Industry stalwart with over 37 years of experience in the steel industry
- Chairman of the FII (Steel tube Panel); Represented industry at various National & International forums
- Played an instrumental role in the Company's expansion over the years



# **Mr. Anish Bansal Whole-Time Director**

- B.Sc. (Economics ) in Banking & Finance graduate from the Cardiff University, England, with over 13 years of experience in Business Development & Administration
- His area of expertise includes corporate finance, strategy, marketing, product development, project implementation, international trade and finance along with other corporate matters



Mr. P.K. Saxena
Non-Executive
Independent Director
Member-CAIIB



Mr. Vivek Goyal
Non-Executive
Independent Director
Practicing CA



Mr. Mukesh Kumar Garg
Non-Executive
Independent Director
Ex-Railway IRSE Officer



Mrs. Neerja Kumar
Non-Executive
Independent Director
Ex-Banker

#### ...Leading to Long Standing Relationships with Marquee Clientele..















































# Marquee Projects which used Hi-Tech Products



Crash Barrier at Yamuna Expressway



Curtain Walling Structure at Mumbai Int'l Airport



Toll Plaza at

Bandra-Worli Sea Link



Fire Fighting Pipes at **Seven Hills Hospital** 



Grandstand Roofing at **Buddh Int'l Circuit** 

# ... Validated by Quality Certifications and Client Awards
























For Further Information, Please Contact:

Mr. Anish Bansal, Whole Time Director <a href="mailto:info@hitechpipes.in">info@hitechpipes.in</a>

For more details please visit

www.hitechpipes.in

Arun Kumar, CS & Compliance Officer
<a href="mailto:cs@hitechpipes.in">cs@hitechpipes.in</a>