

ACL:SEC:

July 25, 2019

BSE Limited,	National Stock Exchange of India Ltd.,
Phiroz Jeejeebhoy Towers,	Plot No.C/1 'G' Block
Dalal Street, Mumbai – 400 023	Bandra – Kurla Complex
corp.relations@bseindia.com	Bandra East,
	Mumbai 400 051
	cmlist@nse.co.in
Deutsche Bank	Societe de la Bourse de Luxembourg,
Trust Company Americas	Avenue de la Porte Neuve
Winchester House	L-2011 Luxembourg,
1 Great Winchester Street	B.P 165
London EC2N 2DB	"Luxembourg Stock Ex-Group ID "
Documents <ctas.documents@db.com< td=""><td><ost@bourse.lu< td=""></ost@bourse.lu<></td></ctas.documents@db.com<>	<ost@bourse.lu< td=""></ost@bourse.lu<>

Dear Sir,

Sub: Investor Presentation on the Financial Results for the quarter and half year ended June 30, 2019

Pursuant to Regulation 30 of SEBI (Listing Obligations and Disclosure Requirements) Regulations 2015, please find enclosed the Investor presentation on financial results for the quarter and half year ended June 30, 2019.

Kindly take the same on record.

Thanking you,

Yours faithfully, For Ambuja Cements Limited

Mayiu n. Cranshi

Rajiv Gandhi Company Secretary Membership No. A11263

AMBUJA CEMENTS LIMITED

Elegant Business Park, MIDC Cross Road 'B', Off Andheri Kurla Road, Andheri (E), Mumbai 400059. Tel.: 022- 4066 7000 / 6616 7000, Fax: 022 - 6616 7711 / 4066 7711. Website: www.ambujacement.com Regd. Off. : P. O. Ambujanagar, Taluka - Kodinar, Dist. Gir Somnath, Gujarat. CIN: L26942GJ1981PLC004717



Darlaghat Plant

Investor Presentation

25th July, 2019



Disclaimer / Safe Harbour

Cautionary statement regarding forward-looking statements

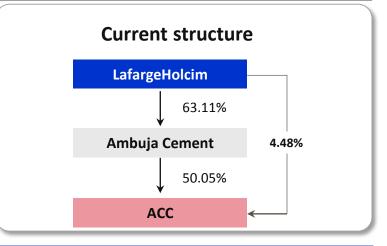
This presentation may contain certain forward-looking statements relating to Ambuja Cements Ltd. ("Ambuja", or "Company") and its future business, development and economic performance. These statements include descriptions regarding the intent, belief or current expectations of the Company, its subsidiaries and associates and their respective directors and officers with respect to the results of operations and financial condition of the Company, subsidiary or associate, as the case may be. Such forward-looking statements are not guarantees of future performance and are subject to known and unknown risks, uncertainties and assumptions that are difficult to predict. These risks and uncertainties include, but are not limited to (1) competitive pressures; (2) legislative and regulatory developments; (3) global, macroeconomic and political trends; (4) fluctuations in currency exchange rates and general financial market conditions; (5) delay or inability in obtaining approvals from authorities; (6) technical developments; (7) litigation; (8) adverse publicity and news coverage, which could cause actual development and results to differ materially from the statements made in this presentation. Company assumes no obligation to update or alter forward-looking statements whether as a result of new information, future events or otherwise. Any forward-looking statements and projections made by third parties included in this presentation are not adopted by the Company and the Company is not responsible for such third party statements and projections.

This presentation has been prepared by the Company based on information and data which the Company considers reliable, but the Company makes no representation or warranty, express or implied, whatsoever, and no reliance shall be placed on, the truth, accuracy, completeness, fairness and reasonableness of the contents of this presentation. This presentation may not be all inclusive and may not contain all of the information that you may consider material. Any liability in respect of the contents of, or any omission from, this presentation is expressly excluded.

This presentation and its contents are confidential and should not be distributed, published or reproduced, in whole or in part, or disclosed by recipients directly or indirectly to any other person.

Ambuja Cement (ACL): Leading cement company in India

- Pan India footprint with consolidated cement capacity of 63 mn tonnes
- Attractive geographical positioning
- Market leading brands with large network of dealers/retailers (trade sales >80% of total volume).
- Strong balance sheet with consolidated net cash in excess of INR
 62 bn



Ambuja's - Strategies in place to enhance value

- Q2'19 cement capacity utilization at 79%
- The addition of 4.6 mn tonnes of cement volumes from Greenfield integrated cement plant at Marwar Mundwa, Rajasthan will further strengthen our position in core markets of North and Gujarat.
- Commercial transformation: New and innovative premium product launches, focus on customer excellence and on margin management levers.
- To continue to optimize cost structure: Optimisation of fuel including alternative fuel journey, reduction in lead distance and savings in support process costs.

Ambuja Cements Ltd. is one of the leading cement companies in India. It is part of the LafargeHolcim Group, the world leader in the building materials industry, with a presence in 80 countries, and a focus on cement, aggregate and concrete. For three decades, Ambuja Cements has provided hassle-free home building solutions with its unique sustainable development projects and environment-friendly practices.

Conte	ents
-------	------

Performance Highlights

Performance Analysis

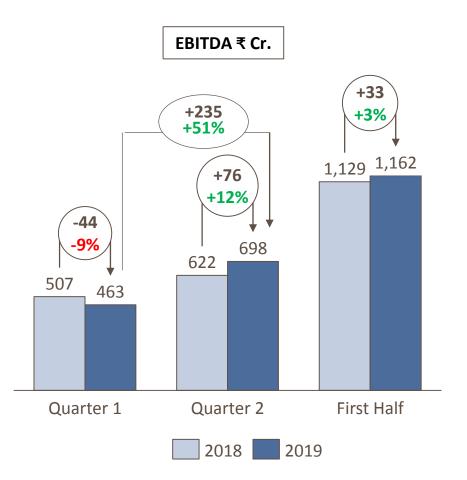
Standalone, Consolidated Financial Performance

Other New Initiatives undertaken in the Quarter



Performance Highlights

- Ambuja delivers a strong performance in Q2 2019 on account of accelerated cost saving actions especially by optimizing logistics costs, reducing raw material and fixed costs
- Increase in EBITDA by 51% QoQ & 12% YoY
- EBITDA margin at 24% up by 270 bps YoY

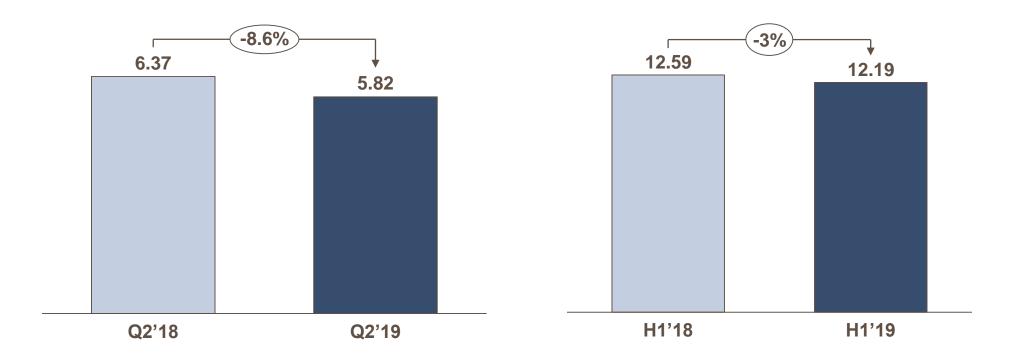


Performance Highlights				
Performance Analysis				
Standalone, Consolidated Financial Performance				
Other New Initiatives undertaken in the Quarter				



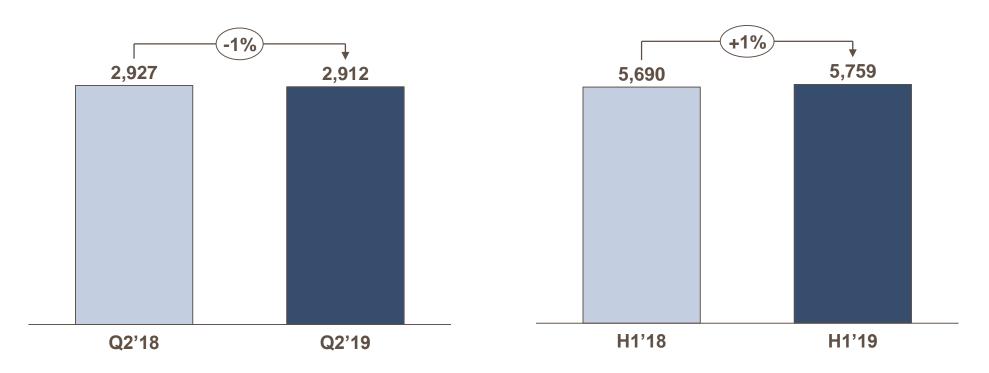
Cement Sales Volumes

Mn Tonnes



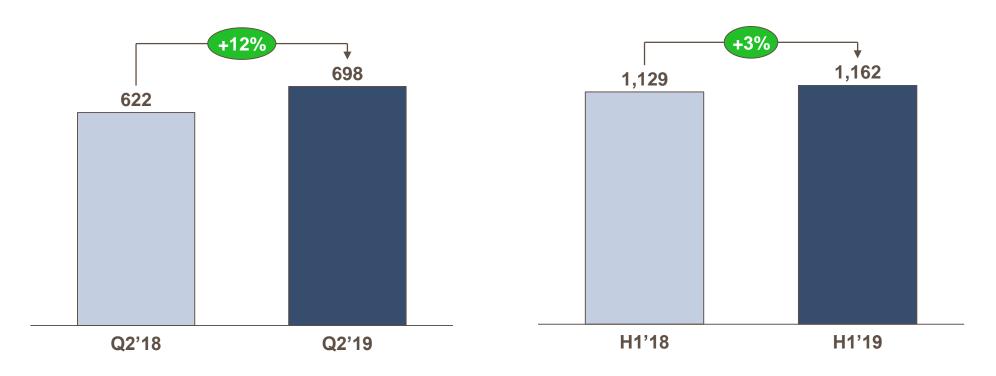
Cement demand was muted in the quarter ended June'19, as the pace of construction activities slowed down due to liquidity issues in the market

Net Sales



- Net Sales stood at ₹ 2,912 crore compared to ₹ 2,927 crore
 - Growth of premium products
 - Sold more in high contribution markets

EBITDA

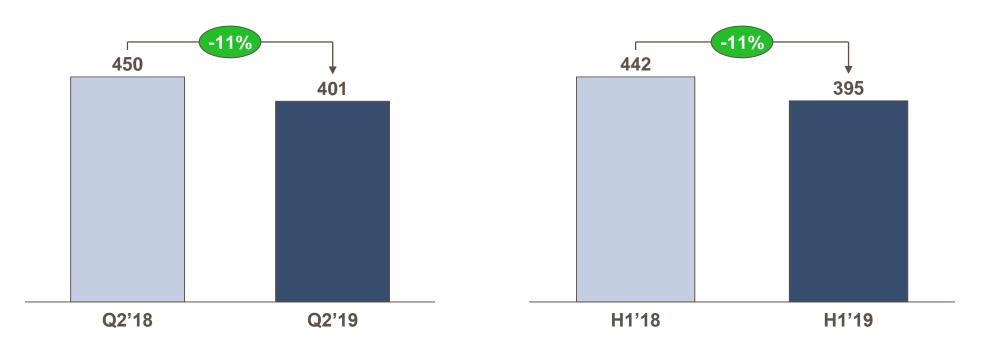


- Absolute EBITDA grows by 12% in Q2'19,
 - Higher realisations
 - Accelerated cost saving initiatives in key cost elements

Ambuja Cement

₹Cr

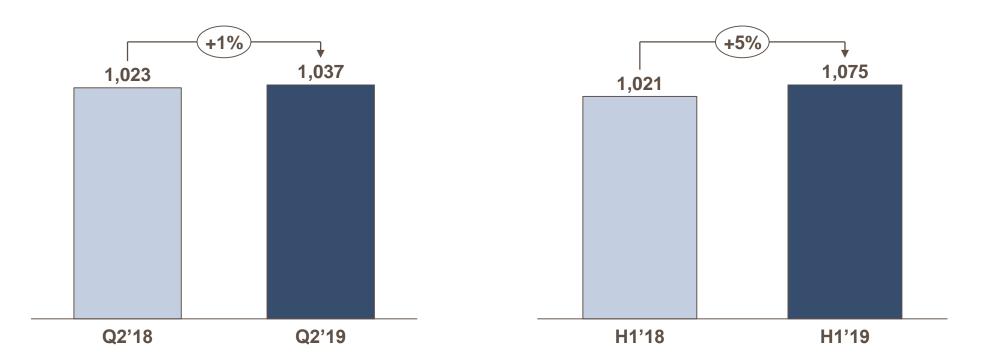
Raw Material Cost



- RM was lower in Q2'19 on account of
 - Reduced consumption of purchased Limestone
 - Reduced gypsum and fly ash rates

Ambuja Cement

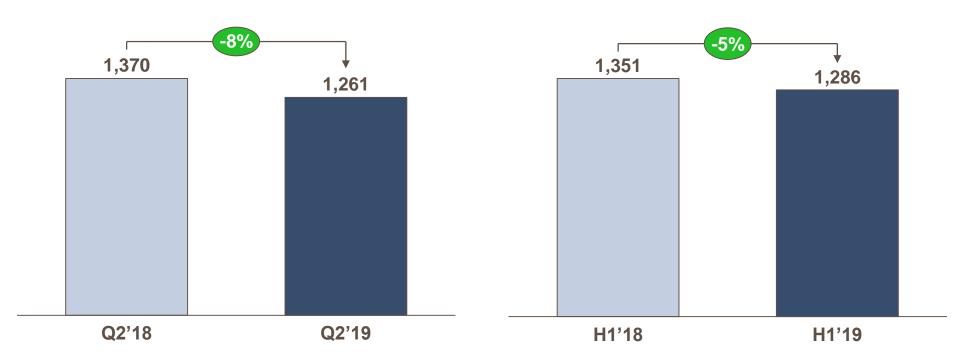
Power & Fuel Cost



 Power and Fuel costs sees a marginal increase on account of increase in fuel cost, however higher consumption of Alternative Fuels contained the increase

Ambuja Cement

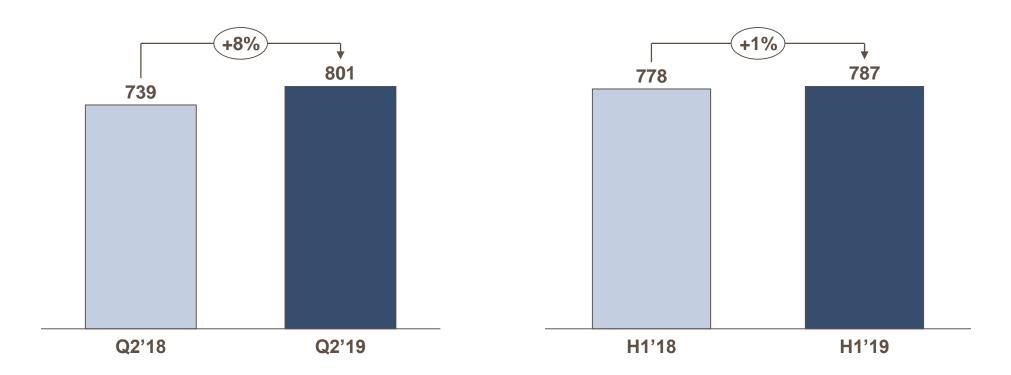
Freight & Forwarding Cost



- Freight & forwarding costs declined in Q2'19 on account of
 - Network optimization
 - Re-negotiations of contracts
 - Change in mode mix

Ambuja Cement

Other Expenses



Other expenses flat on absolute basis, however higher on a per tonne basis on account of operating leverage

Ambuja Cement

Performance	High	lights
-------------	------	--------

Performance Analysis

Standalone, Consolidated Financial Performance

Other New Initiatives undertaken in the Quarter



Standalone Results

₹ Cr

Particulars	Q2 2018	Q2 2019	Δ%	H1 2018	H1 2019	Δ%
Sales Volume MnT	6.37	5.82	-8.6%	12.59	12.19	-3.2%
NSP ₹ ton	4671	5030	7.7%	4617	4769	3.2%
Revenue from operation	3,017	2,978	-1.3%	5 <i>,</i> 880	5,906	0.4%
Other income*	191	58	-69.6%	242	298	23.1%
Total Income	3,208	3,036	-5.4%	6,122	6,204	1.3%
Total Expenses	2,395	2,280	-4.8%	4,750	4,744	-0.1%
Expenses ₹ ton	3,736	3,884	4.0%	3,758	3,870	3.0%
EBITDA	622	698	12.2%	1,129	1,162	2.9%
EBITDA margin %	21.3%	24.0%	2.7 рр	19.8%	20.2%	0.4 pp
EBITDA ₹ per tonne	970	1,190	22.6%	894	948	6.0%
Finance cost	19	20	5.3%	44	39	-11.4%
Depreciation and amortisation	136	131	-3.7%	276	262	-5.1%
Profit before Tax	658	605	-8.1%	1,051	1,159	10.3%
Tax expenses	159	193	21.4%	280	320	14.3%
Profit after Tax (PAT)	499	412	-17.4%	771	839	8.8%
EPS ₹	2.51	2.08	-17.1%	3.88	4.23	9.0%

* Other income in Quarter 2, 2018 includes dividend received from ACC Ltd (our subsidiary) ₹ 141 Cr. In 2019, it was recognised in Quarter 1. Like for Like PAT is up by 15% (₹ 358 Cr to ₹ 412 Cr)

Consolidated Results

₹ Cr

Q2 2018	Q2 2019	Δ%	H1 2018	H1 2019	Δ%
13.61	13.02	-4.3%	26.94	26.89	-0.2%
6,683	6,925	3.6%	12,997	13,619	4.8%
1,294	1,484	14.7%	2,296	2,481	8.1%
19.4%	21.4%	2.0 pp	17.7%	18.2%	0.5 pp
286	278	-2.8%	574	558	-2.8%
83	110	32.5%	168	373	122.0%
47	41	-12.7%	91	79	-13.1%
44	-		44	-	
2	4	92.5%	6	9	47.5%
1,002	1,279	27.6%	1,761	2,226	26.4%
318	448	40.8%	563	699	24.1%
684	831	21.5%	1,198	1,527	27.5%
159	209	31.2%	283	409	44.4%
525	623	18.5%	915	1,118	22.2%
2.65	3.14	18.5%	4.61	5.63	22.2%
	13.61 6,683 1,294 19.4% 286 83 47 44 2 1,002 318 684 159 525	13.6113.026,6836,9251,2941,48419.4%21.4%28627883110474144-241,0021,279318448684831159209525623	13.6113.02-4.3%6,6836,9253.6%1,2941,48414.7%19.4%21.4%2.0 pp286278-2.8%8311032.5%4741-12.7%442492.5%1,0021,27927.6%31844840.8%68483121.5%15920931.2%52562318.5%	13.6113.02 -4.3% 26.946,6836,925 3.6% $12,997$ 1,2941,484 14.7% $2,296$ 19.4% 21.4% $2.0 pp$ 17.7% 286 278 -2.8% 574 83110 32.5% 168 4741 -12.7% 91 44-4424 92.5% 6 1,0021,279 27.6% $1,761$ 318448 40.8% 563 684 831 21.5% $1,198$ 159 209 31.2% 283 525 623 18.5% 915	13.6113.02 -4.3% 26.9426.896,6836,925 3.6% $12,997$ $13,619$ 1,2941,484 14.7% $2,296$ $2,481$ 19.4% 21.4% $2.0 pp$ 17.7% 18.2% 286 278 -2.8% 574 558 83110 32.5% 168 373 4741 -12.7% 91 79 44- 44 -24 92.5% 691,0021,279 27.6% $1,761$ $2,226$ 318448 40.8% 563 699 684 831 21.5% $1,198$ $1,527$ 159 209 31.2% 283 409 525 623 18.5% 915 $1,118$

Balance Sheet - Standalone

Deutieuleus Cteudeleus				
Particulars	Standalone			
	Dec 18	Jun 19		
Shareholders funds	21,013	21,513		
Non Current Liabilities	459	449		
Current Liabilities	3,715	3,826		
Equity & Liabilities	25,187	25,788		
Property, Plant & Equipment				
(including CWIP and Other intangibles)	6,273	6,414		
Non Current Investments	11,814	11,789		
Non Current Loan and advances	60	59		
Other Non Current assets	1,290	1,202		
Current Assets	5,750	6,324		
Assets	25,187	25,788		

Ambuja Cement

₹ Cr

Performance Highlights

Performance Analysis

Standalone, Consolidated Finance Performance

Other New Initiatives undertaken in the Quarter



New Initiatives

Launch of Ambuja RMC in Chandigarh



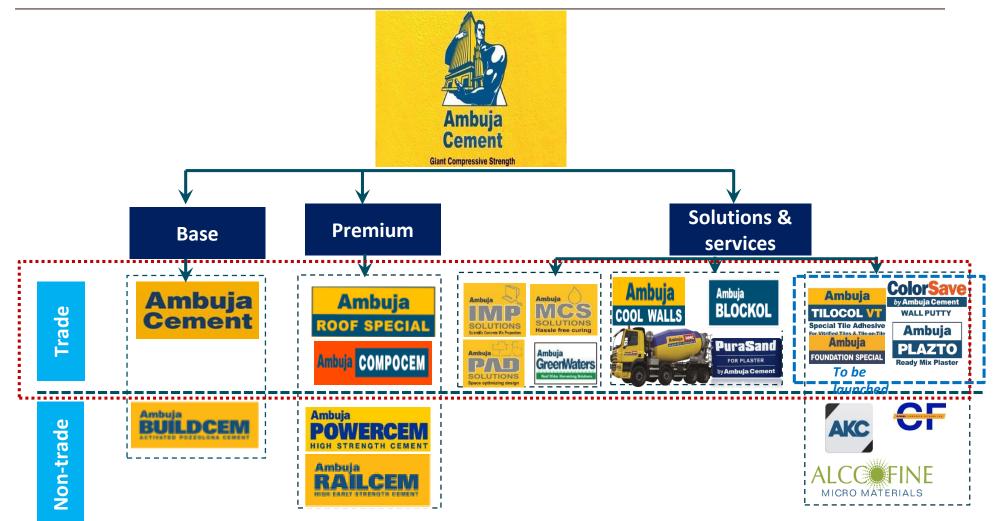
Delivered, when you need it where you need it. Call Ambuja - 1800 22 30 10

INTRODUCING landingle . ada da i milanja FoundationCrete RoofCro SuperCret ColumnCrete Ambuja RMC Denser, stronger and Incode Frenk Ngt ingementating luper desceptions READY-MIX CONCRE Registre generation instruction. Higher Isodribushing capacity aller as IN MOOLEDH Strong Concrete. and so in Stronger Homes. BITHOD/DING RagCret Ambuja NMC Platto Filtere Cres Fibro CONTRACTOR DESIGNATION Ready-sile planter Panely its one concorts in longs. High convertionur for Creat-maintaint concerns back contribution phones Ambuja RM Research Street, Then advantable interior Films advance/instead assessments spairs and small jobs. BEAUTINESS CONCEPTS A special concrete A special for every need concrete for every need. RMC Ambuja DY-MIX CONCRETE f examplation NAME OF TAXABLE Collators Hills Ophi Lablance results Read of the local



Official Launch: 26th June 2019

Products & Solutions





ACL Product Portfolio



Sustainability a way of life

Ambuja Cement aspires to be the most competitive and sustainable company in the cement manufacturing industry. Acting in a sustainable manner is not only a business imperative but also provides the company with a competitive advantage

